

# Credit Card Transaction Report

Revenue

55M

Total Interest

8M


Amount

45M

Count

656...

Average of Client\_Num by Qtr



Week\_Start\_Date

All

F

M

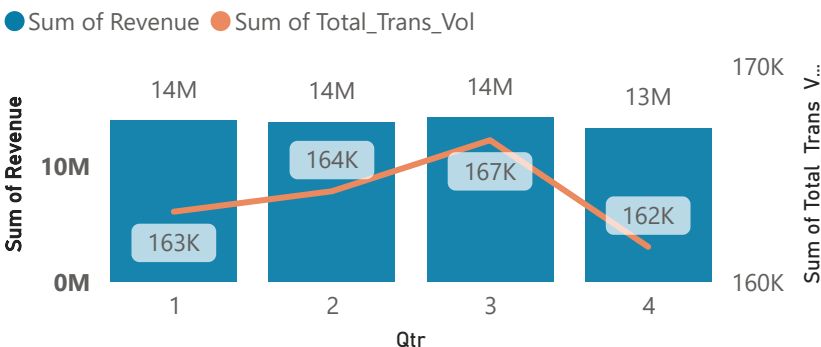
Med

Low

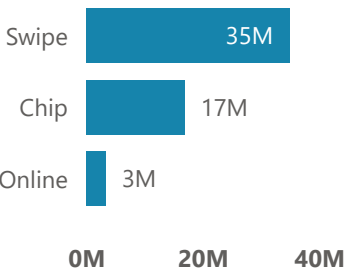
High

Card_Category	Sum of Revenue	Sum of Total_Trans_Amt	Sum of Interest_Earned
Blue	46139398	36957875	6,495,887.74
Gold	2454072	2024078	373,784.16
Platinum	1135608	953314	161,629.05
Silver	5586332	4586746	812,081.28
Total	55315410	44522013	7,843,382.23

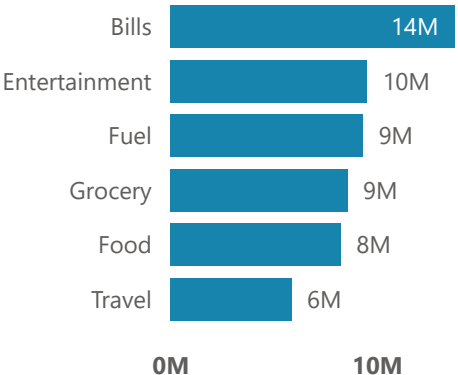
QTR Revenue and Total trans count



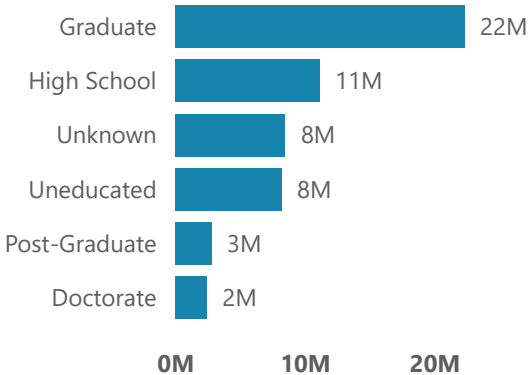
Sum of Revenue by Use\_Chip



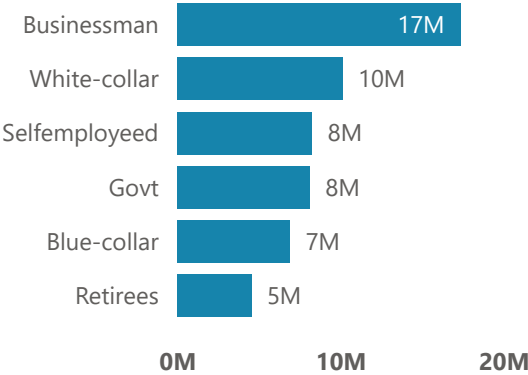
Sum of Revenue by Exp\_Type



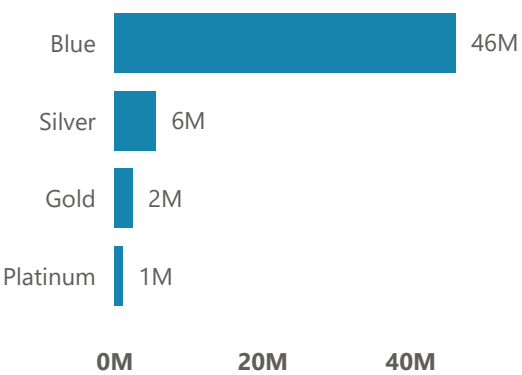
Sum of Revenue by Education\_Level



Sum of Revenue by Customer\_Job



Sum of Revenue by Card\_Category



# Credit Card Customer Report

Revenue

55M

Total Interest

8M

Income

576M

CSS

3.19

Average of Client\_Num by Qtr

4.00

3.00

2.00

1.00

Week\_Start\_Date

All

Silver

Blue

Gold


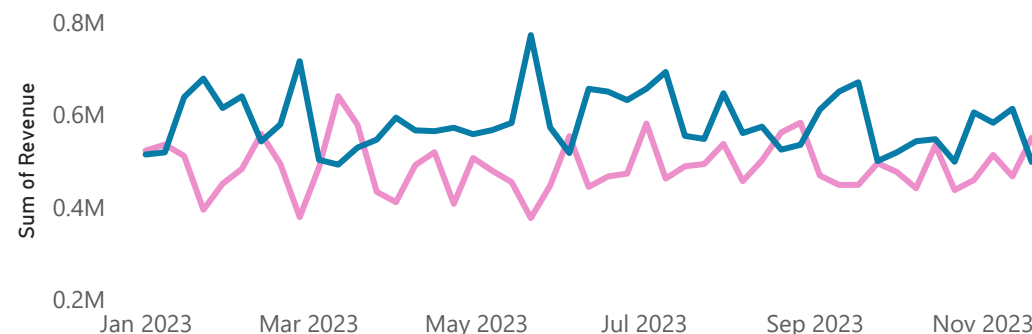
Platinum

Swipe

Online

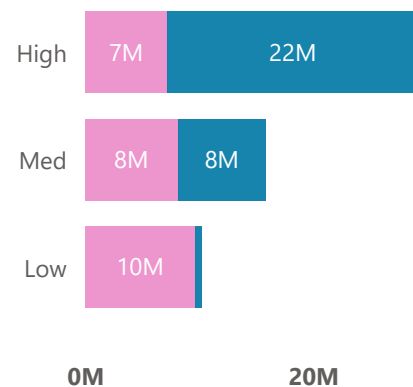
Chip

Revenue by Week

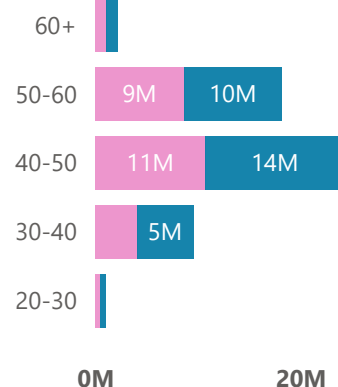


Customer_Job	Sum of Revenue	Sum of Income	Sum of Interest_Earned
Blue-collar	6904279	72262158	952,800.57
Businessman	17387832	186959919	2,539,390.31
Govt	8111701	88773989	1,160,016.37
Retirees	4535184	48675030	630,359.24
Selfemployeed	8261758	75313288	1,119,741.81
White-collar	10114656	103930055	1,441,073.93
<b>Total</b>	<b>55315410</b>	<b>575914439</b>	<b>7,843,382.23</b>

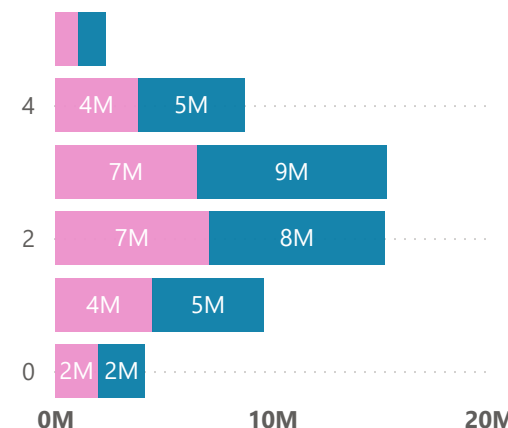
Revenue by IncomeGroup



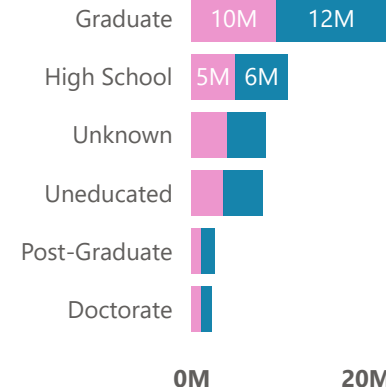
Revenue by AgeGroup



Revenue by DependentCount



Revenue by EducationLevel



Top 5 State

