

# ECOMMERCE SALES DASHBOARD

438K  
Sum of Amount

5615  
Sum of Quantity

37K  
Sum of Profit

121K  
Sum of AOV

Qtr 1

Qtr 2

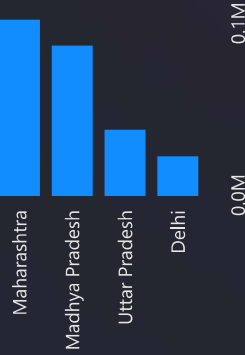
Qtr 3

Qtr 4

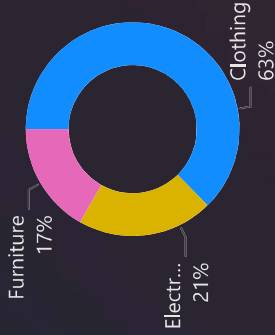
All




Sum of Amount by State



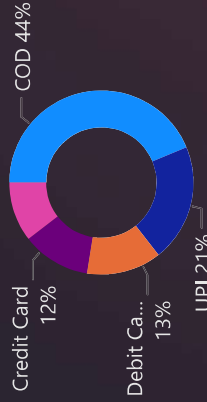
Sum of Quantity by Category



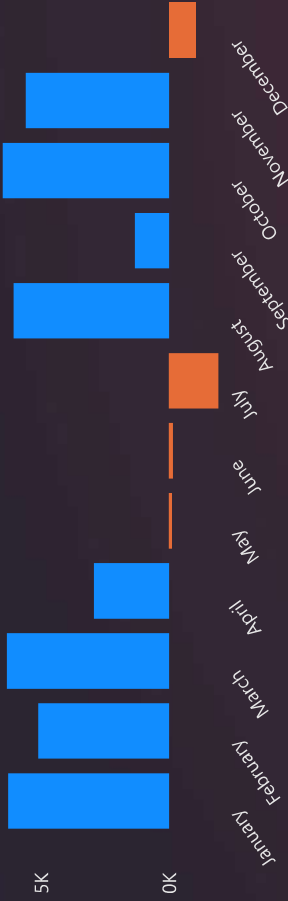
Sum of Amount by CustomerName



Sum of Quantity by PaymentMode



Profit by Month



Sum of Profit by Sub-Category

