

# blinkit

L'App de Dernière Minutes

## PANNEAU DE FILTRAGE

Outlet Location Type

Tout

Outlet Size

Tout

Item Type

Tout

\$1,20M

VENTES TOTALES



\$141

VENTES MOYENNE



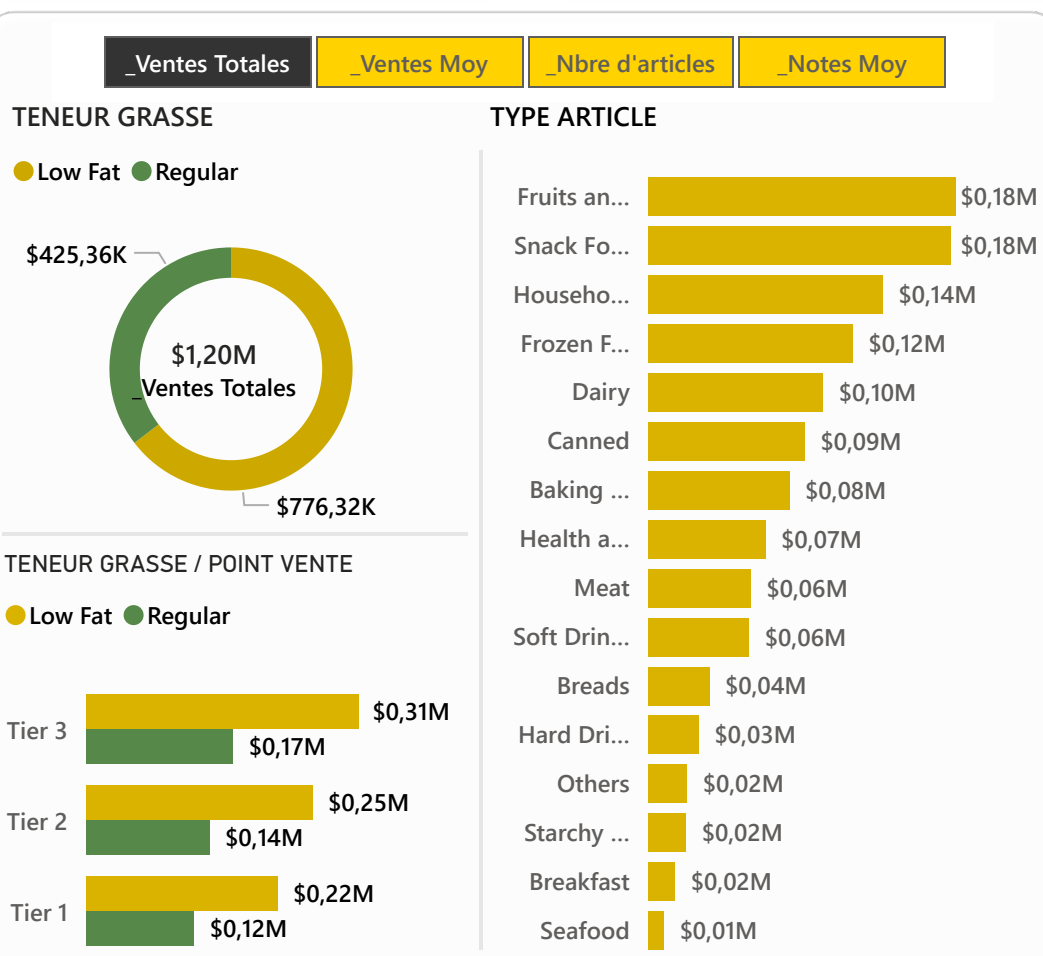
8523

NBRES D'ARTICLES

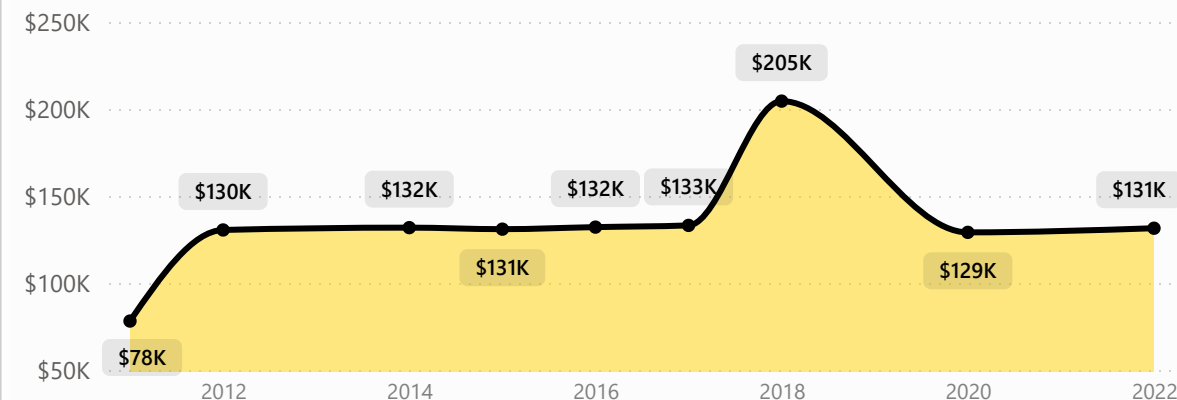


3,9

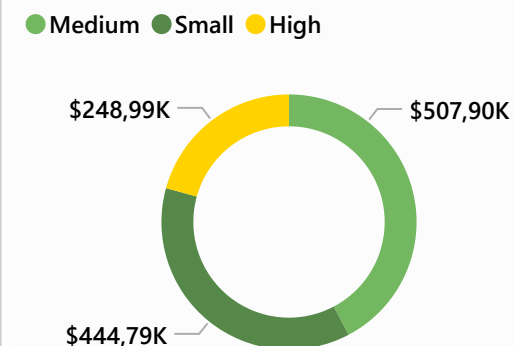
NOTES MOYENNE



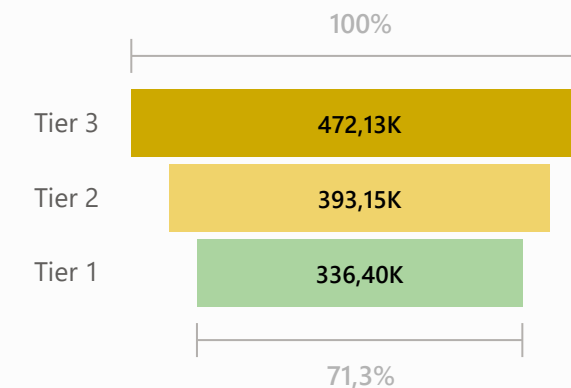
## VENTES TOTALES / ANNEE D'ETABLISSEMENTS



## TAILLE DE POINT DE VENTE



## EMPLACEMENT DU POINT DE VENTE



## TYPE DE POINT DE VENTE

Outlet Type	Ventes Totales	Nbre d'articles	Ventes Moy	Notes Moy	Visibilité article
Grocery Store	\$151,94K	1083	\$140	4	0,10
Supermarket Type1	\$787,55K	5577	\$141	4	0,06
Supermarket Type2	\$131,48K	928	\$142	4	0,06
Supermarket Type3	\$130,71K	935	\$140	4	0,06