

Outlet Loc...

All

Outlet S...

All

Item Type

All

TOTAL SALES

\$1.20M

AVG RATING

3.9

AVG SALES

141

NO OF ITEMS

8523

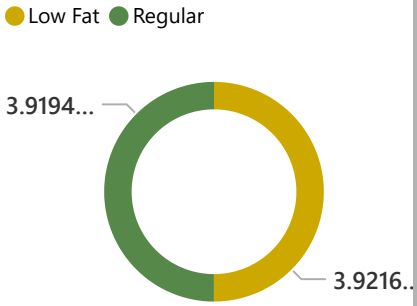
Total Sales

Avg Sales

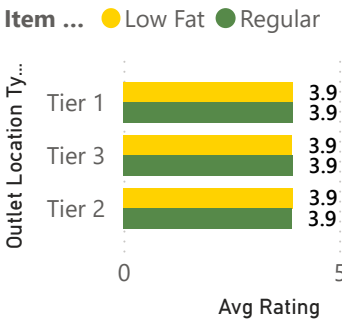
No of Items

Avg Rating

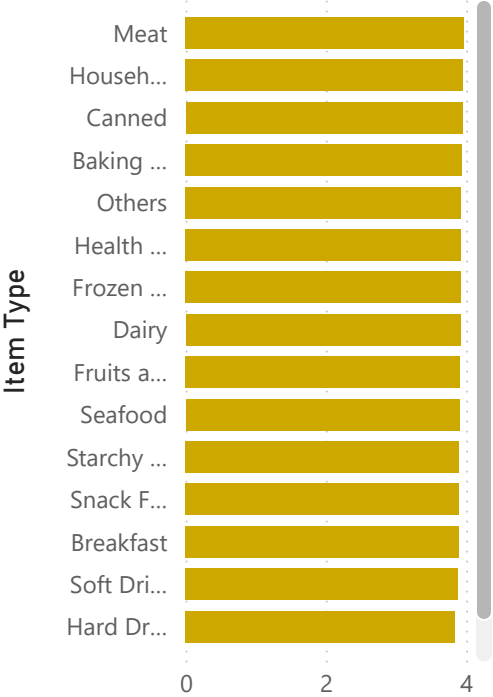
FAT CONTENT



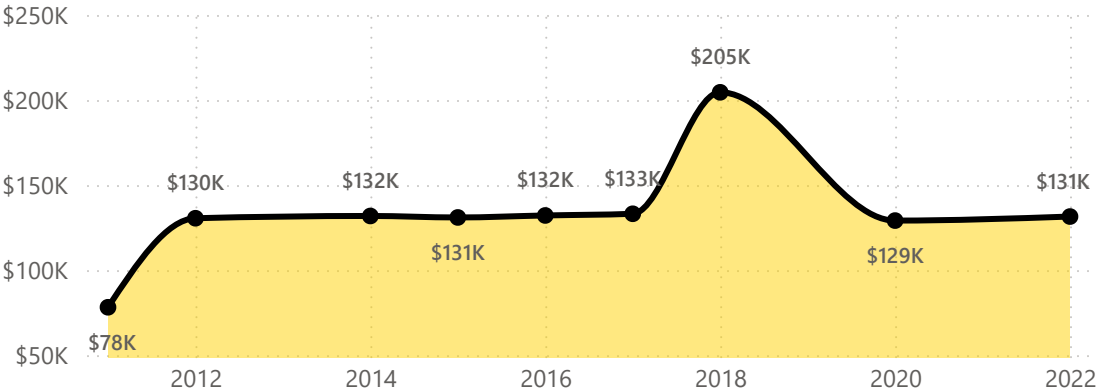
FAT BY OUTLET



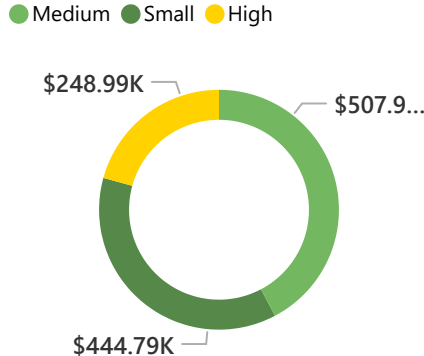
Avg Rating by Item Type



OUTLET ESTABLISHMENT

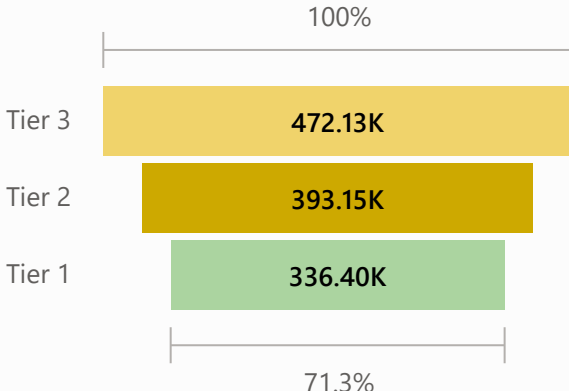


OUTLET SIZE



OUTLET LOCATION

Sum of Sales by Outlet Location Type



Outlet Type	Total Sales	Avg Rating	Avg Sales	Item Visibility	No of Items
Grocery Store	\$1,51,939.15	3.93	140.29	113.57	1083
Supermarket Type1	\$7,87,549.89	3.92	141.21	338.65	5577
Supermarket Type2	\$1,31,477.78	3.93	141.68	56.62	928
Supermarket Type3	\$1,30,714.67	3.91	139.80	54.80	935