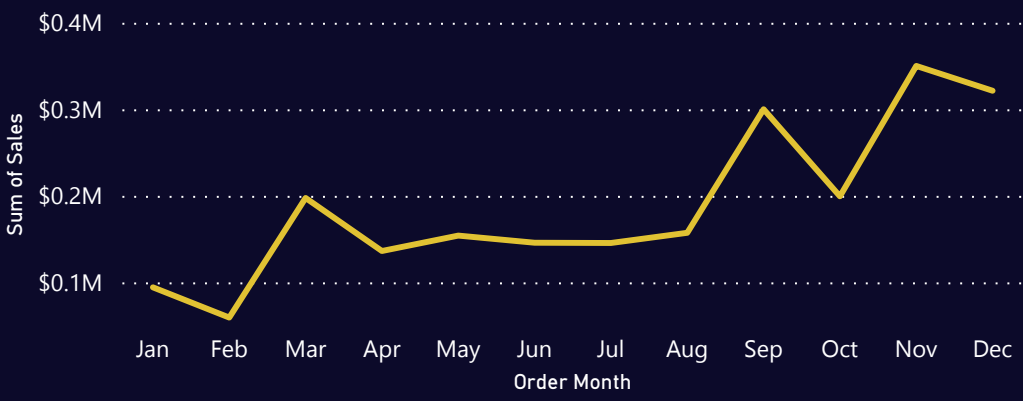


SUPERSTORE SALES ANALYSIS

Top Product Category Sales

- Furniture**
\$728,658.58
- Office Supplies**
\$705,422.33
- Technology**
\$827,455.87

Monthly Sales



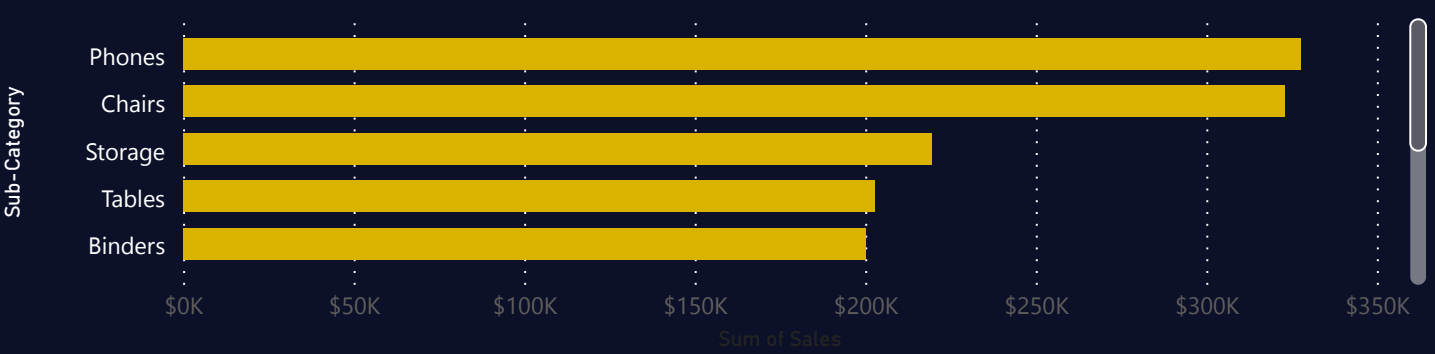
Order Year

- ☐ 2015
- ☐ 2016
- ☐ 2017
- ☐ 2018

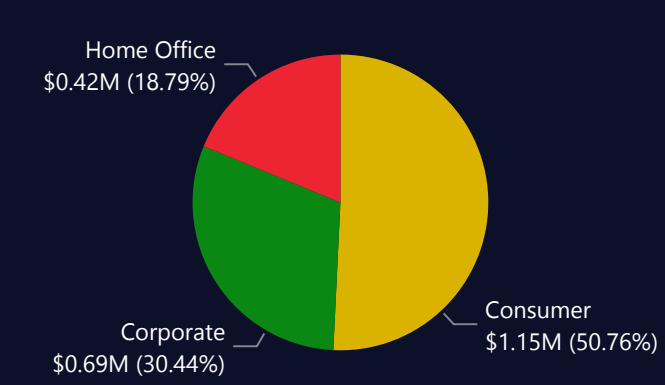
Top 10 Customer Order's

Customer ID	Customer Name	Segment	Count of Order ID
WB-21850	William Brown	Consumer	35
MA-17560	Matt Abelman	Home Office	34
PP-18955	Paul Prost	Home Office	34
JL-15835	John Lee	Consumer	33
CK-12205	Chloris Kastensmidt	Consumer	32
JD-15895	Jonathan Doherty	Corporate	32
SV-20365	Seth Vernon	Consumer	32
AD-18815	Arthur Dill	Consumer	31
Total			9800

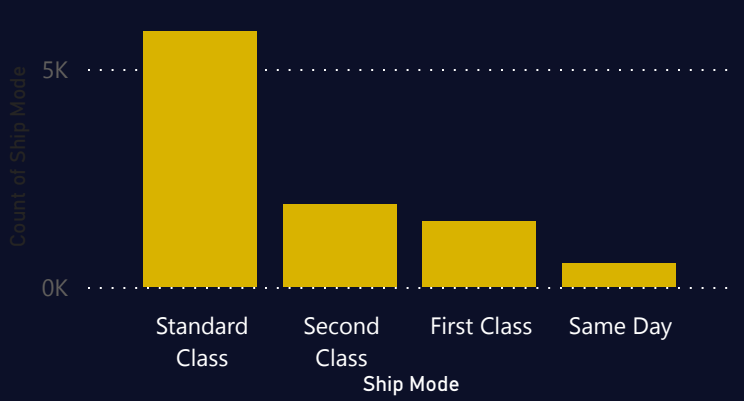
Sum of Sales by Sub-Category



Total Sales by Segment



Number of Shipment



Statewise Total Sales

