

Credit Card Transaction Report

Total Revenue

56.5M

Transaction
Amount

46M

Total Interest

8.0M

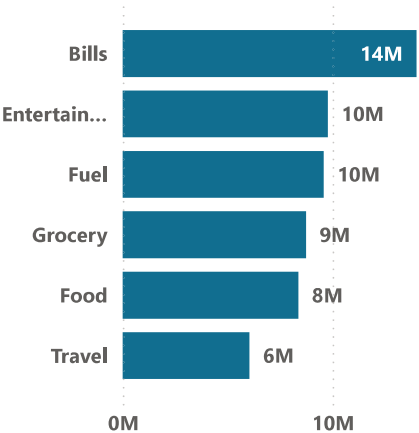
Transaction
Count

667K

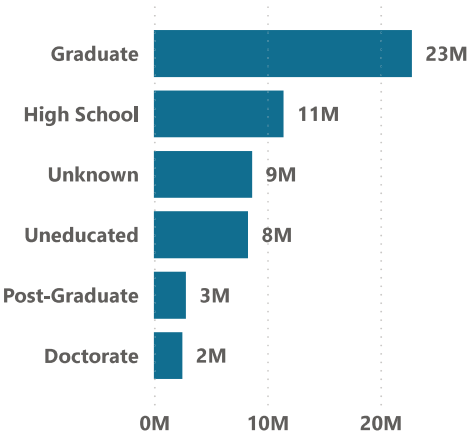
Card_category Sum of Revenue Sum of total_trans_amt Sum of interest_earned

Blue	47188733	37840749	6614294
Silver	5659121	4647596	821935
Gold	2533683	2091362	384756
Platinum	1135608	953314	161629
Total	56517145	45533021	7982614

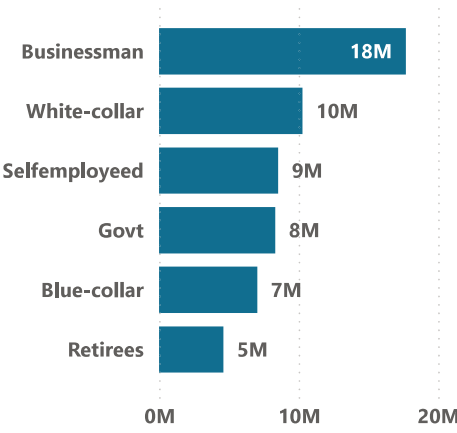
Revenue by exp_type



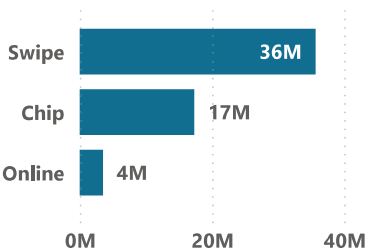
Revenue by education_level



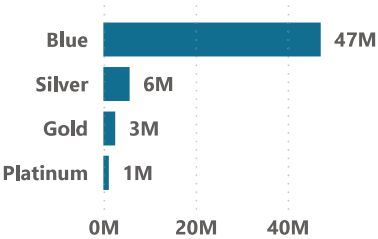
Revenue by cust_job



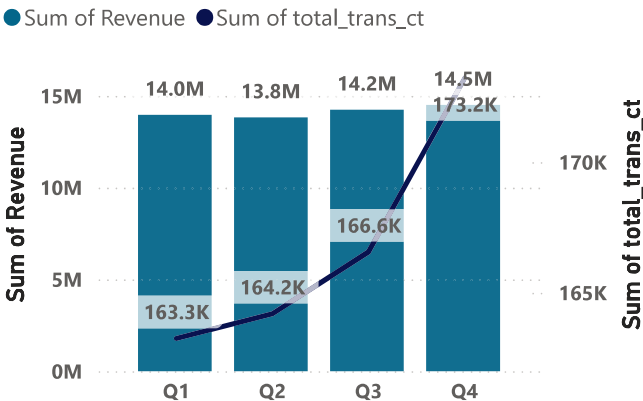
Revenue by use_chip



Revenue by card_category



QTR Revenue and Total Trans Count



Q4 Q3 Q2 Q1

week_start_date

All

F

M

Low

Med

High

Gold

Silver

Blue

Platinum

Credit Card Customer Report

Total Revenue

56.5M

Total Interest

8.0M

Total Income

588M

CSS

3.19

Q4

Q3

Q2

Q1

week_start_date

All

Low

Med

High

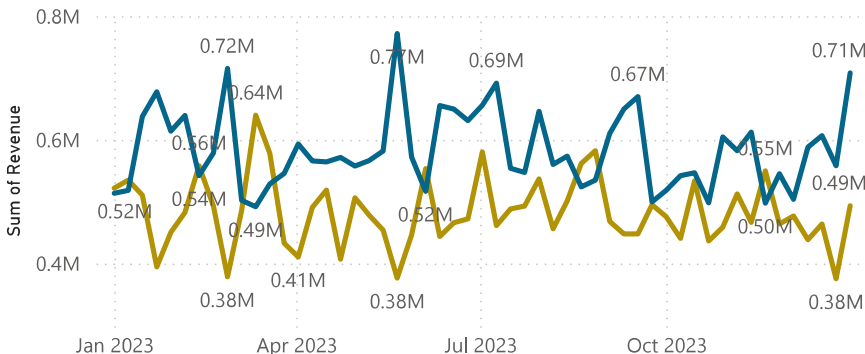
Gold

Silver


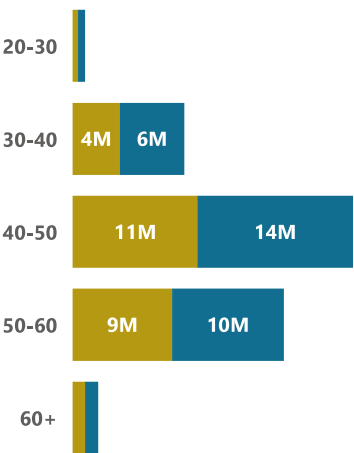
Blue

Platinum

Revenue by Week

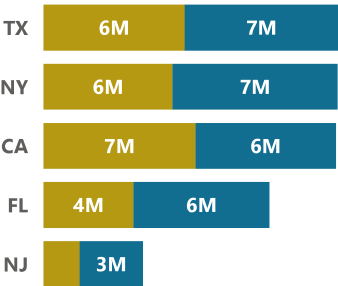


Revenue by Age Group

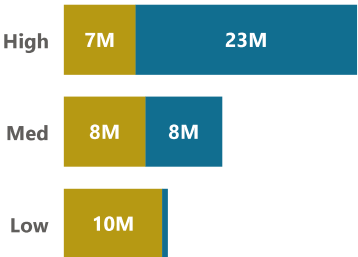


customer_job	Sum of Revenue	Sum of interest_earned	Sum of income
Businessman	17697491	2584623	190350431
White-collar	10283153	1464720	105618475
Selfemployed	8542852	1141536	77659931
Govt	8335560	1182257	90834727
Blue-collar	7040633	967778	73516911
Retirees	4617456	641700	49619308
Total	56517145	7982614	587599783

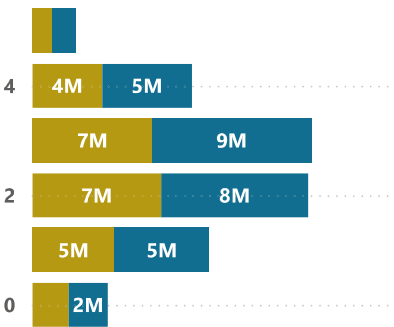
Top 5 States



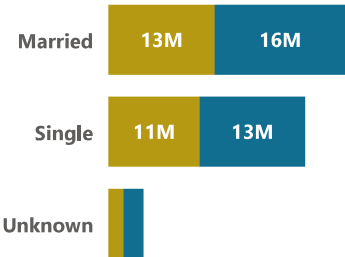
Revenue by Income Group



Revenue by Dependent Count



Revenue by Marital Status



Revenue by Education

