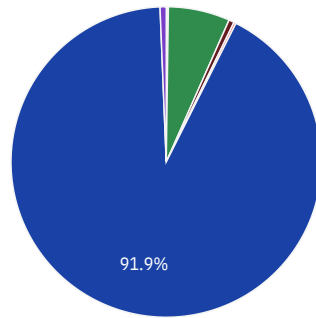


## Tab 1

## Respondent by Gender

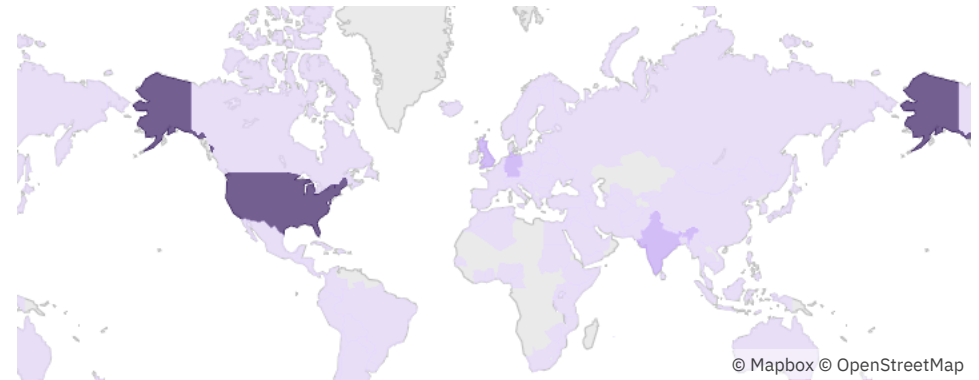
Gender

- Woman;Non-binary, genderqueer,...
- Woman;Man;Non-binary, genderq...
- Woman;Man
- Woman
- Non-binary, genderqueer, or gend...
- Man;Non-binary, genderqueer, or ...
- Man
- (no value)

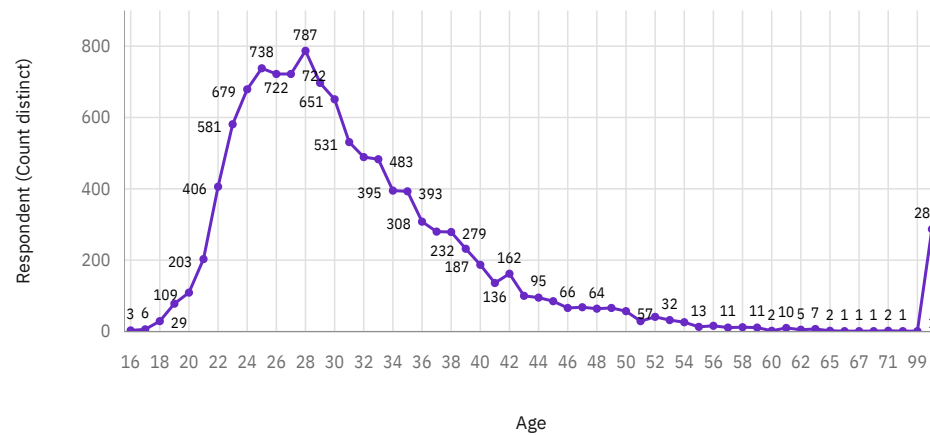


## Respondent Count for Country regions

Respondent (Count)



## Respondent Count by Age



## Respondent Count by Gender and EdLevel

