

Financial Analysis Dashboard

3264

total_country

3264

transaction_no

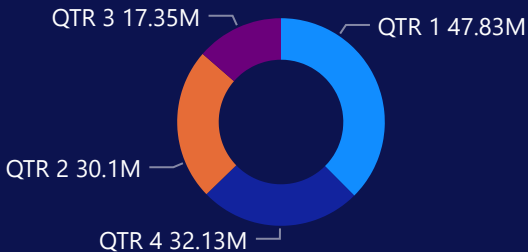
39.0K

avg_revenue

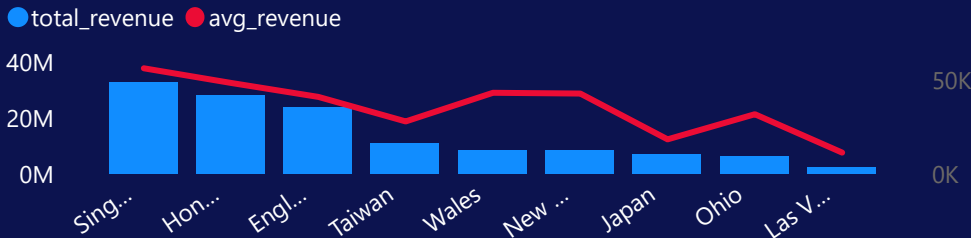
127.4M

total_revenue

Total Revenue by Quarter



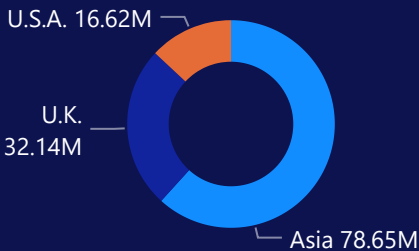
total_revenue and avg_revenue by Country



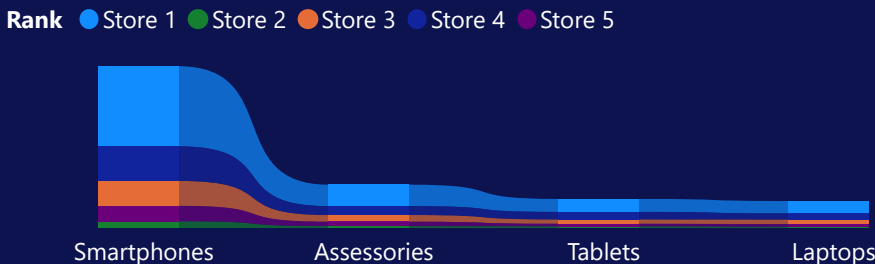
Average Revenue by Country



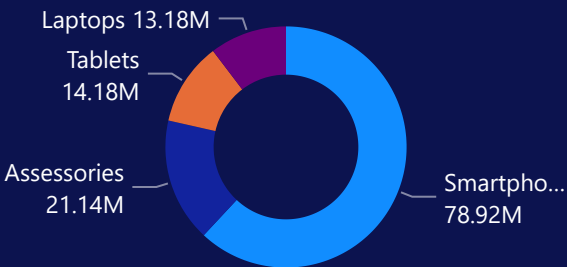
Total Revenue by Region



Total Revenue of different Stores by Products



Total Revenue by Products



Revenue (USD) by Stores



Rank

Store 1

Store 2

Store 3

Store 4

Store 5

Quarter

QTR 1

QTR 2

QTR 3

QTR 4

Gender

Female

Male