

# HR DASHBOARD

Status

All

Select all

Admin Offices

Executive Office

IT/IS

Production


Sales

Software Engineering

311

Employees count

56.59%



43.41%

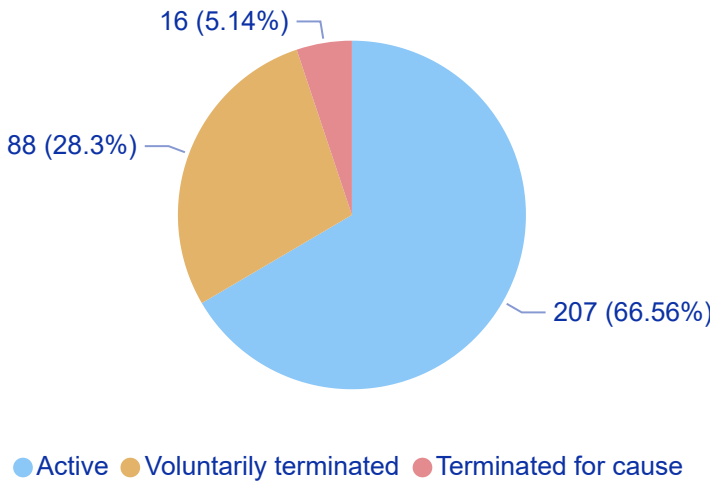
\$152.30M

Total spent with salaries

42.77

Average age

Employees count by employment status



\$69.02K

Average salary per year

7.07

Average time worked in years

10.24

Average absences in days

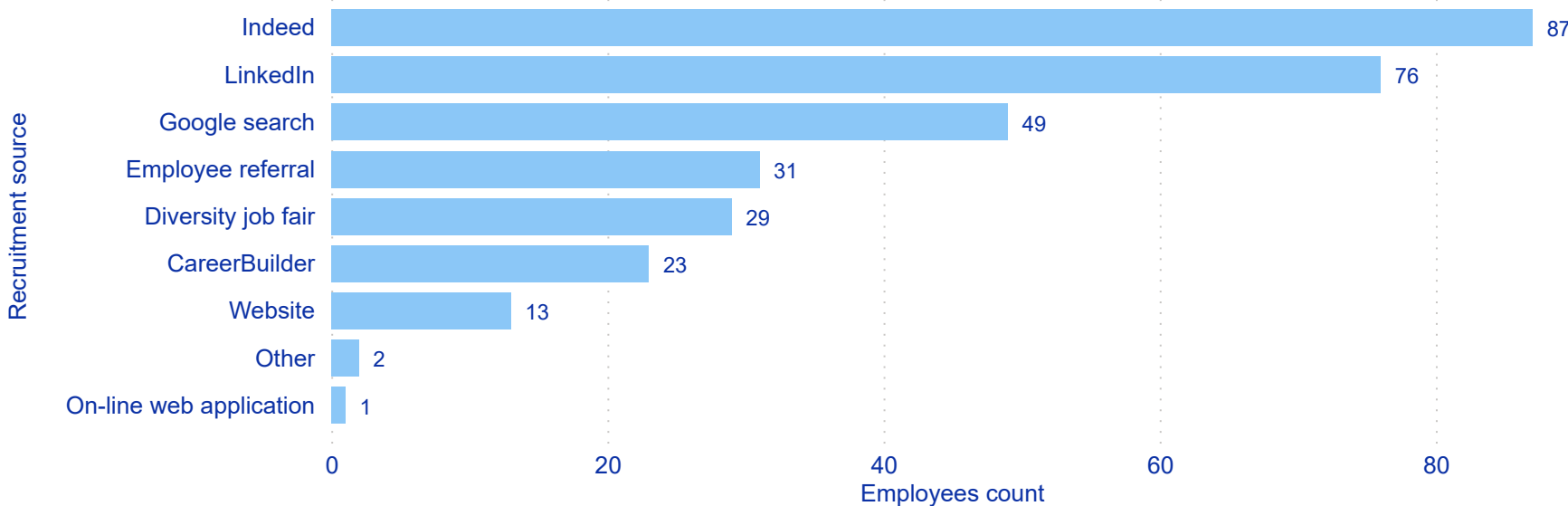
Employees percentage by race



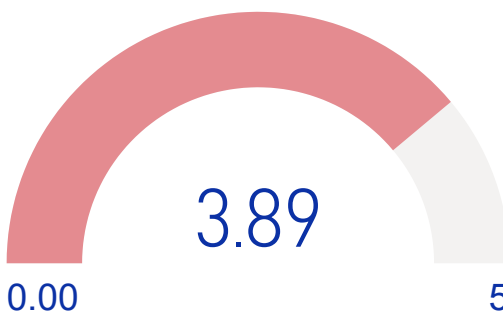
0.41

Average delay in days\*

Employees count by recruitment source




Average employment satisfaction



Top 10 Highest salaries

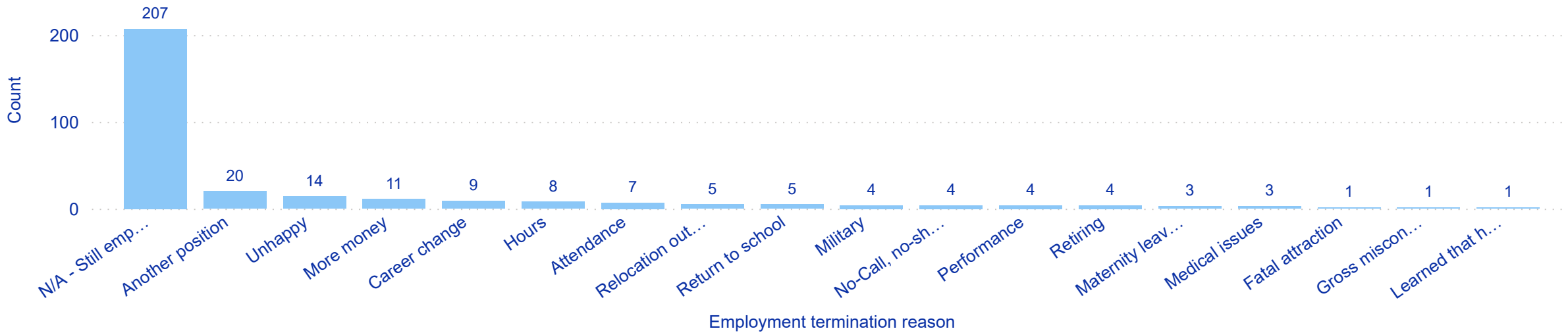
Employee name	Position	Salary
Janet King	President & CEO	\$250,000
Jennifer Zamora	CIO	\$220,450
Debra Houlihan	Director of Sales	\$180,000
Jason Foss	IT Director	\$178,000
Vito Corleone	Director of Operations	\$170,500
Peter Monroe	IT Manager - Infra	\$157,000
Katie Roper	Data Architect	\$150,290
Ricardo Ruiz	IT Manager - DB	\$148,999
Simon Roup	IT Manager - DB	\$140,920
Eric Dougall	IT Manager - Support	\$138,888



Top 10 Lowest salaries

Employee name	Position	Salary
Colleen Zima	Production Technician I	\$45,046
Hannah Jacobi	Production Technician I	\$45,069
Thomas Rhoads	Production Technician I	\$45,115
Lauren Mahoney	Production Technician I	\$45,395
Alexandra Kirill	Production Technician I	\$45,433
Shakira Perry	Production Technician I	\$45,998
Enrico Langton	Production Technician I	\$46,120
Denisa S Dobrin	Production Technician I	\$46,335
Nore Sadki	Production Technician I	\$46,428
Janine Purinton	Production Technician I	\$46,430

Employee count by employment termination reason



\*This quantity represents the average of the number of days the employees were late (for the last 30 days)  
Data from: <https://www.kaggle.com/datasets/ferranindata/hotel-revenue-data-project>  
Created by: Maria Angelica Araujo - mariaaaraujo13@gmail.com