

SHIKHA ECOMMERCE SALES DASHBOARD

Qtr 1

Qtr 2

Qtr 3

Qtr 4

State

All

438K

Sum of Amount

37K

Sum of Profit

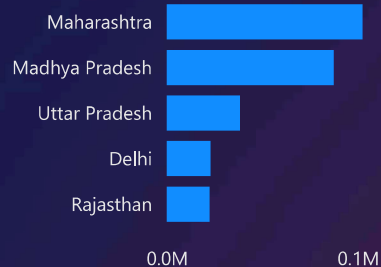
5615

Sum of Quantity

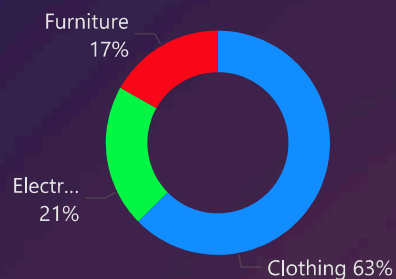
121K

Sum of AOV

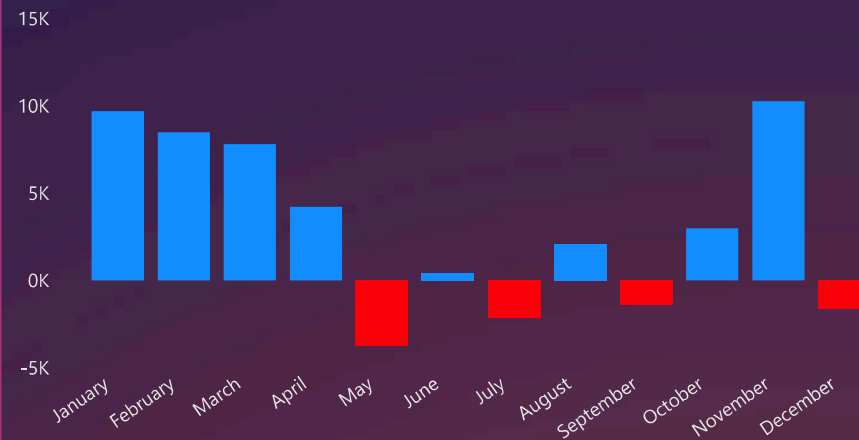
Sum of Amount by State



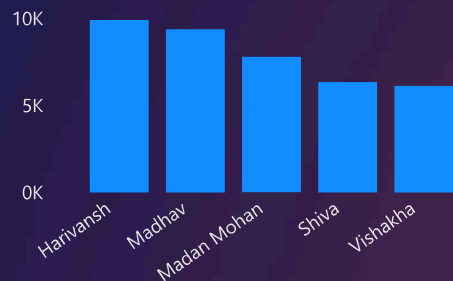
Sum of Quantity by Category



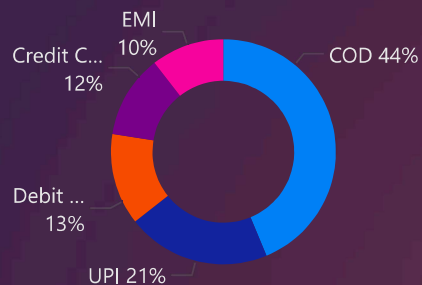
Profit by Month



Sum of Amount by CustomerName



Sum of Quantity by PaymentMode



Sum of Profit by Sub-Category

