

Relatório de Vendas

Sales Report

Selecione a data

01/09/2013



01/12/2014



5

Países

118,73 Mi

Total de Vendas

1,13 Mi

Unidades Vendidas

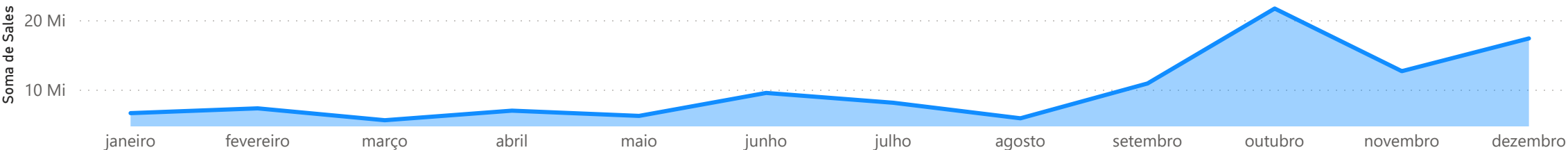
9,21 Mi

Total de Descontos

101,83 Mi

Soma de COGS

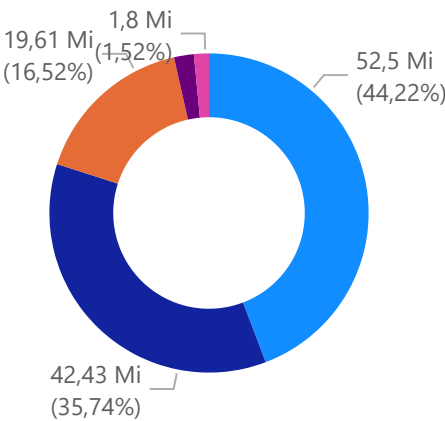
Soma de Sales por Mês



Vendas x Segmento

Bar

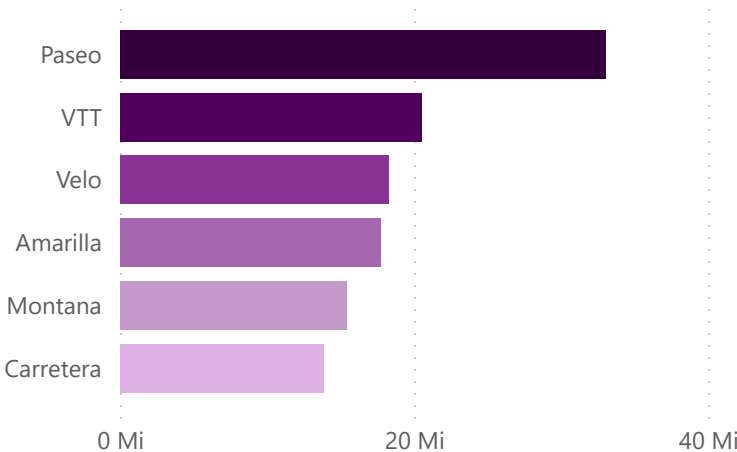
Pie



Segment

- Government
- Small Business
- Enterprise
- Midmarket
- Channel Part...

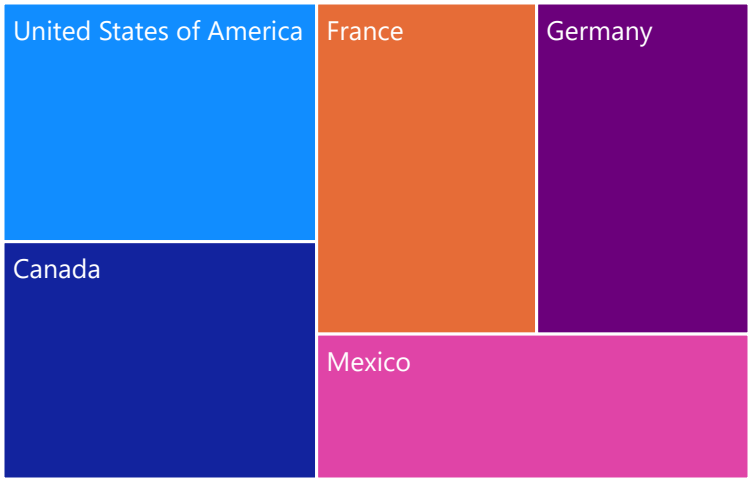
Vendas x Produtos



Vendas x País

Tremap

Map



Relatório de Vendas

Report de Lucro Detalhado

2013

2014

Ano

2014

Country

Soma de Profit
16.893.702,26

2013
3.878.464,51

2014
13.015.237,75

Canada
2.725.557,11

France
2.969.688,61

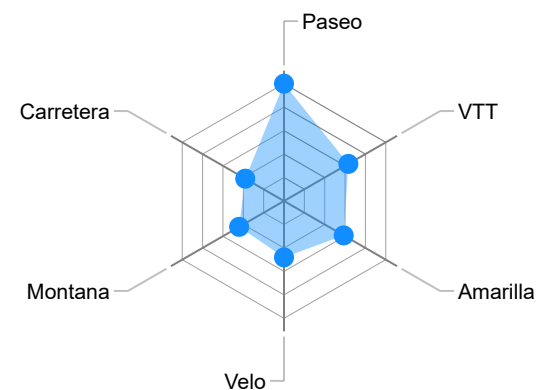
Germany
2.562.169,35

Mexico
2.314.852,85

United States of Ameri...
2.442.969,84

Soma de Profit por Product

● Soma de Profit



Soma de Profit por Segment

Government

Small Business

Channe... M...

Soma de Profit por Trimestre

