



## BOARD OF CANVASSERS CERTIFICATION

We the undersigned Canvass Board of the Election Returns for the Mesa County, Colorado November 2010 General Election, do hereby certify that the attached record(s) consisting of 345 pages is a true, full and correct copy of the Official Abstract of Votes Cast in the November 2, 2010 General Election, as appears by the returns from the election precincts of said jurisdiction now on file in the office of the Mesa County Clerk and Recorder.


WITNESS our signatures this 19th day of November, 2010.



Janice Rich,  
Mesa County Clerk and Recorder  
General Election Official



Kimberly Redd, Deputy Clerk




Edwin Stephens,  
Republican Canvass Board Member



Amber Robuck,  
Democrat Canvass Board Member

Attest:




Catherine Lenhart, Elections Director

# **AFFIRMATION OF CANVASS BOARD**

I, Kimberly Redd, do solemnly swear (or affirm) that I am a registered elector in precinct 27 in the County of Mesa; that I am a registered member of the Republican party as shown on the registration books of the county clerk and recorder and that I will faithfully perform the duties required as a member of the Canvass Board concerning the 2010 Primary Election conducted on August 10, 2010.

11/19/10

Date

A handwritten signature in dark ink, appearing to read 'Kimberly Redd', written over a horizontal line.

Signature

§ 1-10-101(3), C.R.S.

# **AFFIRMATION OF CANVASS BOARD**

I, Carl R. Baer, do solemnly swear (or affirm) that I am a registered elector in precinct 9 in the County of Mesa; that I am a registered member of the Democratic Party as shown on the registration books of the county clerk and recorder and that I will faithfully perform the duties required as a member of the Canvass Board concerning the 2010 General Election conducted on November 2, 2010.

November 16, 2010

Date

Carl R. Baer


Signature

§ 1-10-101(3), C.R.S.

# AFFIRMATION OF CANVASS BOARD

I, Edwin Stephens, do solemnly swear (or affirm) that I am a registered elector in precinct 12 in the County of Mesa; that I am a registered member of the Republican party as shown on the registration books of the county clerk and recorder and that I will faithfully perform the duties required as a member of the Canvass Board concerning the 2010 General Election conducted on November 2, 2010.

11-16-10  
Date

  
Signature

§ 1-10-101(3), C.R.S.

# **AFFIRMATION OF CANVASS BOARD**

I, Amber Robuck, do solemnly swear (or affirm) that I am a registered elector in precinct 22 in the County of Mesa; that I am a registered member of the Democratic Party as shown on the registration books of the county clerk and recorder and that I will faithfully perform the duties required as a member of the Canvass Board concerning the 2010 General Election conducted on November 2, 2010.

11/18/10  
Date

Amber Robuck  
Signature


§ 1-10-101(3), C.R.S.

# **AFFIRMATION OF CANVASS BOARD**

I, Frances Ruth Ehlers, do solemnly swear (or affirm) that I am a registered elector in precinct 14 in the County of Mesa; that I am a registered member of the Republican Party as shown on the registration books of the county clerk and recorder and that I will faithfully perform the duties required as a member of the Canvass Board concerning the 2010 General Election conducted on November 19, 2010.

November 17, 2010      Frances Ruth Ehlers  
Date                                      Signature

§ 1-10-101(3), C.R.S.



# Janice Rich

## Mesa County Clerk and Recorder

P.O. Box 20,000 ~Grand Junction, CO 81502-5006  
(970) 244-1607 (970) 244-1703

### GENERAL ELECTION ~ NOVEMBER 2, 2010

VOTE CENTERS	Total Ballots Cast	OFFICIAL TOTALS	
01- Loma Elementary School	457	Total Active Voters	
02- Fruita Middle School	839		
03- Redlands Middle School	814		
04- Redlands Community Church	482	Total Active Voters	72,193
05- Fellowship Church	464	Total Ballots Cast	
06- Goodwill	946		
07- First Christian Church	519	Total Ballots Cast	55,699
08- Two Rivers Convention Center	945	Total Ballots Cast	
09- Mesa State College	584		
10- Immaculate Heart of Mary Church	453	Election Day	12,042
11- Northeast Christian Church	686	Mail In Ballot	37,415
12- Mesa County Fairgrounds	1168	Early Voting	6,111
13- Pear Park Baptist Church	500	Provisional	131
14- Department of Human Services	649	Total %	
15- Grand Mesa Middle School	651		
16- Clifton Community Hall	899	Total Voter Participation %	77%
17- Palisade Veterans Memorial Building	482		
18- De Beque Community Center	134		
19- Plateau Valley School	163		
20- Mesa Community Center	164		
21- Gateway Community Center	43		

21

%Percentage of Vote Centers Reported	100%
--------------------------------------	------

## SUMMARY REPORT

2010 GENERAL ELECTION  
MESA COUNTY, COLORADO  
NOVEMBER 2, 2010

OFFICIAL RESULTS

RUN DATE:11/16/10 12:31 PM

REPORT-EL45A PAGE 001

	TOTAL VOTES	%	MAIL IN BALLO	EARLY VOTING	ELECTION DAY
PRECINCTS COUNTED (OF 84) . . . . .	84	100.00			
REGISTERED VOTERS - TOTAL . . . . .	72,193				
BALLOTS CAST - TOTAL . . . . .	55,699		37,546	6,111	12,042
VOTER TURNOUT - TOTAL . . . . .		77.15			
UNITED STATES SENATOR					
(Vote for One) 1					
Ken Buck (R ) . . . . .	32,971	59.20	21,626	3,777	7,568
Michael F. Bennet (D ) . . . . .	17,522	31.46	12,127	2,001	3,394
Bob Kinsey (G ) . . . . .	1,494	2.68	1,123	93	278
Maclyn "Mac" Stringer (L ) . . . . .	886	1.59	591	72	223
Charley Miller (U ) . . . . .	647	1.16	501	33	113
J. Moromisato (U ) . . . . .	353	.63	239	27	87
Jason Napolitano (IR ) . . . . .	619	1.11	399	45	175
WRITE-IN. . . . .	18	.03	15	0	3
Over Votes . . . . .	87	.16	87	0	0
Under Votes . . . . .	1,099	1.97	835	63	201
REPRESENTATIVE TO THE 112TH					
UNITED STATES CONGRESS - DIST 3					
(Vote for One) 1					
John Salazar (D ) . . . . .	17,539	31.49	12,040	1,965	3,534
Scott R. Tipton (R ) . . . . .	33,781	60.65	22,406	3,816	7,559
Gregory Gilman (L ) . . . . .	1,631	2.93	1,165	130	336
Jake Segrest (U ) . . . . .	1,703	3.06	1,211	119	373
WRITE-IN. . . . .	20	.04	15	1	4
Over Votes . . . . .	15	.03	15	0	0
Under Votes . . . . .	1,010	1.81	694	80	236
GOVERNOR / LIEUTENANT GOVERNOR					
(Vote for One) 1					
John Hickenlooper / Joseph Garcia (D )	19,869	35.67	14,012	2,217	3,640
Dan Maes / Tambor Williams (R ) . . .	9,870	17.72	6,517	891	2,462
Jaimes Brown / Ken Wyble (L ) . . .	603	1.08	388	46	169
Tom Tancredo / Pat Miller (AC ) . . .	23,316	41.86	15,124	2,842	5,350
Jason R. Clark / Victoria A. Adams (U )	621	1.11	441	38	142
Paul Noel Fiorino /Heather A. McKibben (	219	.39	149	11	59
WRITE-IN. . . . .	51	.09	42	4	5
Over Votes . . . . .	84	.15	84	0	0
Under Votes . . . . .	1,065	1.91	788	62	215
SECRETARY OF STATE					
(Vote for One) 1					
Scott Gessler (R ) . . . . .	27,703	49.74	17,978	3,216	6,509
Bernie Buescher (D ) . . . . .	23,365	41.95	16,522	2,521	4,322
Amanda Campbell (AC ) . . . . .	3,405	6.11	2,214	302	889
Over Votes . . . . .	9	.02	9	0	0
Under Votes . . . . .	1,218	2.19	824	72	322



## SUMMARY REPORT

2010 GENERAL ELECTION  
MESA COUNTY, COLORADO  
NOVEMBER 2, 2010

OFFICIAL RESULTS

RUN DATE:11/16/10 12:31 PM

REPORT-EL45A PAGE 002

	TOTAL VOTES	%	MAIL IN BALLO	EARLY VOTING	ELECTION DAY
<b>STATE TREASURER</b>					
(Vote for One) 1					
Walker Stapleton (R ) . . . . .	34,817	62.51	22,720	3,969	8,128
Cary Kennedy (D ) . . . . .	16,725	30.03	11,515	1,932	3,278
Over Votes . . . . .	8	.01	8	0	0
Under Votes . . . . .	4,149	7.45	3,303	210	636
<b>ATTORNEY GENERAL</b>					
(Vote for One) 1					
Stan Garnett (D ) . . . . .	15,470	27.77	10,635	1,722	3,113
John Suthers (R ) . . . . .	37,247	66.87	24,762	4,165	8,320
Over Votes . . . . .	13	.02	13	0	0
Under Votes . . . . .	2,968	5.33	2,135	224	609
<b>REGENT OF THE UNIVERSITY OF COLORADO - AT LARGE</b>					
(Vote for One) 1					
Melissa Hart (D ) . . . . .	15,584	27.98	10,755	1,750	3,079
Steve Bosley (R ) . . . . .	32,530	58.40	21,530	3,695	7,305
Jesse B. Wallace (L ) . . . . .	3,599	6.46	2,279	401	919
Over Votes . . . . .	4	.01	4	0	0
Under Votes . . . . .	3,982	7.15	2,978	265	739
<b>STATE SENATE - DISTRICT 7</b>					
(Vote for One) 1					
Steve King (R ) . . . . .	36,426	65.40	24,238	4,031	8,157
Claudette J. Konola (D ) . . . . .	15,593	28.00	10,835	1,789	2,969
Gilbert R. Fuller (L ) . . . . .	2,140	3.84	1,399	193	548
Over Votes . . . . .	3	.01	3	0	0
Under Votes . . . . .	1,537	2.76	1,071	98	368
<b>STATE REPRESENTATIVE - DISTRICT 54</b>					
(Vote for One) 1					
Ray Scott (R ) . . . . .	20,137	74.78	13,116	2,420	4,601
Over Votes . . . . .	0		0	0	0
Under Votes . . . . .	6,790	25.22	4,863	752	1,175
<b>STATE REPRESENTATIVE - DISTRICT 55</b>					
(Vote for One) 1					
Laura K. Bradford (R ) . . . . .	21,609	75.10	14,440	2,224	4,945
Over Votes . . . . .	0		0	0	0
Under Votes . . . . .	7,163	24.90	5,127	715	1,321
<b>COUNTY COMMISSIONER</b>					
(Vote for One) 1					
Steven Acquafresca (R ) . . . . .	39,178	70.34	26,434	4,338	8,406
Stephen Saint (L ) . . . . .	9,796	17.59	6,340	1,108	2,348
Over Votes . . . . .	8	.01	8	0	0
Under Votes . . . . .	6,717	12.06	4,764	665	1,288

## SUMMARY REPORT

2010 GENERAL ELECTION  
MESA COUNTY, COLORADO  
NOVEMBER 2, 2010

OFFICIAL RESULTS

RUN DATE:11/16/10 12:31 PM

REPORT-EL45A PAGE 003

	TOTAL VOTES	%	MAIL IN BALLO	EARLY VOTING	ELECTION DAY
<b>COUNTY CLERK AND RECORDER</b>					
(Vote for One) 1					
Sheila Reiner (R ) . . . . .	42,304	75.95	27,885	4,807	9,612
Over Votes . . . . .	0		0	0	0
Under Votes . . . . .	13,395	24.05	9,661	1,304	2,430
<b>COUNTY TREASURER</b>					
(Vote for One) 1					
Janice Rich (R ) . . . . .	43,069	77.32	28,497	4,876	9,696
Over Votes . . . . .	0		0	0	0
Under Votes . . . . .	12,630	22.68	9,049	1,235	2,346
<b>COUNTY ASSESSOR</b>					
(Vote for One) 1					
Barbara A. Brewer (R ) . . . . .	41,712	74.89	27,342	4,781	9,589
Over Votes . . . . .	0		0	0	0
Under Votes . . . . .	13,987	25.11	10,204	1,330	2,453
<b>COUNTY SHERIFF</b>					
(Vote for One) 1					
Stan Hilkey (R ) . . . . .	43,537	78.16	28,858	4,921	9,758
Over Votes . . . . .	0		0	0	0
Under Votes . . . . .	12,162	21.84	8,688	1,190	2,284
<b>COUNTY SURVEYOR</b>					
(Vote for One) 1					
Patrick R. Green (D ) . . . . .	35,067	62.96	23,445	3,960	7,662
Over Votes . . . . .	0		0	0	0
Under Votes . . . . .	20,632	37.04	14,101	2,151	4,380
<b>COUNTY CORONER</b>					
(Vote for One) 1					
Dean Havlik (D ) . . . . .	36,072	64.76	24,256	4,042	7,774
Over Votes . . . . .	0		0	0	0
Under Votes . . . . .	19,628	35.24	13,291	2,069	4,268
<b>Supreme Court Justice - Bender</b>					
(Vote for One) 1					
YES . . . . .	27,041	48.55	17,825	3,137	6,079
NO. . . . .	19,634	35.25	12,895	2,413	4,326
Over Votes . . . . .	35	.06	35	0	0
Under Votes . . . . .	8,989	16.14	6,791	561	1,637
<b>Supreme Court Justice - Martinez</b>					
(Vote for One) 1					
YES . . . . .	25,868	46.44	16,987	3,014	5,867
NO. . . . .	20,605	36.99	13,538	2,543	4,524
Over Votes . . . . .	19	.03	19	0	0
Under Votes . . . . .	9,207	16.53	7,002	554	1,651

## SUMMARY REPORT

2010 GENERAL ELECTION  
MESA COUNTY, COLORADO  
NOVEMBER 2, 2010

OFFICIAL RESULTS

RUN DATE:11/16/10 12:31 PM

REPORT-EL45A PAGE 004

	TOTAL VOTES	%	MAIL IN BALLO	EARLY VOTING	ELECTION DAY
<b>Supreme Court Justice - Rice</b>					
(Vote for One) 1					
YES . . . . .	26,961	48.40	17,743	3,104	6,114
NO. . . . .	19,438	34.90	12,727	2,448	4,263
Over Votes . . . . .	14	.03	14	0	0
Under Votes . . . . .	9,286	16.67	7,062	559	1,665
<b>Appeals Judge - Dailey</b>					
(Vote for One) 1					
YES . . . . .	29,771	53.45	19,828	3,466	6,477
NO. . . . .	15,670	28.13	9,826	2,032	3,812
Over Votes . . . . .	31	.06	31	0	0
Under Votes . . . . .	10,227	18.36	7,861	613	1,753
<b>Appeals Judge - Gabriel</b>					
(Vote for One) 1					
YES . . . . .	28,870	51.83	19,295	3,307	6,268
NO. . . . .	16,108	28.92	10,113	2,115	3,880
Over Votes . . . . .	16	.03	16	0	0
Under Votes . . . . .	10,705	19.22	8,122	689	1,894
<b>Appeals Judge - Lichtenstein</b>					
(Vote for One) 1					
YES . . . . .	28,653	51.44	19,256	3,241	6,156
NO. . . . .	16,526	29.67	10,318	2,193	4,015
Over Votes . . . . .	17	.03	17	0	0
Under Votes . . . . .	10,503	18.86	7,955	677	1,871
<b>Appeals Judge - Richman</b>					
(Vote for One) 1					
YES . . . . .	27,745	49.81	18,324	3,256	6,165
NO. . . . .	17,064	30.64	10,962	2,164	3,938
Over Votes . . . . .	13	.02	13	0	0
Under Votes . . . . .	10,877	19.53	8,247	691	1,939
<b>21st District Judge - Gurley</b>					
(Vote for One) 1					
YES . . . . .	30,955	55.58	20,914	3,548	6,493
NO. . . . .	14,903	26.76	9,240	1,944	3,719
Over Votes . . . . .	10	.02	10	0	0
Under Votes . . . . .	9,831	17.65	7,382	619	1,830
<b>21st District Judge - Robison</b>					
(Vote for One) 1					
YES . . . . .	29,687	53.30	19,849	3,432	6,406
NO. . . . .	16,367	29.38	10,485	2,077	3,805
Over Votes . . . . .	25	.04	25	0	0
Under Votes . . . . .	9,620	17.27	7,187	602	1,831

## SUMMARY REPORT

2010 GENERAL ELECTION  
MESA COUNTY, COLORADO  
NOVEMBER 2, 2010

OFFICIAL RESULTS

RUN DATE:11/16/10 12:31 PM

REPORT-EL45A PAGE 005

	TOTAL VOTES	%	MAIL IN BALLO	EARLY VOTING	ELECTION DAY
Mesa County Judge - Raalum					
(Vote for One) 1					
YES . . . . .	31,527	56.60	21,272	3,655	6,600
NO. . . . .	14,789	26.55	9,278	1,853	3,658
Over Votes . . . . .	16	.03	16	0	0
Under Votes . . . . .	9,367	16.82	6,980	603	1,784
Amendment P (CONSTITUTIONAL)					
(Vote for One) 1					
YES . . . . .	14,494	26.02	9,554	1,671	3,269
NO. . . . .	36,251	65.08	24,330	4,121	7,800
Over Votes . . . . .	31	.06	31	0	0
Under Votes . . . . .	4,923	8.84	3,631	319	973
Amendment Q (CONSTITUTIONAL)					
(Vote for One) 1					
YES . . . . .	23,992	43.07	16,010	2,540	5,442
NO. . . . .	27,203	48.84	18,173	3,292	5,738
Over Votes . . . . .	21	.04	21	0	0
Under Votes . . . . .	4,483	8.05	3,342	279	862
Amendment R (CONSTITUTIONAL)					
(Vote for One) 1					
YES . . . . .	17,329	31.11	11,203	2,040	4,086
NO. . . . .	32,604	58.54	22,014	3,722	6,868
Over Votes . . . . .	27	.05	27	0	0
Under Votes . . . . .	5,739	10.30	4,302	349	1,088
Amendment 60 (CONSTITUTIONAL)					
(Vote for One) 1					
YES . . . . .	17,098	30.70	11,526	1,930	3,642
NO. . . . .	36,311	65.19	24,125	4,096	8,090
Over Votes . . . . .	74	.13	74	0	0
Under Votes . . . . .	2,216	3.98	1,821	85	310
Amendment 61 (CONSTITUTIONAL)					
(Vote for One) 1					
YES . . . . .	18,994	34.14	12,711	2,096	4,187
NO. . . . .	35,709	64.18	24,153	3,941	7,615
Over Votes . . . . .	51	.09	51	0	0
Under Votes . . . . .	885	1.59	571	74	240
Amendment 62 (CONSTITUTIONAL)					
(Vote for One) 1					
YES . . . . .	19,345	34.77	12,486	2,247	4,612
NO. . . . .	34,383	61.80	23,637	3,734	7,012
Over Votes . . . . .	54	.10	54	0	0
Under Votes . . . . .	1,857	3.34	1,309	130	418

## SUMMARY REPORT

2010 GENERAL ELECTION  
MESA COUNTY, COLORADO  
NOVEMBER 2, 2010

OFFICIAL RESULTS

RUN DATE:11/16/10 12:31 PM

REPORT-EL45A PAGE 006

	TOTAL VOTES	%	MAIL IN BALLO	EARLY VOTING	ELECTION DAY
<b>Amendment 63 (CONSTITUTIONAL)</b>					
(Vote for One) 1					
YES . . . . .	29,371	52.79	19,558	3,335	6,478
NO. . . . .	23,993	43.12	16,385	2,617	4,991
Over Votes . . . . .	46	.08	46	0	0
Under Votes . . . . .	2,229	4.01	1,497	159	573
 <b>Proposition 101 (STATUTORY)</b>					
(Vote for One) 1					
YES . . . . .	21,695	38.99	14,391	2,466	4,838
NO. . . . .	32,614	58.62	22,167	3,560	6,887
Over Votes . . . . .	46	.08	46	0	0
Under Votes . . . . .	1,284	2.31	882	85	317
 <b>Proposition 102 (STATUTORY)</b>					
(Vote for One) 1					
YES . . . . .	21,761	39.11	14,517	2,347	4,897
NO. . . . .	30,615	55.02	20,627	3,552	6,436
Over Votes . . . . .	12	.02	12	0	0
Under Votes . . . . .	3,251	5.84	2,330	212	709
 <b>Referred Measure 1A</b>					
(Vote for One) 1					
YES . . . . .	27,685	49.76	19,316	3,065	5,304
NO. . . . .	26,460	47.56	17,054	2,961	6,445
Over Votes . . . . .	70	.13	70	0	0
Under Votes . . . . .	1,424	2.56	1,046	85	293
 <b>Referred Measure 2A</b>					
(Vote for One) 1					
YES . . . . .	73	45.34	38	2	33
NO. . . . .	85	52.80	55	2	28
Over Votes . . . . .	0		0	0	0
Under Votes . . . . .	3	1.86	3	0	0
 <b>REFERRED MEASURE 2B</b>					
(Vote for One) 1					
YES . . . . .	91	56.52	50	3	38
NO. . . . .	64	39.75	43	1	20
Over Votes . . . . .	0		0	0	0
Under Votes . . . . .	6	3.73	3	0	3
 <b>REFERRED MEASURE 2C</b>					
(Vote for One) 1					
YES . . . . .	55	34.16	37	1	17
NO. . . . .	100	62.11	56	3	41
Over Votes . . . . .	0		0	0	0
Under Votes . . . . .	6	3.73	3	0	3

## SUMMARY REPORT

2010 GENERAL ELECTION  
MESA COUNTY, COLORADO  
NOVEMBER 2, 2010

OFFICIAL RESULTS

REPORT-EL45A PAGE 007

RUN DATE:11/16/10 12:31 PM

TOTAL VOTES      %      MAIL IN BALLO      EARLY VOTING      ELECTION DAY

## Referred Measure 2D

(Vote for One) 1

YES . . . . .	468	49.89	302	40	126
NO. . . . .	428	45.63	245	51	132
Over Votes . . . . .	1	.11	1	0	0
Under Votes . . . . .	41	4.37	34	1	6

## Referred Measure 2D Continued

(Vote for One) 1

Paul "Joseph" Browne. . . . .	106	11.83	62	10	34
Roger Granat . . . . .	213	23.77	151	22	40
Patty Hanna. . . . .	162	18.08	89	18	55
Johnny Nichols. . . . .	160	17.86	79	17	64
Over Votes . . . . .	1	.11	1	0	0
Under Votes . . . . .	254	28.35	165	24	65

## REFERRED MEASURE 3A

(Vote for One) 1

YES . . . . .	168	49.12	101	4	63
NO. . . . .	158	46.20	111	3	44
Over Votes . . . . .	0		0	0	0
Under Votes . . . . .	16	4.68	12	0	4

## REFERRED MEASURE 5A

(Vote for One) 1

YES . . . . .	506	65.04	338	57	111
NO. . . . .	238	30.59	156	27	55
Over Votes . . . . .	0		0	0	0
Under Votes . . . . .	34	4.37	23	2	9

WE THE UNDERSIGNED CERTIFY THAT THE  
ABOVE RESULTS ARE TRUE AND CORRECT.

DEM

REP

OTHER

OTHER

DEPUTY CLERK

DATE

November 18, 2010

NUMBERED KEY CANVASS

RUN DATE:11/16/10 12:32 PM

2010 GENERAL ELECTION  
MESA COUNTY, COLORADO  
NOVEMBER 2, 2010

OFFICIAL RESULTS

REPORT-EL52

PAGE 0001

01 = REGISTERED VOTERS - TOTAL	TOTAL	PERCENT	03 = VOTER TURNOUT - TOTAL	TOTAL	PERCENT
02 = BALLOTS CAST - TOTAL	72,193			77.15	
	55,699				

01 02 03

0001 3075439001	1223	. 950	77.68
0002 3075439002	1232	. 956	77.60
0003 3075439003	1229	. 960	78.11
0004 3075439004	1528	1060	69.37
0005 3075439005	1074	. 856	79.70
0006 3075439006	1370	1031	75.26
0007 3075439007	1216	. 914	75.16
0008 3075439008	1034	. 905	87.52
0009 3075439009	1184	. 986	83.28
0010 3075439010	1000	. 851	85.10
0011 3075439011	877	. 724	82.55
0012 3075439012	818	. 603	73.72
0013 3075439013	885	. 625	70.62
0014 3075439014	1030	. 858	83.30
0015 3075439015	972	. 848	87.24
0016 3075439016	1175	1008	85.79
0017 3075439017	949	. 759	79.98
0018 3075439018	907	. 732	80.71
0019 3075439019	704	. 576	81.82
0020 3075439020	762	. 544	71.39
0021 3075439021	719	. 496	68.98
0022 3075439022	1185	. 826	69.70
0023 3075439023	972	. 650	66.87
0024 3075439024	791	. 545	68.90
0025 3075439025	814	. 603	74.08
0026 3075439026	1139	. 900	79.02
0027 3075439027	1058	. 777	73.44
0028 3075439028	844	. 632	74.88
0029 3075439029	1099	. 775	70.52
0030 3075439030	873	. 580	66.44
0031 3075439031	1088	. 878	80.70
0032 3075439032	922	. 742	80.48
0033 3075439033	869	. 750	86.31
0034 3075439034	1045	. 848	81.15
0035 3075439035	158	. 134	84.81
0036 3075539036	1252	1015	81.07
0037 3075539037	1011	. 839	82.99
0038 3075539038	792	. 615	77.65
0039 3075539039	1365	1056	77.36
0040 3075539040	986	. 824	83.57
0041 3075539041	1029	. 851	82.70
0042 3075539042	406	. 329	81.03
0043 3075539043	711	. 611	85.94
0044 3075539044	753	. 649	86.19
0045 3075539045	675	. 568	84.15
0046 3075539046	538	. 471	87.55
0047 3075539047	1148	. 986	85.89
0048 3075539048	611	. 493	80.69
0049 3075539049	807	. 700	86.74
0050 3075539050	793	. 608	76.67
0051 3075539051	586	. 432	73.72
0052 3075539052	443	. 279	62.98
0053 3075539053	1045	. 752	71.96
0054 3075539054	794	. 595	74.94
0055 3075539055	1035	. 783	75.65
0056 3075539056	983	. 747	75.99

NUMBERED KEY CANVASS

RUN DATE:11/16/10 12:32 PM

2010 GENERAL ELECTION  
MESA COUNTY, COLORADO  
NOVEMBER 2, 2010

OFFICIAL RESULTS

REPORT-EL52

PAGE 0002

	TOTAL	PERCENT		TOTAL	PERCENT
01 = REGISTERED VOTERS - TOTAL	72,193		03 = VOTER TURNOUT - TOTAL	77.15	
02 = BALLOTS CAST - TOTAL	55,699				
(CONTINUED FROM PREVIOUS PAGE)	01	02	03		
0057 3075539057	763	. 561	73.53		
0058 3075539058	619	. 380	61.39		
0059 3075539059	654	. 446	68.20		
0060 3075539060	554	. 366	66.06		
0061 3075539061	830	. 635	76.51		
0062 3075539062	697	. 534	76.61		
0063 3075539063	739	. 615	83.22		
0064 3075539064	918	. 729	79.41		
0065 3075539065	895	. 678	75.75		
0066 3075539066	1202	. 905	75.29		
0067 3075539067	798	. 618	77.44		
0068 3075539068	656	. 495	75.46		
0069 3075539069	933	. 672	72.03		
0070 3075539070	1137	. 736	64.73		
0071 3075539071	784	. 498	63.52		
0072 3075539072	725	. 522	72.00		
0073 3075539073	717	. 496	69.18		
0074 3075539074	544	. 319	58.64		
0075 3075539075	559	. 329	58.86		
0076 3075539076	737	. 581	78.83		
0077 3075539077	773	. 549	71.02		
0078 3075539078	742	. 641	86.39		
0079 3075539079	801	. 634	79.15		
0080 3075539080	410	. 338	82.44		
0081 3075539081	705	. 582	82.55		
0082 3075539082	793	. 625	78.81		
0083 3075439083	0	. 45	. . .		
0084 3075539084	0	. 85	. . .		

---



NUMBERED KEY CANVASS

RUN DATE:11/16/10 12:32 PM

2010 GENERAL ELECTION  
MESA COUNTY, COLORADO  
NOVEMBER 2, 2010

OFFICIAL RESULTS

REPORT-EL52      PAGE 0003

REPORT-EL52 PAGE 0003

UNITED STATES SENATOR  
(Vote for One) 1  
01 = Ken Buck (R)  
02 = Michael F. Bennet (D)  
03 = Bob Kinsey (G)  
04 = MacLyn "Mac" Stringer (L)  
05 = Charley Miller (U)

VOTES	PERCENT	
32,971	59.20	06 = J. Moromisato (U)
17,522	31.46	07 = Jason Napolitano (IR)
1,494	2.68	08 = WRITE-IN
886	1.59	09 = OVER VOTES
647	1.16	10 = UNDER VOTES

VOTES	PERCENT
353	.63
619	1.11
18	.03
87	.16
1,099	1.97

		01	02	03	04	05	06	07	08	09	10
0001	3075439001	699	165	20	13	18	12	9	0	1	13
0002	3075439002	687	204	17	13	7	4	14	0	0	10
0003	3075439003	614	275	18	9	6	11	11	0	2	14
0004	3075439004	626	322	26	11	14	5	13	0	3	40
0005	3075439005	548	230	17	17	7	8	15	0	2	12
0006	3075439006	664	281	24	16	6	10	11	0	1	18
0007	3075439007	546	258	31	15	15	4	18	0	2	25
0008	3075439008	588	283	10	8	4	0	3	0	2	7
0009	3075439009	665	266	18	13	4	2	5	0	1	12
0010	3075439010	522	275	10	8	8	4	6	0	0	18
0011	3075439011	461	219	9	8	12	2	5	0	1	7
0012	3075439012	279	248	14	17	8	3	8	0	1	25
0013	3075439013	328	229	26	10	4	4	4	0	2	18
0014	3075439014	547	259	17	10	4	1	4	0	1	15
0015	3075439015	465	343	10	8	2	1	5	0	0	14
0016	3075439016	617	330	19	12	4	5	5	0	1	12
0017	3075439017	406	309	15	6	7	5	5	0	1	5
0018	3075439018	379	301	13	10	2	7	1	0	1	18
0019	3075439019	353	187	11	7	1	0	3	1	0	13
0020	3075439020	180	299	18	15	3	3	13	0	0	13
0021	3075439021	158	274	23	7	5	5	10	0	1	13
0022	3075439022	511	221	34	17	16	5	10	0	0	12
0023	3075439023	342	211	31	20	10	8	11	0	1	16
0024	3075439024	294	181	29	11	13	3	7	0	0	7
0025	3075439025	355	187	15	9	9	10	7	0	0	11
0026	3075439026	555	255	35	13	14	5	13	0	1	9
0027	3075439027	437	249	25	15	11	14	7	0	1	18
0028	3075439028	385	175	23	13	14	5	5	0	0	12
0029	3075439029	472	216	29	12	11	7	14	0	1	13
0030	3075439030	339	154	26	9	17	6	8	0	0	21
0031	3075439031	543	254	19	8	19	4	12	0	1	18
0032	3075439032	463	211	19	16	6	5	8	3	2	9
0033	3075439033	427	260	12	12	7	5	14	0	0	13
0034	3075439034	602	164	21	14	12	11	13	1	1	9
0035	3075439035	92	34	2	4	1	0	1	0	0	0
0036	3075539036	755	186	27	16	9	3	8	1	1	9
0037	3075539037	603	186	11	11	8	3	3	0	2	12
0038	3075539038	356	200	14	13	5	0	6	0	0	21
0039	3075539039	632	346	19	14	12	2	11	1	0	19
0040	3075539040	541	241	13	5	3	2	4	0	2	13
0041	3075539041	530	277	18	5	3	1	4	0	0	13
0042	3075539042	211	98	4	4	3	3	4	0	0	2
0043	3075										

											VOTES	PERCENT	VOTES	PERCENT
UNITED STATES SENATOR														
(Vote for One) 1														
01 = Ken Buck (R)											32,971	59.20	06 = J. Moromisato (U)	353 .63
02 = Michael F. Bennet (D)											17,522	31.46	07 = Jason Napolitano (IR)	619 1.11
03 = Bob Kinsey (G)											1,494	2.68	08 = WRITE-IN	18 .03
04 = Maclyn "Mac" Stringer (L)											886	1.59	09 = OVER VOTES	87 .16
05 = Charley Miller (U)											647	1.16	10 = UNDER VOTES	1,099 1.97
(CONTINUED FROM PREVIOUS PAGE)														
	01	02	03	04	05	06	07	08	09	10				
0052 3075539052	115	128	7	9	4	3	2	0	0	11				
0053 3075539053	367	284	36	21	8	7	7	1	3	18				
0054 3075539054	265	258	23	12	9	2	6	0	3	17				
0055 3075539055	415	289	24	11	16	2	7	0	3	16				
0056 3075539056	456	223	21	11	12	8	10	0	1	5				
0057 3075539057	202	296	18	13	7	3	3	0	1	18				
0058 3075539058	157	158	29	13	3	6	7	0	0	7				
0059 3075539059	245	146	19	8	6	2	7	2	1	10				
0060 3075539060	183	140	12	4	6	4	6	0	1	10				
0061 3075539061	369	200	26	5	4	4	9	0	2	16				
0062 3075539062	274	174	21	17	14	7	11	0	3	13				
0063 3075539063	402	158	12	11	13	3	7	0	0	9				
0064 3075539064	450	200	17	25	13	4	4	0	1	15				
0065 3075539065	392	225	18	11	7	2	4	0	3	16				
0066 3075539066	538	278	23	20	10	6	11	0	4	15				
0067 3075539067	364	174	15	10	16	4	8	0	3	24				
0068 3075539068	315	141	14	6	3	3	7	0	0	6				
0069 3075539069	406	187	25	12	13	3	5	0	1	20				
0070 3075539070	463	175	20	7	14	13	18	2	0	24				
0071 3075539071	265	153	21	16	12	5	16	1	0	9				
0072 3075539072	296	164	16	7	12	3	10	0	4	10				
0073 3075539073	293	125	18	18	10	7	15	0	0	10				
0074 3075539074	169	108	11	12	2	4	6	1	1	5				
0075 3075539075	180	99	12	15	8	3	6	1	0	5				
0076 3075539076	336	187	16	19	6	2	6	0	1	8				
0077 3075539077	324	162	16	14	8	5	7	1	1	11				
0078 3075539078	410	187	14	5	4	1	4	1	1	14				
0079 3075539079	317	237	29	8	8	3	8	0	0	24				
0080 3075539080	227	61	16	4	10	3	7	0	0	10				
0081 3075539081	389	134	20	10	3	3	6	1	0	16				
0082 3075539082	446	139	20	5	5	4	4	0	0	2				
0083 3075439083	30	12	0	0	1	0	1	0	0	1				
0084 3075539084	48	28	2	2	1	0	1	0	0	3				

NUMBERED KEY CANVASS

RUN DATE:11/16/10 12:32 PM

2010 GENERAL ELECTION  
MESA COUNTY, COLORADO  
NOVEMBER 2, 2010

OFFICIAL RESULTS

REPORT-EL52

PAGE 0005

REPRESENTATIVE TO THE 112TH  
UNITED STATES CONGRESS - DIST 3

VOTES PERCENT

VOTES PERCENT

(Vote for One) 1

01 = John Salazar (D)  
02 = Scott R. Tipton (R)  
03 = Gregory Gilman (L)  
04 = Jake Segrest (U)

17,539 31.49  
33,781 60.65  
1,631 2.93  
1,703 3.06

05 = WRITE-IN  
06 = OVER VOTES  
07 = UNDER VOTES

20 .04  
15 .03  
1,010 1.81

	01	02	03	04	05	06	07
0001 3075439001	178	685	27	50	1	0	9
0002 3075439002	222	674	19	29	0	0	12
0003 3075439003	279	616	20	29	0	0	16
0004 3075439004	330	621	22	62	0	0	25
0005 3075439005	256	537	23	29	0	0	11
0006 3075439006	275	658	28	50	1	0	19
0007 3075439007	257	556	34	47	0	0	20
0008 3075439008	272	605	13	7	0	0	8
0009 3075439009	257	677	18	14	1	0	19
0010 3075439010	271	520	21	17	1	2	19
0011 3075439011	211	474	12	19	0	0	8
0012 3075439012	241	302	23	19	0	0	18
0013 3075439013	232	341	12	20	0	1	19
0014 3075439014	254	576	8	10	0	0	10
0015 3075439015	325	494	11	10	0	0	8
0016 3075439016	332	638	14	9	0	0	15
0017 3075439017	292	430	15	12	0	0	10
0018 3075439018	292	402	9	12	1	0	16
0019 3075439019	192	360	11	6	0	0	7
0020 3075439020	314	183	20	15	0	0	12
0021 3075439021	280	170	19	19	1	0	7
0022 3075439022	234	522	27	31	0	1	11
0023 3075439023	220	350	33	35	1	0	11
0024 3075439024	186	312	20	18	0	0	9
0025 3075439025	178	375	21	19	0	0	10
0026 3075439026	250	592	25	24	0	0	9
0027 3075439027	247	447	38	28	1	0	16
0028 3075439028	182	388	31	19	0	0	12
0029 3075439029	221	471	29	39	0	1	14
0030 3075439030	169	331	29	33	0	0	18
0031 3075439031	251	548	33	30	0	0	16
0032 3075439032	213	467	32	21	0	0	9
0033 3075439033	256	442	22	13	0	0	17
0034 3075439034	176	586	38	35	1	0	12
0035 3075439035	34	92	6	2	0	0	0
0036 3075539036	188	754	25	37	0	1	10
0037 3075539037	195	616	8	13	0	0	7
0038 3075539038	185	381	20	13	0	0	16
0039 3075539039	329	659	27	20	0	0	21
0040 3075539040	224	558	17	12	0	0	13
0041 3075539041	257	551	18	15	0	0	10
0042 3075539042	98	214	9	6	0	0	2
0043 3075539043	184	399	5	10	0	0	13
0044 3075539044	192	432	11	1	0	1	12
0045 3075539045	184	353	14	6	1	0	10
0046 3075539046	144	302	10	5	0	0	10
0047 3075539047	290	650	16	17	0	0	13
0048 3075539048	172	288	12	11	0	0	10
0049 3075539049	293	369	15	12	0	1	10
0050 3075539050	274	280	22	16	1	0	15
0051 3075539051	226	173	6	14	0	0	13
0052 3075539052	136	112	9	12	0	0	10

NUMBERED KEY CANVASS

RUN DATE:11/16/10 12:32 PM

2010 GENERAL ELECTION  
MESA COUNTY, COLORADO  
NOVEMBER 2, 2010

OFFICIAL RESULTS

REPORT-EL52 PAGE 0006

REPRESENTATIVE TO THE 112TH  
UNITED STATES CONGRESS - DIST 3

VOTES PERCENT

VOTES PERCENT

(Vote for One) 1

01 = John Salazar (D)	17,539	31.49		
02 = Scott R. Tipton (R)	33,781	60.65	05 = WRITE-IN	20 .04
03 = Gregory Gilman (L)	1,631	2.93	06 = OVER VOTES	15 .03
04 = Jake Segrest (U)	1,703	3.06	07 = UNDER VOTES	1,010 1.81

(CONTINUED FROM PREVIOUS PAGE)

	01	02	03	04	05	06	07
0053 3075539053	287	385	31	25	3	0	21
0054 3075539054	254	276	28	21	0	1	15
0055 3075539055	287	444	17	20	0	2	13
0056 3075539056	216	481	17	21	0	1	11
0057 3075539057	305	208	20	14	2	0	12
0058 3075539058	153	173	20	26	0	0	8
0059 3075539059	154	242	20	17	0	1	12
0060 3075539060	128	196	15	17	0	0	10
0061 3075539061	208	376	16	22	0	0	13
0062 3075539062	184	283	23	31	0	0	13
0063 3075539063	170	397	18	19	0	0	11
0064 3075539064	197	476	28	17	0	0	11
0065 3075539065	208	426	10	23	0	0	11
0066 3075539066	276	561	28	23	0	0	17
0067 3075539067	177	379	14	28	1	0	19
0068 3075539068	142	311	14	20	0	0	8
0069 3075539069	188	422	27	25	0	0	10
0070 3075539070	197	464	26	35	1	0	13
0071 3075539071	160	262	37	27	0	0	12
0072 3075539072	155	303	27	25	0	0	12
0073 3075539073	147	298	19	22	0	0	10
0074 3075539074	108	175	18	11	1	0	6
0075 3075539075	95	186	18	20	0	1	9
0076 3075539076	187	337	28	19	0	1	9
0077 3075539077	169	334	22	16	0	0	8
0078 3075539078	194	404	19	11	0	0	13
0079 3075539079	252	309	28	24	0	0	21
0080 3075539080	64	232	12	20	0	0	10
0081 3075539081	148	376	14	27	1	0	16
0082 3075539082	144	448	8	20	0	0	5
0083 3075439083	11	32	1	0	0	0	1
0084 3075539084	24	52	1	5	0	0	3

		VOTES		PERCENT				VOTES		PERCENT	
GOVERNOR / LIEUTENANT GOVERNOR											
(Vote for One) 1											
01 = John Hickenlooper / Joseph Garcia (D)		19,869	35.67								
02 = Dan Maes / Tambor Williams (R)		9,870	17.72			06 = Paul Noel Fiorino /Heather A. McKibben		219	.39		
03 = Jaimes Brown / Ken Wyble (L)		603	1.08			07 = WRITE-IN		51	.09		
04 = Tom Tancredo / Pat Miller (AC)		23,316	41.86			08 = OVER VOTES		84	.15		
05 = Jason R. Clark / Victoria A. Adams (U)		621	1.11			09 = UNDER VOTES		1,065	1.91		
		01	02	03	04	05	06	07	08	09	
0001	3075439001	191	219	6	504	8	3	0	0	19	
0002	3075439002	254	193	6	481	8	3	0	1	10	
0003	3075439003	321	155	9	451	7	2	0	0	15	
0004	3075439004	355	215	9	445	13	5	0	1	17	
0005	3075439005	283	173	7	366	11	4	0	1	11	
0006	3075439006	317	210	6	461	15	3	0	2	17	
0007	3075439007	283	188	12	391	11	7	1	2	19	
0008	3075439008	331	106	8	443	4	0	0	1	12	
0009	3075439009	316	148	9	484	5	3	0	2	19	
0010	3075439010	336	108	10	375	5	2	6	1	8	
0011	3075439011	257	91	2	354	1	3	3	1	12	
0012	3075439012	270	88	5	215	5	1	0	2	17	
0013	3075439013	254	107	5	230	12	2	0	0	15	
0014	3075439014	298	121	7	407	7	1	0	1	16	
0015	3075439015	413	87	9	330	2	1	0	0	6	
0016	3075439016	387	117	12	471	4	2	2	1	12	
0017	3075439017	350	100	11	277	4	1	2	0	14	
0018	3075439018	329	110	5	259	5	1	0	1	22	
0019	3075439019	212	80	6	258	1	0	1	1	17	
0020	3075439020	325	60	13	131	6	3	0	0	6	
0021	3075439021	289	43	13	122	6	3	3	0	17	
0022	3075439022	234	177	17	351	17	3	0	1	26	
0023	3075439023	232	131	8	248	10	6	3	0	12	
0024	3075439024	205	96	11	207	14	2	0	2	8	
0025	3075439025	203	119	5	251	7	4	0	0	14	
0026	3075439026	288	192	4	392	9	4	0	1	10	
0027	3075439027	284	149	12	295	13	2	0	3	19	
0028	3075439028	203	114	14	274	8	6	0	0	13	
0029	3075439029	242	155	2	340	15	4	2	0	15	
0030	3075439030	178	143	8	222	12	5	0	2	10	
0031	3075439031	287	164	6	390	9	5	0	2	15	
0032	3075439032	241	124	6	354	2	5	0	0	10	
0033	3075439033	277	110	12	321	8	0	3	2	17	
0034	3075439034	190	171	10	457	9	1	0	2	8	
0035	3075439035	37	36	3	57	1	0	0	0	0	
0036	3075539036	208	233	12	540	7	2	1	1	11	
0037	3075539037	230	177	6	407	7	2	0	1	9	
0038	3075539038	228	114	8	245	6	2	0	1	11	
0039	3075539039	407	162	5	440	12	4	0	2	24	
0040	3075539040	293	130	9	361	6	0	2	1	22	
0041	3075539041	329	141	6	355	4	0	0	2	14	
0042	3075539042	116	71	1	128	3	2	0	0	8	
0043	3075539043	240	93	1	265	2	4	1	3	2	
0044	3075539044	269	73	5	287	1	1	0	1	12	
0045	3075539045	227	86	3	233	2	0	1	1	15	
0046	3075539046	193	62	2	189	11	1	0	0	13	
0047	3075539047	370	129	10	445	5	0	0	1	26	
0048	3075539048	208	66	6	189	4	6	3	0	11	
0049	3075539049	348	99	2	226	6	1	2	1	15	
0050	3075539050	297	106	9	170	7	2	1	2	14	
0051	3075539051	233	49	7	113	10	2	0	1	17	
0052	3075539052	145	48	7	68	4	1	0	0	6	

										VOTES	PERCENT	VOTES	PERCENT
GOVERNOR / LIEUTENANT GOVERNOR													
(Vote for One) 1													
01 = John Hickenlooper / Joseph Garcia (D)										19,869	35.67		
02 = Dan Maes / Tambor Williams (R)										9,870	17.72	06 = Paul Noel Fiorino /Heather A. McKibben	219 .39
03 = Jaimes Brown / Ken Wyble (L)										603	1.08	07 = WRITE-IN	51 .09
04 = Tom Tancredo / Pat Miller (AC)										23,316	41.86	08 = OVER VOTES	84 .15
05 = Jason R. Clark / Victoria A. Adams (U)										621	1.11	09 = UNDER VOTES	1,065 1.91
(CONTINUED FROM PREVIOUS PAGE)													
	01	02	03	04	05	06	07	08	09				
0053 3075539053	316	118	18	263	12	6	1	3	15				
0054 3075539054	270	97	7	191	14	2	0	4	10				
0055 3075539055	313	147	5	289	12	1	2	2	12				
0056 3075539056	256	136	7	331	6	2	0	1	8				
0057 3075539057	319	72	9	142	5	2	0	0	12				
0058 3075539058	171	62	8	103	11	6	0	3	16				
0059 3075539059	175	96	4	152	6	3	0	0	10				
0060 3075539060	138	85	5	127	5	1	1	0	4				
0061 3075539061	237	103	8	268	6	3	0	1	9				
0062 3075539062	189	87	13	217	13	5	0	1	9				
0063 3075539063	196	106	3	296	10	1	0	0	3				
0064 3075539064	240	139	9	317	8	0	0	0	16				
0065 3075539065	236	122	5	290	8	3	0	1	13				
0066 3075539066	295	191	10	373	13	7	0	1	14				
0067 3075539067	216	101	7	259	6	7	2	2	18				
0068 3075539068	170	89	6	208	7	1	1	2	11				
0069 3075539069	208	170	10	266	7	1	0	0	10				
0070 3075539070	192	188	4	310	13	10	2	1	16				
0071 3075539071	158	104	15	196	10	6	0	0	9				
0072 3075539072	172	120	4	204	10	3	0	1	8				
0073 3075539073	146	103	6	221	7	3	3	0	7				
0074 3075539074	117	70	3	119	3	1	0	0	6				
0075 3075539075	108	80	7	117	11	3	0	0	3				
0076 3075539076	212	109	7	231	7	1	1	3	10				
0077 3075539077	169	125	5	229	4	2	0	0	15				
0078 3075539078	200	106	9	308	4	1	0	1	12				
0079 3075539079	249	101	4	247	13	2	1	3	14				
0080 3075539080	74	98	4	149	4	1	0	0	8				
0081 3075539081	152	114	5	284	7	3	0	0	17				
0082 3075539082	119	161	7	290	5	5	0	0	38				
0083 3075439083	14	13	1	13	1	0	0	2	1				
0084 3075539084	29	18	1	31	2	0	0	1	3				

NUMBERED KEY CANVASS

RUN DATE:11/16/10 12:32 PM

2010 GENERAL ELECTION  
MESA COUNTY, COLORADO  
NOVEMBER 2, 2010

OFFICIAL RESULTS

REPORT-EL52

PAGE 0009

		VOTES		PERCENT		VOTES		PERCENT	
SECRETARY OF STATE									
(Vote for One) 1									
01 = Scott Gessler (R)		27,703	49.74						
02 = Bernie Buescher (D)		23,365	41.95	04 = OVER VOTES		9		.02	
03 = Amanda Campbell (AC)		3,405	6.11	05 = UNDER VOTES		1,218		2.19	
		01	02	03	04	05			
0001	3075439001	615	258	59	0	18			
0002	3075439002	579	310	47	0	20			
0003	3075439003	513	366	64	0	17			
0004	3075439004	530	411	87	0	32			
0005	3075439005	481	309	47	1	18			
0006	3075439006	567	385	51	1	27			
0007	3075439007	484	352	63	0	15			
0008	3075439008	501	366	27	0	11			
0009	3075439009	546	382	38	0	20			
0010	3075439010	406	394	34	0	17			
0011	3075439011	370	326	21	0	7			
0012	3075439012	238	308	41	0	16			
0013	3075439013	278	297	41	0	9			
0014	3075439014	465	340	37	0	16			
0015	3075439015	363	458	16	0	11			
0016	3075439016	497	466	30	0	15			
0017	3075439017	332	393	17	0	17			
0018	3075439018	321	376	20	0	15			
0019	3075439019	282	247	32	0	15			
0020	3075439020	150	338	45	1	10			
0021	3075439021	134	307	38	0	17			
0022	3075439022	453	280	68	0	25			
0023	3075439023	287	283	67	0	13			
0024	3075439024	244	234	53	0	14			
0025	3075439025	305	236	47	0	15			
0026	3075439026	503	331	53	0	13			
0027	3075439027	389	315	53	0	20			
0028	3075439028	314	244	64	0	10			
0029	3075439029	396	308	57	0	14			
0030	3075439030	285	210	69	0	16			
0031	3075439031	466	335	55	0	22			
0032	3075439032	393	284	54	0	11			
0033	3075439033	371	325	37	1	16			
0034	3075439034	488	261	84	0	15			
0035	3075439035	81	42	9	0	2			
0036	3075539036	645	282	65	0	23			
0037	3075539037	492	307	30	0	10			
0038	3075539038	306	273	28	0	8			
0039	3075539039	533	461	39	0	23			
0040	3075539040	430	356	25	0	13			
0041	3075539041	445	374	21	0	11			
0042	3075539042	172	133	15	0	9			
0043	3075539043	305	282	15	0	9			
0044	3075539044	301	314	16	0	18			
0045	3075539045	247	286	21	0	14			
0046	3075539046	197	248	19	0	7			
0047	3075539047	484	470	20	0	12			
0048	3075539048	211	250	22	0	10			
0049	3075539049	247	408	28	0	17			
0050	3075539050	227	329	32	2	18			
0051	3075539051	134	259	21	0	18			
0052	3075539052	92	151	26	0	10			
0053	3075539053	314	370	51	1	16			
0054	3075539054	232	315	34	0	14			

## NUMBERED KEY CANVASS

RUN DATE:11/16/10 12:32 PM

2010 GENERAL ELECTION  
MESA COUNTY, COLORADO  
NOVEMBER 2, 2010

## OFFICIAL RESULTS

REPORT-EL52 PAGE 0010

	VOTES	PERCENT		VOTES	PERCENT
SECRETARY OF STATE					
(Vote for One) 1					
01 = Scott Gessler (R)	27,703	49.74			
02 = Bernie Buescher (D)	23,365	41.95	04 = OVER VOTES	9	.02
03 = Amanda Campbell (AC)	3,405	6.11	05 = UNDER VOTES	1,218	2.19

(CONTINUED FROM PREVIOUS PAGE)

	01	02	03	04	05
0055 3075539055	362	361	47	0	13
0056 3075539056	390	289	53	0	15
0057 3075539057	178	344	25	1	13
0058 3075539058	144	185	37	0	14
0059 3075539059	209	185	38	0	14
0060 3075539060	165	158	32	0	11
0061 3075539061	308	269	46	0	12
0062 3075539062	229	240	53	0	12
0063 3075539063	339	225	43	0	8
0064 3075539064	364	292	57	0	16
0065 3075539065	365	265	33	0	15
0066 3075539066	457	364	59	0	26
0067 3075539067	302	242	61	0	13
0068 3075539068	245	200	37	0	13
0069 3075539069	368	240	49	0	15
0070 3075539070	422	232	61	0	21
0071 3075539071	233	192	55	1	17
0072 3075539072	276	193	42	0	11
0073 3075539073	261	172	52	0	11
0074 3075539074	152	132	29	0	6
0075 3075539075	170	107	43	0	9
0076 3075539076	261	262	50	0	8
0077 3075539077	290	198	49	0	12
0078 3075539078	342	259	25	0	15
0079 3075539079	253	310	54	0	17
0080 3075539080	201	92	28	0	17
0081 3075539081	338	204	30	0	10
0082 3075539082	365	168	51	0	41
0083 3075439083	25	17	1	0	2
0084 3075539084	48	23	12	0	2



NUMBERED KEY CANVASS

RUN DATE:11/16/10 12:32 PM

2010 GENERAL ELECTION  
MESA COUNTY, COLORADO  
NOVEMBER 2, 2010

OFFICIAL RESULTS

REPORT-EL52

PAGE 0011

STATE TREASURER

(Vote for One) 1

01 = Walker Stapleton (R)

02 = Cary Kennedy (D)

VOTES PERCENT

VOTES PERCENT

34,817 62.51 03 = OVER VOTES  
16,725 30.03 04 = UNDER VOTES

8 .01  
4,149 7.45

-----  
01 02 03 04  
-----

0001 3075439001	729	151	0	70
0002 3075439002	681	192	0	83
0003 3075439003	631	248	0	81
0004 3075439004	663	318	1	78
0005 3075439005	575	222	0	59
0006 3075439006	695	261	0	75
0007 3075439007	589	260	0	65
0008 3075439008	583	258	0	64
0009 3075439009	672	247	0	67
0010 3075439010	534	252	0	65
0011 3075439011	473	212	0	39
0012 3075439012	307	239	0	57
0013 3075439013	332	241	0	52
0014 3075439014	568	233	0	57
0015 3075439015	460	322	1	65
0016 3075439016	637	292	0	79
0017 3075439017	404	310	0	45
0018 3075439018	408	263	0	61
0019 3075439019	350	175	0	51
0020 3075439020	205	292	1	46
0021 3075439021	190	267	0	39
0022 3075439022	560	214	0	52
0023 3075439023	379	223	1	47
0024 3075439024	315	184	0	46
0025 3075439025	394	164	0	45
0026 3075439026	602	243	0	55
0027 3075439027	466	242	0	69
0028 3075439028	416	170	0	46
0029 3075439029	498	223	1	53
0030 3075439030	371	154	0	55
0031 3075439031	588	224	0	66
0032 3075439032	497	204	0	41
0033 3075439033	455	242	0	53
0034 3075439034	622	173	0	53
0035 3075439035	97	25	0	12
0036 3075539036	778	183	0	54
0037 3075539037	629	165	0	45
0038 3075539038	380	192	0	43
0039 3075539039	654	307	0	95
0040 3075539040	554	224	0	46
0041 3075539041	543	254	0	54
0042 3075539042	217	77	0	35
0043 3075539043	381	184	0	46
0044 3075539044	398	196	0	55
0045 3075539045	358	170	0	40
0046 3075539046	281	148	0	42
0047 3075539047	646	273	0	67
0048 3075539048	275	174	0	44
0049 3075539049	370	268	0	62
0050 3075539050	289	262	0	57
0051 3075539051	173	212	0	47
0052 3075539052	123	123	0	33
0053 3075539053	413	289	0	50
0054 3075539054	299	241	1	54
0055 3075539055	450	275	1	57

	VOTES	PERCENT		VOTES	PERCENT
STATE TREASURER					
(Vote for One) 1					
01 = Walker Stapleton (R)	34,817	62.51	03 = OVER VOTES	8	.01
02 = Cary Kennedy (D)	16,725	30.03	04 = UNDER VOTES	4,149	7.45

(CONTINUED FROM PREVIOUS PAGE)

	01	02	03	04
0056 3075539056	486	220	0	41
0057 3075539057	230	286	0	45
0058 3075539058	187	152	0	41
0059 3075539059	264	146	0	36
0060 3075539060	212	127	0	27
0061 3075539061	393	194	0	48
0062 3075539062	308	183	0	43
0063 3075539063	425	163	0	27
0064 3075539064	493	182	0	54
0065 3075539065	423	204	0	51
0066 3075539066	575	255	1	74
0067 3075539067	393	175	0	50
0068 3075539068	323	141	0	31
0069 3075539069	442	176	0	54
0070 3075539070	504	184	0	48
0071 3075539071	292	168	0	38
0072 3075539072	336	149	0	37
0073 3075539073	325	142	0	29
0074 3075539074	192	113	0	14
0075 3075539075	220	90	0	19
0076 3075539076	344	204	0	33
0077 3075539077	344	167	0	38
0078 3075539078	423	179	0	39
0079 3075539079	339	225	0	70
0080 3075539080	241	62	0	35
0081 3075539081	414	133	0	35
0082 3075539082	450	109	0	66
0083 3075439083	29	10	0	6
0084 3075539084	53	29	0	3

				VOTES	PERCENT					VOTES	PERCENT
ATTORNEY GENERAL											
(Vote for One) 1											
01 = Stan Garnett (D)				15,470	27.77	03 = OVER VOTES				13	.02
02 = John Suthers (R)				37,247	66.87	04 = UNDER VOTES				2,968	5.33
				-----							
				01	02	03	04				
				-----							
0001	3075439001	136	776	0	38						
0002	3075439002	184	716	1	55						
0003	3075439003	222	678	0	60						
0004	3075439004	300	705	0	55						
0005	3075439005	212	597	0	47						
0006	3075439006	250	729	1	51						
0007	3075439007	256	616	0	42						
0008	3075439008	227	635	0	43						
0009	3075439009	222	711	0	53						
0010	3075439010	230	578	0	43						
0011	3075439011	181	516	0	27						
0012	3075439012	222	335	1	45						
0013	3075439013	208	388	0	29						
0014	3075439014	219	593	1	45						
0015	3075439015	278	525	0	45						
0016	3075439016	268	689	0	51						
0017	3075439017	257	462	0	40						
0018	3075439018	259	429	0	44						
0019	3075439019	169	377	0	30						
0020	3075439020	286	231	0	27						
0021	3075439021	262	201	0	33						
0022	3075439022	236	551	0	39						
0023	3075439023	210	409	1	30						
0024	3075439024	167	350	0	28						
0025	3075439025	159	421	0	23						
0026	3075439026	229	635	0	36						
0027	3075439027	226	492	0	59						
0028	3075439028	152	448	0	32						
0029	3075439029	208	525	0	42						
0030	3075439030	156	387	0	37						
0031	3075439031	204	630	0	44						
0032	3075439032	194	519	0	29						
0033	3075439033	227	477	0	46						
0034	3075439034	151	651	0	46						
0035	3075439035	24	101	0	9						
0036	3075539036	148	826	0	41						
0037	3075539037	160	646	0	33						
0038	3075539038	175	407	0	33						
0039	3075539039	290	705	0	61						
0040	3075539040	198	576	0	50						
0041	3075539041	215	587	1	48						
0042	3075539042	69	243	0	17						
0043	3075539043	165	426	1	19						
0044	3075539044	156	456	0	37						
0045	3075539045	149	381	0	38						
0046	3075539046	136	309	0	26						
0047	3075539047	227	701	0	58						
0048	3075539048	145	313	0	35						
0049	3075539049	242	415	0	43						
0050	3075539050	251	316	0	41						
0051	3075539051	200	198	0	34						
0052	3075539052	118	130	0	31						
0053	3075539053	269	440	0	43						
0054	3075539054	227	327	1	40						
0055	3075539055	256	481	2	44						

	VOTES	PERCENT		VOTES	PERCENT
ATTORNEY GENERAL					
(Vote for One) 1					
01 = Stan Garnett (D)	15,470	27.77	03 = OVER VOTES	13	.02
02 = John Suthers (R)	37,247	66.87	04 = UNDER VOTES	2,968	5.33

(CONTINUED FROM PREVIOUS PAGE)

	01	02	03	04
0056 3075539056	193	530	0	24
0057 3075539057	276	247	0	38
0058 3075539058	150	203	0	27
0059 3075539059	138	277	0	31
0060 3075539060	123	226	0	17
0061 3075539061	195	410	0	30
0062 3075539062	174	322	1	37
0063 3075539063	157	445	0	13
0064 3075539064	177	506	0	46
0065 3075539065	174	466	0	38
0066 3075539066	232	620	0	53
0067 3075539067	167	422	0	29
0068 3075539068	134	341	1	19
0069 3075539069	170	471	0	31
0070 3075539070	169	534	0	33
0071 3075539071	165	310	0	23
0072 3075539072	132	356	0	34
0073 3075539073	124	349	0	23
0074 3075539074	107	199	0	13
0075 3075539075	96	224	0	9
0076 3075539076	183	376	0	22
0077 3075539077	146	379	0	24
0078 3075539078	157	452	0	32
0079 3075539079	218	363	0	53
0080 3075539080	62	258	1	17
0081 3075539081	121	437	0	24
0082 3075539082	110	471	0	44
0083 3075439083	10	29	0	5
0084 3075539084	23	58	0	4

NUMBERED KEY CANVASS

RUN DATE:11/16/10 12:32 PM

2010 GENERAL ELECTION  
MESA COUNTY, COLORADO  
NOVEMBER 2, 2010

OFFICIAL RESULTS

REPORT-EL52

PAGE 0015

REGENT OF THE UNIVERSITY OF  
COLORADO - AT LARGE

(Vote for One) 1

01 = Melissa Hart (D)  
02 = Steve Bosley (R)  
03 = Jesse B. Wallace (L)

VOTES PERCENT

VOTES PERCENT

15,584 27.98  
32,530 58.40  
3,599 6.46

04 = OVER VOTES  
05 = UNDER VOTES

4 .01  
3,982 7.15

	01	02	03	04	05
0001 3075439001	140	688	70	0	52
0002 3075439002	198	633	54	1	70
0003 3075439003	241	592	54	0	73
0004 3075439004	311	607	77	0	65
0005 3075439005	218	536	43	0	59
0006 3075439006	246	636	74	0	75
0007 3075439007	246	552	60	0	56
0008 3075439008	216	564	54	0	71
0009 3075439009	219	642	56	0	69
0010 3075439010	233	520	45	0	53
0011 3075439011	187	449	41	0	47
0012 3075439012	222	287	43	0	51
0013 3075439013	212	328	45	0	40
0014 3075439014	209	534	61	0	54
0015 3075439015	277	471	42	0	58
0016 3075439016	283	602	47	0	76
0017 3075439017	271	405	31	0	52
0018 3075439018	253	379	38	0	62
0019 3075439019	165	329	41	0	41
0020 3075439020	262	183	56	0	43
0021 3075439021	243	163	44	0	46
0022 3075439022	221	480	78	0	47
0023 3075439023	209	334	69	0	38
0024 3075439024	164	301	50	0	30
0025 3075439025	178	348	42	0	35
0026 3075439026	231	559	48	0	62
0027 3075439027	220	448	39	0	70
0028 3075439028	157	384	51	0	40
0029 3075439029	218	454	50	0	53
0030 3075439030	163	326	54	0	37
0031 3075439031	209	554	54	1	60
0032 3075439032	183	462	49	0	48
0033 3075439033	193	429	56	0	72
0034 3075439034	149	551	84	0	64
0035 3075439035	25	83	11	0	15
0036 3075539036	156	730	61	0	68
0037 3075539037	165	594	35	0	45
0038 3075539038	174	365	29	0	47
0039 3075539039	296	616	59	0	85
0040 3075539040	205	509	49	0	61
0041 3075539041	225	530	36	0	60
0042 3075539042	76	212	16	0	25
0043 3075539043	163	385	24	0	39
0044 3075539044	171	401	20	0	57
0045 3075539045	160	338	21	0	49
0046 3075539046	147	271	21	0	32
0047 3075539047	234	644	30	0	78
0048 3075539048	153	264	32	0	44
0049 3075539049	245	344	35	0	76
0050 3075539050	258	270	30	0	50
0051 3075539051	195	166	32	0	39
0052 3075539052	115	118	21	0	25
0053 3075539053	270	362	59	0	61

NUMBERED KEY CANVASS

RUN DATE:11/16/10 12:32 PM

2010 GENERAL ELECTION  
MESA COUNTY, COLORADO  
NOVEMBER 2, 2010

OFFICIAL RESULTS

REPORT-EL52 PAGE 0016

REGENT OF THE UNIVERSITY OF  
COLORADO - AT LARGE

VOTES PERCENT

VOTES PERCENT

(Vote for One) 1

01 = Melissa Hart (D)  
02 = Steve Bosley (R)  
03 = Jesse B. Wallace (L)

15,584 27.98  
32,530 58.40  
3,599 6.46

04 = OVER VOTES  
05 = UNDER VOTES

4 .01  
3,982 7.15

(CONTINUED FROM PREVIOUS PAGE)

01 02 03 04 05

0054 3075539054	220	279	41	0	55
0055 3075539055	265	421	40	1	56
0056 3075539056	205	453	54	0	35
0057 3075539057	272	195	43	0	51
0058 3075539058	150	168	35	0	27
0059 3075539059	150	233	32	0	31
0060 3075539060	120	198	25	1	22
0061 3075539061	190	347	43	0	55
0062 3075539062	170	283	42	0	39
0063 3075539063	158	395	31	0	31
0064 3075539064	175	456	43	0	55
0065 3075539065	186	401	43	0	48
0066 3075539066	247	536	57	0	65
0067 3075539067	162	365	51	0	40
0068 3075539068	141	286	34	0	34
0069 3075539069	173	420	41	0	38
0070 3075539070	167	467	51	0	51
0071 3075539071	148	272	53	0	25
0072 3075539072	144	312	31	0	35
0073 3075539073	131	285	47	0	33
0074 3075539074	104	175	22	0	18
0075 3075539075	94	186	37	0	12
0076 3075539076	173	326	51	0	31
0077 3075539077	148	331	39	0	31
0078 3075539078	163	392	39	0	47
0079 3075539079	216	310	49	0	59
0080 3075539080	68	227	20	0	23
0081 3075539081	119	385	37	0	41
0082 3075539082	109	417	40	0	59
0083 3075439083	10	26	4	0	5
0084 3075539084	26	51	3	0	5

NUMBERED KEY CANVASS

RUN DATE:11/16/10 12:32 PM

2010 GENERAL ELECTION  
MESA COUNTY, COLORADO  
NOVEMBER 2, 2010

OFFICIAL RESULTS

REPORT-EL52 PAGE 0017

						VOTES	PERCENT				VOTES	PERCENT
STATE SENATE - DISTRICT 7												
(Vote for One) 1												
01 = Steve King (R)						36,426	65.40					
02 = Claudette J. Konola (D)						15,593	28.00	04 = OVER VOTES				
03 = Gilbert R. Fuller (L)						2,140	3.84	05 = UNDER VOTES				

## STATE SENATE - DISTRICT 7

VOTES PERCENT

VOTES PERCENT

(Vote for One) 1

01 = Steve King (R)

36,426 65.40

02 = Claudette J. Konola (D)

15,593 28.00

04 = OVER VOTES

3 .01

03 = Gilbert R. Fuller (L)

2,140 3.84

05 = UNDER VOTES

1,537 2.76

(CONTINUED FROM PREVIOUS PAGE)

	01	02	03	04	05
0055 3075539055	483	248	24	1	27
0056 3075539056	522	191	22	0	12
0057 3075539057	235	282	21	0	23
0058 3075539058	198	148	24	0	10
0059 3075539059	277	124	28	0	17
0060 3075539060	225	115	15	0	11
0061 3075539061	408	191	23	0	13
0062 3075539062	326	158	33	0	17
0063 3075539063	452	136	19	0	8
0064 3075539064	502	171	31	0	25
0065 3075539065	454	184	22	0	18
0066 3075539066	607	226	36	0	36
0067 3075539067	418	157	27	0	16
0068 3075539068	327	132	24	0	12
0069 3075539069	453	175	26	0	18
0070 3075539070	536	154	25	0	21
0071 3075539071	311	141	35	0	11
0072 3075539072	350	133	27	1	11
0073 3075539073	322	129	25	0	20
0074 3075539074	194	102	15	0	8
0075 3075539075	202	96	25	0	6
0076 3075539076	355	187	31	0	8
0077 3075539077	371	133	30	0	15
0078 3075539078	431	172	23	1	14
0079 3075539079	352	221	28	0	33
0080 3075539080	246	63	17	0	12
0081 3075539081	422	118	24	0	18
0082 3075539082	481	85	17	0	42
0083 3075439083	29	9	4	0	3
0084 3075539084	58	20	4	0	3



NUMBERED KEY CANVASS

RUN DATE:11/16/10 12:32 PM

2010 GENERAL ELECTION  
MESA COUNTY, COLORADO  
NOVEMBER 2, 2010

OFFICIAL RESULTS

REPORT-EL52 PAGE 0019

STATE REPRESENTATIVE - DISTRICT 54

VOTES PERCENT

VOTES PERCENT

(Vote for One) 1

01 = Ray Scott (R)

02 = OVER VOTES

20,137 74.78  
0

03 = UNDER VOTES

6,790 25.22

-----  
01 02 03  
-----

0001 3075439001	790	0	160
0002 3075439002	747	0	209
0003 3075439003	744	0	216
0004 3075439004	804	0	256
0005 3075439005	675	0	181
0006 3075439006	801	0	230
0007 3075439007	696	0	218
0008 3075439008	674	0	231
0009 3075439009	740	0	246
0010 3075439010	623	0	228
0011 3075439011	570	0	154
0012 3075439012	421	0	182
0013 3075439013	450	0	175
0014 3075439014	651	0	207
0015 3075439015	556	0	292
0016 3075439016	755	0	253
0017 3075439017	524	0	235
0018 3075439018	494	0	238
0019 3075439019	433	0	143
0020 3075439020	298	0	246
0021 3075439021	268	0	228
0022 3075439022	647	0	179
0023 3075439023	469	0	181
0024 3075439024	409	0	136
0025 3075439025	476	0	127
0026 3075439026	694	0	206
0027 3075439027	585	0	192
0028 3075439028	497	0	135
0029 3075439029	609	0	166
0030 3075439030	444	0	136
0031 3075439031	697	0	181
0032 3075439032	560	0	182
0033 3075439033	518	0	232
0034 3075439034	682	0	166
0035 3075439035	103	0	31
0083 3075439083	33	0	12

---

NUMBERED KEY CANVASS

RUN DATE:11/16/10 12:32 PM

2010 GENERAL ELECTION  
MESA COUNTY, COLORADO  
NOVEMBER 2, 2010

OFFICIAL RESULTS

REPORT-EL52

PAGE 0020

STATE REPRESENTATIVE - DISTRICT 55

(Vote for One) 1

01 = Laura K. Bradford (R)

02 = OVER VOTES

VOTES PERCENT

VOTES PERCENT

21,609 75.10  
0

03 = UNDER VOTES

7,163 24.90

	01	02	03
0036 3075539036	858	0	157
0037 3075539037	696	0	143
0038 3075539038	472	0	143
0039 3075539039	791	0	265
0040 3075539040	631	0	193
0041 3075539041	633	0	218
0042 3075539042	257	0	72
0043 3075539043	455	0	156
0044 3075539044	485	0	164
0045 3075539045	414	0	154
0046 3075539046	338	0	133
0047 3075539047	756	0	230
0048 3075539048	358	0	135
0049 3075539049	458	0	242
0050 3075539050	386	0	222
0051 3075539051	258	0	174
0052 3075539052	185	0	94
0053 3075539053	529	0	223
0054 3075539054	401	0	194
0055 3075539055	567	0	216
0056 3075539056	576	0	171
0057 3075539057	315	0	246
0058 3075539058	263	0	117
0059 3075539059	332	0	114
0060 3075539060	267	0	99
0061 3075539061	482	0	153
0062 3075539062	397	0	137
0063 3075539063	497	0	118
0064 3075539064	577	0	152
0065 3075539065	522	0	156
0066 3075539066	709	0	196
0067 3075539067	477	0	141
0068 3075539068	394	0	101
0069 3075539069	504	0	168
0070 3075539070	593	0	143
0071 3075539071	390	0	108
0072 3075539072	411	0	111
0073 3075539073	393	0	103
0074 3075539074	240	0	79
0075 3075539075	256	0	73
0076 3075539076	443	0	138
0077 3075539077	431	0	118
0078 3075539078	474	0	167
0079 3075539079	435	0	199
0080 3075539080	266	0	72
0081 3075539081	461	0	121
0082 3075539082	508	0	117
0084 3075539084	68	0	17

## COUNTY COMMISSIONER

(Vote for One) 1

01 = Steven Acquafresca (R)

02 = Stephen Saint (L)

VOTES PERCENT

VOTES PERCENT

39,178 70.34 03 = OVER VOTES  
9,796 17.59 04 = UNDER VOTES8 .01  
6,717 12.06-----  
01 02 03 04  
-----

0001 3075439001	715	144	0	91
0002 3075439002	709	142	0	105
0003 3075439003	716	124	1	119
0004 3075439004	725	200	0	135
0005 3075439005	641	122	0	93
0006 3075439006	719	192	0	120
0007 3075439007	647	162	1	104
0008 3075439008	669	124	0	112
0009 3075439009	706	173	0	107
0010 3075439010	628	118	0	105
0011 3075439011	550	103	0	71
0012 3075439012	374	131	0	98
0013 3075439013	435	118	0	72
0014 3075439014	634	130	0	94
0015 3075439015	611	108	0	129
0016 3075439016	758	130	1	119
0017 3075439017	531	128	0	100
0018 3075439018	492	133	0	107
0019 3075439019	402	100	1	73
0020 3075439020	298	130	0	116
0021 3075439021	244	147	0	105
0022 3075439022	551	187	0	88
0023 3075439023	406	174	0	70
0024 3075439024	358	121	0	66
0025 3075439025	428	115	0	60
0026 3075439026	639	159	0	102
0027 3075439027	545	146	1	85
0028 3075439028	467	109	0	56
0029 3075439029	558	132	0	85
0030 3075439030	363	149	0	68
0031 3075439031	668	128	0	82
0032 3075439032	524	149	0	69
0033 3075439033	509	144	0	97
0034 3075439034	607	179	0	62
0035 3075439035	110	18	0	6
0036 3075539036	810	138	0	67
0037 3075539037	671	102	0	66
0038 3075539038	436	101	0	78
0039 3075539039	743	158	0	155
0040 3075539040	636	107	0	81
0041 3075539041	654	110	0	87
0042 3075539042	242	54	0	33
0043 3075539043	490	63	0	58
0044 3075539044	494	77	0	78
0045 3075539045	453	50	0	65
0046 3075539046	366	55	0	50
0047 3075539047	785	96	0	105
0048 3075539048	346	84	0	63
0049 3075539049	477	102	1	120
0050 3075539050	386	109	0	113
0051 3075539051	253	93	1	85
0052 3075539052	152	79	0	48
0053 3075539053	478	167	0	107
0054 3075539054	376	121	0	98
0055 3075539055	529	135	0	119

NUMBERED KEY CANVASS

RUN DATE:11/16/10 12:32 PM

2010 GENERAL ELECTION  
MESA COUNTY, COLORADO  
NOVEMBER 2, 2010

OFFICIAL RESULTS

REPORT-EL52 PAGE 0022

COUNTY COMMISSIONER

(Vote for One) 1

01 = Steven Acquafresca (R)

02 = Stephen Saint (L)

VOTES PERCENT

VOTES PERCENT

39,178 70.34 03 = OVER VOTES  
9,796 17.59 04 = UNDER VOTES

8 .01  
6,717 12.06

(CONTINUED FROM PREVIOUS PAGE)

	01	02	03	04
0056 3075539056	536	131	0	80
0057 3075539057	296	141	0	124
0058 3075539058	218	103	0	59
0059 3075539059	278	109	0	59
0060 3075539060	226	77	0	63
0061 3075539061	429	120	0	86
0062 3075539062	337	118	0	79
0063 3075539063	449	110	0	56
0064 3075539064	534	111	0	84
0065 3075539065	480	115	0	83
0066 3075539066	647	158	0	100
0067 3075539067	407	142	0	69
0068 3075539068	333	102	0	60
0069 3075539069	454	122	0	96
0070 3075539070	537	127	0	72
0071 3075539071	320	131	0	47
0072 3075539072	356	100	0	66
0073 3075539073	340	111	0	45
0074 3075539074	205	74	0	40
0075 3075539075	209	89	0	31
0076 3075539076	400	113	0	68
0077 3075539077	370	123	0	56
0078 3075539078	468	96	0	77
0079 3075539079	398	130	0	106
0080 3075539080	250	60	1	27
0081 3075539081	438	97	0	47
0082 3075539082	460	95	0	70
0083 3075439083	33	4	0	8
0084 3075539084	56	17	0	12

NUMBERED KEY CANVASS

RUN DATE:11/16/10 12:32 PM

2010 GENERAL ELECTION  
MESA COUNTY, COLORADO  
NOVEMBER 2, 2010

OFFICIAL RESULTS

REPORT-EL52 PAGE 0023

COUNTY CLERK AND RECORDER

(Vote for One) 1

01 = Sheila Reiner (R)

02 = OVER VOTES

VOTES PERCENT

42,304 75.95

0

03 = UNDER VOTES

VOTES PERCENT

13,395 24.05

-----  
01 02 03  
-----

0001 3075439001	776	0	174
0002 3075439002	746	0	210
0003 3075439003	760	0	200
0004 3075439004	812	0	248
0005 3075439005	680	0	176
0006 3075439006	803	0	228
0007 3075439007	702	0	212
0008 3075439008	668	0	237
0009 3075439009	754	0	232
0010 3075439010	628	0	223
0011 3075439011	570	0	154
0012 3075439012	429	0	174
0013 3075439013	473	0	152
0014 3075439014	652	0	206
0015 3075439015	585	0	263
0016 3075439016	771	0	237
0017 3075439017	557	0	202
0018 3075439018	518	0	214
0019 3075439019	441	0	135
0020 3075439020	322	0	222
0021 3075439021	285	0	211
0022 3075439022	660	0	166
0023 3075439023	479	0	171
0024 3075439024	419	0	126
0025 3075439025	489	0	114
0026 3075439026	700	0	200
0027 3075439027	590	0	187
0028 3075439028	514	0	118
0029 3075439029	622	0	153
0030 3075439030	448	0	132
0031 3075439031	714	0	164
0032 3075439032	582	0	160
0033 3075439033	526	0	224
0034 3075439034	674	0	174
0035 3075439035	105	0	29
0036 3075539036	850	0	165
0037 3075539037	696	0	143
0038 3075539038	479	0	136
0039 3075539039	772	0	284
0040 3075539040	636	0	188
0041 3075539041	653	0	198
0042 3075539042	267	0	62
0043 3075539043	468	0	143
0044 3075539044	494	0	155
0045 3075539045	433	0	135
0046 3075539046	342	0	129
0047 3075539047	759	0	227
0048 3075539048	378	0	115
0049 3075539049	480	0	220
0050 3075539050	396	0	212
0051 3075539051	277	0	155
0052 3075539052	192	0	87
0053 3075539053	538	0	214
0054 3075539054	410	0	185
0055 3075539055	574	0	209

NUMBERED KEY CANVASS

RUN DATE:11/16/10 12:32 PM

2010 GENERAL ELECTION  
MESA COUNTY, COLORADO  
NOVEMBER 2, 2010

OFFICIAL RESULTS

REPORT-EL52 PAGE 0024

COUNTY CLERK AND RECORDER

(Vote for One) 1

01 = Sheila Reiner (R)

02 = OVER VOTES

VOTES PERCENT

42,304 75.95  
0

03 = UNDER VOTES

VOTES PERCENT

13,395 24.05

(CONTINUED FROM PREVIOUS PAGE)

-----  
01 02 03  
-----

0056 3075539056	578	0	169
0057 3075539057	343	0	218
0058 3075539058	269	0	111
0059 3075539059	342	0	104
0060 3075539060	265	0	101
0061 3075539061	478	0	157
0062 3075539062	396	0	138
0063 3075539063	506	0	109
0064 3075539064	584	0	145
0065 3075539065	523	0	155
0066 3075539066	704	0	201
0067 3075539067	471	0	147
0068 3075539068	388	0	107
0069 3075539069	507	0	165
0070 3075539070	597	0	139
0071 3075539071	385	0	113
0072 3075539072	420	0	102
0073 3075539073	400	0	96
0074 3075539074	240	0	79
0075 3075539075	255	0	74
0076 3075539076	448	0	133
0077 3075539077	417	0	132
0078 3075539078	471	0	170
0079 3075539079	444	0	190
0080 3075539080	263	0	75
0081 3075539081	472	0	110
0082 3075539082	488	0	137
0083 3075439083	31	0	14
0084 3075539084	71	0	14

---

NUMBERED KEY CANVASS

RUN DATE:11/16/10 12:32 PM

2010 GENERAL ELECTION  
MESA COUNTY, COLORADO  
NOVEMBER 2, 2010

OFFICIAL RESULTS

REPORT-EL52

PAGE 0025

COUNTY TREASURER

(Vote for One) 1

01 = Janice Rich (R)

02 = OVER VOTES

VOTES PERCENT

43,069 77.32  
0

03 = UNDER VOTES

VOTES PERCENT

12,630 22.68

	01	02	03
0001 3075439001	784	0	166
0002 3075439002	749	0	207
0003 3075439003	763	0	197
0004 3075439004	833	0	227
0005 3075439005	690	0	166
0006 3075439006	812	0	219
0007 3075439007	709	0	205
0008 3075439008	685	0	220
0009 3075439009	754	0	232
0010 3075439010	648	0	203
0011 3075439011	575	0	149
0012 3075439012	437	0	166
0013 3075439013	481	0	144
0014 3075439014	672	0	186
0015 3075439015	599	0	249
0016 3075439016	799	0	209
0017 3075439017	570	0	189
0018 3075439018	528	0	204
0019 3075439019	445	0	131
0020 3075439020	333	0	211
0021 3075439021	293	0	203
0022 3075439022	667	0	159
0023 3075439023	489	0	161
0024 3075439024	437	0	108
0025 3075439025	484	0	119
0026 3075439026	702	0	198
0027 3075439027	595	0	182
0028 3075439028	509	0	123
0029 3075439029	632	0	143
0030 3075439030	450	0	130
0031 3075439031	728	0	150
0032 3075439032	576	0	166
0033 3075439033	543	0	207
0034 3075439034	680	0	168
0035 3075439035	104	0	30
0036 3075539036	857	0	158
0037 3075539037	705	0	134
0038 3075539038	497	0	118
0039 3075539039	804	0	252
0040 3075539040	649	0	175
0041 3075539041	664	0	187
0042 3075539042	264	0	65
0043 3075539043	490	0	121
0044 3075539044	504	0	145
0045 3075539045	443	0	125
0046 3075539046	356	0	115
0047 3075539047	782	0	204
0048 3075539048	386	0	107
0049 3075539049	500	0	200
0050 3075539050	400	0	208
0051 3075539051	293	0	139
0052 3075539052	196	0	83
0053 3075539053	553	0	199
0054 3075539054	419	0	176
0055 3075539055	589	0	194

NUMBERED KEY CANVASS

RUN DATE:11/16/10 12:32 PM

2010 GENERAL ELECTION  
MESA COUNTY, COLORADO  
NOVEMBER 2, 2010

OFFICIAL RESULTS

REPORT-EL52 PAGE 0026

	VOTES	PERCENT		VOTES	PERCENT
COUNTY TREASURER					
(Vote for One) 1					
01 = Janice Rich (R)	43,069	77.32			
02 = OVER VOTES	0		03 = UNDER VOTES	12,630	22.68

(CONTINUED FROM PREVIOUS PAGE)	01	02	03
0056 3075539056	591	0	156
0057 3075539057	350	0	211
0058 3075539058	274	0	106
0059 3075539059	347	0	99
0060 3075539060	269	0	97
0061 3075539061	499	0	136
0062 3075539062	413	0	121
0063 3075539063	507	0	108
0064 3075539064	591	0	138
0065 3075539065	533	0	145
0066 3075539066	709	0	196
0067 3075539067	489	0	129
0068 3075539068	399	0	96
0069 3075539069	518	0	154
0070 3075539070	609	0	127
0071 3075539071	390	0	108
0072 3075539072	425	0	97
0073 3075539073	396	0	100
0074 3075539074	241	0	78
0075 3075539075	264	0	65
0076 3075539076	450	0	131
0077 3075539077	420	0	129
0078 3075539078	477	0	164
0079 3075539079	454	0	180
0080 3075539080	270	0	68
0081 3075539081	482	0	100
0082 3075539082	495	0	130
0083 3075439083	31	0	14
0084 3075539084	70	0	15



NUMBERED KEY CANVASS

RUN DATE:11/16/10 12:32 PM

2010 GENERAL ELECTION  
MESA COUNTY, COLORADO  
NOVEMBER 2, 2010

OFFICIAL RESULTS

REPORT-EL52

PAGE 0027

COUNTY ASSESSOR

VOTES PERCENT

VOTES PERCENT

(Vote for One) 1

01 = Barbara A. Brewer (R)

02 = OVER VOTES

41,712 74.89  
0

03 = UNDER VOTES

13,987 25.11

	01	02	03
0001 3075439001	758	0	192
0002 3075439002	732	0	224
0003 3075439003	761	0	199
0004 3075439004	796	0	264
0005 3075439005	682	0	174
0006 3075439006	799	0	232
0007 3075439007	681	0	233
0008 3075439008	659	0	246
0009 3075439009	732	0	254
0010 3075439010	626	0	225
0011 3075439011	560	0	164
0012 3075439012	417	0	186
0013 3075439013	473	0	152
0014 3075439014	636	0	222
0015 3075439015	577	0	271
0016 3075439016	763	0	245
0017 3075439017	535	0	224
0018 3075439018	508	0	224
0019 3075439019	437	0	139
0020 3075439020	313	0	231
0021 3075439021	286	0	210
0022 3075439022	639	0	187
0023 3075439023	476	0	174
0024 3075439024	429	0	116
0025 3075439025	478	0	125
0026 3075439026	683	0	217
0027 3075439027	588	0	189
0028 3075439028	507	0	125
0029 3075439029	620	0	155
0030 3075439030	441	0	139
0031 3075439031	703	0	175
0032 3075439032	560	0	182
0033 3075439033	525	0	225
0034 3075439034	662	0	186
0035 3075439035	98	0	36
0036 3075539036	840	0	175
0037 3075539037	685	0	154
0038 3075539038	483	0	132
0039 3075539039	757	0	299
0040 3075539040	620	0	204
0041 3075539041	632	0	219
0042 3075539042	255	0	74
0043 3075539043	467	0	144
0044 3075539044	478	0	171
0045 3075539045	427	0	141
0046 3075539046	338	0	133
0047 3075539047	749	0	237
0048 3075539048	367	0	126
0049 3075539049	472	0	228
0050 3075539050	388	0	220
0051 3075539051	273	0	159
0052 3075539052	188	0	91
0053 3075539053	540	0	212
0054 3075539054	407	0	188
0055 3075539055	561	0	222

NUMBERED KEY CANVASS

RUN DATE:11/16/10 12:32 PM

2010 GENERAL ELECTION  
MESA COUNTY, COLORADO  
NOVEMBER 2, 2010

OFFICIAL RESULTS

REPORT-EL52 PAGE 0028

COUNTY ASSESSOR

VOTES PERCENT

VOTES PERCENT

(Vote for One) 1

01 = Barbara A. Brewer (R)

41,712 74.89

02 = OVER VOTES

0

03 = UNDER VOTES

13,987 25.11

(CONTINUED FROM PREVIOUS PAGE)

01 02 03

0056 3075539056	574	0	173
0057 3075539057	342	0	219
0058 3075539058	273	0	107
0059 3075539059	333	0	113
0060 3075539060	261	0	105
0061 3075539061	467	0	168
0062 3075539062	390	0	144
0063 3075539063	492	0	123
0064 3075539064	575	0	154
0065 3075539065	528	0	150
0066 3075539066	698	0	207
0067 3075539067	479	0	139
0068 3075539068	379	0	116
0069 3075539069	501	0	171
0070 3075539070	588	0	148
0071 3075539071	382	0	116
0072 3075539072	423	0	99
0073 3075539073	385	0	111
0074 3075539074	239	0	80
0075 3075539075	257	0	72
0076 3075539076	446	0	135
0077 3075539077	420	0	129
0078 3075539078	453	0	188
0079 3075539079	443	0	191
0080 3075539080	264	0	74
0081 3075539081	463	0	119
0082 3075539082	488	0	137
0083 3075439083	31	0	14
0084 3075539084	71	0	14

## COUNTY SHERIFF

VOTES PERCENT

VOTES PERCENT

(Vote for One) 1

01 = Stan Hilkey (R)

02 = OVER VOTES

43,537 78.16

0

03 = UNDER VOTES

12,162 21.84

	01	02	03
0001 3075439001	791	0	159
0002 3075439002	763	0	193
0003 3075439003	790	0	170
0004 3075439004	833	0	227
0005 3075439005	705	0	151
0006 3075439006	829	0	202
0007 3075439007	715	0	199
0008 3075439008	706	0	199
0009 3075439009	765	0	221
0010 3075439010	654	0	197
0011 3075439011	586	0	138
0012 3075439012	442	0	161
0013 3075439013	485	0	140
0014 3075439014	674	0	184
0015 3075439015	619	0	229
0016 3075439016	813	0	195
0017 3075439017	561	0	198
0018 3075439018	538	0	194
0019 3075439019	433	0	143
0020 3075439020	337	0	207
0021 3075439021	285	0	211
0022 3075439022	652	0	174
0023 3075439023	487	0	163
0024 3075439024	434	0	111
0025 3075439025	492	0	111
0026 3075439026	713	0	187
0027 3075439027	597	0	180
0028 3075439028	530	0	102
0029 3075439029	630	0	145
0030 3075439030	450	0	130
0031 3075439031	734	0	144
0032 3075439032	582	0	160
0033 3075439033	562	0	188
0034 3075439034	668	0	180
0035 3075439035	99	0	35
0036 3075539036	863	0	152
0037 3075539037	711	0	128
0038 3075539038	502	0	113
0039 3075539039	807	0	249
0040 3075539040	658	0	166
0041 3075539041	690	0	161
0042 3075539042	264	0	65
0043 3075539043	498	0	113
0044 3075539044	507	0	142
0045 3075539045	450	0	118
0046 3075539046	364	0	107
0047 3075539047	792	0	194
0048 3075539048	386	0	107
0049 3075539049	513	0	187
0050 3075539050	409	0	199
0051 3075539051	294	0	138
0052 3075539052	189	0	90
0053 3075539053	572	0	180
0054 3075539054	433	0	162
0055 3075539055	590	0	193

NUMBERED KEY CANVASS

RUN DATE:11/16/10 12:32 PM

2010 GENERAL ELECTION  
MESA COUNTY, COLORADO  
NOVEMBER 2, 2010

OFFICIAL RESULTS

REPORT-EL52 PAGE 0030

COUNTY SHERIFF

(Vote for One) 1

01 = Stan Hilkey (R)

02 = OVER VOTES

VOTES PERCENT

43,537 78.16  
0

03 = UNDER VOTES

VOTES PERCENT

12,162 21.84

(CONTINUED FROM PREVIOUS PAGE)

01 02 03

0056 3075539056	604	0	143
0057 3075539057	365	0	196
0058 3075539058	279	0	101
0059 3075539059	343	0	103
0060 3075539060	267	0	99
0061 3075539061	494	0	141
0062 3075539062	413	0	121
0063 3075539063	518	0	97
0064 3075539064	596	0	133
0065 3075539065	541	0	137
0066 3075539066	722	0	183
0067 3075539067	496	0	122
0068 3075539068	400	0	95
0069 3075539069	525	0	147
0070 3075539070	605	0	131
0071 3075539071	394	0	104
0072 3075539072	432	0	90
0073 3075539073	401	0	95
0074 3075539074	243	0	76
0075 3075539075	257	0	72
0076 3075539076	461	0	120
0077 3075539077	432	0	117
0078 3075539078	486	0	155
0079 3075539079	468	0	166
0080 3075539080	270	0	68
0081 3075539081	480	0	102
0082 3075539082	496	0	129
0083 3075439083	33	0	12
0084 3075539084	70	0	15

NUMBERED KEY CANVASS

RUN DATE:11/16/10 12:32 PM

2010 GENERAL ELECTION  
MESA COUNTY, COLORADO  
NOVEMBER 2, 2010

OFFICIAL RESULTS

REPORT-EL52

PAGE 0031

COUNTY SURVEYOR

(Vote for One) 1

01 = Patrick R. Green (D)

02 = OVER VOTES

VOTES PERCENT

VOTES PERCENT

35,067 62.96  
0

03 = UNDER VOTES

20,632 37.04

-----  
01 02 03  
-----

0001 3075439001	546	0	404
0002 3075439002	538	0	418
0003 3075439003	606	0	354
0004 3075439004	685	0	375
0005 3075439005	527	0	329
0006 3075439006	607	0	424
0007 3075439007	556	0	358
0008 3075439008	524	0	381
0009 3075439009	550	0	436
0010 3075439010	537	0	314
0011 3075439011	443	0	281
0012 3075439012	414	0	189
0013 3075439013	417	0	208
0014 3075439014	502	0	356
0015 3075439015	499	0	349
0016 3075439016	628	0	380
0017 3075439017	503	0	256
0018 3075439018	458	0	274
0019 3075439019	354	0	222
0020 3075439020	363	0	181
0021 3075439021	334	0	162
0022 3075439022	520	0	306
0023 3075439023	410	0	240
0024 3075439024	372	0	173
0025 3075439025	408	0	195
0026 3075439026	547	0	353
0027 3075439027	499	0	278
0028 3075439028	397	0	235
0029 3075439029	528	0	247
0030 3075439030	388	0	192
0031 3075439031	549	0	329
0032 3075439032	472	0	270
0033 3075439033	455	0	295
0034 3075439034	472	0	376
0035 3075439035	79	0	55
0036 3075539036	570	0	445
0037 3075539037	505	0	334
0038 3075539038	401	0	214
0039 3075539039	681	0	375
0040 3075539040	482	0	342
0041 3075539041	512	0	339
0042 3075539042	206	0	123
0043 3075539043	395	0	216
0044 3075539044	407	0	242
0045 3075539045	377	0	191
0046 3075539046	285	0	186
0047 3075539047	604	0	382
0048 3075539048	312	0	181
0049 3075539049	440	0	260
0050 3075539050	392	0	216
0051 3075539051	287	0	145
0052 3075539052	195	0	84
0053 3075539053	521	0	231
0054 3075539054	394	0	201
0055 3075539055	495	0	288

NUMBERED KEY CANVASS

2010 GENERAL ELECTION  
MESA COUNTY, COLORADO  
NOVEMBER 2, 2010

OFFICIAL RESULTS

RUN DATE:11/16/10 12:32 PM

REPORT-EL52 PAGE 0032

COUNTY SURVEYOR

(Vote for One) 1

01 = Patrick R. Green (D)

02 = OVER VOTES

VOTES PERCENT

35,067 62.96  
0

03 = UNDER VOTES

VOTES PERCENT

20,632 37.04

(CONTINUED FROM PREVIOUS PAGE)

01 02 03

0056 3075539056	502	0	245
0057 3075539057	383	0	178
0058 3075539058	273	0	107
0059 3075539059	301	0	145
0060 3075539060	246	0	120
0061 3075539061	422	0	213
0062 3075539062	366	0	168
0063 3075539063	405	0	210
0064 3075539064	476	0	253
0065 3075539065	428	0	250
0066 3075539066	590	0	315
0067 3075539067	386	0	232
0068 3075539068	315	0	180
0069 3075539069	429	0	243
0070 3075539070	468	0	268
0071 3075539071	343	0	155
0072 3075539072	356	0	166
0073 3075539073	330	0	166
0074 3075539074	214	0	105
0075 3075539075	223	0	106
0076 3075539076	400	0	181
0077 3075539077	329	0	220
0078 3075539078	390	0	251
0079 3075539079	412	0	222
0080 3075539080	198	0	140
0081 3075539081	330	0	252
0082 3075539082	332	0	293
0083 3075439083	26	0	19
0084 3075539084	46	0	39

NUMBERED KEY CANVASS

RUN DATE:11/16/10 12:32 PM

2010 GENERAL ELECTION  
MESA COUNTY, COLORADO  
NOVEMBER 2, 2010

OFFICIAL RESULTS

REPORT-EL52

PAGE 0033

COUNTY CORONER

(Vote for One) 1

01 = Dean Havlik (D)

02 = OVER VOTES

VOTES PERCENT

VOTES PERCENT

36,072 64.76  
0

03 = UNDER VOTES

19,628 35.24

	01	02	03
0001 3075439001	562	0	388
0002 3075439002	550	0	406
0003 3075439003	618	0	342
0004 3075439004	705	0	355
0005 3075439005	548	0	308
0006 3075439006	626	0	405
0007 3075439007	563	0	351
0008 3075439008	562	0	343
0009 3075439009	568	0	418
0010 3075439010	556	0	295
0011 3075439011	458	0	266
0012 3075439012	421	0	182
0013 3075439013	427	0	198
0014 3075439014	516	0	342
0015 3075439015	532	0	316
0016 3075439016	642	0	366
0017 3075439017	520	0	239
0018 3075439018	477	0	255
0019 3075439019	365	0	211
0020 3075439020	370	0	174
0021 3075439021	338	0	158
0022 3075439022	526	0	300
0023 3075439023	423	0	227
0024 3075439024	385	0	160
0025 3075439025	413	0	190
0026 3075439026	569	0	331
0027 3075439027	512	0	265
0028 3075439028	407	0	225
0029 3075439029	538	0	237
0030 3075439030	393	0	187
0031 3075439031	568	0	310
0032 3075439032	478	0	264
0033 3075439033	466	0	284
0034 3075439034	484	0	364
0035 3075439035	78	0	56
0036 3075539036	605	0	410
0037 3075539037	519	0	320
0038 3075539038	415	0	200
0039 3075539039	706	0	350
0040 3075539040	512	0	312
0041 3075539041	540	0	311
0042 3075539042	213	0	116
0043 3075539043	420	0	191
0044 3075539044	426	0	223
0045 3075539045	394	0	174
0046 3075539046	296	0	175
0047 3075539047	632	0	354
0048 3075539048	317	0	176
0049 3075539049	462	0	238
0050 3075539050	395	0	213
0051 3075539051	297	0	135
0052 3075539052	196	0	83
0053 3075539053	535	0	217
0054 3075539054	397	0	198
0055 3075539055	514	0	269

NUMBERED KEY CANVASS

RUN DATE:11/16/10 12:32 PM

2010 GENERAL ELECTION  
MESA COUNTY, COLORADO  
NOVEMBER 2, 2010

OFFICIAL RESULTS

REPORT-EL52 PAGE 0034

COUNTY CORONER

(Vote for One) 1

01 = Dean Havlik (D)

02 = OVER VOTES

VOTES PERCENT

36,072 64.76

0

03 = UNDER VOTES

VOTES PERCENT

19,628 35.24

(CONTINUED FROM PREVIOUS PAGE)

01 02 03

0056 3075539056	508	0	240
0057 3075539057	392	0	169
0058 3075539058	275	0	105
0059 3075539059	305	0	141
0060 3075539060	252	0	114
0061 3075539061	431	0	204
0062 3075539062	376	0	158
0063 3075539063	411	0	204
0064 3075539064	492	0	237
0065 3075539065	434	0	244
0066 3075539066	598	0	307
0067 3075539067	396	0	222
0068 3075539068	331	0	164
0069 3075539069	442	0	230
0070 3075539070	480	0	256
0071 3075539071	358	0	140
0072 3075539072	357	0	165
0073 3075539073	329	0	167
0074 3075539074	217	0	102
0075 3075539075	223	0	106
0076 3075539076	403	0	178
0077 3075539077	333	0	216
0078 3075539078	406	0	235
0079 3075539079	427	0	207
0080 3075539080	197	0	141
0081 3075539081	336	0	246
0082 3075539082	332	0	293
0083 3075439083	28	0	17
0084 3075539084	48	0	37



## NUMBERED KEY CANVASS

RUN DATE:11/16/10 12:32 PM

2010 GENERAL ELECTION  
MESA COUNTY, COLORADO  
NOVEMBER 2, 2010

OFFICIAL RESULTS

REPORT-EL52

PAGE 0035

Supreme Court Justice - Bender  
(Vote for One) 1

01 = YES

02 = NO

VOTES PERCENT

VOTES PERCENT

27,041 48.55

19,634 35.25

03 = OVER VOTES

04 = UNDER VOTES

35 .06

8,989 16.14

01	02	03	04
----	----	----	----

0001 3075439001	410	402	1	137
0002 3075439002	429	377	0	150
0003 3075439003	472	322	1	165
0004 3075439004	498	387	0	175
0005 3075439005	407	310	0	139
0006 3075439006	494	365	2	170
0007 3075439007	412	359	0	143
0008 3075439008	383	364	0	158
0009 3075439009	433	396	1	156
0010 3075439010	405	319	1	126
0011 3075439011	336	280	0	108
0012 3075439012	305	195	0	103
0013 3075439013	329	191	0	105
0014 3075439014	389	337	3	129
0015 3075439015	444	275	0	129
0016 3075439016	476	354	0	178
0017 3075439017	415	227	0	117
0018 3075439018	359	228	1	144
0019 3075439019	276	196	1	103
0020 3075439020	282	157	0	105
0021 3075439021	250	145	0	101
0022 3075439022	376	326	0	124
0023 3075439023	340	212	0	98
0024 3075439024	266	203	0	76
0025 3075439025	320	201	2	80
0026 3075439026	407	354	0	139
0027 3075439027	414	242	0	121
0028 3075439028	294	245	0	93
0029 3075439029	381	283	0	111
0030 3075439030	304	197	1	78
0031 3075439031	438	309	0	131
0032 3075439032	329	303	0	110
0033 3075439033	298	321	1	130
0034 3075439034	368	335	0	145
0035 3075439035	58	60	0	16
0036 3075539036	422	435	1	157
0037 3075539037	408	309	0	122
0038 3075539038	312	204	0	99
0039 3075539039	520	343	0	193
0040 3075539040	415	301	0	108
0041 3075539041	442	241	1	167
0042 3075539042	174	110	1	44
0043 3075539043	317	205	0	89
0044 3075539044	343	199	0	107
0045 3075539045	293	180	1	94
0046 3075539046	228	156	0	87
0047 3075539047	477	351	1	157
0048 3075539048	229	177	0	87
0049 3075539049	360	206	0	134
0050 3075539050	325	159	1	123
0051 3075539051	228	101	0	103
0052 3075539052	151	84	0	44
0053 3075539053	378	223	1	150
0054 3075539054	321	173	0	101
0055 3075539055	392	237	3	151

NUMBERED KEY CANVASS

RUN DATE:11/16/10 12:32 PM

2010 GENERAL ELECTION  
MESA COUNTY, COLORADO  
NOVEMBER 2, 2010

OFFICIAL RESULTS

REPORT-EL52 PAGE 0036

Supreme Court Justice - Bender

(Vote for One) 1

01 = YES

02 = NO

VOTES PERCENT

27,041 48.55

19,634 35.25

03 = OVER VOTES

04 = UNDER VOTES

VOTES PERCENT

35 .06

8,989 16.14

(CONTINUED FROM PREVIOUS PAGE)

	01	02	03	04
0056 3075539056	339	300	2	106
0057 3075539057	286	157	0	118
0058 3075539058	210	109	0	61
0059 3075539059	221	158	0	67
0060 3075539060	196	114	0	56
0061 3075539061	289	236	0	110
0062 3075539062	257	203	1	73
0063 3075539063	274	257	1	83
0064 3075539064	381	261	0	87
0065 3075539065	326	230	1	121
0066 3075539066	482	263	0	160
0067 3075539067	275	238	0	105
0068 3075539068	229	180	0	86
0069 3075539069	319	239	2	112
0070 3075539070	378	249	0	109
0071 3075539071	252	183	0	63
0072 3075539072	275	179	1	67
0073 3075539073	255	166	0	75
0074 3075539074	155	119	0	45
0075 3075539075	169	120	0	40
0076 3075539076	303	200	1	77
0077 3075539077	252	221	0	76
0078 3075539078	278	267	0	96
0079 3075539079	315	207	0	112
0080 3075539080	168	133	0	37
0081 3075539081	273	219	1	89
0082 3075539082	294	217	0	114
0083 3075439083	13	18	0	14
0084 3075539084	45	20	0	20

RUN DATE:11/16/10 12:32 PM

REPORT-EL52

PAGE 0037

		VOTES PERCENT		VOTES PERCENT	
Supreme Court Justice - Martinez					
(Vote for One) 1					
01 = YES		25,868	46.44	03 = OVER VOTES	19 .03
02 = NO		20,605	36.99	04 = UNDER VOTES	9,207 16.53
		01	02	03	04
0001 3075439001		352	457	0	141
0002 3075439002		395	410	1	150
0003 3075439003		465	334	0	161
0004 3075439004		489	394	0	177
0005 3075439005		388	327	0	141
0006 3075439006		478	381	0	172
0007 3075439007		397	367	1	149
0008 3075439008		365	381	1	158
0009 3075439009		410	418	0	158
0010 3075439010		385	336	0	130
0011 3075439011		331	286	0	107
0012 3075439012		316	185	1	101
0013 3075439013		324	201	0	100
0014 3075439014		370	359	0	129
0015 3075439015		431	285	0	132
0016 3075439016		453	372	1	182
0017 3075439017		401	239	1	118
0018 3075439018		344	242	0	146
0019 3075439019		260	208	0	108
0020 3075439020		278	159	0	107
0021 3075439021		255	137	1	103
0022 3075439022		362	335	0	129
0023 3075439023		323	227	1	99
0024 3075439024		248	216	0	81
0025 3075439025		308	216	0	79
0026 3075439026		392	369	0	139
0027 3075439027		399	257	0	121
0028 3075439028		280	257	0	95
0029 3075439029		366	298	1	110
0030 3075439030		293	208	0	79
0031 3075439031		404	338	0	136
0032 3075439032		307	318	0	117
0033 3075439033		292	325	0	133
0034 3075439034		352	348	0	148
0035 3075439035		59	58	0	17
0036 3075539036		398	452	2	163
0037 3075539037		375	340	0	124
0038 3075539038		299	212	0	104
0039 3075539039		510	354	0	192
0040 3075539040		393	317	0	114
0041 3075539041		417	258	0	176
0042 3075539042		162	118	0	49
0043 3075539043		302	217	1	91
0044 3075539044		319	212	0	118
0045 3075539045		289	182	0	97
0046 3075539046		208	169	0	94
0047 3075539047		455	371	0	160
0048 3075539048		223	179	0	91
0049 3075539049		360	204	0	136
0050 3075539050		318	169	0	121
0051 3075539051		236	100	0	96
0052 3075539052		156	81	0	42
0053 3075539053		361	240	1	150
0054 3075539054		310	182	0	103
0055 3075539055		378	244	0	161

NUMBERED KEY CANVASS

RUN DATE:11/16/10 12:32 PM

2010 GENERAL ELECTION  
MESA COUNTY, COLORADO  
NOVEMBER 2, 2010

OFFICIAL RESULTS

REPORT-EL52 PAGE 0038

Supreme Court Justice - Martinez  
(Vote for One) 1

01 = YES

02 = NO

VOTES PERCENT

25.868 46.44  
20.605 36.99

03 = OVER VOTES  
04 = UNDER VOTES

VOTES PERCENT

19 .03  
9,207 16.53

(CONTINUED FROM PREVIOUS PAGE)

01 02 03 04

0056 3075539056	317	321	0	109
0057 3075539057	287	148	0	126
0058 3075539058	202	109	1	68
0059 3075539059	212	166	0	68
0060 3075539060	179	127	0	60
0061 3075539061	260	251	1	123
0062 3075539062	247	212	1	74
0063 3075539063	267	264	0	84
0064 3075539064	354	283	0	92
0065 3075539065	316	241	0	121
0066 3075539066	452	290	1	162
0067 3075539067	266	245	0	107
0068 3075539068	228	180	0	87
0069 3075539069	295	264	0	113
0070 3075539070	366	256	0	114
0071 3075539071	240	193	0	65
0072 3075539072	262	189	1	70
0073 3075539073	242	180	0	74
0074 3075539074	154	119	1	45
0075 3075539075	161	127	0	41
0076 3075539076	287	209	0	85
0077 3075539077	240	233	0	76
0078 3075539078	258	284	0	99
0079 3075539079	309	205	0	120
0080 3075539080	148	149	0	41
0081 3075539081	246	241	0	95
0082 3075539082	278	228	0	119
0083 3075439083	14	17	0	14
0084 3075539084	40	25	0	20

NUMBERED KEY CANVASS

RUN DATE:11/16/10 12:32 PM

2010 GENERAL ELECTION  
MESA COUNTY, COLORADO  
NOVEMBER 2, 2010

OFFICIAL RESULTS

REPORT-EL52

PAGE 0039

Supreme Court Justice - Rice  
(Vote for One) 1

01 = YES

02 = NO

VOTES PERCENT

VOTES PERCENT

26,961 48.40  
19,438 34.90

03 = OVER VOTES  
04 = UNDER VOTES

14 .03  
9,286 16.67

	01	02	03	04
0001 3075439001	389	420	0	141
0002 3075439002	413	386	0	157
0003 3075439003	479	318	0	163
0004 3075439004	493	388	0	179
0005 3075439005	418	296	1	141
0006 3075439006	497	357	0	177
0007 3075439007	413	353	1	147
0008 3075439008	393	349	0	163
0009 3075439009	427	396	0	163
0010 3075439010	412	307	0	132
0011 3075439011	343	275	0	106
0012 3075439012	320	177	0	106
0013 3075439013	338	179	0	108
0014 3075439014	391	334	0	133
0015 3075439015	446	269	0	133
0016 3075439016	474	352	0	182
0017 3075439017	414	225	0	120
0018 3075439018	352	231	0	149
0019 3075439019	282	190	0	104
0020 3075439020	281	153	0	110
0021 3075439021	254	138	0	104
0022 3075439022	387	317	0	122
0023 3075439023	339	207	0	104
0024 3075439024	260	202	0	83
0025 3075439025	323	201	1	78
0026 3075439026	408	350	0	142
0027 3075439027	413	242	1	121
0028 3075439028	296	238	0	98
0029 3075439029	384	283	0	108
0030 3075439030	299	194	0	87
0031 3075439031	434	305	0	139
0032 3075439032	323	300	2	117
0033 3075439033	309	306	0	135
0034 3075439034	358	336	1	153
0035 3075439035	65	54	0	15
0036 3075539036	420	434	1	160
0037 3075539037	378	333	0	128
0038 3075539038	312	200	0	103
0039 3075539039	520	341	0	195
0040 3075539040	391	321	0	112
0041 3075539041	419	253	0	179
0042 3075539042	172	110	0	47
0043 3075539043	315	200	1	95
0044 3075539044	329	201	0	119
0045 3075539045	291	176	1	100
0046 3075539046	235	145	0	91
0047 3075539047	474	356	0	156
0048 3075539048	223	178	0	92
0049 3075539049	373	192	0	135
0050 3075539050	327	157	1	123
0051 3075539051	233	104	0	95
0052 3075539052	158	77	0	44
0053 3075539053	379	219	1	153
0054 3075539054	316	171	0	108
0055 3075539055	382	240	1	160

NUMBERED KEY CANVASS

RUN DATE:11/16/10 12:32 PM

2010 GENERAL ELECTION  
MESA COUNTY, COLORADO  
NOVEMBER 2, 2010

OFFICIAL RESULTS

REPORT-EL52 PAGE 0040

Supreme Court Justice - Rice  
(Vote for One) 1

01 = YES

02 = NO

VOTES PERCENT

26,961 48.40

19,438 34.90

03 = OVER VOTES

04 = UNDER VOTES

VOTES PERCENT

14 .03

9,286 16.67

(CONTINUED FROM PREVIOUS PAGE)

	01	02	03	04
0056 3075539056	343	300	0	104
0057 3075539057	293	144	0	124
0058 3075539058	203	110	0	67
0059 3075539059	219	158	0	69
0060 3075539060	193	112	0	61
0061 3075539061	277	231	0	127
0062 3075539062	260	203	0	71
0063 3075539063	288	243	0	84
0064 3075539064	372	272	0	85
0065 3075539065	324	234	0	120
0066 3075539066	482	257	0	166
0067 3075539067	278	232	0	108
0068 3075539068	238	173	0	84
0069 3075539069	315	247	0	110
0070 3075539070	374	246	0	116
0071 3075539071	253	183	0	62
0072 3075539072	285	172	0	65
0073 3075539073	258	159	0	79
0074 3075539074	166	107	0	46
0075 3075539075	165	122	0	42
0076 3075539076	303	198	0	80
0077 3075539077	247	215	1	86
0078 3075539078	280	260	0	101
0079 3075539079	317	200	0	117
0080 3075539080	163	136	0	39
0081 3075539081	256	227	0	99
0082 3075539082	277	225	0	123
0083 3075439083	13	16	0	16
0084 3075539084	45	20	0	20

## NUMBERED KEY CANVASS

RUN DATE:11/16/10 12:32 PM

2010 GENERAL ELECTION  
MESA COUNTY, COLORADO  
NOVEMBER 2, 2010

## OFFICIAL RESULTS

REPORT-EL52 PAGE 0041

Appeals Judge - Dailey  
(Vote for One) 1

01 = YES

02 = NO

VOTES PERCENT

29,771 53.45

15,670 28.13

03 = OVER VOTES

04 = UNDER VOTES

VOTES PERCENT

31 .06

10,227 18.36

-----  
01 02 03 04  
-----

0001	3075439001	444	342	0	164
0002	3075439002	474	309	0	173
0003	3075439003	540	245	0	175
0004	3075439004	556	309	1	194
0005	3075439005	439	253	1	163
0006	3075439006	543	305	0	183
0007	3075439007	464	280	0	170
0008	3075439008	463	249	0	193
0009	3075439009	492	313	1	180
0010	3075439010	458	239	1	153
0011	3075439011	392	206	0	126
0012	3075439012	342	146	0	115
0013	3075439013	346	161	0	118
0014	3075439014	426	281	2	149
0015	3075439015	499	194	0	155
0016	3075439016	534	268	1	205
0017	3075439017	458	156	2	143
0018	3075439018	395	180	0	157
0019	3075439019	306	149	1	120
0020	3075439020	300	129	0	115
0021	3075439021	256	126	0	114
0022	3075439022	402	289	1	134
0023	3075439023	360	185	1	104
0024	3075439024	272	184	1	88
0025	3075439025	365	150	0	88
0026	3075439026	450	288	0	162
0027	3075439027	445	200	0	132
0028	3075439028	339	184	0	109
0029	3075439029	413	237	0	125
0030	3075439030	333	164	0	83
0031	3075439031	480	244	1	153
0032	3075439032	383	234	0	125
0033	3075439033	340	260	0	150
0034	3075439034	405	285	1	157
0035	3075439035	68	48	0	18
0036	3075539036	494	342	0	179
0037	3075539037	451	243	0	145
0038	3075539038	356	141	0	118
0039	3075539039	564	277	0	215
0040	3075539040	456	249	0	119
0041	3075539041	481	177	0	193
0042	3075539042	187	90	0	52
0043	3075539043	361	143	0	107
0044	3075539044	370	149	0	130
0045	3075539045	329	128	0	111
0046	3075539046	271	100	0	100
0047	3075539047	519	274	0	193
0048	3075539048	247	142	0	104
0049	3075539049	393	152	1	154
0050	3075539050	341	124	1	142
0051	3075539051	240	88	0	104
0052	3075539052	162	64	1	52
0053	3075539053	406	189	2	155
0054	3075539054	341	145	0	109
0055	3075539055	417	190	1	175

NUMBERED KEY CANVASS

RUN DATE:11/16/10 12:32 PM

2010 GENERAL ELECTION  
MESA COUNTY, COLORADO  
NOVEMBER 2, 2010

OFFICIAL RESULTS

REPORT-EL52 PAGE 0042

Appeals Judge - Dailey

(Vote for One) 1

01 = YES

02 = NO

VOTES PERCENT

29,771 53.45

15,670 28.13

03 = OVER VOTES

04 = UNDER VOTES

VOTES PERCENT

31 .06

10,227 18.36

(CONTINUED FROM PREVIOUS PAGE)

	01	02	03	04
0056 3075539056	395	237	0	115
0057 3075539057	307	127	0	127
0058 3075539058	217	91	0	72
0059 3075539059	239	131	1	75
0060 3075539060	200	101	1	64
0061 3075539061	332	177	1	125
0062 3075539062	284	169	0	81
0063 3075539063	335	187	0	93
0064 3075539064	419	213	1	96
0065 3075539065	367	181	0	130
0066 3075539066	509	219	1	176
0067 3075539067	304	195	0	119
0068 3075539068	261	138	0	96
0069 3075539069	345	198	1	128
0070 3075539070	416	192	0	128
0071 3075539071	262	169	0	67
0072 3075539072	296	152	0	74
0073 3075539073	261	155	0	80
0074 3075539074	168	101	0	50
0075 3075539075	173	107	0	49
0076 3075539076	336	157	0	88
0077 3075539077	271	190	1	87
0078 3075539078	309	213	1	118
0079 3075539079	343	158	1	132
0080 3075539080	183	112	0	43
0081 3075539081	301	181	0	100
0082 3075539082	307	191	0	127
0083 3075439083	18	13	0	14
0084 3075539084	45	16	1	23



NUMBERED KEY CANVASS

RUN DATE:11/16/10 12:32 PM

2010 GENERAL ELECTION  
MESA COUNTY, COLORADO  
NOVEMBER 2, 2010

OFFICIAL RESULTS

REPORT-EL52

PAGE 0043

Appeals Judge - Gabriel  
(Vote for One) 1

01 = YES

02 = NO

VOTES PERCENT

VOTES PERCENT

28,870 51.83 03 = OVER VOTES  
16,108 28.92 04 = UNDER VOTES

16 .03  
10,705 19.22

-----  
01 02 03 04  
-----

0001 3075439001	422	354	0	174
0002 3075439002	439	335	0	182
0003 3075439003	518	255	0	187
0004 3075439004	538	317	0	205
0005 3075439005	442	246	0	168
0006 3075439006	515	316	0	200
0007 3075439007	449	297	0	168
0008 3075439008	434	265	0	206
0009 3075439009	475	316	1	194
0010 3075439010	448	243	1	159
0011 3075439011	383	207	0	134
0012 3075439012	335	151	0	117
0013 3075439013	337	162	0	126
0014 3075439014	412	290	0	156
0015 3075439015	488	196	0	164
0016 3075439016	523	275	0	210
0017 3075439017	438	175	0	146
0018 3075439018	386	185	1	160
0019 3075439019	297	156	0	123
0020 3075439020	289	128	0	127
0021 3075439021	253	127	0	116
0022 3075439022	393	288	1	144
0023 3075439023	347	190	1	112
0024 3075439024	273	182	0	90
0025 3075439025	346	167	0	90
0026 3075439026	435	295	0	170
0027 3075439027	429	215	0	133
0028 3075439028	328	195	0	109
0029 3075439029	405	242	0	128
0030 3075439030	327	166	0	87
0031 3075439031	469	254	0	155
0032 3075439032	364	243	0	135
0033 3075439033	330	260	0	160
0034 3075439034	384	297	1	166
0035 3075439035	65	51	0	18
0036 3075539036	456	362	1	196
0037 3075539037	446	241	0	152
0038 3075539038	351	145	0	119
0039 3075539039	551	282	0	223
0040 3075539040	444	254	1	125
0041 3075539041	464	190	0	197
0042 3075539042	178	95	0	56
0043 3075539043	349	150	1	111
0044 3075539044	350	163	0	136
0045 3075539045	324	129	0	115
0046 3075539046	262	103	0	106
0047 3075539047	507	282	0	197
0048 3075539048	236	148	0	109
0049 3075539049	383	159	0	158
0050 3075539050	338	127	0	143
0051 3075539051	238	83	0	111
0052 3075539052	158	68	0	53
0053 3075539053	413	182	0	157
0054 3075539054	332	150	1	112
0055 3075539055	403	199	1	180

NUMBERED KEY CANVASS

RUN DATE:11/16/10 12:32 PM

2010 GENERAL ELECTION  
MESA COUNTY, COLORADO  
NOVEMBER 2, 2010

OFFICIAL RESULTS

REPORT-EL52 PAGE 0044

Appeals Judge - Gabriel

(Vote for One) 1

01 = YES

02 = NO

VOTES PERCENT

28,870 51.83

16,108 28.92

03 = OVER VOTES

04 = UNDER VOTES

VOTES PERCENT

16 .03

10,705 19.22

(CONTINUED FROM PREVIOUS PAGE)

	01	02	03	04
0056 3075539056	381	243	0	123
0057 3075539057	304	123	0	134
0058 3075539058	211	94	0	75
0059 3075539059	237	134	0	75
0060 3075539060	196	102	0	68
0061 3075539061	299	208	1	127
0062 3075539062	277	169	0	88
0063 3075539063	325	187	1	102
0064 3075539064	411	214	0	104
0065 3075539065	349	188	0	141
0066 3075539066	500	217	1	187
0067 3075539067	288	207	0	123
0068 3075539068	259	136	0	100
0069 3075539069	339	197	0	136
0070 3075539070	400	198	0	138
0071 3075539071	261	164	0	73
0072 3075539072	291	149	0	82
0073 3075539073	266	147	0	83
0074 3075539074	164	105	0	50
0075 3075539075	162	114	0	53
0076 3075539076	322	162	1	96
0077 3075539077	263	194	0	92
0078 3075539078	300	213	0	128
0079 3075539079	340	160	1	133
0080 3075539080	174	119	0	45
0081 3075539081	290	189	0	103
0082 3075539082	304	190	0	131
0083 3075439083	15	14	0	16
0084 3075539084	43	18	0	24

NUMBERED KEY CANVASS

RUN DATE:11/16/10 12:32 PM

2010 GENERAL ELECTION  
MESA COUNTY, COLORADO  
NOVEMBER 2, 2010

OFFICIAL RESULTS

REPORT-EL52

PAGE 0045

VOTES PERCENT

VOTES PERCENT

Appeals Judge - Lichtenstein

(Vote for One) 1

01 = YES

02 = NO

28,653 51.44  
16,526 29.67

03 = OVER VOTES  
04 = UNDER VOTES

17 .03  
10,503 18.86

	01	02	03	04
0001 3075439001	415	367	0	168
0002 3075439002	440	338	0	178
0003 3075439003	516	261	0	183
0004 3075439004	541	317	0	202
0005 3075439005	428	267	0	161
0006 3075439006	512	323	0	196
0007 3075439007	461	283	0	170
0008 3075439008	444	263	0	198
0009 3075439009	467	330	1	188
0010 3075439010	445	251	1	154
0011 3075439011	378	210	0	136
0012 3075439012	330	156	1	116
0013 3075439013	345	157	0	123
0014 3075439014	419	284	0	155
0015 3075439015	496	192	0	160
0016 3075439016	521	280	0	207
0017 3075439017	436	179	0	144
0018 3075439018	389	184	0	159
0019 3075439019	290	164	2	120
0020 3075439020	295	127	0	122
0021 3075439021	262	121	0	113
0022 3075439022	396	288	1	141
0023 3075439023	345	195	1	109
0024 3075439024	264	189	0	92
0025 3075439025	353	162	0	88
0026 3075439026	430	303	1	166
0027 3075439027	419	228	0	130
0028 3075439028	320	205	0	107
0029 3075439029	401	245	0	129
0030 3075439030	313	178	0	89
0031 3075439031	474	255	1	148
0032 3075439032	360	246	0	136
0033 3075439033	335	264	0	151
0034 3075439034	361	319	0	168
0035 3075439035	67	49	0	18
0036 3075539036	471	357	0	187
0037 3075539037	432	257	0	150
0038 3075539038	338	153	0	124
0039 3075539039	544	295	0	217
0040 3075539040	437	264	0	123
0041 3075539041	452	204	0	195
0042 3075539042	178	95	0	56
0043 3075539043	346	153	0	112
0044 3075539044	345	169	0	135
0045 3075539045	318	134	2	114
0046 3075539046	253	109	0	109
0047 3075539047	502	289	0	195
0048 3075539048	236	151	0	106
0049 3075539049	381	163	0	156
0050 3075539050	335	133	0	140
0051 3075539051	235	92	1	104
0052 3075539052	155	72	0	52
0053 3075539053	393	201	1	157
0054 3075539054	332	154	1	108
0055 3075539055	403	195	1	184

NUMBERED KEY CANVASS

2010 GENERAL ELECTION  
MESA COUNTY, COLORADO  
NOVEMBER 2, 2010

OFFICIAL RESULTS

RUN DATE:11/16/10 12:32 PM

REPORT-EL52 PAGE 0046

VOTES PERCENT

VOTES PERCENT

Appeals Judge - Lichtenstein

(Vote for One) 1

01 = YES

02 = NO

28,653 51.44  
16,526 29.67

03 = OVER VOTES

04 = UNDER VOTES

17 .03  
10,503 18.86

(CONTINUED FROM PREVIOUS PAGE)

	01	02	03	04
0056 3075539056	381	244	0	122
0057 3075539057	297	134	1	129
0058 3075539058	212	95	0	73
0059 3075539059	241	129	0	76
0060 3075539060	190	111	0	65
0061 3075539061	309	203	0	123
0062 3075539062	270	179	0	85
0063 3075539063	327	189	0	99
0064 3075539064	398	229	0	102
0065 3075539065	339	199	0	140
0066 3075539066	499	230	0	176
0067 3075539067	290	205	0	123
0068 3075539068	253	144	0	98
0069 3075539069	335	206	0	131
0070 3075539070	395	209	0	132
0071 3075539071	256	174	0	68
0072 3075539072	289	157	0	76
0073 3075539073	265	147	0	84
0074 3075539074	163	106	0	50
0075 3075539075	156	123	0	50
0076 3075539076	328	163	0	90
0077 3075539077	263	193	0	93
0078 3075539078	296	226	0	119
0079 3075539079	337	166	1	130
0080 3075539080	174	122	0	42
0081 3075539081	284	193	0	105
0082 3075539082	292	199	0	134
0083 3075439083	17	13	0	15
0084 3075539084	43	18	0	24

## Appeals Judge - Richman

(Vote for One) 1

01 = YES

02 = NO

VOTES PERCENT

VOTES PERCENT

27,745 49.81 03 = OVER VOTES  
17,064 30.64 04 = UNDER VOTES13 .02  
10,877 19.53-----  
01 02 03 04  
-----

0001 3075439001	425	350	0	175
0002 3075439002	428	340	0	188
0003 3075439003	489	281	0	190
0004 3075439004	516	335	0	209
0005 3075439005	419	268	0	169
0006 3075439006	500	330	0	201
0007 3075439007	424	318	2	170
0008 3075439008	407	289	0	209
0009 3075439009	450	339	1	196
0010 3075439010	435	256	0	160
0011 3075439011	364	223	0	137
0012 3075439012	325	161	0	117
0013 3075439013	331	167	0	127
0014 3075439014	398	301	0	159
0015 3075439015	457	223	0	168
0016 3075439016	489	299	0	220
0017 3075439017	419	191	0	149
0018 3075439018	375	193	0	164
0019 3075439019	284	168	0	124
0020 3075439020	283	135	0	126
0021 3075439021	245	131	0	120
0022 3075439022	382	290	1	153
0023 3075439023	349	190	0	111
0024 3075439024	254	200	0	91
0025 3075439025	338	176	0	89
0026 3075439026	418	315	0	167
0027 3075439027	419	221	0	137
0028 3075439028	316	205	1	110
0029 3075439029	391	246	0	138
0030 3075439030	318	175	0	87
0031 3075439031	449	272	0	157
0032 3075439032	355	245	0	142
0033 3075439033	310	276	0	164
0034 3075439034	363	312	0	173
0035 3075439035	67	47	0	20
0036 3075539036	435	383	0	197
0037 3075539037	409	274	0	156
0038 3075539038	329	162	0	124
0039 3075539039	538	293	0	225
0040 3075539040	420	268	1	135
0041 3075539041	445	208	0	198
0042 3075539042	173	101	0	55
0043 3075539043	330	165	0	116
0044 3075539044	345	166	0	138
0045 3075539045	307	136	0	125
0046 3075539046	258	105	0	108
0047 3075539047	492	295	1	198
0048 3075539048	230	151	0	112
0049 3075539049	388	153	0	159
0050 3075539050	323	133	0	152
0051 3075539051	226	98	0	108
0052 3075539052	158	67	0	54
0053 3075539053	392	198	0	162
0054 3075539054	334	149	0	112
0055 3075539055	388	210	1	184

	VOTES	PERCENT		VOTES	PERCENT
Appeals Judge - Richman					
(Vote for One) 1					
01 = YES	27,745	49.81	03 = OVER VOTES	13	.02
02 = NO	17,064	30.64	04 = UNDER VOTES	10,877	19.53

(CONTINUED FROM PREVIOUS PAGE)

	01	02	03	04
0056 3075539056	361	264	0	122
0057 3075539057	287	136	0	138
0058 3075539058	208	98	0	74
0059 3075539059	237	130	0	79
0060 3075539060	187	111	0	68
0061 3075539061	302	203	0	130
0062 3075539062	266	177	0	91
0063 3075539063	315	202	0	98
0064 3075539064	396	226	0	107
0065 3075539065	331	201	0	146
0066 3075539066	484	248	2	171
0067 3075539067	281	212	1	124
0068 3075539068	237	158	0	100
0069 3075539069	318	219	0	135
0070 3075539070	386	213	0	137
0071 3075539071	249	177	1	71
0072 3075539072	267	170	0	85
0073 3075539073	248	161	0	87
0074 3075539074	155	111	0	53
0075 3075539075	160	114	0	55
0076 3075539076	318	170	0	93
0077 3075539077	252	204	0	93
0078 3075539078	285	229	0	127
0079 3075539079	327	172	1	134
0080 3075539080	169	123	0	46
0081 3075539081	269	209	0	104
0082 3075539082	282	208	0	135
0083 3075439083	15	15	0	15
0084 3075539084	41	20	0	24

NUMBERED KEY CANVASS

RUN DATE:11/16/10 12:32 PM

2010 GENERAL ELECTION  
MESA COUNTY, COLORADO  
NOVEMBER 2, 2010

OFFICIAL RESULTS

REPORT-EL52

PAGE 0049

21st District Judge - Gurley

(Vote for One) 1

01 = YES

02 = NO

VOTES PERCENT

VOTES PERCENT

30.955 55.58 03 = OVER VOTES  
14.903 26.76 04 = UNDER VOTES

10 .02  
9,831 17.65

	01	02	03	04
0001 3075439001	446	340	0	164
0002 3075439002	477	303	0	176
0003 3075439003	560	226	0	174
0004 3075439004	564	304	0	192
0005 3075439005	467	234	0	155
0006 3075439006	546	293	0	192
0007 3075439007	492	254	1	167
0008 3075439008	502	231	0	172
0009 3075439009	528	283	1	174
0010 3075439010	482	223	0	146
0011 3075439011	417	197	0	110
0012 3075439012	357	144	0	102
0013 3075439013	367	147	0	111
0014 3075439014	465	255	0	138
0015 3075439015	525	175	0	148
0016 3075439016	566	250	0	192
0017 3075439017	471	154	0	134
0018 3075439018	414	168	0	150
0019 3075439019	312	152	0	112
0020 3075439020	298	124	1	121
0021 3075439021	273	118	0	105
0022 3075439022	420	263	1	142
0023 3075439023	372	168	0	110
0024 3075439024	290	173	0	82
0025 3075439025	363	148	0	92
0026 3075439026	485	258	0	157
0027 3075439027	457	202	0	118
0028 3075439028	346	186	0	100
0029 3075439029	430	224	0	121
0030 3075439030	329	166	1	84
0031 3075439031	496	233	0	149
0032 3075439032	386	225	0	131
0033 3075439033	366	244	0	140
0034 3075439034	415	279	0	154
0035 3075439035	72	44	0	18
0036 3075539036	509	327	0	179
0037 3075539037	472	237	0	130
0038 3075539038	373	135	0	107
0039 3075539039	597	253	1	205
0040 3075539040	469	238	0	117
0041 3075539041	515	175	0	161
0042 3075539042	197	79	1	52
0043 3075539043	384	124	0	103
0044 3075539044	391	145	0	113
0045 3075539045	350	119	0	99
0046 3075539046	284	90	1	96
0047 3075539047	562	246	0	178
0048 3075539048	270	125	0	98
0049 3075539049	407	142	0	151
0050 3075539050	347	125	0	136
0051 3075539051	247	86	0	99
0052 3075539052	161	63	0	55
0053 3075539053	441	170	0	141
0054 3075539054	361	135	0	99
0055 3075539055	434	181	1	167

RUN DATE:11/16/10 12:32 PM

REPORT-EL52

PAGE 0050

VOTES PERCENT

VOTES PERCENT

21st District Judge - Gurley

(Vote for One) 1

01 = YES

02 = NO

30,955 55.58

14,903 26.76

03 = OVER VOTES

04 = UNDER VOTES

10 .02

9.831 17.65

(CONTINUED FROM PREVIOUS PAGE)

	01	02	03	04
0056 3075539056	422	212	0	113
0057 3075539057	310	127	0	124
0058 3075539058	223	92	0	65
0059 3075539059	254	120	0	72
0060 3075539060	201	100	0	65
0061 3075539061	353	154	0	128
0062 3075539062	279	171	0	84
0063 3075539063	349	177	0	89
0064 3075539064	445	186	0	98
0065 3075539065	369	185	0	124
0066 3075539066	526	210	0	169
0067 3075539067	314	189	0	115
0068 3075539068	269	133	0	93
0069 3075539069	367	190	0	115
0070 3075539070	416	195	0	125
0071 3075539071	259	175	0	64
0072 3075539072	311	142	0	69
0073 3075539073	283	139	0	74
0074 3075539074	178	94	0	47
0075 3075539075	157	123	0	49
0076 3075539076	349	146	0	86
0077 3075539077	279	180	0	90
0078 3075539078	324	207	1	109
0079 3075539079	355	150	0	129
0080 3075539080	177	118	0	43
0081 3075539081	301	180	0	101
0082 3075539082	299	194	0	132
0083 3075439083	16	13	0	16
0084 3075539084	43	18	0	24



NUMBERED KEY CANVASS

RUN DATE:11/16/10 12:32 PM

2010 GENERAL ELECTION  
MESA COUNTY, COLORADO  
NOVEMBER 2, 2010

OFFICIAL RESULTS

REPORT-EL52 PAGE 005

21st District Judge - Robison  
(Vote for One) 1

01 = YES

02 = NO

VOTES PERCENT

VOTES PERCENT

29.687 53.30 03 = OVER VOTES  
16.367 29.38 04 = UNDER VOTES

25 .04  
9.620 17.27

	01	02	03	04
0001 3075439001	444	354	0	152
0002 3075439002	462	327	0	167
0003 3075439003	544	258	1	157
0004 3075439004	571	304	0	185
0005 3075439005	444	256	0	156
0006 3075439006	542	305	0	184
0007 3075439007	480	276	0	158
0008 3075439008	451	280	0	174
0009 3075439009	497	314	1	174
0010 3075439010	455	248	1	147
0011 3075439011	406	204	0	114
0012 3075439012	332	175	0	96
0013 3075439013	361	156	1	107
0014 3075439014	428	294	0	136
0015 3075439015	496	211	0	141
0016 3075439016	551	282	0	175
0017 3075439017	437	188	0	134
0018 3075439018	405	186	0	141
0019 3075439019	289	176	1	110
0020 3075439020	287	134	0	123
0021 3075439021	251	139	0	106
0022 3075439022	415	269	2	140
0023 3075439023	350	196	1	103
0024 3075439024	290	179	0	76
0025 3075439025	361	151	0	91
0026 3075439026	458	289	1	152
0027 3075439027	438	215	0	124
0028 3075439028	339	198	1	94
0029 3075439029	431	228	0	116
0030 3075439030	323	173	0	84
0031 3075439031	474	272	0	132
0032 3075439032	374	249	0	119
0033 3075439033	344	270	0	136
0034 3075439034	399	305	1	143
0035 3075439035	66	51	0	17
0036 3075539036	483	349	1	182
0037 3075539037	428	276	2	133
0038 3075539038	344	156	0	115
0039 3075539039	582	268	1	205
0040 3075539040	448	269	0	107
0041 3075539041	470	212	0	169
0042 3075539042	182	99	0	48
0043 3075539043	347	165	0	99
0044 3075539044	370	160	0	119
0045 3075539045	315	150	0	103
0046 3075539046	267	116	0	88
0047 3075539047	515	296	1	174
0048 3075539048	241	146	0	106
0049 3075539049	390	164	0	146
0050 3075539050	343	128	0	137
0051 3075539051	230	98	0	104
0052 3075539052	157	70	0	52
0053 3075539053	415	196	1	140
0054 3075539054	345	147	1	102
0055 3075539055	439	190	1	153

NUMBERED KEY CANVASS

RUN DATE:11/16/10 12:32 PM

2010 GENERAL ELECTION  
MESA COUNTY, COLORADO  
NOVEMBER 2, 2010

OFFICIAL RESULTS

REPORT-EL52 PAGE 0052

21st District Judge - Robison

(Vote for One) 1

01 = YES

02 = NO

VOTES PERCENT

29,687 53.30 03 = OVER VOTES  
16,367 29.38 04 = UNDER VOTES

VOTES PERCENT

25 .04  
9,620 17.27

(CONTINUED FROM PREVIOUS PAGE)

	01	02	03	04
0056 3075539056	398	233	0	116
0057 3075539057	306	133	0	122
0058 3075539058	215	102	0	63
0059 3075539059	249	124	0	73
0060 3075539060	188	111	0	67
0061 3075539061	333	185	0	117
0062 3075539062	271	177	0	86
0063 3075539063	340	188	0	87
0064 3075539064	421	214	0	94
0065 3075539065	361	196	1	120
0066 3075539066	508	231	0	166
0067 3075539067	304	198	0	116
0068 3075539068	262	143	0	90
0069 3075539069	364	191	1	116
0070 3075539070	407	202	0	127
0071 3075539071	266	166	1	65
0072 3075539072	304	141	0	77
0073 3075539073	262	159	1	74
0074 3075539074	173	101	0	45
0075 3075539075	179	103	0	47
0076 3075539076	334	169	0	78
0077 3075539077	267	197	0	85
0078 3075539078	313	215	0	113
0079 3075539079	338	173	2	121
0080 3075539080	178	113	0	47
0081 3075539081	280	212	0	90
0082 3075539082	299	194	0	132
0083 3075439083	16	13	0	16
0084 3075539084	45	16	0	24

NUMBERED KEY CANVASS

RUN DATE:11/16/10 12:32 PM

2010 GENERAL ELECTION  
MESA COUNTY, COLORADO  
NOVEMBER 2, 2010

OFFICIAL RESULTS

REPORT-EL52 PAGE 005

Mesa County Judge - Raaum  
(Vote for One) 1

01 = YES

02 = NO

VOTES PERCENT

31,527 56.60  
14,789 26.55

03 = OVER VOTES  
04 = UNDER VOTES

VOTES PERCENT

16 .03  
9,367 16.82

	01	02	03	04
0001 3075439001	469	326	0	155
0002 3075439002	503	296	0	157
0003 3075439003	574	216	0	170
0004 3075439004	583	298	0	179
0005 3075439005	475	229	1	151
0006 3075439006	572	277	0	182
0007 3075439007	504	256	0	154
0008 3075439008	510	232	0	163
0009 3075439009	531	280	1	174
0010 3075439010	505	210	0	136
0011 3075439011	441	171	0	112
0012 3075439012	363	148	1	91
0013 3075439013	393	134	0	98
0014 3075439014	467	256	0	135
0015 3075439015	511	196	0	141
0016 3075439016	589	243	1	175
0017 3075439017	474	148	1	136
0018 3075439018	423	169	0	140
0019 3075439019	315	157	0	104
0020 3075439020	293	131	2	118
0021 3075439021	267	125	0	104
0022 3075439022	433	265	1	127
0023 3075439023	371	177	1	101
0024 3075439024	289	179	0	77
0025 3075439025	354	160	0	89
0026 3075439026	491	260	0	149
0027 3075439027	463	201	1	112
0028 3075439028	362	176	0	94
0029 3075439029	448	213	0	114
0030 3075439030	335	163	0	82
0031 3075439031	506	231	0	141
0032 3075439032	390	239	0	113
0033 3075439033	381	240	1	128
0034 3075439034	435	275	0	138
0035 3075439035	74	43	0	17
0036 3075539036	504	334	0	177
0037 3075539037	487	221	0	131
0038 3075539038	368	133	1	113
0039 3075539039	599	252	0	205
0040 3075539040	486	234	0	104
0041 3075539041	531	162	0	158
0042 3075539042	202	81	0	46
0043 3075539043	376	136	0	99
0044 3075539044	393	143	0	113
0045 3075539045	342	121	0	105
0046 3075539046	290	98	0	83
0047 3075539047	570	242	0	174
0048 3075539048	269	131	0	93
0049 3075539049	418	145	0	137
0050 3075539050	358	125	1	124
0051 3075539051	250	95	0	87
0052 3075539052	152	73	0	54
0053 3075539053	451	161	0	140
0054 3075539054	362	137	1	95
0055 3075539055	455	176	1	151

## NUMBERED KEY CANVASS

RUN DATE:11/16/10 12:32 PM

2010 GENERAL ELECTION  
MESA COUNTY, COLORADO  
NOVEMBER 2, 2010

## OFFICIAL RESULTS

REPORT-EL52 PAGE 0054

Mesa County Judge - Raaum

(Vote for One) 1

01 = YES

02 = NO

VOTES PERCENT

VOTES PERCENT

31,527	56.60	03 = OVER VOTES
14,789	26.55	04 = UNDER VOTES

16	.03
9,367	16.82

(CONTINUED FROM PREVIOUS PAGE)

	01	02	03	04
0056 3075539056	429	207	0	111
0057 3075539057	323	117	0	121
0058 3075539058	220	96	0	64
0059 3075539059	251	127	0	68
0060 3075539060	208	95	0	63
0061 3075539061	360	159	0	116
0062 3075539062	287	167	0	80
0063 3075539063	360	168	0	87
0064 3075539064	446	194	0	89
0065 3075539065	386	171	1	120
0066 3075539066	537	207	0	161
0067 3075539067	324	181	0	113
0068 3075539068	262	144	0	89
0069 3075539069	376	184	0	112
0070 3075539070	415	199	0	122
0071 3075539071	269	165	0	64
0072 3075539072	320	136	0	66
0073 3075539073	280	138	0	78
0074 3075539074	162	106	0	51
0075 3075539075	169	114	0	46
0076 3075539076	353	150	0	78
0077 3075539077	283	185	0	81
0078 3075539078	349	178	0	114
0079 3075539079	354	157	0	123
0080 3075539080	182	116	0	40
0081 3075539081	299	185	0	98
0082 3075539082	309	192	0	124
0083 3075439083	13	15	0	17
0084 3075539084	44	16	0	25

## NUMBERED KEY CANVASS

RUN DATE:11/16/10 12:32 PM

2010 GENERAL ELECTION  
MESA COUNTY, COLORADO  
NOVEMBER 2, 2010

OFFICIAL RESULTS

REPORT-EL52 PAGE 0055

## Amendment P (CONSTITUTIONAL)

(Vote for One) 1

01 = YES

02 = NO

VOTES PERCENT

VOTES PERCENT

14,494 26.02 03 = OVER VOTES  
36,251 65.08 04 = UNDER VOTES31 .06  
4,923 8.84-----  
01 02 03 04  
-----

0001 3075439001	234	644	2	70
0002 3075439002	229	637	0	90
0003 3075439003	225	630	0	105
0004 3075439004	249	717	1	93
0005 3075439005	231	548	0	77
0006 3075439006	277	671	0	83
0007 3075439007	253	579	0	82
0008 3075439008	268	554	1	82
0009 3075439009	270	630	1	85
0010 3075439010	231	536	0	84
0011 3075439011	185	485	0	54
0012 3075439012	156	399	0	48
0013 3075439013	142	412	0	71
0014 3075439014	226	566	1	65
0015 3075439015	240	544	1	63
0016 3075439016	287	619	0	102
0017 3075439017	214	479	0	66
0018 3075439018	177	492	0	63
0019 3075439019	145	390	0	41
0020 3075439020	153	334	0	57
0021 3075439021	143	291	0	62
0022 3075439022	219	534	0	73
0023 3075439023	155	443	0	52
0024 3075439024	133	362	0	50
0025 3075439025	153	403	0	47
0026 3075439026	208	617	0	75
0027 3075439027	210	492	0	75
0028 3075439028	128	460	0	44
0029 3075439029	198	517	2	58
0030 3075439030	156	376	0	48
0031 3075439031	210	610	1	57
0032 3075439032	176	507	0	59
0033 3075439033	196	487	1	66
0034 3075439034	194	596	1	57
0035 3075439035	43	88	0	3
0036 3075539036	264	678	2	71
0037 3075539037	225	545	0	69
0038 3075539038	179	376	0	60
0039 3075539039	309	630	2	115
0040 3075539040	232	542	0	50
0041 3075539041	203	575	0	73
0042 3075539042	75	225	1	28
0043 3075539043	180	377	0	54
0044 3075539044	166	417	2	64
0045 3075539045	150	347	1	70
0046 3075539046	121	299	1	50
0047 3075539047	259	648	0	79
0048 3075539048	171	264	1	57
0049 3075539049	180	452	0	68
0050 3075539050	187	340	0	81
0051 3075539051	134	253	0	45
0052 3075539052	84	174	0	21
0053 3075539053	210	468	1	73
0054 3075539054	167	373	1	54
0055 3075539055	205	498	1	79

## NUMBERED KEY CANVASS

RUN DATE:11/16/10 12:32 PM

2010 GENERAL ELECTION  
MESA COUNTY, COLORADO  
NOVEMBER 2, 2010

## OFFICIAL RESULTS

REPORT-EL52 PAGE 0056

## Amendment P (CONSTITUTIONAL)

(Vote for One) 1

01 = YES

02 = NO

VOTES PERCENT

VOTES PERCENT

14,494 26.02 03 = OVER VOTES  
36.251 65.08 04 = UNDER VOTES31 .06  
4,923 8.84

(CONTINUED FROM PREVIOUS PAGE)

	01	02	03	04
0056 3075539056	194	493	0	60
0057 3075539057	160	342	0	59
0058 3075539058	103	235	0	42
0059 3075539059	130	269	2	45
0060 3075539060	79	243	0	44
0061 3075539061	154	424	0	57
0062 3075539062	145	348	0	41
0063 3075539063	149	426	0	40
0064 3075539064	179	481	0	69
0065 3075539065	147	470	2	59
0066 3075539066	231	570	0	104
0067 3075539067	147	405	0	66
0068 3075539068	114	343	0	38
0069 3075539069	183	425	0	64
0070 3075539070	195	491	0	50
0071 3075539071	142	331	0	25
0072 3075539072	139	334	1	48
0073 3075539073	125	326	0	45
0074 3075539074	91	200	0	28
0075 3075539075	89	219	0	21
0076 3075539076	159	379	0	43
0077 3075539077	105	399	0	45
0078 3075539078	152	437	1	51
0079 3075539079	161	412	0	61
0080 3075539080	92	224	0	22
0081 3075539081	136	414	0	32
0082 3075539082	147	405	0	73
0083 3075439083	11	25	0	9
0084 3075539084	20	51	0	14

## NUMBERED KEY CANVASS

RUN DATE:11/16/10 12:32 PM

2010 GENERAL ELECTION  
MESA COUNTY, COLORADO  
NOVEMBER 2, 2010

OFFICIAL RESULTS

REPORT-EL52 PAGE 005

## Amendment Q (CONSTITUTIONAL)

(Vote for One) 1

01 = YES

02 = NO

VOTES PERCENT

VOTES PERCENT

23,992	43.07	03 = OVER VOTES
27,203	48.84	04 = UNDER VOTES

21	.04
4,483	8.05

	01	02	03	04
0001 3075439001	353	534	0	63
0002 3075439002	413	478	0	65
0003 3075439003	391	467	1	101
0004 3075439004	471	502	0	87
0005 3075439005	385	396	0	75
0006 3075439006	460	488	0	83
0007 3075439007	438	402	0	74
0008 3075439008	385	446	1	73
0009 3075439009	438	479	0	69
0010 3075439010	332	437	0	82
0011 3075439011	317	363	0	44
0012 3075439012	264	281	0	58
0013 3075439013	266	292	0	67
0014 3075439014	363	441	1	53
0015 3075439015	336	459	1	52
0016 3075439016	436	487	0	85
0017 3075439017	338	366	0	55
0018 3075439018	323	348	0	61
0019 3075439019	248	285	0	43
0020 3075439020	234	259	0	51
0021 3075439021	234	212	0	50
0022 3075439022	379	383	0	64
0023 3075439023	241	363	0	46
0024 3075439024	236	260	0	49
0025 3075439025	244	316	0	43
0026 3075439026	364	467	0	69
0027 3075439027	313	391	1	72
0028 3075439028	242	351	0	39
0029 3075439029	364	355	1	55
0030 3075439030	268	270	0	42
0031 3075439031	379	433	0	66
0032 3075439032	315	381	0	46
0033 3075439033	316	376	1	57
0034 3075439034	353	450	0	45
0035 3075439035	68	58	0	8
0036 3075539036	440	517	1	57
0037 3075539037	349	436	0	54
0038 3075539038	281	277	0	57
0039 3075539039	436	520	2	98
0040 3075539040	368	414	0	42
0041 3075539041	340	445	0	66
0042 3075539042	160	141	1	27
0043 3075539043	249	315	0	47
0044 3075539044	249	342	2	56
0045 3075539045	229	278	0	61
0046 3075539046	188	240	0	43
0047 3075539047	413	490	0	83
0048 3075539048	236	199	1	57
0049 3075539049	294	339	0	67
0050 3075539050	289	242	0	77
0051 3075539051	207	187	0	38
0052 3075539052	138	116	0	25
0053 3075539053	343	347	0	62
0054 3075539054	271	277	0	47
0055 3075539055	365	357	1	60

NUMBERED KEY CANVASS

RUN DATE:11/16/10 12:32 PM

2010 GENERAL ELECTION  
MESA COUNTY, COLORADO  
NOVEMBER 2, 2010

OFFICIAL RESULTS

REPORT-EL52 PAGE 0051

Amendment Q (CONSTITUTIONAL)

(Vote for One) 1

01 = YES

02 = NO

VOTES PERCENT

VOTES PERCENT

23,992 43.07 03 = OVER VOTES  
27,203 48.84 04 = UNDER VOTES

21 .04  
4,483 8.05

(CONTINUED FROM PREVIOUS PAGE)

	01	02	03	04
0056 3075539056	313	376	0	58
0057 3075539057	256	250	0	55
0058 3075539058	170	173	0	37
0059 3075539059	204	200	0	42
0060 3075539060	154	174	0	38
0061 3075539061	274	321	1	39
0062 3075539062	248	240	0	46
0063 3075539063	251	320	0	44
0064 3075539064	327	342	1	59
0065 3075539065	290	332	0	56
0066 3075539066	386	426	0	93
0067 3075539067	253	301	0	64
0068 3075539068	200	250	0	45
0069 3075539069	293	317	0	62
0070 3075539070	311	376	0	49
0071 3075539071	245	233	0	20
0072 3075539072	230	251	0	41
0073 3075539073	230	221	0	45
0074 3075539074	143	148	0	28
0075 3075539075	150	161	0	18
0076 3075539076	258	281	0	42
0077 3075539077	215	295	0	39
0078 3075539078	259	334	1	47
0079 3075539079	269	303	1	61
0080 3075539080	142	180	0	16
0081 3075539081	252	298	0	32
0082 3075539082	260	297	2	66
0083 3075439083	19	18	0	8
0084 3075539084	38	30	0	17



## NUMBERED KEY CANVASS

RUN DATE:11/16/10 12:32 PM

2010 GENERAL ELECTION  
MESA COUNTY, COLORADO  
NOVEMBER 2, 2010

OFFICIAL RESULTS

REPORT-EL52 PAGE 0059

## Amendment R (CONSTITUTIONAL)

(Vote for One) 1

01 = YES

02 = NO

VOTES PERCENT

VOTES PERCENT

17,329 31.11 03 = OVER VOTES  
32,604 58.54 04 = UNDER VOTES27 .05  
5,739 10.30-----  
01 02 03 04  
-----

0001 3075439001	306	556	0	88
0002 3075439002	320	546	1	89
0003 3075439003	271	577	1	111
0004 3075439004	350	607	0	103
0005 3075439005	275	495	1	85
0006 3075439006	338	590	1	102
0007 3075439007	297	511	0	106
0008 3075439008	301	505	1	98
0009 3075439009	305	581	1	99
0010 3075439010	252	496	1	102
0011 3075439011	228	442	0	54
0012 3075439012	184	350	0	69
0013 3075439013	203	338	0	84
0014 3075439014	248	537	0	73
0015 3075439015	215	556	1	76
0016 3075439016	315	587	1	105
0017 3075439017	234	457	1	67
0018 3075439018	211	451	0	70
0019 3075439019	206	321	1	48
0020 3075439020	159	322	0	63
0021 3075439021	151	286	0	59
0022 3075439022	295	453	0	78
0023 3075439023	201	384	0	65
0024 3075439024	171	313	1	60
0025 3075439025	191	357	1	54
0026 3075439026	263	549	1	87
0027 3075439027	243	447	0	87
0028 3075439028	180	409	0	43
0029 3075439029	262	442	0	71
0030 3075439030	198	331	0	51
0031 3075439031	265	528	1	84
0032 3075439032	237	453	0	52
0033 3075439033	237	429	0	84
0034 3075439034	263	533	0	52
0035 3075439035	56	69	0	9
0036 3075539036	328	600	2	85
0037 3075539037	260	507	0	72
0038 3075539038	203	342	0	70
0039 3075539039	316	613	1	126
0040 3075539040	264	498	0	62
0041 3075539041	249	519	0	83
0042 3075539042	111	182	0	36
0043 3075539043	178	365	0	68
0044 3075539044	178	397	0	74
0045 3075539045	139	349	0	80
0046 3075539046	136	275	1	59
0047 3075539047	275	612	0	99
0048 3075539048	165	263	1	64
0049 3075539049	198	418	0	84
0050 3075539050	169	337	0	102
0051 3075539051	123	254	0	55
0052 3075539052	95	158	0	26
0053 3075539053	241	434	0	77
0054 3075539054	183	341	0	71
0055 3075539055	259	436	0	88

## NUMBERED KEY CANVASS

2010 GENERAL ELECTION  
MESA COUNTY, COLORADO  
NOVEMBER 2, 2010

OFFICIAL RESULTS

RUN DATE:11/16/10 12:32 PM

REPORT-EL52 PAGE 006

VOTES PERCENT

VOTES PERCENT

Amendment R (CONSTITUTIONAL)

(Vote for One) 1

01 = YES

02 = NO

17,329 31.11  
32,604 58.54

03 = OVER VOTES

04 = UNDER VOTES

27 .05  
5,739 10.30

(CONTINUED FROM PREVIOUS PAGE)

	01	02	03	04
0056 3075539056	232	450	0	65
0057 3075539057	163	324	0	74
0058 3075539058	128	215	0	37
0059 3075539059	170	221	0	55
0060 3075539060	110	207	0	49
0061 3075539061	176	389	0	70
0062 3075539062	193	284	0	57
0063 3075539063	206	354	0	55
0064 3075539064	201	456	0	72
0065 3075539065	201	409	0	68
0066 3075539066	265	528	0	112
0067 3075539067	172	369	0	77
0068 3075539068	143	295	0	57
0069 3075539069	218	378	0	76
0070 3075539070	252	419	0	65
0071 3075539071	167	296	1	34
0072 3075539072	133	324	2	63
0073 3075539073	182	260	0	54
0074 3075539074	116	167	0	36
0075 3075539075	109	196	0	24
0076 3075539076	189	336	0	56
0077 3075539077	165	340	0	44
0078 3075539078	200	368	1	72
0079 3075539079	181	377	3	73
0080 3075539080	105	205	0	28
0081 3075539081	215	317	0	50
0082 3075539082	203	343	0	79
0083 3075439083	6	28	0	11
0084 3075539084	27	41	0	17

NUMBERED KEY CANVASS

RUN DATE:11/16/10 12:32 PM

2010 GENERAL ELECTION  
MESA COUNTY, COLORADO  
NOVEMBER 2, 2010

OFFICIAL RESULTS

REPORT-EL52 PAGE 0061

Amendment 60 (CONSTITUTIONAL)

(Vote for One) 1

01 = YES

02 = NO

VOTES PERCENT

VOTES PERCENT

17.098 30.70 03 = OVER VOTES  
36.311 65.19 04 = UNDER VOTES

74 .13  
2,216 3.98

	01	02	03	04
0001 3075439001	357	553	2	38
0002 3075439002	317	601	3	35
0003 3075439003	259	659	5	37
0004 3075439004	343	685	1	31
0005 3075439005	290	526	1	39
0006 3075439006	323	676	1	31
0007 3075439007	309	557	4	44
0008 3075439008	292	580	1	32
0009 3075439009	301	656	1	28
0010 3075439010	256	564	1	30
0011 3075439011	209	493	0	22
0012 3075439012	182	392	0	29
0013 3075439013	193	405	1	26
0014 3075439014	288	547	1	22
0015 3075439015	213	606	1	28
0016 3075439016	252	717	1	38
0017 3075439017	185	543	0	31
0018 3075439018	187	522	0	23
0019 3075439019	226	332	1	17
0020 3075439020	126	390	0	28
0021 3075439021	121	346	2	27
0022 3075439022	324	481	1	20
0023 3075439023	218	402	0	30
0024 3075439024	187	331	1	26
0025 3075439025	199	382	0	22
0026 3075439026	318	546	1	35
0027 3075439027	253	490	1	33
0028 3075439028	179	430	1	22
0029 3075439029	249	501	0	25
0030 3075439030	214	345	0	21
0031 3075439031	303	545	1	29
0032 3075439032	250	465	0	27
0033 3075439033	265	458	0	27
0034 3075439034	319	504	2	23
0035 3075439035	66	68	0	0
0036 3075539036	387	600	1	27
0037 3075539037	291	515	1	32
0038 3075539038	168	420	0	27
0039 3075539039	269	735	1	51
0040 3075539040	208	595	0	21
0041 3075539041	208	610	0	33
0042 3075539042	87	228	1	13
0043 3075539043	147	435	0	29
0044 3075539044	157	459	0	33
0045 3075539045	123	404	0	41
0046 3075539046	133	306	1	31
0047 3075539047	225	729	1	31
0048 3075539048	147	311	0	35
0049 3075539049	161	500	0	39
0050 3075539050	159	398	0	51
0051 3075539051	80	328	1	23
0052 3075539052	73	199	0	7
0053 3075539053	222	489	0	41
0054 3075539054	181	390	0	24
0055 3075539055	227	519	5	32

NUMBERED KEY CANVASS

RUN DATE:11/16/10 12:32 PM

2010 GENERAL ELECTION  
MESA COUNTY, COLORADO  
NOVEMBER 2, 2010

OFFICIAL RESULTS

REPORT-EL52 PAGE 006

Amendment 60 (CONSTITUTIONAL)

(Vote for One) 1

01 = YES

02 = NO

VOTES PERCENT

17,098 30.70 03 = OVER VOTES  
36,311 65.19 04 = UNDER VOTES

VOTES PERCENT

74 .13  
2,216 3.98

(CONTINUED FROM PREVIOUS PAGE)

	01	02	03	04
0056 3075539056	223	486	0	38
0057 3075539057	138	402	1	20
0058 3075539058	121	235	1	23
0059 3075539059	162	257	3	24
0060 3075539060	106	240	1	19
0061 3075539061	196	417	1	21
0062 3075539062	198	315	1	20
0063 3075539063	210	388	0	17
0064 3075539064	198	509	0	22
0065 3075539065	194	464	1	19
0066 3075539066	259	601	5	40
0067 3075539067	194	391	0	33
0068 3075539068	145	331	1	18
0069 3075539069	207	431	1	33
0070 3075539070	240	476	0	20
0071 3075539071	154	326	2	16
0072 3075539072	176	330	1	15
0073 3075539073	172	294	0	30
0074 3075539074	116	185	0	18
0075 3075539075	122	197	1	9
0076 3075539076	173	389	0	19
0077 3075539077	210	319	1	19
0078 3075539078	229	390	0	22
0079 3075539079	170	433	2	29
0080 3075539080	107	221	0	10
0081 3075539081	201	369	0	12
0082 3075539082	213	367	3	42
0083 3075439083	10	29	0	6
0084 3075539084	28	51	1	5

NUMBERED KEY CANVASS

RUN DATE:11/16/10 12:32 PM

2010 GENERAL ELECTION  
MESA COUNTY, COLORADO  
NOVEMBER 2, 2010

OFFICIAL RESULTS

REPORT-EL52 PAGE 0063

Amendment 61 (CONSTITUTIONAL)

(Vote for One) 1

01 = YES

02 = NO

VOTES PERCENT

VOTES PERCENT

18,994 34.14 03 = OVER VOTES  
35,709 64.18 04 = UNDER VOTES

51 .09  
885 1.59

	01	02	03	04
0001 3075439001	389	547	2	10
0002 3075439002	363	575	0	16
0003 3075439003	325	619	0	16
0004 3075439004	376	667	3	14
0005 3075439005	325	515	1	15
0006 3075439006	364	656	2	10
0007 3075439007	363	534	1	16
0008 3075439008	299	593	1	12
0009 3075439009	341	634	0	11
0010 3075439010	286	556	1	8
0011 3075439011	206	510	0	8
0012 3075439012	205	390	0	9
0013 3075439013	219	396	0	10
0014 3075439014	326	525	0	7
0015 3075439015	231	605	0	12
0016 3075439016	293	694	1	20
0017 3075439017	196	547	1	13
0018 3075439018	208	514	0	11
0019 3075439019	244	322	0	9
0020 3075439020	161	377	0	7
0021 3075439021	140	354	0	11
0022 3075439022	333	471	1	12
0023 3075439023	240	399	1	10
0024 3075439024	197	333	1	10
0025 3075439025	233	360	3	6
0026 3075439026	332	553	0	13
0027 3075439027	291	474	1	11
0028 3075439028	197	425	0	9
0029 3075439029	267	498	0	10
0030 3075439030	215	356	0	9
0031 3075439031	338	525	0	15
0032 3075439032	279	448	2	13
0033 3075439033	303	436	0	10
0034 3075439034	362	476	1	9
0035 3075439035	73	61	0	0
0036 3075539036	404	600	1	8
0037 3075539037	321	495	3	17
0038 3075539038	200	401	0	14
0039 3075539039	297	734	2	22
0040 3075539040	238	568	3	14
0041 3075539041	213	624	3	11
0042 3075539042	100	224	0	4
0043 3075539043	174	423	0	14
0044 3075539044	159	482	0	8
0045 3075539045	157	401	0	10
0046 3075539046	132	331	0	8
0047 3075539047	236	737	0	11
0048 3075539048	151	329	1	11
0049 3075539049	184	496	1	17
0050 3075539050	198	381	1	27
0051 3075539051	107	317	0	6
0052 3075539052	77	197	0	5
0053 3075539053	235	493	1	20
0054 3075539054	187	395	1	10
0055 3075539055	259	510	1	12

NUMBERED KEY CANVASS

RUN DATE:11/16/10 12:32 PM

2010 GENERAL ELECTION  
MESA COUNTY, COLORADO  
NOVEMBER 2, 2010

OFFICIAL RESULTS

REPORT-EL52 PAGE 006

Amendment 61 (CONSTITUTIONAL)

(Vote for One) 1

01 = YES

02 = NO

VOTES PERCENT

VOTES PERCENT

18,994 34.14 03 = OVER VOTES  
35,709 64.18 04 = UNDER VOTES

51 .09  
885 1.59

(CONTINUED FROM PREVIOUS PAGE)

01	02	03	04
246	484	0	16
147	406	0	7
135	235	0	10
185	251	1	9
116	242	1	7
226	405	0	4
209	316	0	8
220	388	0	7
216	500	1	11
208	465	0	5
281	611	0	16
220	382	1	14
163	324	3	5
243	415	0	13
260	466	1	10
175	315	0	8
184	328	1	8
212	270	0	15
129	181	0	9
151	171	1	7
194	377	0	8
234	305	0	10
242	392	0	12
207	413	0	15
134	198	0	6
225	350	0	5
240	354	0	4
11	31	0	3
32	51	0	2

0056 3075539056  
0057 3075539057  
0058 3075539058  
0059 3075539059  
0060 3075539060  
0061 3075539061  
0062 3075539062  
0063 3075539063  
0064 3075539064  
0065 3075539065  
0066 3075539066  
0067 3075539067  
0068 3075539068  
0069 3075539069  
0070 3075539070  
0071 3075539071  
0072 3075539072  
0073 3075539073  
0074 3075539074  
0075 3075539075  
0076 3075539076  
0077 3075539077  
0078 3075539078  
0079 3075539079  
0080 3075539080  
0081 3075539081  
0082 3075539082  
0083 3075439083  
0084 3075539084

## NUMBERED KEY CANVASS

2010 GENERAL ELECTION  
MESA COUNTY, COLORADO  
NOVEMBER 2, 2010

## OFFICIAL RESULTS

RUN DATE:11/16/10 12:32 PM

REPORT-EL52

PAGE 0065

VOTES PERCENT

VOTES PERCENT

## Amendment 62 (CONSTITUTIONAL)

(Vote for One) 1

01 = YES

02 = NO

19,345 34.77

34,383 61.80

03 = OVER VOTES

04 = UNDER VOTES

54 .10

1,857 3.34

	01	02	03	04
0001 3075439001	349	575	0	24
0002 3075439002	345	573	0	36
0003 3075439003	355	572	3	30
0004 3075439004	411	605	4	40
0005 3075439005	311	506	2	37
0006 3075439006	398	599	0	35
0007 3075439007	329	546	2	37
0008 3075439008	313	566	2	24
0009 3075439009	347	609	0	30
0010 3075439010	289	536	0	26
0011 3075439011	267	432	0	25
0012 3075439012	201	385	1	17
0013 3075439013	228	372	1	24
0014 3075439014	317	518	0	23
0015 3075439015	196	634	0	18
0016 3075439016	308	660	3	37
0017 3075439017	233	504	0	20
0018 3075439018	203	494	3	33
0019 3075439019	186	374	0	15
0020 3075439020	134	404	0	7
0021 3075439021	125	367	0	13
0022 3075439022	329	458	1	29
0023 3075439023	228	405	0	17
0024 3075439024	175	342	1	23
0025 3075439025	220	362	0	20
0026 3075439026	363	511	1	23
0027 3075439027	279	474	1	23
0028 3075439028	205	411	0	15
0029 3075439029	309	440	1	25
0030 3075439030	235	332	1	12
0031 3075439031	324	526	0	28
0032 3075439032	270	450	1	21
0033 3075439033	245	485	1	18
0034 3075439034	323	513	0	12
0035 3075439035	49	83	0	2
0036 3075539036	362	624	2	25
0037 3075539037	266	548	1	21
0038 3075539038	214	376	0	25
0039 3075539039	333	674	1	47
0040 3075539040	255	546	0	22
0041 3075539041	283	534	1	33
0042 3075539042	117	201	0	10
0043 3075539043	172	409	1	29
0044 3075539044	188	444	1	16
0045 3075539045	166	372	0	30
0046 3075539046	132	322	0	17
0047 3075539047	314	631	1	38
0048 3075539048	149	317	1	25
0049 3075539049	182	487	1	28
0050 3075539050	201	358	0	48
0051 3075539051	109	309	1	11
0052 3075539052	67	200	1	11
0053 3075539053	244	475	0	30
0054 3075539054	205	366	1	21
0055 3075539055	266	486	1	29

NUMBERED KEY CANVASS

RUN DATE:11/16/10 12:32 PM

2010 GENERAL ELECTION  
MESA COUNTY, COLORADO  
NOVEMBER 2, 2010

OFFICIAL RESULTS

REPORT-EL52 PAGE 0064

Amendment 62 (CONSTITUTIONAL)

(Vote for One) 1

01 = YES

02 = NO

VOTES PERCENT

19,345 34.77 03 = OVER VOTES  
34,383 61.80 04 = UNDER VOTES

VOTES PERCENT

54 .10  
1,857 3.34

(CONTINUED FROM PREVIOUS PAGE)

	01	02	03	04
0056 3075539056	271	449	0	26
0057 3075539057	161	385	0	14
0058 3075539058	131	238	0	11
0059 3075539059	174	253	1	18
0060 3075539060	142	212	0	12
0061 3075539061	246	366	0	23
0062 3075539062	182	325	0	26
0063 3075539063	253	352	0	10
0064 3075539064	267	440	1	20
0065 3075539065	250	412	1	15
0066 3075539066	372	492	1	43
0067 3075539067	236	355	0	26
0068 3075539068	184	295	3	13
0069 3075539069	237	407	0	27
0070 3075539070	280	438	0	19
0071 3075539071	191	296	0	11
0072 3075539072	221	278	0	22
0073 3075539073	195	283	0	19
0074 3075539074	127	175	0	17
0075 3075539075	122	200	0	8
0076 3075539076	204	356	0	19
0077 3075539077	236	297	0	16
0078 3075539078	248	371	2	25
0079 3075539079	183	429	0	23
0080 3075539080	110	212	0	16
0081 3075539081	212	348	1	19
0082 3075539082	239	342	0	17
0083 3075439083	12	30	0	3
0084 3075539084	35	45	1	4



NUMBERED KEY CANVASS

RUN DATE:11/16/10 12:32 PM

2010 GENERAL ELECTION  
MESA COUNTY, COLORADO  
NOVEMBER 2, 2010

OFFICIAL RESULTS

REPORT-EL52 PAGE 0067

Amendment 63 (CONSTITUTIONAL)

(Vote for One) 1

01 = YES

02 = NO

VOTES PERCENT

VOTES PERCENT

29,371 52.79 03 = OVER VOTES  
23,993 43.12 04 = UNDER VOTES

46 .08  
2,229 4.01

-----  
01 02 03 04  
-----

0001	3075439001	562	353	0	33
0002	3075439002	555	360	3	36
0003	3075439003	528	390	1	41
0004	3075439004	562	448	3	47
0005	3075439005	474	345	1	36
0006	3075439006	588	399	0	45
0007	3075439007	523	355	0	36
0008	3075439008	480	395	1	29
0009	3075439009	579	374	0	33
0010	3075439010	453	360	0	38
0011	3075439011	399	303	0	22
0012	3075439012	306	272	0	26
0013	3075439013	321	270	0	34
0014	3075439014	447	384	1	26
0015	3075439015	356	467	0	25
0016	3075439016	482	481	1	44
0017	3075439017	349	381	1	26
0018	3075439018	347	356	1	29
0019	3075439019	316	236	1	22
0020	3075439020	215	308	0	22
0021	3075439021	200	274	1	30
0022	3075439022	488	301	0	28
0023	3075439023	332	299	0	19
0024	3075439024	284	237	0	20
0025	3075439025	330	255	1	16
0026	3075439026	509	360	1	28
0027	3075439027	448	302	1	26
0028	3075439028	357	252	0	22
0029	3075439029	460	293	0	22
0030	3075439030	330	236	0	14
0031	3075439031	464	377	0	37
0032	3075439032	424	296	2	20
0033	3075439033	406	317	1	25
0034	3075439034	509	311	0	28
0035	3075439035	79	53	0	2
0036	3075539036	612	376	2	23
0037	3075539037	483	328	1	24
0038	3075539038	320	261	1	33
0039	3075539039	485	510	1	59
0040	3075539040	420	377	1	25
0041	3075539041	433	384	1	33
0042	3075539042	185	135	0	8
0043	3075539043	278	302	0	31
0044	3075539044	305	313	0	31
0045	3075539045	250	292	0	26
0046	3075539046	232	221	1	17
0047	3075539047	451	496	0	37
0048	3075539048	237	222	0	33
0049	3075539049	309	348	1	40
0050	3075539050	251	306	0	50
0051	3075539051	177	232	1	20
0052	3075539052	121	140	0	18
0053	3075539053	377	340	0	32
0054	3075539054	289	275	0	29
0055	3075539055	360	385	0	37

NUMBERED KEY CANVASS

RUN DATE:11/16/10 12:32 PM

2010 GENERAL ELECTION  
MESA COUNTY, COLORADO  
NOVEMBER 2, 2010

OFFICIAL RESULTS

REPORT-EL52 PAGE 0068

Amendment 63 (CONSTITUTIONAL)

(Vote for One) 1

01 = YES

02 = NO

VOTES PERCENT

29.371 52.79  
23.993 43.12

03 = OVER VOTES  
04 = UNDER VOTES

VOTES PERCENT

46 .08  
2,229 4.01

(CONTINUED FROM PREVIOUS PAGE)

	01	02	03	04
0056 3075539056	409	307	1	29
0057 3075539057	213	317	2	28
0058 3075539058	186	175	0	19
0059 3075539059	250	178	0	18
0060 3075539060	182	168	1	15
0061 3075539061	348	253	0	34
0062 3075539062	285	220	1	27
0063 3075539063	342	256	1	16
0064 3075539064	375	324	0	29
0065 3075539065	345	312	1	20
0066 3075539066	497	368	1	42
0067 3075539067	322	265	0	30
0068 3075539068	276	201	3	15
0069 3075539069	397	241	1	32
0070 3075539070	420	290	0	27
0071 3075539071	260	222	0	16
0072 3075539072	282	218	0	21
0073 3075539073	287	186	0	24
0074 3075539074	173	131	0	15
0075 3075539075	183	138	0	9
0076 3075539076	304	246	1	28
0077 3075539077	324	202	0	23
0078 3075539078	356	262	0	28
0079 3075539079	329	277	1	28
0080 3075539080	203	122	0	13
0081 3075539081	350	211	1	18
0082 3075539082	371	209	0	18
0083 3075439083	21	20	0	4
0084 3075539084	44	31	0	10

## NUMBERED KEY CANVASS

RUN DATE:11/16/10 12:32 PM

2010 GENERAL ELECTION  
MESA COUNTY, COLORADO  
NOVEMBER 2, 2010

OFFICIAL RESULTS

REPORT-EL52 PAGE 0069

## Proposition 101 (STATUTORY)

(Vote for One) 1

01 = YES

02 = NO

VOTES PERCENT

VOTES PERCENT

21,695 38.99 03 = OVER VOTES  
32,614 58.62 04 = UNDER VOTES46 .08  
1,284 2.31

	01	02	03	04
0001 3075439001	462	470	0	16
0002 3075439002	413	517	2	22
0003 3075439003	364	575	0	21
0004 3075439004	431	601	1	27
0005 3075439005	355	480	1	20
0006 3075439006	414	594	2	22
0007 3075439007	400	491	1	22
0008 3075439008	364	527	0	14
0009 3075439009	396	581	0	9
0010 3075439010	319	509	2	21
0011 3075439011	255	454	1	14
0012 3075439012	233	352	3	16
0013 3075439013	241	366	0	18
0014 3075439014	363	483	1	11
0015 3075439015	259	571	0	18
0016 3075439016	321	661	1	25
0017 3075439017	234	509	1	13
0018 3075439018	226	494	1	12
0019 3075439019	283	283	1	8
0020 3075439020	172	358	0	15
0021 3075439021	150	335	1	19
0022 3075439022	388	415	0	14
0023 3075439023	279	351	0	20
0024 3075439024	227	306	1	7
0025 3075439025	248	344	1	9
0026 3075439026	378	502	0	18
0027 3075439027	312	442	1	22
0028 3075439028	226	392	0	13
0029 3075439029	342	418	0	15
0030 3075439030	271	297	0	12
0031 3075439031	389	477	1	11
0032 3075439032	336	397	0	9
0033 3075439033	338	398	1	12
0034 3075439034	419	410	0	19
0035 3075439035	67	67	0	0
0036 3075539036	479	523	0	11
0037 3075539037	362	452	0	22
0038 3075539038	233	358	0	24
0039 3075539039	340	683	2	30
0040 3075539040	273	531	0	19
0041 3075539041	260	575	1	15
0042 3075539042	109	210	2	7
0043 3075539043	204	387	1	19
0044 3075539044	200	433	1	15
0045 3075539045	166	384	0	18
0046 3075539046	162	299	0	10
0047 3075539047	282	682	0	20
0048 3075539048	172	303	0	17
0049 3075539049	205	466	0	27
0050 3075539050	212	355	0	40
0051 3075539051	110	310	0	10
0052 3075539052	90	183	0	6
0053 3075539053	276	449	1	23
0054 3075539054	212	358	0	23
0055 3075539055	278	481	1	22

NUMBERED KEY CANVASS

RUN DATE:11/16/10 12:32 PM

2010 GENERAL ELECTION  
MESA COUNTY, COLORADO  
NOVEMBER 2, 2010

OFFICIAL RESULTS

REPORT-EL52 PAGE 0070

Proposition 101 (STATUTORY)

VOTES PERCENT

VOTES PERCENT

(Vote for One) 1

01 = YES

02 = NO

21,695 38.99

32,614 58.62

03 = OVER VOTES

04 = UNDER VOTES

46 .08

1,284 2.31

(CONTINUED FROM PREVIOUS PAGE)

	01	02	03	04
0056 3075539056	290	439	0	17
0057 3075539057	171	372	0	17
0058 3075539058	157	208	0	15
0059 3075539059	190	241	0	15
0060 3075539060	133	223	0	10
0061 3075539061	251	377	0	7
0062 3075539062	248	267	0	18
0063 3075539063	249	356	1	9
0064 3075539064	242	470	2	14
0065 3075539065	248	415	0	15
0066 3075539066	349	539	1	19
0067 3075539067	243	359	0	15
0068 3075539068	195	292	3	5
0069 3075539069	278	373	1	19
0070 3075539070	306	416	0	15
0071 3075539071	214	278	0	6
0072 3075539072	216	284	1	20
0073 3075539073	235	250	0	12
0074 3075539074	138	172	1	8
0075 3075539075	157	166	0	7
0076 3075539076	224	340	0	15
0077 3075539077	274	264	1	10
0078 3075539078	267	361	0	18
0079 3075539079	230	379	1	25
0080 3075539080	136	196	0	6
0081 3075539081	237	335	0	8
0082 3075539082	274	315	0	9
0083 3075439083	11	32	0	2
0084 3075539084	32	46	1	6

NUMBERED KEY CANVASS

RUN DATE:11/16/10 12:32 PM

2010 GENERAL ELECTION  
MESA COUNTY, COLORADO  
NOVEMBER 2, 2010

OFFICIAL RESULTS

REPORT-EL52 PAGE 0071

Proposition 102 (STATUTORY)

(Vote for One) 1

01 = YES

02 = NO

VOTES PERCENT

VOTES PERCENT

21.761 39.11 03 = OVER VOTES  
30.615 55.02 04 = UNDER VOTES

12 .02  
3,251 5.84

	01	02	03	04
0001 3075439001	367	531	0	50
0002 3075439002	377	527	0	50
0003 3075439003	374	529	0	57
0004 3075439004	447	549	1	63
0005 3075439005	346	459	0	51
0006 3075439006	388	593	0	51
0007 3075439007	403	467	0	44
0008 3075439008	342	497	1	65
0009 3075439009	385	545	0	56
0010 3075439010	319	475	0	57
0011 3075439011	244	442	0	38
0012 3075439012	236	335	0	33
0013 3075439013	218	369	0	38
0014 3075439014	324	492	1	41
0015 3075439015	266	540	1	41
0016 3075439016	355	581	0	72
0017 3075439017	292	420	0	45
0018 3075439018	248	438	0	47
0019 3075439019	232	318	0	25
0020 3075439020	195	319	0	31
0021 3075439021	175	294	0	36
0022 3075439022	360	417	0	40
0023 3075439023	240	370	0	40
0024 3075439024	226	288	0	27
0025 3075439025	242	326	0	34
0026 3075439026	365	496	0	37
0027 3075439027	332	412	0	33
0028 3075439028	218	386	0	27
0029 3075439029	346	392	0	37
0030 3075439030	268	293	0	19
0031 3075439031	346	481	0	51
0032 3075439032	289	417	0	36
0033 3075439033	323	380	0	46
0034 3075439034	349	463	0	36
0035 3075439035	54	76	0	4
0036 3075539036	420	547	1	45
0037 3075539037	324	452	0	60
0038 3075539038	254	309	0	52
0039 3075539039	384	576	0	95
0040 3075539040	305	481	0	37
0041 3075539041	327	473	0	51
0042 3075539042	139	173	0	16
0043 3075539043	205	364	0	42
0044 3075539044	222	384	1	42
0045 3075539045	208	319	0	41
0046 3075539046	169	273	0	29
0047 3075539047	342	585	1	56
0048 3075539048	204	245	0	43
0049 3075539049	242	383	0	73
0050 3075539050	229	304	0	74
0051 3075539051	142	259	0	29
0052 3075539052	108	153	0	18
0053 3075539053	302	402	0	45
0054 3075539054	223	327	0	43
0055 3075539055	305	426	1	50

## NUMBERED KEY CANVASS

RUN DATE:11/16/10 12:32 PM

2010 GENERAL ELECTION  
MESA COUNTY, COLORADO  
NOVEMBER 2, 2010

## OFFICIAL RESULTS

REPORT-EL52 PAGE 0072

	VOTES	PERCENT		VOTES	PERCENT
Proposition 102 (STATUTORY)					
(Vote for One) 1					
01 = YES	21,761	39.11	03 = OVER VOTES	12	.02
02 = NO	30,615	55.02	04 = UNDER VOTES	3,251	5.84
(CONTINUED FROM PREVIOUS PAGE)	01	02	03	04	
0056 3075539056	297	404	1	44	
0057 3075539057	167	352	1	40	
0058 3075539058	156	201	0	23	
0059 3075539059	172	238	0	36	
0060 3075539060	149	192	1	24	
0061 3075539061	276	327	0	32	
0062 3075539062	235	268	0	30	
0063 3075539063	254	334	0	27	
0064 3075539064	264	430	0	34	
0065 3075539065	258	389	0	31	
0066 3075539066	331	523	0	54	
0067 3075539067	256	314	0	47	
0068 3075539068	206	264	0	25	
0069 3075539069	265	369	0	37	
0070 3075539070	307	389	0	41	
0071 3075539071	209	267	0	22	
0072 3075539072	215	270	0	36	
0073 3075539073	226	247	0	24	
0074 3075539074	129	167	0	23	
0075 3075539075	169	152	0	9	
0076 3075539076	244	303	0	32	
0077 3075539077	236	293	0	20	
0078 3075539078	245	359	0	42	
0079 3075539079	243	351	0	41	
0080 3075539080	156	163	0	19	
0081 3075539081	231	326	1	22	
0082 3075539082	271	304	0	23	
0083 3075439083	12	29	0	4	
0084 3075539084	37	38	0	10	

NUMBERED KEY CANVASS

RUN DATE:11/16/10 12:32 PM

2010 GENERAL ELECTION  
MESA COUNTY, COLORADO  
NOVEMBER 2, 2010

OFFICIAL RESULTS

REPORT-EL52

PAGE 0073

Referred Measure 1A

(Vote for One) 1

01 = YES

02 = NO

VOTES PERCENT

27,685 49.76  
26,460 47.56

03 = OVER VOTES  
04 = UNDER VOTES

VOTES PERCENT

70 .13  
1,424 2.56

	01	02	03	04
0001 3075439001	503	429	0	16
0002 3075439002	509	415	2	28
0003 3075439003	516	411	0	33
0004 3075439004	511	512	2	35
0005 3075439005	456	369	1	30
0006 3075439006	561	445	2	24
0007 3075439007	448	445	1	20
0008 3075439008	509	377	0	19
0009 3075439009	556	409	1	20
0010 3075439010	458	366	1	26
0011 3075439011	403	307	1	13
0012 3075439012	255	333	1	15
0013 3075439013	310	296	2	17
0014 3075439014	491	349	0	18
0015 3075439015	478	353	1	16
0016 3075439016	525	452	0	31
0017 3075439017	365	380	0	12
0018 3075439018	334	375	1	23
0019 3075439019	271	291	1	12
0020 3075439020	177	358	0	10
0021 3075439021	156	339	0	10
0022 3075439022	378	417	2	20
0023 3075439023	251	389	0	10
0024 3075439024	231	294	1	15
0025 3075439025	270	316	1	15
0026 3075439026	450	424	1	23
0027 3075439027	360	392	1	24
0028 3075439028	294	320	2	15
0029 3075439029	350	405	0	20
0030 3075439030	260	306	0	14
0031 3075439031	477	382	3	16
0032 3075439032	386	346	1	9
0033 3075439033	343	386	2	18
0034 3075439034	418	408	2	20
0035 3075439035	78	54	0	2
0036 3075539036	551	453	0	9
0037 3075539037	468	347	1	20
0038 3075539038	309	286	1	19
0039 3075539039	536	471	5	43
0040 3075539040	451	355	1	16
0041 3075539041	469	363	2	17
0042 3075539042	168	150	0	10
0043 3075539043	346	250	1	14
0044 3075539044	350	283	0	16
0045 3075539045	303	237	1	27
0046 3075539046	251	207	0	13
0047 3075539047	546	407	2	29
0048 3075539048	257	218	1	16
0049 3075539049	369	305	0	24
0050 3075539050	290	272	0	45
0051 3075539051	168	252	0	10
0052 3075539052	88	183	0	8
0053 3075539053	320	413	0	16
0054 3075539054	267	306	1	19
0055 3075539055	388	364	0	30

NUMBERED KEY CANVASS

RUN DATE:11/16/10 12:32 PM

2010 GENERAL ELECTION  
MESA COUNTY, COLORADO  
NOVEMBER 2, 2010

OFFICIAL RESULTS

REPORT-EL52 PAGE 0074

Referred Measure 1A

(Vote for One) 1

01 = YES

02 = NO

VOTES PERCENT

27,685 49.76 03 = OVER VOTES  
26,460 47.56 04 = UNDER VOTES

VOTES PERCENT

70 .13  
1,424 2.56

(CONTINUED FROM PREVIOUS PAGE)

	01	02	03	04
0056 3075539056	370	361	0	15
0057 3075539057	192	357	0	11
0058 3075539058	154	218	0	8
0059 3075539059	199	237	0	10
0060 3075539060	163	191	2	10
0061 3075539061	322	297	2	14
0062 3075539062	277	240	0	16
0063 3075539063	351	255	0	9
0064 3075539064	384	329	1	14
0065 3075539065	336	324	2	16
0066 3075539066	469	405	2	32
0067 3075539067	324	269	3	21
0068 3075539068	250	239	0	6
0069 3075539069	350	308	0	13
0070 3075539070	378	339	1	19
0071 3075539071	193	294	0	11
0072 3075539072	265	246	0	10
0073 3075539073	230	258	1	8
0074 3075539074	145	162	0	12
0075 3075539075	121	199	3	7
0076 3075539076	268	297	1	13
0077 3075539077	236	299	0	14
0078 3075539078	359	266	1	20
0079 3075539079	280	329	1	25
0080 3075539080	169	162	0	7
0081 3075539081	305	258	1	16
0082 3075539082	315	270	0	13
0083 3075439083	14	28	0	3
0084 3075539084	33	51	0	1



NUMBERED KEY CANVASS

RUN DATE:11/16/10 12:32 PM

2010 GENERAL ELECTION  
MESA COUNTY, COLORADO  
NOVEMBER 2, 2010

OFFICIAL RESULTS

REPORT-EL52 PAGE 007

Referred Measure 2A

(Vote for One) 1

01 = YES

02 = NO

VOTES PERCENT

73 45.34 03 = OVER VOTES  
85 52.80 04 = UNDER VOTES

VOTES PERCENT

0  
3 1.86

0080 3075539080

0084 3075539084

01 02 03 04

72 85 0 3

1 0 0 0

NUMBERED KEY CANVASS

RUN DATE:11/16/10 12:32 PM

2010 GENERAL ELECTION  
MESA COUNTY, COLORADO  
NOVEMBER 2, 2010

OFFICIAL RESULTS

REPORT-EL52

PAGE 0076

REFERRED MEASURE 2B

(Vote for One) 1

01 = YES

02 = NO

VOTES PERCENT

VOTES PERCENT

91 56.52

03 = OVER VOTES

0

64 39.75

04 = UNDER VOTES

6 3.73

-----  
01 02 03 04  
-----

0080 3075539080

90 64 0 6

0084 3075539084

1 0 0 0  
-----

NUMBERED KEY CANVASS

RUN DATE:11/16/10 12:32 PM

2010 GENERAL ELECTION  
MESA COUNTY, COLORADO  
NOVEMBER 2, 2010

OFFICIAL RESULTS

REPORT-EL52 PAGE 007

REFERRED MEASURE 2C

(Vote for One) 1

01 = YES

02 = NO

VOTES PERCENT

VOTES PERCENT

55 34.16 03 = OVER VOTES  
100 62.11 04 = UNDER VOTES

0  
6 3.73

01	02	03	04
54	100	0	6
1	0	0	0

0080 3075539080

0084 3075539084

NUMBERED KEY CANVASS

RUN DATE:11/16/10 12:32 PM

2010 GENERAL ELECTION  
MESA COUNTY, COLORADO  
NOVEMBER 2, 2010

OFFICIAL RESULTS

REPORT-EL52

PAGE 0078

		VOTES		PERCENT			VOTES		PERCENT
Referred Measure 2D									
(Vote for One) 1									
01 = YES		468		49.89	03 = OVER VOTES		1		.11
02 = NO		428		45.63	04 = UNDER VOTES		41		4.37
		01	02	03	04				
0076 3075539076		166	142	0	15				
0078 3075539078		21	24	0	5				
0079 3075539079		280	262	1	21				
0084 3075539084		1	0	0	0				

NUMBERED KEY CANVASS

RUN DATE:11/16/10 12:32 PM

2010 GENERAL ELECTION  
MESA COUNTY, COLORADO  
NOVEMBER 2, 2010

OFFICIAL RESULTS

REPORT-EL52 PAGE 0079

Referred Measure 2D Continued

(Vote for One) 1

01 = Paul "Joseph" Browne

02 = Roger Granat

03 = Patty Hanna

VOTES PERCENT

106 11.83 04 = Johnny Nichols  
213 23.77 05 = OVER VOTES  
162 18.08 06 = UNDER VOTES

VOTES PERCENT

160 17.86  
1 .11  
254 28.35

	01	02	03	04	05	06
0076 3075539076	35	85	62	45	1	80
0078 3075539078	5	8	6	15	0	11
0079 3075539079	65	120	94	100	0	163
0084 3075539084	1	0	0	0	0	0

NUMBERED KEY CANVASS

RUN DATE:11/16/10 12:32 PM

2010 GENERAL ELECTION  
MESA COUNTY, COLORADO  
NOVEMBER 2, 2010

OFFICIAL RESULTS

REPORT-EL52 PAGE 0080

REFERRED MEASURE 3A  
(Vote for One) 1  
01 = YES  
02 = NO

VOTES PERCENT

VOTES PERCENT

168 49.12 03 = OVER VOTES  
158 46.20 04 = UNDER VOTES

0  
16 4.68

01	02	03	04
165	158	0	15
3	0	0	1

0080 3075539080

0084 3075539084

NUMBERED KEY CANVASS

RUN DATE:11/16/10 12:32 PM

2010 GENERAL ELECTION  
MESA COUNTY, COLORADO  
NOVEMBER 2, 2010

OFFICIAL RESULTS

REPORT-EL52 PAGE 0081

REFERRED MEASURE 5A

(Vote for One) 1

01 = YES

02 = NO

VOTES PERCENT

VOTES PERCENT

506 65.04  
238 30.59

03 = OVER VOTES  
04 = UNDER VOTES

0  
34 4.37

0033 3075439033  
0076 3075539076  
0078 3075539078  
0079 3075539079  
0083 3075439083  
0084 3075539084

01	02	03	04
101	71	0	15
71	33	0	4
289	120	0	14
44	12	0	1
0	0	0	0
1	2	0	0

WE THE UNDERSIGNED CERTIFY THAT THE  
ABOVE RESULTS ARE TRUE AND CORRECT.  
DEM *[Signature]*  
REP *[Signature]*  
OTHER *[Signature]*  
OTHER *[Signature]*  
DEPUTY CLERK *[Signature]*  
DATE November 18, 2010

## PRECINCT REPORT

2010 GENERAL ELECTION  
MESA COUNTY, COLORADO  
NOVEMBER 2, 2010

## OFFICIAL RESULTS

RUN DATE:11/16/10 12:31 PM

0001 3075439001

VOTES PERCENT

REGISTERED VOTERS - TOTAL . . . . . 1223  
BALLOTS CAST - TOTAL . . . . . 950  
VOTER TURNOUT - TOTAL . . . . . 77.68

## UNITED STATES SENATOR

(Vote for One) 1  
Ken Buck (R) . . . . . 699 74.68  
Michael F. Bennet (D) . . . . . 165 17.63  
Bob Kinsey (G) . . . . . 20 2.14  
Maclyn "Mac" Stringer (L) . . . . . 13 1.39  
Charley Miller (U) . . . . . 18 1.92  
J. Moromisato (U) . . . . . 12 1.28  
Jason Napolitano (IR) . . . . . 9 .96  
WRITE-IN. . . . . 0

## REPRESENTATIVE TO THE 112TH

## UNITED STATES CONGRESS - DIST 3

(Vote for One) 1  
John Salazar (D) . . . . . 178 18.92  
Scott R. Tipton (R) . . . . . 685 72.79  
Gregory Gilman (L) . . . . . 27 2.87  
Jake Segrest (U) . . . . . 50 5.31  
WRITE-IN. . . . . 1 .11

## GOVERNOR / LIEUTENANT GOVERNOR

(Vote for One) 1  
John Hickenlooper / Joseph Garcia (D) . . . . . 191 20.52  
Dan Maes / Tambor Williams (R) . . . . . 219 23.52  
Jaimes Brown / Ken Wyble (L) . . . . . 6 .64  
Tom Tancredo / Pat Miller (AC) . . . . . 504 54.14  
Jason R. Clark / Victoria A. Adams (U) . . . . . 8 .86  
Paul Noel Fiorino /Heather A. McKibben (U) . . . . . 3 .32  
WRITE-IN. . . . . 0

## SECRETARY OF STATE

(Vote for One) 1  
Scott Gessler (R) . . . . . 615 65.99  
Bernie Buescher (D) . . . . . 258 27.68  
Amanda Campbell (AC) . . . . . 59 6.33

## STATE TREASURER

(Vote for One) 1  
Walker Stapleton (R) . . . . . 729 82.84  
Cary Kennedy (D) . . . . . 151 17.16

## ATTORNEY GENERAL

(Vote for One) 1  
Stan Garnett (D) . . . . . 136 14.91  
John Suthers (R) . . . . . 776 85.09

VOTES PERCENT

REGENT OF THE UNIVERSITY OF  
COLORADO - AT LARGE

(Vote for One) 1  
Melissa Hart (D) . . . . . 140 15.59  
Steve Bosley (R) . . . . . 688 76.61  
Jesse B. Wallace (L) . . . . . 70 7.80

## STATE SENATE - DISTRICT 7

(Vote for One) 1  
Steve King (R) . . . . . 758 81.59  
Claudette J. Konola (D) . . . . . 138 14.85  
Gilbert R. Fuller (L) . . . . . 33 3.55

## STATE REPRESENTATIVE - DISTRICT 54

(Vote for One) 1  
Ray Scott (R) . . . . . 790 100.00

## COUNTY COMMISSIONER

(Vote for One) 1  
Steven Acquafresca (R) . . . . . 715 83.24  
Stephen Saint (L) . . . . . 144 16.76

## COUNTY CLERK AND RECORDER

(Vote for One) 1  
Sheila Reiner (R) . . . . . 776 100.00

## COUNTY TREASURER

(Vote for One) 1  
Janice Rich (R) . . . . . 784 100.00

## COUNTY ASSESSOR

(Vote for One) 1  
Barbara A. Brewer (R) . . . . . 758 100.00

## COUNTY SHERIFF

(Vote for One) 1  
Stan Hilkey (R) . . . . . 791 100.00

## COUNTY SURVEYOR

(Vote for One) 1  
Patrick R. Green (D) . . . . . 546 100.00

## COUNTY CORONER

(Vote for One) 1  
Dean Havlik (D) . . . . . 562 100.00



## PRECINCT REPORT

2010 GENERAL ELECTION  
MESA COUNTY, COLORADO  
NOVEMBER 2, 2010

## OFFICIAL RESULTS

RUN DATE:11/16/10 12:31 PM

0001 3075439001

	VOTES	PERCENT		VOTES	PERCENT
Supreme Court Justice - Bender (Vote for One) 1			Mesa County Judge - Raam (Vote for One) 1		
YES . . . . .	410	50.49	YES . . . . .	469	58.99
NO. . . . .	402	49.51	NO. . . . .	326	41.01
Supreme Court Justice - Martinez (Vote for One) 1			Amendment P (CONSTITUTIONAL) (Vote for One) 1		
YES . . . . .	352	43.51	YES . . . . .	234	26.65
NO. . . . .	457	56.49	NO. . . . .	644	73.35
Supreme Court Justice - Rice (Vote for One) 1			Amendment Q (CONSTITUTIONAL) (Vote for One) 1		
YES . . . . .	389	48.08	YES . . . . .	353	39.80
NO. . . . .	420	51.92	NO. . . . .	534	60.20
Appeals Judge - Dailey (Vote for One) 1			Amendment R (CONSTITUTIONAL) (Vote for One) 1		
YES . . . . .	444	56.49	YES . . . . .	306	35.50
NO. . . . .	342	43.51	NO. . . . .	556	64.50
Appeals Judge - Gabriel (Vote for One) 1			Amendment 60 (CONSTITUTIONAL) (Vote for One) 1		
YES . . . . .	422	54.38	YES . . . . .	357	39.23
NO. . . . .	354	45.62	NO. . . . .	553	60.77
Appeals Judge - Lichtenstein (Vote for One) 1			Amendment 61 (CONSTITUTIONAL) (Vote for One) 1		
YES . . . . .	415	53.07	YES . . . . .	389	41.56
NO. . . . .	367	46.93	NO. . . . .	547	58.44
Appeals Judge - Richman (Vote for One) 1			Amendment 62 (CONSTITUTIONAL) (Vote for One) 1		
YES . . . . .	425	54.84	YES . . . . .	349	37.77
NO. . . . .	350	45.16	NO. . . . .	575	62.23
21st District Judge - Gurley (Vote for One) 1			Amendment 63 (CONSTITUTIONAL) (Vote for One) 1		
YES . . . . .	446	56.74	YES . . . . .	562	61.42
NO. . . . .	340	43.26	NO. . . . .	353	38.58
21st District Judge - Robison (Vote for One) 1			Proposition 101 (STATUTORY) (Vote for One) 1		
YES . . . . .	444	55.64	YES . . . . .	462	49.57
NO. . . . .	354	44.36	NO. . . . .	470	50.43

PRECINCT REPORT

2010 GENERAL ELECTION  
MESA COUNTY, COLORADO  
NOVEMBER 2, 2010

OFFICIAL RESULTS

RUN DATE:11/16/10 12:31 PM

0001 3075439001

VOTES PERCENT

Proposition 102 (STATUTORY)

(Vote for One) 1

YES . . . . .	367	40.87
NO. . . . .	531	59.13

Referred Measure 1A

(Vote for One) 1

YES . . . . .	503	53.97
NO. . . . .	429	46.03

## PRECINCT REPORT

2010 GENERAL ELECTION  
MESA COUNTY, COLORADO  
NOVEMBER 2, 2010

## OFFICIAL RESULTS

RUN DATE:11/16/10 12:31 PM

0002 3075439002

	VOTES	PERCENT
REGISTERED VOTERS - TOTAL . . . . .	1232	
BALLOTS CAST - TOTAL . . . . .	956	
VOTER TURNOUT - TOTAL . . . . .		77.60

## UNITED STATES SENATOR

(Vote for One) 1

Ken Buck (R) . . . . .	687	72.62
Michael F. Bennet (D) . . . . .	204	21.56
Bob Kinsey (G) . . . . .	17	1.80
Maclyn "Mac" Stringer (L) . . . . .	13	1.37
Charley Miller (U) . . . . .	7	.74
J. Moromisato (U) . . . . .	4	.42
Jason Napolitano (IR) . . . . .	14	1.48
WRITE-IN. . . . .	0	

## REPRESENTATIVE TO THE 112TH

## UNITED STATES CONGRESS - DIST 3

(Vote for One) 1

John Salazar (D) . . . . .	222	23.52
Scott R. Tipton (R) . . . . .	674	71.40
Gregory Gilman (L) . . . . .	19	2.01
Jake Segrest (U) . . . . .	29	3.07
WRITE-IN. . . . .	0	

## GOVERNOR / LIEUTENANT GOVERNOR

(Vote for One) 1

John Hickenlooper / Joseph Garcia (D) . . . . .	254	26.88
Dan Maes / Tambor Williams (R) . . . . .	193	20.42
Jaimes Brown / Ken Wyble (L) . . . . .	6	.63
Tom Tancredo / Pat Miller (AC) . . . . .	481	50.90
Jason R. Clark / Victoria A. Adams (U) . . . . .	8	.85
Paul Noel Fiorino /Heather A. McKibben (U) . . . . .	3	.32
WRITE-IN. . . . .	0	

## SECRETARY OF STATE

(Vote for One) 1

Scott Gessler (R) . . . . .	579	61.86
Bernie Buescher (D) . . . . .	310	33.12
Amanda Campbell (AC) . . . . .	47	5.02

## STATE TREASURER

(Vote for One) 1

Walker Stapleton (R) . . . . .	681	78.01
Cary Kennedy (D) . . . . .	192	21.99

## ATTORNEY GENERAL

(Vote for One) 1

Stan Garnett (D) . . . . .	184	20.44
John Suthers (R) . . . . .	716	79.56

REGENT OF THE UNIVERSITY OF  
COLORADO - AT LARGE

(Vote for One) 1

Melissa Hart (D) . . . . .	198	22.37
Steve Bosley (R) . . . . .	633	71.53
Jesse B. Wallace (L) . . . . .	54	6.10

## STATE SENATE - DISTRICT 7

(Vote for One) 1

Steve King (R) . . . . .	721	77.61
Claudette J. Konola (D) . . . . .	185	19.91
Gilbert R. Fuller (L) . . . . .	23	2.48

## STATE REPRESENTATIVE - DISTRICT 54

(Vote for One) 1

Ray Scott (R) . . . . .	747	100.00
-------------------------	-----	--------

## COUNTY COMMISSIONER

(Vote for One) 1

Steven Acquafresca (R) . . . . .	709	83.31
Stephen Saint (L) . . . . .	142	16.69

## COUNTY CLERK AND RECORDER

(Vote for One) 1

Sheila Reiner (R) . . . . .	746	100.00
-----------------------------	-----	--------

## COUNTY TREASURER

(Vote for One) 1

Janice Rich (R) . . . . .	749	100.00
---------------------------	-----	--------

## COUNTY ASSESSOR

(Vote for One) 1

Barbara A. Brewer (R) . . . . .	732	100.00
---------------------------------	-----	--------

## COUNTY SHERIFF

(Vote for One) 1

Stan Hilkey (R) . . . . .	763	100.00
---------------------------	-----	--------

## COUNTY SURVEYOR

(Vote for One) 1

Patrick R. Green (D) . . . . .	538	100.00
--------------------------------	-----	--------

## COUNTY CORONER

(Vote for One) 1

Dean Havlik (D) . . . . .	550	100.00
---------------------------	-----	--------

## PRECINCT REPORT

2010 GENERAL ELECTION  
MESA COUNTY, COLORADO  
NOVEMBER 2, 2010

## OFFICIAL RESULTS

RUN DATE:11/16/10 12:31 PM

0002 3075439002

VOTES PERCENT

VOTES PERCENT

## Supreme Court Justice - Bender

(Vote for One) 1

YES . . . . .	429	53.23
NO. . . . .	377	46.77

## Mesa County Judge - Raaum

(Vote for One) 1

YES . . . . .	503	62.95
NO. . . . .	296	37.05

## Supreme Court Justice - Martinez

(Vote for One) 1

YES . . . . .	395	49.07
NO. . . . .	410	50.93

## Amendment P (CONSTITUTIONAL)

(Vote for One) 1

YES . . . . .	229	26.44
NO. . . . .	637	73.56

## Supreme Court Justice - Rice

(Vote for One) 1

YES . . . . .	413	51.69
NO. . . . .	386	48.31

## Amendment Q (CONSTITUTIONAL)

(Vote for One) 1

YES . . . . .	413	46.35
NO. . . . .	478	53.65

## Appeals Judge - Dailey

(Vote for One) 1

YES . . . . .	474	60.54
NO. . . . .	309	39.46

## Amendment R (CONSTITUTIONAL)

(Vote for One) 1

YES . . . . .	320	36.95
NO. . . . .	546	63.05

## Appeals Judge - Gabriel

(Vote for One) 1

YES . . . . .	439	56.72
NO. . . . .	335	43.28

## Amendment 60 (CONSTITUTIONAL)

(Vote for One) 1

YES . . . . .	317	34.53
NO. . . . .	601	65.47

## Appeals Judge - Lichtenstein

(Vote for One) 1

YES . . . . .	440	56.56
NO. . . . .	338	43.44

## Amendment 61 (CONSTITUTIONAL)

(Vote for One) 1

YES . . . . .	363	38.70
NO. . . . .	575	61.30

## Appeals Judge - Richman

(Vote for One) 1

YES . . . . .	428	55.73
NO. . . . .	340	44.27

## Amendment 62 (CONSTITUTIONAL)

(Vote for One) 1

YES . . . . .	345	37.58
NO. . . . .	573	62.42

## 21st District Judge - Gurley

(Vote for One) 1

YES . . . . .	477	61.15
NO. . . . .	303	38.85

## Amendment 63 (CONSTITUTIONAL)

(Vote for One) 1

YES . . . . .	555	60.66
NO. . . . .	360	39.34

## 21st District Judge - Robison

(Vote for One) 1

YES . . . . .	462	58.56
NO. . . . .	327	41.44

## Proposition 101 (STATUTORY)

(Vote for One) 1

YES . . . . .	413	44.41
NO. . . . .	517	55.59

PRECINCT REPORT

2010 GENERAL ELECTION  
MESA COUNTY, COLORADO  
NOVEMBER 2, 2010

OFFICIAL RESULTS

RUN DATE:11/16/10 12:31 PM

0002 3075439002

VOTES PERCENT

Proposition 102 (STATUTORY)

(Vote for One) 1

YES . . . . .	377	41.70
NO. . . . .	527	58.30

Referred Measure 1A

(Vote for One) 1

YES . . . . .	509	55.09
NO. . . . .	415	44.91

## PRECINCT REPORT

2010 GENERAL ELECTION  
MESA COUNTY, COLORADO  
NOVEMBER 2, 2010

## OFFICIAL RESULTS

RUN DATE:11/16/10 12:31 PM

0003 3075439003

VOTES PERCENT

REGISTERED VOTERS - TOTAL . . . . . 1229  
BALLOTS CAST - TOTAL . . . . . 960  
VOTER TURNOUT - TOTAL . . . . . 78.11

## UNITED STATES SENATOR

(Vote for One) 1

Ken Buck (R) . . . . . 614 65.04  
Michael F. Bennet (D) . . . . . 275 29.13  
Bob Kinsey (G) . . . . . 18 1.91  
Maclyn "Mac" Stringer (L) . . . . . 9 .95  
Charley Miller (U) . . . . . 6 .64  
J. Moromisato (U) . . . . . 11 1.17  
Jason Napolitano (IR) . . . . . 11 1.17  
WRITE-IN. . . . . 0

## REPRESENTATIVE TO THE 112TH

## UNITED STATES CONGRESS - DIST 3

(Vote for One) 1

John Salazar (D) . . . . . 279 29.56  
Scott R. Tipton (R) . . . . . 616 65.25  
Gregory Gilman (L) . . . . . 20 2.12  
Jake Segrest (U) . . . . . 29 3.07  
WRITE-IN. . . . . 0

## GOVERNOR / LIEUTENANT GOVERNOR

(Vote for One) 1

John Hickenlooper / Joseph Garcia (D) . . . . . 321 33.97  
Dan Maes / Tambor Williams (R) . . . . . 155 16.40  
Jaimes Brown / Ken Wyble (L) . . . . . 9 .95  
Tom Tancredo / Pat Miller (AC) . . . . . 451 47.72  
Jason R. Clark / Victoria A. Adams (U) . . . . . 7 .74  
Paul Noel Fiorino /Heather A. McKibben (U) . . . . . 2 .21  
WRITE-IN. . . . . 0

## SECRETARY OF STATE

(Vote for One) 1

Scott Gessler (R) . . . . . 513 54.40  
Bernie Buescher (D) . . . . . 366 38.81  
Amanda Campbell (AC) . . . . . 64 6.79

## STATE TREASURER

(Vote for One) 1

Walker Stapleton (R) . . . . . 631 71.79  
Cary Kennedy (D) . . . . . 248 28.21

## ATTORNEY GENERAL

(Vote for One) 1

Stan Garnett (D) . . . . . 222 24.67  
John Suthers (R) . . . . . 678 75.33

VOTES PERCENT

REGENT OF THE UNIVERSITY OF  
COLORADO - AT LARGE

(Vote for One) 1

Melissa Hart (D) . . . . . 241 27.17  
Steve Bosley (R) . . . . . 592 66.74  
Jesse B. Wallace (L) . . . . . 54 6.09

## STATE SENATE - DISTRICT 7

(Vote for One) 1

Steve King (R) . . . . . 664 70.79  
Claudette J. Konola (D) . . . . . 244 26.01  
Gilbert R. Fuller (L) . . . . . 30 3.20

## STATE REPRESENTATIVE - DISTRICT 54

(Vote for One) 1

Ray Scott (R) . . . . . 744 100.00

## COUNTY COMMISSIONER

(Vote for One) 1

Steven Acquafresca (R) . . . . . 716 85.24  
Stephen Saint (L) . . . . . 124 14.76

## COUNTY CLERK AND RECORDER

(Vote for One) 1

Sheila Reiner (R) . . . . . 760 100.00

## COUNTY TREASURER

(Vote for One) 1

Janice Rich (R) . . . . . 763 100.00

## COUNTY ASSESSOR

(Vote for One) 1

Barbara A. Brewer (R) . . . . . 761 100.00

## COUNTY SHERIFF

(Vote for One) 1

Stan Hilkey (R) . . . . . 790 100.00

## COUNTY SURVEYOR

(Vote for One) 1

Patrick R. Green (D) . . . . . 606 100.00

## COUNTY CORONER

(Vote for One) 1

Dean Havlik (D) . . . . . 618 100.00

## PRECINCT REPORT

2010 GENERAL ELECTION  
MESA COUNTY, COLORADO  
NOVEMBER 2, 2010

## OFFICIAL RESULTS

RUN DATE:11/16/10 12:31 PM

0003 3075439003

	VOTES	PERCENT		VOTES	PERCENT
Supreme Court Justice - Bender (Vote for One) 1			Mesa County Judge - Raam (Vote for One) 1		
YES . . . . .	472	59.45	YES . . . . .	574	72.66
NO. . . . .	322	40.55	NO. . . . .	216	27.34
Supreme Court Justice - Martinez (Vote for One) 1			Amendment P (CONSTITUTIONAL) (Vote for One) 1		
YES . . . . .	465	58.20	YES . . . . .	225	26.32
NO. . . . .	334	41.80	NO. . . . .	630	73.68
Supreme Court Justice - Rice (Vote for One) 1			Amendment Q (CONSTITUTIONAL) (Vote for One) 1		
YES . . . . .	479	60.10	YES . . . . .	391	45.57
NO. . . . .	318	39.90	NO. . . . .	467	54.43
Appeals Judge - Dailey (Vote for One) 1			Amendment R (CONSTITUTIONAL) (Vote for One) 1		
YES . . . . .	540	68.79	YES . . . . .	271	31.96
NO. . . . .	245	31.21	NO. . . . .	577	68.04
Appeals Judge - Gabriel (Vote for One) 1			Amendment 60 (CONSTITUTIONAL) (Vote for One) 1		
YES . . . . .	518	67.01	YES . . . . .	259	28.21
NO. . . . .	255	32.99	NO. . . . .	659	71.79
Appeals Judge - Lichtenstein (Vote for One) 1			Amendment 61 (CONSTITUTIONAL) (Vote for One) 1		
YES . . . . .	516	66.41	YES . . . . .	325	34.43
NO. . . . .	261	33.59	NO. . . . .	619	65.57
Appeals Judge - Richman (Vote for One) 1			Amendment 62 (CONSTITUTIONAL) (Vote for One) 1		
YES . . . . .	489	63.51	YES . . . . .	355	38.30
NO. . . . .	281	36.49	NO. . . . .	572	61.70
21st District Judge - Gurley (Vote for One) 1			Amendment 63 (CONSTITUTIONAL) (Vote for One) 1		
YES . . . . .	560	71.25	YES . . . . .	528	57.52
NO. . . . .	226	28.75	NO. . . . .	390	42.48
21st District Judge - Robison (Vote for One) 1			Proposition 101 (STATUTORY) (Vote for One) 1		
YES . . . . .	544	67.83	YES . . . . .	364	38.76
NO. . . . .	258	32.17	NO. . . . .	575	61.24

PRECINCT REPORT

2010 GENERAL ELECTION  
MESA COUNTY, COLORADO  
NOVEMBER 2, 2010

OFFICIAL RESULTS

RUN DATE:11/16/10 12:31 PM

0003 3075439003

VOTES PERCENT

Proposition 102 (STATUTORY)

(Vote for One) 1

YES . . . . .	374	41.42
NO. . . . .	529	58.58

Referred Measure 1A

(Vote for One) 1

YES . . . . .	516	55.66
NO. . . . .	411	44.34



## PRECINCT REPORT

2010 GENERAL ELECTION  
MESA COUNTY, COLORADO  
NOVEMBER 2, 2010

## OFFICIAL RESULTS

RUN DATE:11/16/10 12:31 PM

0004 3075439004

	VOTES	PERCENT
REGISTERED VOTERS - TOTAL . . . . .	1528	
BALLOTS CAST - TOTAL . . . . .	1060	
VOTER TURNOUT - TOTAL . . . . .		69.37

## UNITED STATES SENATOR

	VOTES	PERCENT
(Vote for One) 1		
Ken Buck (R) . . . . .	626	61.55
Michael F. Bennet (D) . . . . .	322	31.66
Bob Kinsey (G) . . . . .	26	2.56
Maclyn "Mac" Stringer (L) . . . . .	11	1.08
Charley Miller (U) . . . . .	14	1.38
J. Moromisato (U) . . . . .	5	.49
Jason Napolitano (IR) . . . . .	13	1.28
WRITE-IN. . . . .	0	

REPRESENTATIVE TO THE 112TH  
UNITED STATES CONGRESS - DIST 3

	VOTES	PERCENT
(Vote for One) 1		
John Salazar (D) . . . . .	330	31.88
Scott R. Tipton (R) . . . . .	621	60.00
Gregory Gilman (L) . . . . .	22	2.13
Jake Segrest (U) . . . . .	62	5.99
WRITE-IN. . . . .	0	

## GOVERNOR / LIEUTENANT GOVERNOR

	VOTES	PERCENT
(Vote for One) 1		
John Hickenlooper / Joseph Garcia (D) . .	355	34.07
Dan Maes / Tambor Williams (R) . . . . .	215	20.63
Jaimes Brown / Ken Wyble (L) . . . . .	9	.86
Tom Tancredo / Pat Miller (AC) . . . . .	445	42.71
Jason R. Clark / Victoria A. Adams (U)	13	1.25
Paul Noel Fiorino /Heather A. McKibben (U)	5	.48
WRITE-IN. . . . .	0	

## SECRETARY OF STATE

	VOTES	PERCENT
(Vote for One) 1		
Scott Gessler (R) . . . . .	530	51.56
Bernie Buescher (D) . . . . .	411	39.98
Amanda Campbell (AC) . . . . .	87	8.46

## STATE TREASURER

	VOTES	PERCENT
(Vote for One) 1		
Walker Stapleton (R) . . . . .	663	67.58
Cary Kennedy (D) . . . . .	318	32.42

## ATTORNEY GENERAL

	VOTES	PERCENT
(Vote for One) 1		
Stan Garnett (D) . . . . .	300	29.85
John Suthers (R) . . . . .	705	70.15

REGENT OF THE UNIVERSITY OF  
COLORADO - AT LARGE

	VOTES	PERCENT
(Vote for One) 1		
Melissa Hart (D) . . . . .	311	31.26
Steve Bosley (R) . . . . .	607	61.01
Jesse B. Wallace (L) . . . . .	77	7.74

## STATE SENATE - DISTRICT 7

	VOTES	PERCENT
(Vote for One) 1		
Steve King (R) . . . . .	682	66.02
Claudette J. Konola (D) . . . . .	308	29.82
Gilbert R. Fuller (L) . . . . .	43	4.16

## STATE REPRESENTATIVE - DISTRICT 54

	VOTES	PERCENT
(Vote for One) 1		
Ray Scott (R) . . . . .	804	100.00

## COUNTY COMMISSIONER

	VOTES	PERCENT
(Vote for One) 1		
Steven Acquafresca (R) . . . . .	725	78.38
Stephen Saint (L) . . . . .	200	21.62

## COUNTY CLERK AND RECORDER

	VOTES	PERCENT
(Vote for One) 1		
Sheila Reiner (R) . . . . .	812	100.00

## COUNTY TREASURER

	VOTES	PERCENT
(Vote for One) 1		
Janice Rich (R) . . . . .	833	100.00

## COUNTY ASSESSOR

	VOTES	PERCENT
(Vote for One) 1		
Barbara A. Brewer (R) . . . . .	796	100.00

## COUNTY SHERIFF

	VOTES	PERCENT
(Vote for One) 1		
Stan Hilkey (R) . . . . .	833	100.00

## COUNTY SURVEYOR

	VOTES	PERCENT
(Vote for One) 1		
Patrick R. Green (D) . . . . .	685	100.00

## COUNTY CORONER

	VOTES	PERCENT
(Vote for One) 1		
Dean Havlik (D) . . . . .	705	100.00

## PRECINCT REPORT

2010 GENERAL ELECTION  
MESA COUNTY, COLORADO  
NOVEMBER 2, 2010

## OFFICIAL RESULTS

RUN DATE:11/16/10 12:31 PM

0004 3075439004

VOTES PERCENT

VOTES PERCENT

Supreme Court Justice - Bender  
(Vote for One) 1YES . . . . . 498 56.27  
NO. . . . . 387 43.73Mesa County Judge - Raam  
(Vote for One) 1YES . . . . . 583 66.17  
NO. . . . . 298 33.83Supreme Court Justice - Martinez  
(Vote for One) 1YES . . . . . 489 55.38  
NO. . . . . 394 44.62Amendment P (CONSTITUTIONAL)  
(Vote for One) 1YES . . . . . 249 25.78  
NO. . . . . 717 74.22Supreme Court Justice - Rice  
(Vote for One) 1YES . . . . . 493 55.96  
NO. . . . . 388 44.04Amendment Q (CONSTITUTIONAL)  
(Vote for One) 1YES . . . . . 471 48.41  
NO. . . . . 502 51.59Appeals Judge - Dailey  
(Vote for One) 1YES . . . . . 556 64.28  
NO. . . . . 309 35.72Amendment R (CONSTITUTIONAL)  
(Vote for One) 1YES . . . . . 350 36.57  
NO. . . . . 607 63.43Appeals Judge - Gabriel  
(Vote for One) 1YES . . . . . 538 62.92  
NO. . . . . 317 37.08Amendment 60 (CONSTITUTIONAL)  
(Vote for One) 1YES . . . . . 343 33.37  
NO. . . . . 685 66.63Appeals Judge - Lichtenstein  
(Vote for One) 1YES . . . . . 541 63.05  
NO. . . . . 317 36.95Amendment 61 (CONSTITUTIONAL)  
(Vote for One) 1YES . . . . . 376 36.05  
NO. . . . . 667 63.95Appeals Judge - Richman  
(Vote for One) 1YES . . . . . 516 60.63  
NO. . . . . 335 39.37Amendment 62 (CONSTITUTIONAL)  
(Vote for One) 1YES . . . . . 411 40.45  
NO. . . . . 605 59.5521st District Judge - Gurley  
(Vote for One) 1YES . . . . . 564 64.98  
NO. . . . . 304 35.02Amendment 63 (CONSTITUTIONAL)  
(Vote for One) 1YES . . . . . 562 55.64  
NO. . . . . 448 44.3621st District Judge - Robison  
(Vote for One) 1YES . . . . . 571 65.26  
NO. . . . . 304 34.74Proposition 101 (STATUTORY)  
(Vote for One) 1YES . . . . . 431 41.76  
NO. . . . . 601 58.24

PRECINCT REPORT

2010 GENERAL ELECTION  
MESA COUNTY, COLORADO  
NOVEMBER 2, 2010

OFFICIAL RESULTS

RUN DATE:11/16/10 12:31 PM

0004 3075439004

VOTES PERCENT

Proposition 102 (STATUTORY)

(Vote for One) 1

YES . . . . .	447	44.88
NO. . . . .	549	55.12

Referred Measure 1A

(Vote for One) 1

YES . . . . .	511	49.95
NO. . . . .	512	50.05

## PRECINCT REPORT

2010 GENERAL ELECTION  
MESA COUNTY, COLORADO  
NOVEMBER 2, 2010

## OFFICIAL RESULTS

RUN DATE:11/16/10 12:31 PM

0005 3075439005

	VOTES	PERCENT
REGISTERED VOTERS - TOTAL . . . . .	1074	
BALLOTS CAST - TOTAL . . . . .	856	
VOTER TURNOUT - TOTAL . . . . .		79.70

## UNITED STATES SENATOR

	VOTES	PERCENT
(Vote for One) 1		
Ken Buck (R) . . . . .	548	65.08
Michael F. Bennet (D) . . . . .	230	27.32
Bob Kinsey (G) . . . . .	17	2.02
Maclyn "Mac" Stringer (L) . . . . .	17	2.02
Charley Miller (U) . . . . .	7	.83
J. Moromisoato (U) . . . . .	8	.95
Jason Napolitano (IR) . . . . .	15	1.78
WRITE-IN. . . . .	0	

REPRESENTATIVE TO THE 112TH  
UNITED STATES CONGRESS - DIST 3

	VOTES	PERCENT
(Vote for One) 1		
John Salazar (D) . . . . .	256	30.30
Scott R. Tipton (R) . . . . .	537	63.55
Gregory Gilman (L) . . . . .	23	2.72
Jake Segrest (U) . . . . .	29	3.43
WRITE-IN. . . . .	0	

## GOVERNOR / LIEUTENANT GOVERNOR

	VOTES	PERCENT
(Vote for One) 1		
John Hickenlooper / Joseph Garcia (D) . . . . .	283	33.53
Dan Maes / Tambor Williams (R) . . . . .	173	20.50
Jaimes Brown / Ken Wyble (L) . . . . .	7	.83
Tom Tancredo / Pat Miller (AC) . . . . .	366	43.36
Jason R. Clark / Victoria A. Adams (U) . . . . .	11	1.30
Paul Noel Fiorino / Heather A. McKibben (U) . . . . .	4	.47
WRITE-IN. . . . .	0	

## SECRETARY OF STATE

	VOTES	PERCENT
(Vote for One) 1		
Scott Gessler (R) . . . . .	481	57.47
Bernie Buescher (D) . . . . .	309	36.92
Amanda Campbell (AC) . . . . .	47	5.62

## STATE TREASURER

	VOTES	PERCENT
(Vote for One) 1		
Walker Stapleton (R) . . . . .	575	72.15
Cary Kennedy (D) . . . . .	222	27.85

## ATTORNEY GENERAL

	VOTES	PERCENT
(Vote for One) 1		
Stan Garnett (D) . . . . .	212	26.21
John Suthers (R) . . . . .	597	73.79

REGENT OF THE UNIVERSITY OF  
COLORADO - AT LARGE

	VOTES	PERCENT
(Vote for One) 1		
Melissa Hart (D) . . . . .	218	27.35
Steve Bosley (R) . . . . .	536	67.25
Jesse B. Wallace (L) . . . . .	43	5.40

## STATE SENATE - DISTRICT 7

	VOTES	PERCENT
(Vote for One) 1		
Steve King (R) . . . . .	607	72.78
Claudette J. Konola (D) . . . . .	205	24.58
Gilbert R. Fuller (L) . . . . .	22	2.64

## STATE REPRESENTATIVE - DISTRICT 54

	VOTES	PERCENT
(Vote for One) 1		
Ray Scott (R) . . . . .	675	100.00

## COUNTY COMMISSIONER

	VOTES	PERCENT
(Vote for One) 1		
Steven Acquafresca (R) . . . . .	641	84.01
Stephen Saint (L) . . . . .	122	15.99

## COUNTY CLERK AND RECORDER

	VOTES	PERCENT
(Vote for One) 1		
Sheila Reiner (R) . . . . .	680	100.00

## COUNTY TREASURER

	VOTES	PERCENT
(Vote for One) 1		
Janice Rich (R) . . . . .	690	100.00

## COUNTY ASSESSOR

	VOTES	PERCENT
(Vote for One) 1		
Barbara A. Brewer (R) . . . . .	682	100.00

## COUNTY SHERIFF

	VOTES	PERCENT
(Vote for One) 1		
Stan Hilkey (R) . . . . .	705	100.00

## COUNTY SURVEYOR

	VOTES	PERCENT
(Vote for One) 1		
Patrick R. Green (D) . . . . .	527	100.00

## COUNTY CORONER

	VOTES	PERCENT
(Vote for One) 1		
Dean Havlik (D) . . . . .	548	100.00

## PRECINCT REPORT

2010 GENERAL ELECTION  
MESA COUNTY, COLORADO  
NOVEMBER 2, 2010

## OFFICIAL RESULTS

RUN DATE:11/16/10 12:31 PM

0005 3075439005

VOTES PERCENT

VOTES PERCENT

Supreme Court Justice - Bender

(Vote for One) 1

YES . . . . .	407	56.76
NO. . . . .	310	43.24

Mesa County Judge - Raaum

(Vote for One) 1

YES . . . . .	475	67.47
NO. . . . .	229	32.53

Supreme Court Justice - Martinez

(Vote for One) 1

YES . . . . .	388	54.27
NO. . . . .	327	45.73

Amendment P (CONSTITUTIONAL)

(Vote for One) 1

YES . . . . .	231	29.65
NO. . . . .	548	70.35

Supreme Court Justice - Rice

(Vote for One) 1

YES . . . . .	418	58.54
NO. . . . .	296	41.46

Amendment Q (CONSTITUTIONAL)

(Vote for One) 1

YES . . . . .	385	49.30
NO. . . . .	396	50.70

Appeals Judge - Dailey

(Vote for One) 1

YES . . . . .	439	63.44
NO. . . . .	253	36.56

Amendment R (CONSTITUTIONAL)

(Vote for One) 1

YES . . . . .	275	35.71
NO. . . . .	495	64.29

Appeals Judge - Gabriel

(Vote for One) 1

YES . . . . .	442	64.24
NO. . . . .	246	35.76

Amendment 60 (CONSTITUTIONAL)

(Vote for One) 1

YES . . . . .	290	35.54
NO. . . . .	526	64.46

Appeals Judge - Lichtenstein

(Vote for One) 1

YES . . . . .	428	61.58
NO. . . . .	267	38.42

Amendment 61 (CONSTITUTIONAL)

(Vote for One) 1

YES . . . . .	325	38.69
NO. . . . .	515	61.31

Appeals Judge - Richman

(Vote for One) 1

YES . . . . .	419	60.99
NO. . . . .	268	39.01

Amendment 62 (CONSTITUTIONAL)

(Vote for One) 1

YES . . . . .	311	38.07
NO. . . . .	506	61.93

21st District Judge - Gurley

(Vote for One) 1

YES . . . . .	467	66.62
NO. . . . .	234	33.38

Amendment 63 (CONSTITUTIONAL)

(Vote for One) 1

YES . . . . .	474	57.88
NO. . . . .	345	42.12

21st District Judge - Robison

(Vote for One) 1

YES . . . . .	444	63.43
NO. . . . .	256	36.57

Proposition 101 (STATUTORY)

(Vote for One) 1

YES . . . . .	355	42.51
NO. . . . .	480	57.49

PRECINCT REPORT

2010 GENERAL ELECTION  
MESA COUNTY, COLORADO  
NOVEMBER 2, 2010

OFFICIAL RESULTS

RUN DATE:11/16/10 12:31 PM

0005 3075439005

VOTES PERCENT

Proposition 102 (STATUTORY)

(Vote for One) 1

YES . . . . .	346	42.98
NO. . . . .	459	57.02

Referred Measure 1A

(Vote for One) 1

YES . . . . .	456	55.27
NO. . . . .	369	44.73

## PRECINCT REPORT

2010 GENERAL ELECTION  
MESA COUNTY, COLORADO  
NOVEMBER 2, 2010

## OFFICIAL RESULTS

RUN DATE:11/16/10 12:31 PM

0006 3075439006

	VOTES	PERCENT
REGISTERED VOTERS - TOTAL . . . . .	1370	
BALLOTS CAST - TOTAL . . . . .	1031	
VOTER TURNOUT - TOTAL . . . . .		75.26

## UNITED STATES SENATOR

	VOTES	PERCENT
(Vote for One) 1		
Ken Buck (R) . . . . .	664	65.61
Michael F. Bennet (D) . . . . .	281	27.77
Bob Kinsey (G) . . . . .	24	2.37
Maclyn "Mac" Stringer (L) . . . . .	16	1.58
Charley Miller (U) . . . . .	6	.59
J. Moromisato (U) . . . . .	10	.99
Jason Napolitano (IR) . . . . .	11	1.09
WRITE-IN. . . . .	0	

## REPRESENTATIVE TO THE 112TH

## UNITED STATES CONGRESS - DIST 3

	VOTES	PERCENT
(Vote for One) 1		
John Salazar (D) . . . . .	275	27.17
Scott R. Tipton (R) . . . . .	658	65.02
Gregory Gilman (L) . . . . .	28	2.77
Jake Segrest (U) . . . . .	50	4.94
WRITE-IN. . . . .	1	.10

## GOVERNOR / LIEUTENANT GOVERNOR

	VOTES	PERCENT
(Vote for One) 1		
John Hickenlooper / Joseph Garcia (D) . . . . .	317	31.32
Dan Maes / Tambor Williams (R) . . . . .	210	20.75
Jaimes Brown / Ken Wyble (L) . . . . .	6	.59
Tom Tancredo / Pat Miller (AC) . . . . .	461	45.55
Jason R. Clark / Victoria A. Adams (U) . . . . .	15	1.48
Paul Noel Fiorino /Heather A. McKibben (U) . . . . .	3	.30
WRITE-IN. . . . .	0	

## SECRETARY OF STATE

	VOTES	PERCENT
(Vote for One) 1		
Scott Gessler (R) . . . . .	567	56.53
Bernie Buescher (D) . . . . .	385	38.38
Amanda Campbell (AC) . . . . .	51	5.08

## STATE TREASURER

	VOTES	PERCENT
(Vote for One) 1		
Walker Stapleton (R) . . . . .	695	72.70
Cary Kennedy (D) . . . . .	261	27.30

## ATTORNEY GENERAL

	VOTES	PERCENT
(Vote for One) 1		
Stan Garnett (D) . . . . .	250	25.54
John Suthers (R) . . . . .	729	74.46

REGENT OF THE UNIVERSITY OF  
COLORADO - AT LARGE

	VOTES	PERCENT
(Vote for One) 1		
Melissa Hart (D) . . . . .	246	25.73
Steve Bosley (R) . . . . .	636	66.53
Jesse B. Wallace (L) . . . . .	74	7.74

## STATE SENATE - DISTRICT 7

	VOTES	PERCENT
(Vote for One) 1		
Steve King (R) . . . . .	710	71.07
Claudette J. Konola (D) . . . . .	241	24.12
Gilbert R. Fuller (L) . . . . .	48	4.80

## STATE REPRESENTATIVE - DISTRICT 54

	VOTES	PERCENT
(Vote for One) 1		
Ray Scott (R) . . . . .	801	100.00

## COUNTY COMMISSIONER

	VOTES	PERCENT
(Vote for One) 1		
Steven Acquafresca (R) . . . . .	719	78.92
Stephen Saint (L) . . . . .	192	21.08

## COUNTY CLERK AND RECORDER

	VOTES	PERCENT
(Vote for One) 1		
Sheila Reiner (R) . . . . .	803	100.00

## COUNTY TREASURER

	VOTES	PERCENT
(Vote for One) 1		
Janice Rich (R) . . . . .	812	100.00

## COUNTY ASSESSOR

	VOTES	PERCENT
(Vote for One) 1		
Barbara A. Brewer (R) . . . . .	799	100.00

## COUNTY SHERIFF

	VOTES	PERCENT
(Vote for One) 1		
Stan Hilkey (R) . . . . .	829	100.00

## COUNTY SURVEYOR

	VOTES	PERCENT
(Vote for One) 1		
Patrick R. Green (D) . . . . .	607	100.00

## COUNTY CORONER

	VOTES	PERCENT
(Vote for One) 1		
Dean Havlik (D) . . . . .	626	100.00

## PRECINCT REPORT

2010 GENERAL ELECTION  
MESA COUNTY, COLORADO  
NOVEMBER 2, 2010

## OFFICIAL RESULTS

RUN DATE:11/16/10 12:31 PM

0006 3075439006

VOTES PERCENT

VOTES PERCENT

Supreme Court Justice - Bender  
(Vote for One) 1

YES . . . . .	494	57.51
NO. . . . .	365	42.49

Supreme Court Justice - Martinez  
(Vote for One) 1

YES . . . . .	478	55.65
NO. . . . .	381	44.35

Supreme Court Justice - Rice  
(Vote for One) 1

YES . . . . .	497	58.20
NO. . . . .	357	41.80

Appeals Judge - Dailey  
(Vote for One) 1

YES . . . . .	543	64.03
NO. . . . .	305	35.97

Appeals Judge - Gabriel  
(Vote for One) 1

YES . . . . .	515	61.97
NO. . . . .	316	38.03

Appeals Judge - Lichtenstein  
(Vote for One) 1

YES . . . . .	512	61.32
NO. . . . .	323	38.68

Appeals Judge - Richman  
(Vote for One) 1

YES . . . . .	500	60.24
NO. . . . .	330	39.76

21st District Judge - Gurley  
(Vote for One) 1

YES . . . . .	546	65.08
NO. . . . .	293	34.92

21st District Judge - Robison  
(Vote for One) 1

YES . . . . .	542	63.99
NO. . . . .	305	36.01

Mesa County Judge - Raam  
(Vote for One) 1

YES . . . . .	572	67.37
NO. . . . .	277	32.63

Amendment P (CONSTITUTIONAL)  
(Vote for One) 1

YES . . . . .	277	29.22
NO. . . . .	671	70.78

Amendment Q (CONSTITUTIONAL)  
(Vote for One) 1

YES . . . . .	460	48.52
NO. . . . .	488	51.48

Amendment R (CONSTITUTIONAL)  
(Vote for One) 1

YES . . . . .	338	36.42
NO. . . . .	590	63.58

Amendment 60 (CONSTITUTIONAL)  
(Vote for One) 1

YES . . . . .	323	32.33
NO. . . . .	676	67.67

Amendment 61 (CONSTITUTIONAL)  
(Vote for One) 1

YES . . . . .	364	35.69
NO. . . . .	656	64.31

Amendment 62 (CONSTITUTIONAL)  
(Vote for One) 1

YES . . . . .	398	39.92
NO. . . . .	599	60.08

Amendment 63 (CONSTITUTIONAL)  
(Vote for One) 1

YES . . . . .	588	59.57
NO. . . . .	399	40.43

Proposition 101 (STATUTORY)  
(Vote for One) 1

YES . . . . .	414	41.07
NO. . . . .	594	58.93



PRECINCT REPORT

2010 GENERAL ELECTION  
MESA COUNTY, COLORADO  
NOVEMBER 2, 2010

OFFICIAL RESULTS

RUN DATE:11/16/10 12:31 PM

0006 3075439006

VOTES PERCENT

Proposition 102 (STATUTORY)  
(Vote for One) 1

YES . . . . .	388	39.55
NO. . . . .	593	60.45

Referred Measure 1A  
(Vote for One) 1

YES . . . . .	561	55.77
NO. . . . .	445	44.23

## PRECINCT REPORT

2010 GENERAL ELECTION  
MESA COUNTY, COLORADO  
NOVEMBER 2, 2010

## OFFICIAL RESULTS

RUN DATE:11/16/10 12:31 PM

0007 3075439007

	VOTES	PERCENT
REGISTERED VOTERS - TOTAL . . . . .	1216	
BALLOTS CAST - TOTAL . . . . .	914	
VOTER TURNOUT - TOTAL . . . . .		75.16

## UNITED STATES SENATOR

	VOTES	PERCENT
(Vote for One) 1		
Ken Buck (R) . . . . .	546	61.56
Michael F. Bennet (D) . . . . .	258	29.09
Bob Kinsey (G) . . . . .	31	3.49
Maclyn "Mac" Stringer (L) . . . . .	15	1.69
Charley Miller (U) . . . . .	15	1.69
J. Moromisato (U) . . . . .	4	.45
Jason Napolitano (IR) . . . . .	18	2.03
WRITE-IN. . . . .	0	

REPRESENTATIVE TO THE 112TH  
UNITED STATES CONGRESS - DIST 3

	VOTES	PERCENT
(Vote for One) 1		
John Salazar (D) . . . . .	257	28.75
Scott R. Tipton (R) . . . . .	556	62.19
Gregory Gilman (L) . . . . .	34	3.80
Jake Segrest (U) . . . . .	47	5.26
WRITE-IN. . . . .	0	

## GOVERNOR / LIEUTENANT GOVERNOR

	VOTES	PERCENT
(Vote for One) 1		
John Hickenlooper / Joseph Garcia (D) . . . . .	283	31.69
Dan Maes / Tambor Williams (R) . . . . .	188	21.05
Jaimes Brown / Ken Wyble (L) . . . . .	12	1.34
Tom Tancredo / Pat Miller (AC) . . . . .	391	43.78
Jason R. Clark / Victoria A. Adams (U) . . . . .	11	1.23
Paul Noel Fiorino /Heather A. McKibben (U) . . . . .	7	.78
WRITE-IN. . . . .	1	.11

## SECRETARY OF STATE

	VOTES	PERCENT
(Vote for One) 1		
Scott Gessler (R) . . . . .	484	53.84
Bernie Buescher (D) . . . . .	352	39.15
Amanda Campbell (AC) . . . . .	63	7.01

## STATE TREASURER

	VOTES	PERCENT
(Vote for One) 1		
Walker Stapleton (R) . . . . .	589	69.38
Cary Kennedy (D) . . . . .	260	30.62

## ATTORNEY GENERAL

	VOTES	PERCENT
(Vote for One) 1		
Stan Garnett (D) . . . . .	256	29.36
John Suthers (R) . . . . .	616	70.64

REGENT OF THE UNIVERSITY OF  
COLORADO - AT LARGE

	VOTES	PERCENT
(Vote for One) 1		
Melissa Hart (D) . . . . .	246	28.67
Steve Bosley (R) . . . . .	552	64.34
Jesse B. Wallace (L) . . . . .	60	6.99

## STATE SENATE - DISTRICT 7

	VOTES	PERCENT
(Vote for One) 1		
Steve King (R) . . . . .	610	67.93
Claudette J. Konola (D) . . . . .	252	28.06
Gilbert R. Fuller (L) . . . . .	36	4.01

## STATE REPRESENTATIVE - DISTRICT 54

	VOTES	PERCENT
(Vote for One) 1		
Ray Scott (R) . . . . .	696	100.00

## COUNTY COMMISSIONER

	VOTES	PERCENT
(Vote for One) 1		
Steven Acquafresca (R) . . . . .	647	79.98
Stephen Saint (L) . . . . .	162	20.02

## COUNTY CLERK AND RECORDER

	VOTES	PERCENT
(Vote for One) 1		
Sheila Reiner (R) . . . . .	702	100.00

## COUNTY TREASURER

	VOTES	PERCENT
(Vote for One) 1		
Janice Rich (R) . . . . .	709	100.00

## COUNTY ASSESSOR

	VOTES	PERCENT
(Vote for One) 1		
Barbara A. Brewer (R) . . . . .	681	100.00

## COUNTY SHERIFF

	VOTES	PERCENT
(Vote for One) 1		
Stan Hilkey (R) . . . . .	715	100.00

## COUNTY SURVEYOR

	VOTES	PERCENT
(Vote for One) 1		
Patrick R. Green (D) . . . . .	556	100.00

## COUNTY CORONER

	VOTES	PERCENT
(Vote for One) 1		
Dean Havlik (D) . . . . .	563	100.00

## PRECINCT REPORT

2010 GENERAL ELECTION  
MESA COUNTY, COLORADO  
NOVEMBER 2, 2010

## OFFICIAL RESULTS

RUN DATE:11/16/10 12:31 PM

0007 3075439007

VOTES PERCENT

Supreme Court Justice - Bender  
(Vote for One) 1

YES	412	53.44
NO.	359	46.56

Supreme Court Justice - Martinez  
(Vote for One) 1

YES	397	51.96
NO.	367	48.04

Supreme Court Justice - Rice  
(Vote for One) 1

YES	413	53.92
NO.	353	46.08

Appeals Judge - Dailey  
(Vote for One) 1

YES	464	62.37
NO.	280	37.63

Appeals Judge - Gabriel  
(Vote for One) 1

YES	449	60.19
NO.	297	39.81

Appeals Judge - Lichtenstein  
(Vote for One) 1

YES	461	61.96
NO.	283	38.04

Appeals Judge - Richman  
(Vote for One) 1

YES	424	57.14
NO.	318	42.86

21st District Judge - Gurley  
(Vote for One) 1

YES	492	65.95
NO.	254	34.05

21st District Judge - Robison  
(Vote for One) 1

YES	480	63.49
NO.	276	36.51

VOTES PERCENT

Mesa County Judge - Raaum  
(Vote for One) 1

YES	504	66.3
NO.	256	33.6

Amendment P (CONSTITUTIONAL)  
(Vote for One) 1

YES	253	30.41
NO.	579	69.59

Amendment Q (CONSTITUTIONAL)  
(Vote for One) 1

YES	438	52.14
NO.	402	47.86

Amendment R (CONSTITUTIONAL)  
(Vote for One) 1

YES	297	36.76
NO.	511	63.24

Amendment 60 (CONSTITUTIONAL)  
(Vote for One) 1

YES	309	35.68
NO.	557	64.32

Amendment 61 (CONSTITUTIONAL)  
(Vote for One) 1

YES	363	40.47
NO.	534	59.53

Amendment 62 (CONSTITUTIONAL)  
(Vote for One) 1

YES	329	37.60
NO.	546	62.40

Amendment 63 (CONSTITUTIONAL)  
(Vote for One) 1

YES	523	59.57
NO.	355	40.43

Proposition 101 (STATUTORY)  
(Vote for One) 1

YES	400	44.89
NO.	491	55.11

PRECINCT REPORT

2010 GENERAL ELECTION  
MESA COUNTY, COLORADO  
NOVEMBER 2, 2010

OFFICIAL RESULTS

RUN DATE:11/16/10 12:31 PM

0007 3075439007

VOTES PERCENT

Proposition 102 (STATUTORY)

(Vote for One) 1

YES . . . . .	403	46.32
NO. . . . .	467	53.68

Referred Measure 1A

(Vote for One) 1

YES . . . . .	448	50.17
NO. . . . .	445	49.83

## PRECINCT REPORT

2010 GENERAL ELECTION  
MESA COUNTY, COLORADO  
NOVEMBER 2, 2010

## OFFICIAL RESULTS

RUN DATE:11/16/10 12:31 PM

0008 3075439008

	VOTES	PERCENT
REGISTERED VOTERS - TOTAL . . . . .	1034	
BALLOTS CAST - TOTAL . . . . .	905	
VOTER TURNOUT - TOTAL . . . . .		87.52

## UNITED STATES SENATOR

	VOTES	PERCENT
(Vote for One) 1		
Ken Buck (R) . . . . .	588	65.63
Michael F. Bennet (D) . . . . .	283	31.58
Bob Kinsey (G) . . . . .	10	1.12
Maclyn "Mac" Stringer (L) . . . . .	8	.89
Charley Miller (U) . . . . .	4	.45
J. Moromisato (U) . . . . .	0	
Jason Napolitano (IR) . . . . .	3	.33
WRITE-IN . . . . .	0	

REPRESENTATIVE TO THE 112TH  
UNITED STATES CONGRESS - DIST 3

	VOTES	PERCENT
(Vote for One) 1		
John Salazar (D) . . . . .	272	30.32
Scott R. Tipton (R) . . . . .	605	67.45
Gregory Gilman (L) . . . . .	13	1.45
Jake Segrest (U) . . . . .	7	.78
WRITE-IN . . . . .	0	

## GOVERNOR / LIEUTENANT GOVERNOR

	VOTES	PERCENT
(Vote for One) 1		
John Hickenlooper / Joseph Garcia (D) . . . . .	331	37.11
Dan Maes / Tambor Williams (R) . . . . .	106	11.88
Jaimes Brown / Ken Wyble (L) . . . . .	8	.90
Tom Tancredo / Pat Miller (AC) . . . . .	443	49.66
Jason R. Clark / Victoria A. Adams (U) . . . . .	4	.45
Paul Noel Fiorino /Heather A. McKibben (U) . . . . .	0	
WRITE-IN . . . . .	0	

## SECRETARY OF STATE

	VOTES	PERCENT
(Vote for One) 1		
Scott Gessler (R) . . . . .	501	56.04
Bernie Buescher (D) . . . . .	366	40.94
Amanda Campbell (AC) . . . . .	27	3.02

## STATE TREASURER

	VOTES	PERCENT
(Vote for One) 1		
Walker Stapleton (R) . . . . .	583	69.32
Cary Kennedy (D) . . . . .	258	30.68

## ATTORNEY GENERAL

	VOTES	PERCENT
(Vote for One) 1		
Stan Garnett (D) . . . . .	227	26.33
John Suthers (R) . . . . .	635	73.67

REGENT OF THE UNIVERSITY OF  
COLORADO - AT LARGE

	VOTES	PERCENT
(Vote for One) 1		
Melissa Hart (D) . . . . .	216	25.90
Steve Bosley (R) . . . . .	564	67.63
Jesse B. Wallace (L) . . . . .	54	6.47

## STATE SENATE - DISTRICT 7

	VOTES	PERCENT
(Vote for One) 1		
Steve King (R) . . . . .	624	69.80
Claudette J. Konola (D) . . . . .	252	28.19
Gilbert R. Fuller (L) . . . . .	18	2.01

## STATE REPRESENTATIVE - DISTRICT 54

	VOTES	PERCENT
(Vote for One) 1		
Ray Scott (R) . . . . .	674	100.00

## COUNTY COMMISSIONER

	VOTES	PERCENT
(Vote for One) 1		
Steven Acquafresca (R) . . . . .	669	84.36
Stephen Saint (L) . . . . .	124	15.64

## COUNTY CLERK AND RECORDER

	VOTES	PERCENT
(Vote for One) 1		
Sheila Reiner (R) . . . . .	668	100.00

## COUNTY TREASURER

	VOTES	PERCENT
(Vote for One) 1		
Janice Rich (R) . . . . .	685	100.00

## COUNTY ASSESSOR

	VOTES	PERCENT
(Vote for One) 1		
Barbara A. Brewer (R) . . . . .	659	100.00

## COUNTY SHERIFF

	VOTES	PERCENT
(Vote for One) 1		
Stan Hilkey (R) . . . . .	706	100.00

## COUNTY SURVEYOR

	VOTES	PERCENT
(Vote for One) 1		
Patrick R. Green (D) . . . . .	524	100.00

## COUNTY CORONER

	VOTES	PERCENT
(Vote for One) 1		
Dean Havlik (D) . . . . .	562	100.00

## PRECINCT REPORT

2010 GENERAL ELECTION  
MESA COUNTY, COLORADO  
NOVEMBER 2, 2010

## OFFICIAL RESULTS

RUN DATE:11/16/10 12:31 PM

0008 3075439008

	VOTES	PERCENT		VOTES	PERCENT
Supreme Court Justice - Bender (Vote for One) 1			Mesa County Judge - Raam (Vote for One) 1		
YES . . . . .	383	51.27	YES . . . . .	510	68.73
NO. . . . .	364	48.73	NO. . . . .	232	31.27
Supreme Court Justice - Martinez (Vote for One) 1			Amendment P (CONSTITUTIONAL) (Vote for One) 1		
YES . . . . .	365	48.93	YES . . . . .	268	32.60
NO. . . . .	381	51.07	NO. . . . .	554	67.40
Supreme Court Justice - Rice (Vote for One) 1			Amendment Q (CONSTITUTIONAL) (Vote for One) 1		
YES . . . . .	393	52.96	YES . . . . .	385	46.33
NO. . . . .	349	47.04	NO. . . . .	446	53.67
Appeals Judge - Dailey (Vote for One) 1			Amendment R (CONSTITUTIONAL) (Vote for One) 1		
YES . . . . .	463	65.03	YES . . . . .	301	37.34
NO. . . . .	249	34.97	NO. . . . .	505	62.66
Appeals Judge - Gabriel (Vote for One) 1			Amendment 60 (CONSTITUTIONAL) (Vote for One) 1		
YES . . . . .	434	62.09	YES . . . . .	292	33.49
NO. . . . .	265	37.91	NO. . . . .	580	66.51
Appeals Judge - Lichtenstein (Vote for One) 1			Amendment 61 (CONSTITUTIONAL) (Vote for One) 1		
YES . . . . .	444	62.80	YES . . . . .	299	33.52
NO. . . . .	263	37.20	NO. . . . .	593	66.48
Appeals Judge - Richman (Vote for One) 1			Amendment 62 (CONSTITUTIONAL) (Vote for One) 1		
YES . . . . .	407	58.48	YES . . . . .	313	35.61
NO. . . . .	289	41.52	NO. . . . .	566	64.39
21st District Judge - Gurley (Vote for One) 1			Amendment 63 (CONSTITUTIONAL) (Vote for One) 1		
YES . . . . .	502	68.49	YES . . . . .	480	54.86
NO. . . . .	231	31.51	NO. . . . .	395	45.14
21st District Judge - Robison (Vote for One) 1			Proposition 101 (STATUTORY) (Vote for One) 1		
YES . . . . .	451	61.70	YES . . . . .	364	40.85
NO. . . . .	280	38.30	NO. . . . .	527	59.15

PRECINCT REPORT

2010 GENERAL ELECTION  
MESA COUNTY, COLORADO  
NOVEMBER 2, 2010

OFFICIAL RESULTS

RUN DATE:11/16/10 12:31 PM

0008 3075439008

VOTES PERCENT

Proposition 102 (STATUTORY)

(Vote for One) 1

YES . . . . .	342	40.76
NO. . . . .	497	59.24

Referred Measure 1A

(Vote for One) 1

YES . . . . .	509	57.45
NO. . . . .	377	42.55

## PRECINCT REPORT

2010 GENERAL ELECTION  
MESA COUNTY, COLORADO  
NOVEMBER 2, 2010

## OFFICIAL RESULTS

RUN DATE:11/16/10 12:31 PM

0009 3075439009

	VOTES	PERCENT
REGISTERED VOTERS - TOTAL . . . . .	1184	
BALLOTS CAST - TOTAL. . . . .	986	
VOTER TURNOUT - TOTAL . . . . .		83.28

## UNITED STATES SENATOR

	VOTES	PERCENT
(Vote for One) 1		
Ken Buck (R) . . . . .	665	68.35
Michael F. Bennet (D) . . . . .	266	27.34
Bob Kinsey (G). . . . .	18	1.85
Maclyn "Mac" Stringer (L) . . . . .	13	1.34
Charley Miller (U) . . . . .	4	.41
J. Moromisato (U). . . . .	2	.21
Jason Napolitano (IR) . . . . .	5	.51
WRITE-IN. . . . .	0	

## REPRESENTATIVE TO THE 112TH

## UNITED STATES CONGRESS - DIST 3

	VOTES	PERCENT
(Vote for One) 1		
John Salazar (D) . . . . .	257	26.58
Scott R. Tipton (R) . . . . .	677	70.01
Gregory Gilman (L) . . . . .	18	1.86
Jake Segrest (U) . . . . .	14	1.45
WRITE-IN. . . . .	1	.10

## GOVERNOR / LIEUTENANT GOVERNOR

	VOTES	PERCENT
(Vote for One) 1		
John Hickenlooper / Joseph Garcia (D) . .	316	32.75
Dan Maes / Tambor Williams (R) . . . .	148	15.34
Jaimes Brown / Ken Wyble (L) . . . . .	9	.93
Tom Tancredo / Pat Miller (AC) . . . . .	484	50.16
Jason R. Clark / Victoria A. Adams (U)	5	.52
Paul Noel Fiorino /Heather A. McKibben (U)	3	.31
WRITE-IN. . . . .	0	

## SECRETARY OF STATE

	VOTES	PERCENT
(Vote for One) 1		
Scott Gessler (R). . . . .	546	56.52
Bernie Buescher (D) . . . . .	382	39.54
Amanda Campbell (AC). . . . .	38	3.93

## STATE TREASURER

	VOTES	PERCENT
(Vote for One) 1		
Walker Stapleton (R). . . . .	672	73.12
Cary Kennedy (D) . . . . .	247	26.88

## ATTORNEY GENERAL

	VOTES	PERCENT
(Vote for One) 1		
Stan Garnett (D) . . . . .	222	23.79
John Suthers (R) . . . . .	711	76.21

REGENT OF THE UNIVERSITY OF  
COLORADO - AT LARGE

	VOTES	PERCENT
(Vote for One) 1		
Melissa Hart (D) . . . . .	219	23.88
Steve Bosley (R) . . . . .	642	70.01
Jesse B. Wallace (L). . . . .	56	6.11

## STATE SENATE - DISTRICT 7

	VOTES	PERCENT
(Vote for One) 1		
Steve King (R). . . . .	687	71.04
Claudette J. Konola (D). . . . .	247	25.54
Gilbert R. Fuller (L) . . . . .	33	3.41

## STATE REPRESENTATIVE - DISTRICT 54

	VOTES	PERCENT
(Vote for One) 1		
Ray Scott (R) . . . . .	740	100.00

## COUNTY COMMISSIONER

	VOTES	PERCENT
(Vote for One) 1		
Steven Acquafresca (R) . . . . .	706	80.32
Stephen Saint (L). . . . .	173	19.68

## COUNTY CLERK AND RECORDER

	VOTES	PERCENT
(Vote for One) 1		
Sheila Reiner (R). . . . .	754	100.00

## COUNTY TREASURER

	VOTES	PERCENT
(Vote for One) 1		
Janice Rich (R) . . . . .	754	100.00

## COUNTY ASSESSOR

	VOTES	PERCENT
(Vote for One) 1		
Barbara A. Brewer (R) . . . . .	732	100.00

## COUNTY SHERIFF

	VOTES	PERCENT
(Vote for One) 1		
Stan Hilkey (R) . . . . .	765	100.00

## COUNTY SURVEYOR

	VOTES	PERCENT
(Vote for One) 1		
Patrick R. Green (D). . . . .	550	100.00

## COUNTY CORONER

	VOTES	PERCENT
(Vote for One) 1		
Dean Havlik (D) . . . . .	568	100.00



## PRECINCT REPORT

2010 GENERAL ELECTION  
MESA COUNTY, COLORADO  
NOVEMBER 2, 2010

## OFFICIAL RESULTS

RUN DATE:11/16/10 12:31 PM

0009 3075439009

	VOTES	PERCENT		VOTES	PERCENT
Supreme Court Justice - Bender (Vote for One) 1			Mesa County Judge - Raam (Vote for One) 1		
YES . . . . .	433	52.23	YES . . . . .	531	65.47
NO. . . . .	396	47.77	NO. . . . .	280	34.53
Supreme Court Justice - Martinez (Vote for One) 1			Amendment P (CONSTITUTIONAL) (Vote for One) 1		
YES . . . . .	410	49.52	YES . . . . .	270	30.00
NO. . . . .	418	50.48	NO. . . . .	630	70.00
Supreme Court Justice - Rice (Vote for One) 1			Amendment Q (CONSTITUTIONAL) (Vote for One) 1		
YES . . . . .	427	51.88	YES . . . . .	438	47.76
NO. . . . .	396	48.12	NO. . . . .	479	52.24
Appeals Judge - Dailey (Vote for One) 1			Amendment R (CONSTITUTIONAL) (Vote for One) 1		
YES . . . . .	492	61.12	YES . . . . .	305	34.42
NO. . . . .	313	38.88	NO. . . . .	581	65.58
Appeals Judge - Gabriel (Vote for One) 1			Amendment 60 (CONSTITUTIONAL) (Vote for One) 1		
YES . . . . .	475	60.05	YES . . . . .	301	31.45
NO. . . . .	316	39.95	NO. . . . .	656	68.55
Appeals Judge - Lichtenstein (Vote for One) 1			Amendment 61 (CONSTITUTIONAL) (Vote for One) 1		
YES . . . . .	467	58.59	YES . . . . .	341	34.97
NO. . . . .	330	41.41	NO. . . . .	634	65.03
Appeals Judge - Richman (Vote for One) 1			Amendment 62 (CONSTITUTIONAL) (Vote for One) 1		
YES . . . . .	450	57.03	YES . . . . .	347	36.30
NO. . . . .	339	42.97	NO. . . . .	609	63.70
21st District Judge - Gurley (Vote for One) 1			Amendment 63 (CONSTITUTIONAL) (Vote for One) 1		
YES . . . . .	528	65.10	YES . . . . .	579	60.76
NO. . . . .	283	34.90	NO. . . . .	374	39.24
21st District Judge - Robison (Vote for One) 1			Proposition 101 (STATUTORY) (Vote for One) 1		
YES . . . . .	497	61.28	YES . . . . .	396	40.53
NO. . . . .	314	38.72	NO. . . . .	581	59.47

PRECINCT REPORT

2010 GENERAL ELECTION  
MESA COUNTY, COLORADO  
NOVEMBER 2, 2010

OFFICIAL RESULTS

RUN DATE:11/16/10 12:31 PM

0009 3075439009

VOTES PERCENT

Proposition 102 (STATUTORY)

(Vote for One) 1

YES . . . . .	385	41.40
NO. . . . .	545	58.60

Referred Measure 1A

(Vote for One) 1

YES . . . . .	556	57.62
NO. . . . .	409	42.38

## PRECINCT REPORT

2010 GENERAL ELECTION  
MESA COUNTY, COLORADO  
NOVEMBER 2, 2010

## OFFICIAL RESULTS

RUN DATE:11/16/10 12:31 PM

0010 3075439010

	VOTES	PERCENT
REGISTERED VOTERS - TOTAL . . . . .	1000	
BALLOTS CAST - TOTAL . . . . .	851	
VOTER TURNOUT - TOTAL . . . . .		85.10

## UNITED STATES SENATOR

(Vote for One) 1

Ken Buck (R) . . . . .	522	62.67
Michael F. Bennet (D) . . . . .	275	33.01
Bob Kinsey (G) . . . . .	10	1.20
Maclyn "Mac" Stringer (L) . . . . .	8	.96
Charley Miller (U) . . . . .	8	.96
J. Moromisato (U) . . . . .	4	.48
Jason Napolitano (IR) . . . . .	6	.72
WRITE-IN. . . . .	0	

## REPRESENTATIVE TO THE 112TH

## UNITED STATES CONGRESS - DIST 3

(Vote for One) 1

John Salazar (D) . . . . .	271	32.65
Scott R. Tipton (R) . . . . .	520	62.65
Gregory Gilman (L) . . . . .	21	2.53
Jake Segrest (U) . . . . .	17	2.05
WRITE-IN. . . . .	1	.12

## GOVERNOR / LIEUTENANT GOVERNOR

(Vote for One) 1

John Hickenlooper / Joseph Garcia (D) . . . . .	336	39.90
Dan Maes / Tambor Williams (R) . . . . .	108	12.83
Jaimes Brown / Ken Wyble (L) . . . . .	10	1.19
Tom Tancredo / Pat Miller (AC) . . . . .	375	44.54
Jason R. Clark / Victoria A. Adams (U) . . . . .	5	.59
Paul Noel Fiorino /Heather A. McKibben (U) . . . . .	2	.24
WRITE-IN. . . . .	6	.71

## SECRETARY OF STATE

(Vote for One) 1

Scott Gessler (R) . . . . .	406	48.68
Bernie Buescher (D) . . . . .	394	47.24
Amanda Campbell (AC) . . . . .	34	4.08

## STATE TREASURER

(Vote for One) 1

Walker Stapleton (R) . . . . .	534	67.94
Cary Kennedy (D) . . . . .	252	32.06

## ATTORNEY GENERAL

(Vote for One) 1

Stan Garnett (D) . . . . .	230	28.47
John Suthers (R) . . . . .	578	71.53

REGENT OF THE UNIVERSITY OF  
COLORADO - AT LARGE

(Vote for One) 1

Melissa Hart (D) . . . . .	233	29.20
Steve Bosley (R) . . . . .	520	65.16
Jesse B. Wallace (L) . . . . .	45	5.64

## STATE SENATE - DISTRICT 7

(Vote for One) 1

Steve King (R) . . . . .	550	65.48
Claudette J. Konola (D) . . . . .	267	31.79
Gilbert R. Fuller (L) . . . . .	23	2.74

## STATE REPRESENTATIVE - DISTRICT 54

(Vote for One) 1

Ray Scott (R) . . . . .	623	100.00
-------------------------	-----	--------

## COUNTY COMMISSIONER

(Vote for One) 1

Steven Acquafresca (R) . . . . .	628	84.18
Stephen Saint (L) . . . . .	118	15.82

## COUNTY CLERK AND RECORDER

(Vote for One) 1

Sheila Reiner (R) . . . . .	628	100.00
-----------------------------	-----	--------

## COUNTY TREASURER

(Vote for One) 1

Janice Rich (R) . . . . .	648	100.00
---------------------------	-----	--------

## COUNTY ASSESSOR

(Vote for One) 1

Barbara A. Brewer (R) . . . . .	626	100.00
---------------------------------	-----	--------

## COUNTY SHERIFF

(Vote for One) 1

Stan Hilkey (R) . . . . .	654	100.00
---------------------------	-----	--------

## COUNTY SURVEYOR

(Vote for One) 1

Patrick R. Green (D) . . . . .	537	100.00
--------------------------------	-----	--------

## COUNTY CORONER

(Vote for One) 1

Dean Havlik (D) . . . . .	556	100.00
---------------------------	-----	--------

## PRECINCT REPORT

2010 GENERAL ELECTION  
MESA COUNTY, COLORADO  
NOVEMBER 2, 2010

## OFFICIAL RESULTS

RUN DATE:11/16/10 12:31 PM

0010 3075439010

VOTES PERCENT

VOTES PERCENT

Supreme Court Justice - Bender  
(Vote for One) 1

YES . . . . .	405	55.94
NO. . . . .	319	44.06

Mesa County Judge - Raam  
(Vote for One) 1

YES . . . . .	505	70.63
NO. . . . .	210	29.37

Supreme Court Justice - Martinez  
(Vote for One) 1

YES . . . . .	385	53.40
NO. . . . .	336	46.60

Amendment P (CONSTITUTIONAL)  
(Vote for One) 1

YES . . . . .	231	30.12
NO. . . . .	536	69.88

Supreme Court Justice - Rice  
(Vote for One) 1

YES . . . . .	412	57.30
NO. . . . .	307	42.70

Amendment Q (CONSTITUTIONAL)  
(Vote for One) 1

YES . . . . .	332	43.17
NO. . . . .	437	56.83

Appeals Judge - Dailey  
(Vote for One) 1

YES . . . . .	458	65.71
NO. . . . .	239	34.29

Amendment R (CONSTITUTIONAL)  
(Vote for One) 1

YES . . . . .	252	33.69
NO. . . . .	496	66.31

Appeals Judge - Gabriel  
(Vote for One) 1

YES . . . . .	448	64.83
NO. . . . .	243	35.17

Amendment 60 (CONSTITUTIONAL)  
(Vote for One) 1

YES . . . . .	256	31.22
NO. . . . .	564	68.78

Appeals Judge - Lichtenstein  
(Vote for One) 1

YES . . . . .	445	63.94
NO. . . . .	251	36.06

Amendment 61 (CONSTITUTIONAL)  
(Vote for One) 1

YES . . . . .	286	33.97
NO. . . . .	556	66.03

Appeals Judge - Richman  
(Vote for One) 1

YES . . . . .	435	62.95
NO. . . . .	256	37.05

Amendment 62 (CONSTITUTIONAL)  
(Vote for One) 1

YES . . . . .	289	35.03
NO. . . . .	536	64.97

21st District Judge - Gurley  
(Vote for One) 1

YES . . . . .	482	68.37
NO. . . . .	223	31.63

Amendment 63 (CONSTITUTIONAL)  
(Vote for One) 1

YES . . . . .	453	55.72
NO. . . . .	360	44.28

21st District Judge - Robison  
(Vote for One) 1

YES . . . . .	455	64.72
NO. . . . .	248	35.28

Proposition 101 (STATUTORY)  
(Vote for One) 1

YES . . . . .	319	38.53
NO. . . . .	509	61.47

PRECINCT REPORT

2010 GENERAL ELECTION  
MESA COUNTY, COLORADO  
NOVEMBER 2, 2010

OFFICIAL RESULTS

RUN DATE:11/16/10 12:31 PM

0010 3075439010

VOTES PERCENT

Proposition 102 (STATUTORY)

(Vote for One) 1

YES . . . . .	319	40.18
NO. . . . .	475	59.82

Referred Measure 1A

(Vote for One) 1

YES . . . . .	458	55.58
NO. . . . .	366	44.42

## PRECINCT REPORT

2010 GENERAL ELECTION  
MESA COUNTY, COLORADO  
NOVEMBER 2, 2010

## OFFICIAL RESULTS

RUN DATE:11/16/10 12:31 PM

0011 3075439011

	VOTES	PERCENT
REGISTERED VOTERS - TOTAL . . . . .	877	
BALLOTS CAST - TOTAL . . . . .	724	
VOTER TURNOUT - TOTAL . . . . .		82.55

## UNITED STATES SENATOR

	VOTES	PERCENT
(Vote for One) 1		
Ken Buck (R) . . . . .	461	64.39
Michael F. Bennet (D) . . . . .	219	30.59
Bob Kinsey (G) . . . . .	9	1.26
Maclyn "Mac" Stringer (L) . . . . .	8	1.12
Charley Miller (U) . . . . .	12	1.68
J. Moromisato (U) . . . . .	2	.28
Jason Napolitano (IR) . . . . .	5	.70
WRITE-IN. . . . .	0	

## REPRESENTATIVE TO THE 112TH

## UNITED STATES CONGRESS - DIST 3

	VOTES	PERCENT
(Vote for One) 1		
John Salazar (D) . . . . .	211	29.47
Scott R. Tipton (R) . . . . .	474	66.20
Gregory Gilman (L) . . . . .	12	1.68
Jake Segrest (U) . . . . .	19	2.65
WRITE-IN. . . . .	0	

## GOVERNOR / LIEUTENANT GOVERNOR

	VOTES	PERCENT
(Vote for One) 1		
John Hickenlooper / Joseph Garcia (D) . . . . .	257	36.15
Dan Maes / Tambor Williams (R) . . . . .	91	12.80
Jaimes Brown / Ken Wyble (L) . . . . .	2	.28
Tom Tancredo / Pat Miller (AC) . . . . .	354	49.79
Jason R. Clark / Victoria A. Adams (U) . . . . .	1	.14
Paul Noel Fiorino /Heather A. McKibben (U) . . . . .	3	.42
WRITE-IN. . . . .	3	.42

## SECRETARY OF STATE

	VOTES	PERCENT
(Vote for One) 1		
Scott Gessler (R) . . . . .	370	51.60
Bernie Buescher (D) . . . . .	326	45.47
Amanda Campbell (AC) . . . . .	21	2.93

## STATE TREASURER

	VOTES	PERCENT
(Vote for One) 1		
Walker Stapleton (R) . . . . .	473	69.05
Cary Kennedy (D) . . . . .	212	30.95

## ATTORNEY GENERAL

	VOTES	PERCENT
(Vote for One) 1		
Stan Garnett (D) . . . . .	181	25.97
John Suthers (R) . . . . .	516	74.03

REGENT OF THE UNIVERSITY OF  
COLORADO - AT LARGE

	VOTES	PERCENT
(Vote for One) 1		
Melissa Hart (D) . . . . .	187	27.62
Steve Bosley (R) . . . . .	449	66.32
Jesse B. Wallace (L) . . . . .	41	6.06

## STATE SENATE - DISTRICT 7

	VOTES	PERCENT
(Vote for One) 1		
Steve King (R) . . . . .	490	69.11
Claudette J. Konola (D) . . . . .	202	28.49
Gilbert R. Fuller (L) . . . . .	17	2.40

## STATE REPRESENTATIVE - DISTRICT 54

	VOTES	PERCENT
(Vote for One) 1		
Ray Scott (R) . . . . .	570	100.00

## COUNTY COMMISSIONER

	VOTES	PERCENT
(Vote for One) 1		
Steven Acquafresca (R) . . . . .	550	84.23
Stephen Saint (L) . . . . .	103	15.77

## COUNTY CLERK AND RECORDER

	VOTES	PERCENT
(Vote for One) 1		
Sheila Reiner (R) . . . . .	570	100.00

## COUNTY TREASURER

	VOTES	PERCENT
(Vote for One) 1		
Janice Rich (R) . . . . .	575	100.00

## COUNTY ASSESSOR

	VOTES	PERCENT
(Vote for One) 1		
Barbara A. Brewer (R) . . . . .	560	100.00

## COUNTY SHERIFF

	VOTES	PERCENT
(Vote for One) 1		
Stan Hilkey (R) . . . . .	586	100.00

## COUNTY SURVEYOR

	VOTES	PERCENT
(Vote for One) 1		
Patrick R. Green (D) . . . . .	443	100.00

## COUNTY CORONER

	VOTES	PERCENT
(Vote for One) 1		
Dean Havlik (D) . . . . .	458	100.00

## PRECINCT REPORT

2010 GENERAL ELECTION  
MESA COUNTY, COLORADO  
NOVEMBER 2, 2010

## OFFICIAL RESULTS

RUN DATE:11/16/10 12:31 PM

0011 3075439011

	VOTES	PERCENT		VOTES	PERCENT
Supreme Court Justice - Bender (Vote for One) 1			Mesa County Judge - Raaum (Vote for One) 1		
YES . . . . .	336	54.55	YES . . . . .	441	72.06
NO. . . . .	280	45.45	NO. . . . .	171	27.94
Supreme Court Justice - Martinez (Vote for One) 1			Amendment P (CONSTITUTIONAL) (Vote for One) 1		
YES . . . . .	331	53.65	YES . . . . .	185	27.61
NO. . . . .	286	46.35	NO. . . . .	485	72.39
Supreme Court Justice - Rice (Vote for One) 1			Amendment Q (CONSTITUTIONAL) (Vote for One) 1		
YES . . . . .	343	55.50	YES . . . . .	317	46.62
NO. . . . .	275	44.50	NO. . . . .	363	53.38
Appeals Judge - Dailey (Vote for One) 1			Amendment R (CONSTITUTIONAL) (Vote for One) 1		
YES . . . . .	392	65.55	YES . . . . .	228	34.03
NO. . . . .	206	34.45	NO. . . . .	442	65.97
Appeals Judge - Gabriel (Vote for One) 1			Amendment 60 (CONSTITUTIONAL) (Vote for One) 1		
YES . . . . .	383	64.92	YES . . . . .	209	29.77
NO. . . . .	207	35.08	NO. . . . .	493	70.23
Appeals Judge - Lichtenstein (Vote for One) 1			Amendment 61 (CONSTITUTIONAL) (Vote for One) 1		
YES . . . . .	378	64.29	YES . . . . .	206	28.77
NO. . . . .	210	35.71	NO. . . . .	510	71.23
Appeals Judge - Richman (Vote for One) 1			Amendment 62 (CONSTITUTIONAL) (Vote for One) 1		
YES . . . . .	364	62.01	YES . . . . .	267	38.20
NO. . . . .	223	37.99	NO. . . . .	432	61.80
21st District Judge - Gurley (Vote for One) 1			Amendment 63 (CONSTITUTIONAL) (Vote for One) 1		
YES . . . . .	417	67.92	YES . . . . .	399	56.84
NO. . . . .	197	32.08	NO. . . . .	303	43.16
21st District Judge - Robison (Vote for One) 1			Proposition 101 (STATUTORY) (Vote for One) 1		
YES . . . . .	406	66.56	YES . . . . .	255	35.97
NO. . . . .	204	33.44	NO. . . . .	454	64.03

PRECINCT REPORT

2010 GENERAL ELECTION  
MESA COUNTY, COLORADO  
NOVEMBER 2, 2010

OFFICIAL RESULTS

RUN DATE:11/16/10 12:31 PM

0011 3075439011

VOTES PERCENT

Proposition 102 (STATUTORY)

(Vote for One) 1

YES . . . . .	244	35.57
NO. . . . .	442	64.43

Referred Measure 1A

(Vote for One) 1

YES . . . . .	403	56.76
NO. . . . .	307	43.24



## PRECINCT REPORT

2010 GENERAL ELECTION  
MESA COUNTY, COLORADO  
NOVEMBER 2, 2010

## OFFICIAL RESULTS

RUN DATE:11/16/10 12:31 PM

0012 3075439012

	VOTES	PERCENT
REGISTERED VOTERS - TOTAL . . . . .	818	
BALLOTS CAST - TOTAL . . . . .	603	
VOTER TURNOUT - TOTAL . . . . .		73.72

## UNITED STATES SENATOR

	VOTES	PERCENT
(Vote for One) 1		
Ken Buck (R) . . . . .	279	48.35
Michael F. Bennet (D) . . . . .	248	42.98
Bob Kinsey (G) . . . . .	14	2.43
Maclyn "Mac" Stringer (L) . . . . .	17	2.95
Charley Miller (U) . . . . .	8	1.39
J. Moromisato (U) . . . . .	3	.52
Jason Napolitano (IR) . . . . .	8	1.39
WRITE-IN. . . . .	0	

## REPRESENTATIVE TO THE 112TH

## UNITED STATES CONGRESS - DIST 3

	VOTES	PERCENT
(Vote for One) 1		
John Salazar (D) . . . . .	241	41.20
Scott R. Tipton (R) . . . . .	302	51.62
Gregory Gilman (L) . . . . .	23	3.93
Jake Segrest (U) . . . . .	19	3.25
WRITE-IN. . . . .	0	

## GOVERNOR / LIEUTENANT GOVERNOR

	VOTES	PERCENT
(Vote for One) 1		
John Hickenlooper / Joseph Garcia (D) . .	270	46.23
Dan Maes / Tambor Williams (R) . . . . .	88	15.07
Jaimes Brown / Ken Wyble (L) . . . . .	5	.86
Tom Tancredo / Pat Miller (AC) . . . . .	215	36.82
Jason R. Clark / Victoria A. Adams (U)	5	.86
Paul Noel Fiorino /Heather A. McKibben (U)	1	.17
WRITE-IN. . . . .	0	

## SECRETARY OF STATE

	VOTES	PERCENT
(Vote for One) 1		
Scott Gessler (R) . . . . .	238	40.55
Bernie Buescher (D) . . . . .	308	52.47
Amanda Campbell (AC) . . . . .	41	6.98

## STATE TREASURER

	VOTES	PERCENT
(Vote for One) 1		
Walker Stapleton (R) . . . . .	307	56.23
Cary Kennedy (D) . . . . .	239	43.77

## ATTORNEY GENERAL

	VOTES	PERCENT
(Vote for One) 1		
Stan Garnett (D) . . . . .	222	39.86
John Suthers (R) . . . . .	335	60.14

REGENT OF THE UNIVERSITY OF  
COLORADO - AT LARGE

	VOTES	PERCENT
(Vote for One) 1		
Melissa Hart (D) . . . . .	222	40.22
Steve Bosley (R) . . . . .	287	51.99
Jesse B. Wallace (L) . . . . .	43	7.79

## STATE SENATE - DISTRICT 7

	VOTES	PERCENT
(Vote for One) 1		
Steve King (R) . . . . .	330	56.90
Claudette J. Konola (D) . . . . .	227	39.14
Gilbert R. Fuller (L) . . . . .	23	3.97

## STATE REPRESENTATIVE - DISTRICT 54

	VOTES	PERCENT
(Vote for One) 1		
Ray Scott (R) . . . . .	421	100.00

## COUNTY COMMISSIONER

	VOTES	PERCENT
(Vote for One) 1		
Steven Acquafresca (R) . . . . .	374	74.06
Stephen Saint (L) . . . . .	131	25.94

## COUNTY CLERK AND RECORDER

	VOTES	PERCENT
(Vote for One) 1		
Sheila Reiner (R) . . . . .	429	100.00

## COUNTY TREASURER

	VOTES	PERCENT
(Vote for One) 1		
Janice Rich (R) . . . . .	437	100.00

## COUNTY ASSESSOR

	VOTES	PERCENT
(Vote for One) 1		
Barbara A. Brewer (R) . . . . .	417	100.00

## COUNTY SHERIFF

	VOTES	PERCENT
(Vote for One) 1		
Stan Hilkey (R) . . . . .	442	100.00

## COUNTY SURVEYOR

	VOTES	PERCENT
(Vote for One) 1		
Patrick R. Green (D) . . . . .	414	100.00

## COUNTY CORONER

	VOTES	PERCENT
(Vote for One) 1		
Dean Havlik (D) . . . . .	421	100.00

## PRECINCT REPORT

2010 GENERAL ELECTION  
MESA COUNTY, COLORADO  
NOVEMBER 2, 2010

## OFFICIAL RESULTS

RUN DATE:11/16/10 12:31 PM

0012 3075439012

VOTES PERCENT

VOTES PERCENT

Supreme Court Justice - Bender  
(Vote for One) 1

YES . . . . .	305	61.00
NO. . . . .	195	39.00

Mesa County Judge - Raaum  
(Vote for One) 1

YES . . . . .	363	71.04
NO. . . . .	148	28.96

Supreme Court Justice - Martinez  
(Vote for One) 1

YES . . . . .	316	63.07
NO. . . . .	185	36.93

Amendment P (CONSTITUTIONAL)  
(Vote for One) 1

YES . . . . .	156	28.11
NO. . . . .	399	71.89

Supreme Court Justice - Rice  
(Vote for One) 1

YES . . . . .	320	64.39
NO. . . . .	177	35.61

Amendment Q (CONSTITUTIONAL)  
(Vote for One) 1

YES . . . . .	264	48.44
NO. . . . .	281	51.56

Appeals Judge - Dailey  
(Vote for One) 1

YES . . . . .	342	70.08
NO. . . . .	146	29.92

Amendment R (CONSTITUTIONAL)  
(Vote for One) 1

YES . . . . .	184	34.46
NO. . . . .	350	65.54

Appeals Judge - Gabriel  
(Vote for One) 1

YES . . . . .	335	68.93
NO. . . . .	151	31.07

Amendment 60 (CONSTITUTIONAL)  
(Vote for One) 1

YES . . . . .	182	31.71
NO. . . . .	392	68.29

Appeals Judge - Lichtenstein  
(Vote for One) 1

YES . . . . .	330	67.90
NO. . . . .	156	32.10

Amendment 61 (CONSTITUTIONAL)  
(Vote for One) 1

YES . . . . .	205	34.45
NO. . . . .	390	65.55

Appeals Judge - Richman  
(Vote for One) 1

YES . . . . .	325	66.87
NO. . . . .	161	33.13

Amendment 62 (CONSTITUTIONAL)  
(Vote for One) 1

YES . . . . .	201	34.30
NO. . . . .	385	65.70

21st District Judge - Gurley  
(Vote for One) 1

YES . . . . .	357	71.26
NO. . . . .	144	28.74

Amendment 63 (CONSTITUTIONAL)  
(Vote for One) 1

YES . . . . .	306	52.94
NO. . . . .	272	47.06

21st District Judge - Robison  
(Vote for One) 1

YES . . . . .	332	65.48
NO. . . . .	175	34.52

Proposition 101 (STATUTORY)  
(Vote for One) 1

YES . . . . .	233	39.83
NO. . . . .	352	60.17

RUN DATE:11/16/10 12:31 PM

0012 3075439012

VOTES PERCENT

Proposition 102 (STATUTORY)  
(Vote for One) 1

YES . . . . .	236	41.33
NO. . . . .	335	58.67

Referred Measure 1A  
(Vote for One) 1

YES . . . . .	255	43.37
NO. . . . .	333	56.63

## PRECINCT REPORT

2010 GENERAL ELECTION  
MESA COUNTY, COLORADO  
NOVEMBER 2, 2010

## OFFICIAL RESULTS

RUN DATE:11/16/10 12:31 PM

0013 3075439013

	VOTES	PERCENT
REGISTERED VOTERS - TOTAL . . . . .	885	
BALLOTS CAST - TOTAL . . . . .	625	
VOTER TURNOUT - TOTAL . . . . .		70.62

## UNITED STATES SENATOR

(Vote for One) 1

Ken Buck (R) . . . . .	328	54.21
Michael F. Bennet (D) . . . . .	229	37.85
Bob Kinsey (G) . . . . .	26	4.30
Maclyn "Mac" Stringer (L) . . . . .	10	1.65
Charley Miller (U) . . . . .	4	.66
J. Moromisato (U) . . . . .	4	.66
Jason Napolitano (IR) . . . . .	4	.66
WRITE-IN. . . . .	0	

## REPRESENTATIVE TO THE 112TH

## UNITED STATES CONGRESS - DIST 3

(Vote for One) 1

John Salazar (D) . . . . .	232	38.35
Scott R. Tipton (R) . . . . .	341	56.36
Gregory Gilman (L) . . . . .	12	1.98
Jake Segrest (U) . . . . .	20	3.31
WRITE-IN. . . . .	0	

## GOVERNOR / LIEUTENANT GOVERNOR

(Vote for One) 1

John Hickenlooper / Joseph Garcia (D) . . . . .	254	41.64
Dan Maes / Tambor Williams (R) . . . . .	107	17.54
Jaimes Brown / Ken Wyble (L) . . . . .	5	.82
Tom Tancredo / Pat Miller (AC) . . . . .	230	37.70
Jason R. Clark / Victoria A. Adams (U) . . . . .	12	1.97
Paul Noel Fiorino /Heather A. McKibben (U) . . . . .	2	.33
WRITE-IN. . . . .	0	

## SECRETARY OF STATE

(Vote for One) 1

Scott Gessler (R) . . . . .	278	45.13
Bernie Buescher (D) . . . . .	297	48.21
Amanda Campbell (AC) . . . . .	41	6.66

## STATE TREASURER

(Vote for One) 1

Walker Stapleton (R) . . . . .	332	57.94
Cary Kennedy (D) . . . . .	241	42.06

## ATTORNEY GENERAL

(Vote for One) 1

Stan Garnett (D) . . . . .	208	34.90
John Suthers (R) . . . . .	388	65.10

REGENT OF THE UNIVERSITY OF  
COLORADO - AT LARGE

(Vote for One) 1

Melissa Hart (D) . . . . .	212	36.24
Steve Bosley (R) . . . . .	328	56.07
Jesse B. Wallace (L) . . . . .	45	7.69

## STATE SENATE - DISTRICT 7

(Vote for One) 1

Steve King (R) . . . . .	371	60.82
Claudette J. Konola (D) . . . . .	208	34.10
Gilbert R. Fuller (L) . . . . .	31	5.08

## STATE REPRESENTATIVE - DISTRICT 54

(Vote for One) 1

Ray Scott (R) . . . . .	450	100.00
-------------------------	-----	--------

## COUNTY COMMISSIONER

(Vote for One) 1

Steven Acquafresca (R) . . . . .	435	78.66
Stephen Saint (L) . . . . .	118	21.34

## COUNTY CLERK AND RECORDER

(Vote for One) 1

Sheila Reiner (R) . . . . .	473	100.00
-----------------------------	-----	--------

## COUNTY TREASURER

(Vote for One) 1

Janice Rich (R) . . . . .	481	100.00
---------------------------	-----	--------

## COUNTY ASSESSOR

(Vote for One) 1

Barbara A. Brewer (R) . . . . .	473	100.00
---------------------------------	-----	--------

## COUNTY SHERIFF

(Vote for One) 1

Stan Hilkey (R) . . . . .	485	100.00
---------------------------	-----	--------

## COUNTY SURVEYOR

(Vote for One) 1

Patrick R. Green (D) . . . . .	417	100.00
--------------------------------	-----	--------

## COUNTY CORONER

(Vote for One) 1

Dean Havlik (D) . . . . .	427	100.00
---------------------------	-----	--------

## PRECINCT REPORT

2010 GENERAL ELECTION  
MESA COUNTY, COLORADO  
NOVEMBER 2, 2010

## OFFICIAL RESULTS

RUN DATE:11/16/10 12:31 PM

0013 3075439013

	VOTES	PERCENT		VOTES	PERCENT
Supreme Court Justice - Bender (Vote for One) 1			Mesa County Judge - Raaum (Vote for One) 1		
YES . . . . .	329	63.27	YES . . . . .	393	74.57
NO. . . . .	191	36.73	NO. . . . .	134	25.43
Supreme Court Justice - Martinez (Vote for One) 1			Amendment P (CONSTITUTIONAL) (Vote for One) 1		
YES . . . . .	324	61.71	YES . . . . .	142	25.63
NO. . . . .	201	38.29	NO. . . . .	412	74.37
Supreme Court Justice - Rice (Vote for One) 1			Amendment Q (CONSTITUTIONAL) (Vote for One) 1		
YES . . . . .	338	65.38	YES . . . . .	266	47.67
NO. . . . .	179	34.62	NO. . . . .	292	52.33
Appeals Judge - Dailey (Vote for One) 1			Amendment R (CONSTITUTIONAL) (Vote for One) 1		
YES . . . . .	346	68.24	YES . . . . .	203	37.52
NO. . . . .	161	31.76	NO. . . . .	338	62.48
Appeals Judge - Gabriel (Vote for One) 1			Amendment 60 (CONSTITUTIONAL) (Vote for One) 1		
YES . . . . .	337	67.54	YES . . . . .	193	32.27
NO. . . . .	162	32.46	NO. . . . .	405	67.73
Appeals Judge - Lichtenstein (Vote for One) 1			Amendment 61 (CONSTITUTIONAL) (Vote for One) 1		
YES . . . . .	345	68.73	YES . . . . .	219	35.61
NO. . . . .	157	31.27	NO. . . . .	396	64.39
Appeals Judge - Richman (Vote for One) 1			Amendment 62 (CONSTITUTIONAL) (Vote for One) 1		
YES . . . . .	331	66.47	YES . . . . .	228	38.00
NO. . . . .	167	33.53	NO. . . . .	372	62.00
21st District Judge - Gurley (Vote for One) 1			Amendment 63 (CONSTITUTIONAL) (Vote for One) 1		
YES . . . . .	367	71.40	YES . . . . .	321	54.31
NO. . . . .	147	28.60	NO. . . . .	270	45.69
21st District Judge - Robison (Vote for One) 1			Proposition 101 (STATUTORY) (Vote for One) 1		
YES . . . . .	361	69.83	YES . . . . .	241	39.70
NO. . . . .	156	30.17	NO. . . . .	366	60.30

PRECINCT REPORT

2010 GENERAL ELECTION  
MESA COUNTY, COLORADO  
NOVEMBER 2, 2010

OFFICIAL RESULTS

RUN DATE:11/16/10 12:31 PM

0013 3075439013

VOTES PERCENT

Proposition 102 (STATUTORY)

(Vote for One) 1

YES . . . . .	218	37.14
NO. . . . .	369	62.86

Referred Measure 1A

(Vote for One) 1

YES . . . . .	310	51.16
NO. . . . .	296	48.84

## PRECINCT REPORT

2010 GENERAL ELECTION  
MESA COUNTY, COLORADO  
NOVEMBER 2, 2010

## OFFICIAL RESULTS

RUN DATE:11/16/10 12:31 PM

0014 3075439014

	VOTES	PERCENT
REGISTERED VOTERS - TOTAL . . . . .	1030	
BALLOTS CAST - TOTAL. . . . .	858	
VOTER TURNOUT - TOTAL . . . . .		83.30
UNITED STATES SENATOR		
(Vote for One) 1		
Ken Buck (R) . . . . .	547	64.96
Michael F. Bennet (D) . . . . .	259	30.76
Bob Kinsey (G). . . . .	17	2.02
Maclyn "Mac" Stringer (L) . . . . .	10	1.19
Charley Miller (U) . . . . .	4	.48
J. Moromisato (U). . . . .	1	.12
Jason Napolitano (IR) . . . . .	4	.48
WRITE-IN. . . . .	0	

REPRESENTATIVE TO THE 112TH  
UNITED STATES CONGRESS - DIST 3

	VOTES	PERCENT
(Vote for One) 1		
John Salazar (D) . . . . .	254	29.95
Scott R. Tipton (R) . . . . .	576	67.92
Gregory Gilman (L) . . . . .	8	.94
Jake Segrest (U) . . . . .	10	1.18
WRITE-IN. . . . .	0	

## GOVERNOR / LIEUTENANT GOVERNOR

	VOTES	PERCENT
(Vote for One) 1		
John Hickenlooper / Joseph Garcia (D) . . . . .	298	35.43
Dan Maes / Tambor Williams (R) . . . . .	121	14.39
Jaimes Brown / Ken Wyble (L) . . . . .	7	.83
Tom Tancredo / Pat Miller (AC) . . . . .	407	48.39
Jason R. Clark / Victoria A. Adams (U) . . . . .	7	.83
Paul Noel Fiorino /Heather A. McKibben (U) . . . . .	1	.12
WRITE-IN. . . . .	0	

## SECRETARY OF STATE

	VOTES	PERCENT
(Vote for One) 1		
Scott Gessler (R). . . . .	465	55.23
Bernie Buescher (D) . . . . .	340	40.38
Amanda Campbell (AC). . . . .	37	4.39

## STATE TREASURER

	VOTES	PERCENT
(Vote for One) 1		
Walker Stapleton (R). . . . .	568	70.91
Cary Kennedy (D) . . . . .	233	29.09

## ATTORNEY GENERAL

	VOTES	PERCENT
(Vote for One) 1		
Stan Garnett (D) . . . . .	219	26.97
John Suthers (R) . . . . .	593	73.03

REGENT OF THE UNIVERSITY OF  
COLORADO - AT LARGE

	VOTES	PERCENT
(Vote for One) 1		
Melissa Hart (D) . . . . .	209	26.00
Steve Bosley (R) . . . . .	534	66.42
Jesse B. Wallace (L). . . . .	61	7.59

## STATE SENATE - DISTRICT 7

	VOTES	PERCENT
(Vote for One) 1		
Steve King (R). . . . .	582	69.37
Claudette J. Konola (D). . . . .	233	27.77
Gilbert R. Fuller (L) . . . . .	24	2.86

## STATE REPRESENTATIVE - DISTRICT 54

	VOTES	PERCENT
(Vote for One) 1		
Ray Scott (R) . . . . .	651	100.00

## COUNTY COMMISSIONER

	VOTES	PERCENT
(Vote for One) 1		
Steven Acquafresca (R) . . . . .	634	82.98
Stephen Saint (L). . . . .	130	17.02

## COUNTY CLERK AND RECORDER

	VOTES	PERCENT
(Vote for One) 1		
Sheila Reiner (R). . . . .	652	100.00

## COUNTY TREASURER

	VOTES	PERCENT
(Vote for One) 1		
Janice Rich (R) . . . . .	672	100.00

## COUNTY ASSESSOR

	VOTES	PERCENT
(Vote for One) 1		
Barbara A. Brewer (R) . . . . .	636	100.00

## COUNTY SHERIFF

	VOTES	PERCENT
(Vote for One) 1		
Stan Hilkey (R) . . . . .	674	100.00

## COUNTY SURVEYOR

	VOTES	PERCENT
(Vote for One) 1		
Patrick R. Green (D). . . . .	502	100.00

## COUNTY CORONER

	VOTES	PERCENT
(Vote for One) 1		
Dean Havlik (D) . . . . .	516	100.00

## PRECINCT REPORT

2010 GENERAL ELECTION  
MESA COUNTY, COLORADO  
NOVEMBER 2, 2010

## OFFICIAL RESULTS

RUN DATE:11/16/10 12:31 PM

0014 3075439014

VOTES PERCENT

VOTES PERCENT

## Supreme Court Justice - Bender

(Vote for One) 1

YES . . . . .	389	53.58
NO. . . . .	337	46.42

## Mesa County Judge - Raaum

(Vote for One) 1

YES . . . . .	467	64.59
NO. . . . .	256	35.41

## Supreme Court Justice - Martinez

(Vote for One) 1

YES . . . . .	370	50.75
NO. . . . .	359	49.25

## Amendment P (CONSTITUTIONAL)

(Vote for One) 1

YES . . . . .	226	28.54
NO. . . . .	566	71.46

## Supreme Court Justice - Rice

(Vote for One) 1

YES . . . . .	391	53.93
NO. . . . .	334	46.07

## Amendment Q (CONSTITUTIONAL)

(Vote for One) 1

YES . . . . .	363	45.15
NO. . . . .	441	54.85

## Appeals Judge - Dailey

(Vote for One) 1

YES . . . . .	426	60.25
NO. . . . .	281	39.75

## Amendment R (CONSTITUTIONAL)

(Vote for One) 1

YES . . . . .	248	31.59
NO. . . . .	537	68.41

## Appeals Judge - Gabriel

(Vote for One) 1

YES . . . . .	412	58.69
NO. . . . .	290	41.31

## Amendment 60 (CONSTITUTIONAL)

(Vote for One) 1

YES . . . . .	288	34.49
NO. . . . .	547	65.51

## Appeals Judge - Lichtenstein

(Vote for One) 1

YES . . . . .	419	59.60
NO. . . . .	284	40.40

## Amendment 61 (CONSTITUTIONAL)

(Vote for One) 1

YES . . . . .	326	38.31
NO. . . . .	525	61.69

## Appeals Judge - Richman

(Vote for One) 1

YES . . . . .	398	56.94
NO. . . . .	301	43.06

## Amendment 62 (CONSTITUTIONAL)

(Vote for One) 1

YES . . . . .	317	37.96
NO. . . . .	518	62.04

## 21st District Judge - Gurley

(Vote for One) 1

YES . . . . .	465	64.58
NO. . . . .	255	35.42

## Amendment 63 (CONSTITUTIONAL)

(Vote for One) 1

YES . . . . .	447	53.79
NO. . . . .	384	46.21

## 21st District Judge - Robison

(Vote for One) 1

YES . . . . .	428	59.28
NO. . . . .	294	40.72

## Proposition 101 (STATUTORY)

(Vote for One) 1

YES . . . . .	363	42.91
NO. . . . .	483	57.09



PRECINCT REPORT

2010 GENERAL ELECTION  
MESA COUNTY, COLORADO  
NOVEMBER 2, 2010

OFFICIAL RESULTS

RUN DATE:11/16/10 12:31 PM

0014 3075439014

VOTES PERCENT

Proposition 102 (STATUTORY)

(Vote for One) 1

YES . . . . .	324	39.71
NO. . . . .	492	60.29

Referred Measure 1A

(Vote for One) 1

YES . . . . .	491	58.45
NO. . . . .	349	41.55

## PRECINCT REPORT

2010 GENERAL ELECTION  
MESA COUNTY, COLORADO  
NOVEMBER 2, 2010

## OFFICIAL RESULTS

RUN DATE:11/16/10 12:31 PM

0015 3075439015

	VOTES	PERCENT
REGISTERED VOTERS - TOTAL . . . . .	972	
BALLOTS CAST - TOTAL . . . . .	848	
VOTER TURNOUT - TOTAL . . . . .		87.24

## UNITED STATES SENATOR

(Vote for One) 1

Ken Buck (R) . . . . .	465	55.76
Michael F. Bennet (D) . . . . .	343	41.13
Bob Kinsey (G) . . . . .	10	1.20
Maclyn "Mac" Stringer (L) . . . . .	8	.96
Charley Miller (U) . . . . .	2	.24
J. Moromiso (U) . . . . .	1	.12
Jason Napolitano (IR) . . . . .	5	.60
WRITE-IN. . . . .	0	

## REPRESENTATIVE TO THE 112TH

UNITED STATES CONGRESS - DIST 3

(Vote for One) 1

John Salazar (D) . . . . .	325	38.69
Scott R. Tipton (R) . . . . .	494	58.81
Gregory Gilman (L) . . . . .	11	1.31
Jake Segrest (U) . . . . .	10	1.19
WRITE-IN. . . . .	0	

## GOVERNOR / LIEUTENANT GOVERNOR

(Vote for One) 1

John Hickenlooper / Joseph Garcia (D) . .	413	49.05
Dan Maes / Tambor Williams (R) . . . . .	87	10.33
Jaimes Brown / Ken Wyble (L) . . . . .	9	1.07
Tom Tancredo / Pat Miller (AC) . . . . .	330	39.19
Jason R. Clark / Victoria A. Adams (U)	2	.24
Paul Noel Fiorino /Heather A. McKibben (U)	1	.12
WRITE-IN. . . . .	0	

## SECRETARY OF STATE

(Vote for One) 1

Scott Gessler (R) . . . . .	363	43.37
Bernie Buescher (D) . . . . .	458	54.72
Amanda Campbell (AC) . . . . .	16	1.91

## STATE TREASURER

(Vote for One) 1

Walker Stapleton (R) . . . . .	460	58.82
Cary Kennedy (D) . . . . .	322	41.18

## ATTORNEY GENERAL

(Vote for One) 1

Stan Garnett (D) . . . . .	278	34.62
John Suthers (R) . . . . .	525	65.38

REGENT OF THE UNIVERSITY OF  
COLORADO - AT LARGE

(Vote for One) 1

Melissa Hart (D) . . . . .	277	35.06
Steve Bosley (R) . . . . .	471	59.62
Jesse B. Wallace (L) . . . . .	42	5.32

## STATE SENATE - DISTRICT 7

(Vote for One) 1

Steve King (R) . . . . .	494	59.45
Claudette J. Konola (D) . . . . .	318	38.27
Gilbert R. Fuller (L) . . . . .	19	2.29

## STATE REPRESENTATIVE - DISTRICT 54

(Vote for One) 1

Ray Scott (R) . . . . .	556	100.00
-------------------------	-----	--------

## COUNTY COMMISSIONER

(Vote for One) 1

Steven Acquafresca (R) . . . . .	611	84.98
Stephen Saint (L) . . . . .	108	15.02

## COUNTY CLERK AND RECORDER

(Vote for One) 1

Sheila Reiner (R) . . . . .	585	100.00
-----------------------------	-----	--------

## COUNTY TREASURER

(Vote for One) 1

Janice Rich (R) . . . . .	599	100.00
---------------------------	-----	--------

## COUNTY ASSESSOR

(Vote for One) 1

Barbara A. Brewer (R) . . . . .	577	100.00
---------------------------------	-----	--------

## COUNTY SHERIFF

(Vote for One) 1

Stan Hilkey (R) . . . . .	619	100.00
---------------------------	-----	--------

## COUNTY SURVEYOR

(Vote for One) 1

Patrick R. Green (D) . . . . .	499	100.00
--------------------------------	-----	--------

## COUNTY CORONER

(Vote for One) 1

Dean Havlik (D) . . . . .	532	100.00
---------------------------	-----	--------

## PRECINCT REPORT

2010 GENERAL ELECTION  
MESA COUNTY, COLORADO  
NOVEMBER 2, 2010

## OFFICIAL RESULTS

RUN DATE:11/16/10 12:31 PM

0015 3075439015

	VOTES	PERCENT
Supreme Court Justice - Bender (Vote for One) 1		
YES . . . . .	444	61.75
NO. . . . .	275	38.25

Supreme Court Justice - Martinez (Vote for One) 1		
YES . . . . .	431	60.20
NO. . . . .	285	39.80

Supreme Court Justice - Rice (Vote for One) 1		
YES . . . . .	446	62.38
NO. . . . .	269	37.62

Appeals Judge - Dailey (Vote for One) 1		
YES . . . . .	499	72.01
NO. . . . .	194	27.99

Appeals Judge - Gabriel (Vote for One) 1		
YES . . . . .	488	71.35
NO. . . . .	196	28.65

Appeals Judge - Lichtenstein (Vote for One) 1		
YES . . . . .	496	72.09
NO. . . . .	192	27.91

Appeals Judge - Richman (Vote for One) 1		
YES . . . . .	457	67.21
NO. . . . .	223	32.79

21st District Judge - Gurley (Vote for One) 1		
YES . . . . .	525	75.00
NO. . . . .	175	25.00

21st District Judge - Robison (Vote for One) 1		
YES . . . . .	496	70.16
NO. . . . .	211	29.84

	VOTES	PERCENT
Mesa County Judge - Raaum (Vote for One) 1		
YES . . . . .	511	72.28
NO. . . . .	196	27.72

Amendment P (CONSTITUTIONAL) (Vote for One) 1		
YES . . . . .	240	30.61
NO. . . . .	544	69.39

Amendment Q (CONSTITUTIONAL) (Vote for One) 1		
YES . . . . .	336	42.26
NO. . . . .	459	57.74

Amendment R (CONSTITUTIONAL) (Vote for One) 1		
YES . . . . .	215	27.89
NO. . . . .	556	72.11

Amendment 60 (CONSTITUTIONAL) (Vote for One) 1		
YES . . . . .	213	26.01
NO. . . . .	606	73.99

Amendment 61 (CONSTITUTIONAL) (Vote for One) 1		
YES . . . . .	231	27.63
NO. . . . .	605	72.37

Amendment 62 (CONSTITUTIONAL) (Vote for One) 1		
YES . . . . .	196	23.61
NO. . . . .	634	76.39

Amendment 63 (CONSTITUTIONAL) (Vote for One) 1		
YES . . . . .	356	43.26
NO. . . . .	467	56.74

Proposition 101 (STATUTORY) (Vote for One) 1		
YES . . . . .	259	31.20
NO. . . . .	571	68.80

PRECINCT REPORT

2010 GENERAL ELECTION  
MESA COUNTY, COLORADO  
NOVEMBER 2, 2010

OFFICIAL RESULTS

RUN DATE:11/16/10 12:31 PM

0015 3075439015

VOTES PERCENT

Proposition 102 (STATUTORY)  
(Vote for One) 1

YES . . . . .	266	33.00
NO. . . . .	540	67.00

Referred Measure 1A  
(Vote for One) 1

YES . . . . .	478	57.52
NO. . . . .	353	42.48

## PRECINCT REPORT

2010 GENERAL ELECTION  
MESA COUNTY, COLORADO  
NOVEMBER 2, 2010

## OFFICIAL RESULTS

RUN DATE:11/16/10 12:31 PM

0016 3075439016

	VOTES	PERCENT
REGISTERED VOTERS - TOTAL . . . . .	1175	
BALLOTS CAST - TOTAL . . . . .	1008	
VOTER TURNOUT - TOTAL . . . . .		85.79

## UNITED STATES SENATOR

(Vote for One) 1

Ken Buck (R) . . . . .	617	62.20
Michael F. Bennet (D) . . . . .	330	33.27
Bob Kinsey (G) . . . . .	19	1.92
Maclyn "Mac" Stringer (L) . . . . .	12	1.21
Charley Miller (U) . . . . .	4	.40
J. Moromisato (U) . . . . .	5	.50
Jason Napolitano (IR) . . . . .	5	.50
WRITE-IN. . . . .	0	

## REPRESENTATIVE TO THE 112TH

## UNITED STATES CONGRESS - DIST 3

(Vote for One) 1

John Salazar (D) . . . . .	332	33.43
Scott R. Tipton (R) . . . . .	638	64.25
Gregory Gilman (L) . . . . .	14	1.41
Jake Segrest (U) . . . . .	9	.91
WRITE-IN. . . . .	0	

## GOVERNOR / LIEUTENANT GOVERNOR

(Vote for One) 1

John Hickenlooper / Joseph Garcia (D) . . . . .	387	38.89
Dan Maes / Tambor Williams (R) . . . . .	117	11.76
Jaimes Brown / Ken Wyble (L) . . . . .	12	1.21
Tom Tancredo / Pat Miller (AC) . . . . .	471	47.34
Jason R. Clark / Victoria A. Adams (U) . . . . .	4	.40
Paul Noel Fiorino /Heather A. McKibben (U) . . . . .	2	.20
WRITE-IN. . . . .	2	.20

## SECRETARY OF STATE

(Vote for One) 1

Scott Gessler (R) . . . . .	497	50.05
Bernie Buescher (D) . . . . .	466	46.93
Amanda Campbell (AC) . . . . .	30	3.02

## STATE TREASURER

(Vote for One) 1

Walker Stapleton (R) . . . . .	637	68.57
Cary Kennedy (D) . . . . .	292	31.43

## ATTORNEY GENERAL

(Vote for One) 1

Stan Garnett (D) . . . . .	268	28.00
John Suthers (R) . . . . .	689	72.00

## REGENT OF THE UNIVERSITY OF

## COLORADO - AT LARGE

(Vote for One) 1

Melissa Hart (D) . . . . .	283	30.36
Steve Bosley (R) . . . . .	602	64.59
Jesse B. Wallace (L) . . . . .	47	5.04

## STATE SENATE - DISTRICT 7

(Vote for One) 1

Steve King (R) . . . . .	662	67.28
Claudette J. Konola (D) . . . . .	294	29.88
Gilbert R. Fuller (L) . . . . .	28	2.85

## STATE REPRESENTATIVE - DISTRICT 54

(Vote for One) 1

Ray Scott (R) . . . . .	755	100.00
-------------------------	-----	--------

## COUNTY COMMISSIONER

(Vote for One) 1

Steven Acquafresca (R) . . . . .	758	85.36
Stephen Saint (L) . . . . .	130	14.64

## COUNTY CLERK AND RECORDER

(Vote for One) 1

Sheila Reiner (R) . . . . .	771	100.00
-----------------------------	-----	--------

## COUNTY TREASURER

(Vote for One) 1

Janice Rich (R) . . . . .	799	100.00
---------------------------	-----	--------

## COUNTY ASSESSOR

(Vote for One) 1

Barbara A. Brewer (R) . . . . .	763	100.00
---------------------------------	-----	--------

## COUNTY SHERIFF

(Vote for One) 1

Stan Hilkey (R) . . . . .	813	100.00
---------------------------	-----	--------

## COUNTY SURVEYOR

(Vote for One) 1

Patrick R. Green (D) . . . . .	628	100.00
--------------------------------	-----	--------

## COUNTY CORONER

(Vote for One) 1

Dean Havlik (D) . . . . .	642	100.00
---------------------------	-----	--------

## PRECINCT REPORT

2010 GENERAL ELECTION  
MESA COUNTY, COLORADO  
NOVEMBER 2, 2010

## OFFICIAL RESULTS

RUN DATE:11/16/10 12:31 PM

0016 3075439016

VOTES PERCENT

VOTES PERCENT

## Supreme Court Justice - Bender

(Vote for One) 1

YES . . . . .	476	57.35
NO. . . . .	354	42.65

## Mesa County Judge - Raam

(Vote for One) 1

YES . . . . .	589	70.79
NO. . . . .	243	29.21

## Supreme Court Justice - Martinez

(Vote for One) 1

YES . . . . .	453	54.91
NO. . . . .	372	45.09

## Amendment P (CONSTITUTIONAL)

(Vote for One) 1

YES . . . . .	287	31.68
NO. . . . .	619	68.32

## Supreme Court Justice - Rice

(Vote for One) 1

YES . . . . .	474	57.38
NO. . . . .	352	42.62

## Amendment Q (CONSTITUTIONAL)

(Vote for One) 1

YES . . . . .	436	47.24
NO. . . . .	487	52.76

## Appeals Judge - Dailey

(Vote for One) 1

YES . . . . .	534	66.58
NO. . . . .	268	33.42

## Amendment R (CONSTITUTIONAL)

(Vote for One) 1

YES . . . . .	315	34.92
NO. . . . .	587	65.08

## Appeals Judge - Gabriel

(Vote for One) 1

YES . . . . .	523	65.54
NO. . . . .	275	34.46

## Amendment 60 (CONSTITUTIONAL)

(Vote for One) 1

YES . . . . .	252	26.01
NO. . . . .	717	73.99

## Appeals Judge - Lichtenstein

(Vote for One) 1

YES . . . . .	521	65.04
NO. . . . .	280	34.96

## Amendment 61 (CONSTITUTIONAL)

(Vote for One) 1

YES . . . . .	293	29.69
NO. . . . .	694	70.31

## Appeals Judge - Richman

(Vote for One) 1

YES . . . . .	489	62.06
NO. . . . .	299	37.94

## Amendment 62 (CONSTITUTIONAL)

(Vote for One) 1

YES . . . . .	308	31.82
NO. . . . .	660	68.18

## 21st District Judge - Gurley

(Vote for One) 1

YES . . . . .	566	69.36
NO. . . . .	250	30.64

## Amendment 63 (CONSTITUTIONAL)

(Vote for One) 1

YES . . . . .	482	50.05
NO. . . . .	481	49.95

## 21st District Judge - Robison

(Vote for One) 1

YES . . . . .	551	66.15
NO. . . . .	282	33.85

## Proposition 101 (STATUTORY)

(Vote for One) 1

YES . . . . .	321	32.69
NO. . . . .	661	67.31

## PRECINCT REPORT

2010 GENERAL ELECTION  
MESA COUNTY, COLORADO  
NOVEMBER 2, 2010

OFFICIAL RESULTS

RUN DATE:11/16/10 12:31 PM

0016 3075439016

VOTES PERCENT

## Proposition 102 (STATUTORY)

(Vote for One) 1

YES . . . . .	355	37.93
NO. . . . .	581	62.07

## Referred Measure 1A

(Vote for One) 1

YES . . . . .	525	53.74
NO. . . . .	452	46.26

## PRECINCT REPORT

2010 GENERAL ELECTION  
MESA COUNTY, COLORADO  
NOVEMBER 2, 2010

## OFFICIAL RESULTS

RUN DATE:11/16/10 12:31 PM

0017 3075439017

	VOTES	PERCENT
REGISTERED VOTERS - TOTAL . . . . .	949	
BALLOTS CAST - TOTAL . . . . .	759	
VOTER TURNOUT - TOTAL . . . . .		79.98

## UNITED STATES SENATOR

	VOTES	PERCENT
(Vote for One) 1		
Ken Buck (R) . . . . .	406	53.92
Michael F. Bennet (D) . . . . .	309	41.04
Bob Kinsey (G) . . . . .	15	1.99
Maclyn "Mac" Stringer (L) . . . . .	6	.80
Charley Miller (U) . . . . .	7	.93
J. Moromisato (U) . . . . .	5	.66
Jason Napolitano (IR) . . . . .	5	.66
WRITE-IN. . . . .	0	

## REPRESENTATIVE TO THE 112TH

## UNITED STATES CONGRESS - DIST 3

	VOTES	PERCENT
(Vote for One) 1		
John Salazar (D) . . . . .	292	38.99
Scott R. Tipton (R) . . . . .	430	57.41
Gregory Gilman (L) . . . . .	15	2.00
Jake Segrest (U) . . . . .	12	1.60
WRITE-IN. . . . .	0	

## GOVERNOR / LIEUTENANT GOVERNOR

	VOTES	PERCENT
(Vote for One) 1		
John Hickenlooper / Joseph Garcia (D) . . . . .	350	46.98
Dan Maes / Tambor Williams (R) . . . . .	100	13.42
Jaimes Brown / Ken Wyble (L) . . . . .	11	1.48
Tom Tancredo / Pat Miller (AC) . . . . .	277	37.18
Jason R. Clark / Victoria A. Adams (U) . . . . .	4	.54
Paul Noel Fiorino /Heather A. McKibben (U) . . . . .	1	.13
WRITE-IN. . . . .	2	.27

## SECRETARY OF STATE

	VOTES	PERCENT
(Vote for One) 1		
Scott Gessler (R) . . . . .	332	44.74
Bernie Buescher (D) . . . . .	393	52.96
Amanda Campbell (AC) . . . . .	17	2.29

## STATE TREASURER

	VOTES	PERCENT
(Vote for One) 1		
Walker Stapleton (R) . . . . .	404	56.58
Cary Kennedy (D) . . . . .	310	43.42

## ATTORNEY GENERAL

	VOTES	PERCENT
(Vote for One) 1		
Stan Garnett (D) . . . . .	257	35.74
John Suthers (R) . . . . .	462	64.26

REGENT OF THE UNIVERSITY OF  
COLORADO - AT LARGE

	VOTES	PERCENT
(Vote for One) 1		
Melissa Hart (D) . . . . .	271	38.33
Steve Bosley (R) . . . . .	405	57.28
Jesse B. Wallace (L) . . . . .	31	4.38

## STATE SENATE - DISTRICT 7

	VOTES	PERCENT
(Vote for One) 1		
Steve King (R) . . . . .	452	60.92
Claudette J. Konola (D) . . . . .	271	36.52
Gilbert R. Fuller (L) . . . . .	19	2.56

## STATE REPRESENTATIVE - DISTRICT 54

	VOTES	PERCENT
(Vote for One) 1		
Ray Scott (R) . . . . .	524	100.00

## COUNTY COMMISSIONER

	VOTES	PERCENT
(Vote for One) 1		
Steven Acquafresca (R) . . . . .	531	80.58
Stephen Saint (L) . . . . .	128	19.42

## COUNTY CLERK AND RECORDER

	VOTES	PERCENT
(Vote for One) 1		
Sheila Reiner (R) . . . . .	557	100.00

## COUNTY TREASURER

	VOTES	PERCENT
(Vote for One) 1		
Janice Rich (R) . . . . .	570	100.00

## COUNTY ASSESSOR

	VOTES	PERCENT
(Vote for One) 1		
Barbara A. Brewer (R) . . . . .	535	100.00

## COUNTY SHERIFF

	VOTES	PERCENT
(Vote for One) 1		
Stan Hilkey (R) . . . . .	561	100.00

## COUNTY SURVEYOR

	VOTES	PERCENT
(Vote for One) 1		
Patrick R. Green (D) . . . . .	503	100.00

## COUNTY CORONER

	VOTES	PERCENT
(Vote for One) 1		
Dean Havlik (D) . . . . .	520	100.00



## PRECINCT REPORT

2010 GENERAL ELECTION  
MESA COUNTY, COLORADO  
NOVEMBER 2, 2010

## OFFICIAL RESULTS

RUN DATE:11/16/10 12:31 PM

0017 3075439017

VOTES PERCENT

VOTES PERCENT

## Supreme Court Justice - Bender

(Vote for One) 1

YES . . . . .	415	64.64
NO. . . . .	227	35.36

## Mesa County Judge - Raaum

(Vote for One) 1

YES . . . . .	474	76.21
NO. . . . .	148	23.79

## Supreme Court Justice - Martinez

(Vote for One) 1

YES . . . . .	401	62.66
NO. . . . .	239	37.34

## Amendment P (CONSTITUTIONAL)

(Vote for One) 1

YES . . . . .	214	30.88
NO. . . . .	479	69.12

## Supreme Court Justice - Rice

(Vote for One) 1

YES . . . . .	414	64.79
NO. . . . .	225	35.21

## Amendment Q (CONSTITUTIONAL)

(Vote for One) 1

YES . . . . .	338	48.01
NO. . . . .	366	51.99

## Appeals Judge - Dailey

(Vote for One) 1

YES . . . . .	458	74.59
NO. . . . .	156	25.41

## Amendment R (CONSTITUTIONAL)

(Vote for One) 1

YES . . . . .	234	33.86
NO. . . . .	457	66.14

## Appeals Judge - Gabriel

(Vote for One) 1

YES . . . . .	438	71.45
NO. . . . .	175	28.55

## Amendment 60 (CONSTITUTIONAL)

(Vote for One) 1

YES . . . . .	185	25.41
NO. . . . .	543	74.59

## Appeals Judge - Lichtenstein

(Vote for One) 1

YES . . . . .	436	70.89
NO. . . . .	179	29.11

## Amendment 61 (CONSTITUTIONAL)

(Vote for One) 1

YES . . . . .	196	26.38
NO. . . . .	547	73.62

## Appeals Judge - Richman

(Vote for One) 1

YES . . . . .	419	68.69
NO. . . . .	191	31.31

## Amendment 62 (CONSTITUTIONAL)

(Vote for One) 1

YES . . . . .	233	31.61
NO. . . . .	504	68.39

## 21st District Judge - Gurley

(Vote for One) 1

YES . . . . .	471	75.36
NO. . . . .	154	24.64

## Amendment 63 (CONSTITUTIONAL)

(Vote for One) 1

YES . . . . .	349	47.81
NO. . . . .	381	52.19

## 21st District Judge - Robison

(Vote for One) 1

YES . . . . .	437	69.92
NO. . . . .	188	30.08

## Proposition 101 (STATUTORY)

(Vote for One) 1

YES . . . . .	234	31.49
NO. . . . .	509	68.51

PRECINCT REPORT

2010 GENERAL ELECTION  
MESA COUNTY, COLORADO  
NOVEMBER 2, 2010

OFFICIAL RESULTS

RUN DATE:11/16/10 12:31 PM

0017 3075439017

VOTES PERCENT

Proposition 102 (STATUTORY)

(Vote for One) 1

YES	. . . . .	292	41.01
NO.	. . . . .	420	58.99

Referred Measure 1A

(Vote for One) 1

YES	. . . . .	365	48.99
NO.	. . . . .	380	51.01

## PRECINCT REPORT

2010 GENERAL ELECTION  
MESA COUNTY, COLORADO  
NOVEMBER 2, 2010

## OFFICIAL RESULTS

RUN DATE:11/16/10 12:31 PM

0018 3075439018

	VOTES	PERCENT
REGISTERED VOTERS - TOTAL . . . . .	907	
BALLOTS CAST - TOTAL . . . . .	732	
VOTER TURNOUT - TOTAL . . . . .		80.71

## UNITED STATES SENATOR

(Vote for One) 1

Ken Buck (R) . . . . .	379	53.16
Michael F. Bennet (D) . . . . .	301	42.22
Bob Kinsey (G) . . . . .	13	1.82
Maclyn "Mac" Stringer (L) . . . . .	10	1.40
Charley Miller (U) . . . . .	2	.28
J. Moromisato (U) . . . . .	7	.98
Jason Napolitano (IR) . . . . .	1	.14
WRITE-IN. . . . .	0	

## REPRESENTATIVE TO THE 112TH

## UNITED STATES CONGRESS - DIST 3

(Vote for One) 1

John Salazar (D) . . . . .	292	40.78
Scott R. Tipton (R) . . . . .	402	56.15
Gregory Gilman (L) . . . . .	9	1.26
Jake Segrest (U) . . . . .	12	1.68
WRITE-IN. . . . .	1	.14

## GOVERNOR / LIEUTENANT GOVERNOR

(Vote for One) 1

John Hickenlooper / Joseph Garcia (D) . . . . .	329	46.40
Dan Maes / Tambor Williams (R) . . . . .	110	15.51
Jaimes Brown / Ken Wyble (L) . . . . .	5	.71
Tom Tancredo / Pat Miller (AC) . . . . .	259	36.53
Jason R. Clark / Victoria A. Adams (U) . . . . .	5	.71
Paul Noel Fiorino /Heather A. McKibben (U) . . . . .	1	.14
WRITE-IN. . . . .	0	

## SECRETARY OF STATE

(Vote for One) 1

Scott Gessler (R) . . . . .	321	44.77
Bernie Buescher (D) . . . . .	376	52.44
Amanda Campbell (AC) . . . . .	20	2.79

## STATE TREASURER

(Vote for One) 1

Walker Stapleton (R) . . . . .	408	60.80
Cary Kennedy (D) . . . . .	263	39.20

## ATTORNEY GENERAL

(Vote for One) 1

Stan Garnett (D) . . . . .	259	37.65
John Suthers (R) . . . . .	429	62.35

REGENT OF THE UNIVERSITY OF  
COLORADO - AT LARGE

(Vote for One) 1

Melissa Hart (D) . . . . .	253	37.76
Steve Bosley (R) . . . . .	379	56.57
Jesse B. Wallace (L) . . . . .	38	5.67

## STATE SENATE - DISTRICT 7

(Vote for One) 1

Steve King (R) . . . . .	416	58.67
Claudette J. Konola (D) . . . . .	268	37.80
Gilbert R. Fuller (L) . . . . .	25	3.53

## STATE REPRESENTATIVE - DISTRICT 54

(Vote for One) 1

Ray Scott (R) . . . . .	494	100.00
-------------------------	-----	--------

## COUNTY COMMISSIONER

(Vote for One) 1

Steven Acquafresca (R) . . . . .	492	78.72
Stephen Saint (L) . . . . .	133	21.28

## COUNTY CLERK AND RECORDER

(Vote for One) 1

Sheila Reiner (R) . . . . .	518	100.00
-----------------------------	-----	--------

## COUNTY TREASURER

(Vote for One) 1

Janice Rich (R) . . . . .	528	100.00
---------------------------	-----	--------

## COUNTY ASSESSOR

(Vote for One) 1

Barbara A. Brewer (R) . . . . .	508	100.00
---------------------------------	-----	--------

## COUNTY SHERIFF

(Vote for One) 1

Stan Hilkey (R) . . . . .	538	100.00
---------------------------	-----	--------

## COUNTY SURVEYOR

(Vote for One) 1

Patrick R. Green (D) . . . . .	458	100.00
--------------------------------	-----	--------

## COUNTY CORONER

(Vote for One) 1

Dean Havlik (D) . . . . .	477	100.00
---------------------------	-----	--------

## PRECINCT REPORT

2010 GENERAL ELECTION  
MESA COUNTY, COLORADO  
NOVEMBER 2, 2010

## OFFICIAL RESULTS

RUN DATE:11/16/10 12:31 PM

0018 3075439018

VOTES PERCENT

VOTES PERCENT

## Supreme Court Justice - Bender

(Vote for One) 1

YES . . . . .	359	61.16
NO. . . . .	228	38.84

## Mesa County Judge - Raaum

(Vote for One) 1

YES . . . . .	423	71.45
NO. . . . .	169	28.55

## Supreme Court Justice - Martinez

(Vote for One) 1

YES . . . . .	344	58.70
NO. . . . .	242	41.30

## Amendment P (CONSTITUTIONAL)

(Vote for One) 1

YES . . . . .	177	26.46
NO. . . . .	492	73.54

## Supreme Court Justice - Rice

(Vote for One) 1

YES . . . . .	352	60.38
NO. . . . .	231	39.62

## Amendment Q (CONSTITUTIONAL)

(Vote for One) 1

YES . . . . .	323	48.14
NO. . . . .	348	51.86

## Appeals Judge - Dailey

(Vote for One) 1

YES . . . . .	395	68.70
NO. . . . .	180	31.30

## Amendment R (CONSTITUTIONAL)

(Vote for One) 1

YES . . . . .	211	31.87
NO. . . . .	451	68.13

## Appeals Judge - Gabriel

(Vote for One) 1

YES . . . . .	386	67.60
NO. . . . .	185	32.40

## Amendment 60 (CONSTITUTIONAL)

(Vote for One) 1

YES . . . . .	187	26.38
NO. . . . .	522	73.62

## Appeals Judge - Lichtenstein

(Vote for One) 1

YES . . . . .	389	67.89
NO. . . . .	184	32.11

## Amendment 61 (CONSTITUTIONAL)

(Vote for One) 1

YES . . . . .	208	28.81
NO. . . . .	514	71.19

## Appeals Judge - Richman

(Vote for One) 1

YES . . . . .	375	66.02
NO. . . . .	193	33.98

## Amendment 62 (CONSTITUTIONAL)

(Vote for One) 1

YES . . . . .	203	29.12
NO. . . . .	494	70.88

## 21st District Judge - Gurley

(Vote for One) 1

YES . . . . .	414	71.13
NO. . . . .	168	28.87

## Amendment 63 (CONSTITUTIONAL)

(Vote for One) 1

YES . . . . .	347	49.36
NO. . . . .	356	50.64

## 21st District Judge - Robison

(Vote for One) 1

YES . . . . .	405	68.53
NO. . . . .	186	31.47

## Proposition 101 (STATUTORY)

(Vote for One) 1

YES . . . . .	226	31.39
NO. . . . .	494	68.61

## PRECINCT REPORT

2010 GENERAL ELECTION  
MESA COUNTY, COLORADO  
NOVEMBER 2, 2010

OFFICIAL RESULTS

RUN DATE:11/16/10 12:31 PM

0018 3075439018

VOTES PERCENT

## Proposition 102 (STATUTORY)

(Vote for One) 1

YES . . . . .	248	36.15
NO. . . . .	438	63.85

## Referred Measure 1A

(Vote for One) 1

YES . . . . .	334	47.11
NO. . . . .	375	52.89

## PRECINCT REPORT

2010 GENERAL ELECTION  
MESA COUNTY, COLORADO  
NOVEMBER 2, 2010

## OFFICIAL RESULTS

RUN DATE:11/16/10 12:31 PM

0019 3075439019

	VOTES	PERCENT
REGISTERED VOTERS - TOTAL . . . . .	704	
BALLOTS CAST - TOTAL . . . . .	576	
VOTER TURNOUT - TOTAL . . . . .		81.82

## UNITED STATES SENATOR

(Vote for One) 1

Ken Buck (R) . . . . .	353	62.70
Michael F. Bennet (D) . . . . .	187	33.21
Bob Kinsey (G) . . . . .	11	1.95
Maclyn "Mac" Stringer (L) . . . . .	7	1.24
Charley Miller (U) . . . . .	1	.18
J. Moromisoato (U) . . . . .	0	
Jason Napolitano (IR) . . . . .	3	.53
WRITE-IN . . . . .	1	.18

## REPRESENTATIVE TO THE 112TH

UNITED STATES CONGRESS - DIST 3

(Vote for One) 1

John Salazar (D) . . . . .	192	33.74
Scott R. Tipton (R) . . . . .	360	63.27
Gregory Gilman (L) . . . . .	11	1.93
Jake Segrest (U) . . . . .	6	1.05
WRITE-IN . . . . .	0	

## GOVERNOR / LIEUTENANT GOVERNOR

(Vote for One) 1

John Hickenlooper / Joseph Garcia (D) . . . . .	212	37.99
Dan Maes / Tambor Williams (R) . . . . .	80	14.34
Jaimes Brown / Ken Wyble (L) . . . . .	6	1.08
Tom Tancredo / Pat Miller (AC) . . . . .	258	46.24
Jason R. Clark / Victoria A. Adams (U) . . . . .	1	.18
Paul Noel Fiorino /Heather A. McKibben (U) . . . . .	0	
WRITE-IN . . . . .	1	.18

## SECRETARY OF STATE

(Vote for One) 1

Scott Gessler (R) . . . . .	282	50.27
Bernie Buescher (D) . . . . .	247	44.03
Amanda Campbell (AC) . . . . .	32	5.70

## STATE TREASURER

(Vote for One) 1

Walker Stapleton (R) . . . . .	350	66.67
Cary Kennedy (D) . . . . .	175	33.33

## ATTORNEY GENERAL

(Vote for One) 1

Stan Garnett (D) . . . . .	169	30.95
John Suthers (R) . . . . .	377	69.05

REGENT OF THE UNIVERSITY OF  
COLORADO - AT LARGE

(Vote for One) 1

Melissa Hart (D) . . . . .	165	30.84
Steve Bosley (R) . . . . .	329	61.50
Jesse B. Wallace (L) . . . . .	41	7.66

## STATE SENATE - DISTRICT 7

(Vote for One) 1

Steve King (R) . . . . .	373	66.97
Claudette J. Konola (D) . . . . .	163	29.26
Gilbert R. Fuller (L) . . . . .	21	3.77

## STATE REPRESENTATIVE - DISTRICT 54

(Vote for One) 1

Ray Scott (R) . . . . .	433	100.00
-------------------------	-----	--------

## COUNTY COMMISSIONER

(Vote for One) 1

Steven Acquafresca (R) . . . . .	402	80.08
Stephen Saint (L) . . . . .	100	19.92

## COUNTY CLERK AND RECORDER

(Vote for One) 1

Sheila Reiner (R) . . . . .	441	100.00
-----------------------------	-----	--------

## COUNTY TREASURER

(Vote for One) 1

Janice Rich (R) . . . . .	445	100.00
---------------------------	-----	--------

## COUNTY ASSESSOR

(Vote for One) 1

Barbara A. Brewer (R) . . . . .	437	100.00
---------------------------------	-----	--------

## COUNTY SHERIFF

(Vote for One) 1

Stan Hilkey (R) . . . . .	433	100.00
---------------------------	-----	--------

## COUNTY SURVEYOR

(Vote for One) 1

Patrick R. Green (D) . . . . .	354	100.00
--------------------------------	-----	--------

## COUNTY CORONER

(Vote for One) 1

Dean Havlik (D) . . . . .	365	100.00
---------------------------	-----	--------

## PRECINCT REPORT

2010 GENERAL ELECTION  
MESA COUNTY, COLORADO  
NOVEMBER 2, 2010

## OFFICIAL RESULTS

RUN DATE:11/16/10 12:31 PM

0019 3075439019

VOTES PERCENT

VOTES PERCENT

## Supreme Court Justice - Bender

(Vote for One) 1

YES . . . . .	276	58.47
NO. . . . .	196	41.53

## Mesa County Judge - Raaum

(Vote for One) 1

YES . . . . .	315	66.74
NO. . . . .	157	33.26

## Supreme Court Justice - Martinez

(Vote for One) 1

YES . . . . .	260	55.56
NO. . . . .	208	44.44

## Amendment P (CONSTITUTIONAL)

(Vote for One) 1

YES . . . . .	145	27.10
NO. . . . .	390	72.90

## Supreme Court Justice - Rice

(Vote for One) 1

YES . . . . .	282	59.75
NO. . . . .	190	40.25

## Amendment Q (CONSTITUTIONAL)

(Vote for One) 1

YES . . . . .	248	46.53
NO. . . . .	285	53.47

## Appeals Judge - Dailey

(Vote for One) 1

YES . . . . .	306	67.25
NO. . . . .	149	32.75

## Amendment R (CONSTITUTIONAL)

(Vote for One) 1

YES . . . . .	206	39.09
NO. . . . .	321	60.91

## Appeals Judge - Gabriel

(Vote for One) 1

YES . . . . .	297	65.56
NO. . . . .	156	34.44

## Amendment 60 (CONSTITUTIONAL)

(Vote for One) 1

YES . . . . .	226	40.50
NO. . . . .	332	59.50

## Appeals Judge - Lichtenstein

(Vote for One) 1

YES . . . . .	290	63.88
NO. . . . .	164	36.12

## Amendment 61 (CONSTITUTIONAL)

(Vote for One) 1

YES . . . . .	244	43.11
NO. . . . .	322	56.89

## Appeals Judge - Richman

(Vote for One) 1

YES . . . . .	284	62.83
NO. . . . .	168	37.17

## Amendment 62 (CONSTITUTIONAL)

(Vote for One) 1

YES . . . . .	186	33.21
NO. . . . .	374	66.79

## 21st District Judge - Gurley

(Vote for One) 1

YES . . . . .	312	67.24
NO. . . . .	152	32.76

## Amendment 63 (CONSTITUTIONAL)

(Vote for One) 1

YES . . . . .	316	57.25
NO. . . . .	236	42.75

## 21st District Judge - Robison

(Vote for One) 1

YES . . . . .	289	62.15
NO. . . . .	176	37.85

## Proposition 101 (STATUTORY)

(Vote for One) 1

YES . . . . .	283	50.00
NO. . . . .	283	50.00

RUN DATE:11/16/10 12:31 PM

0019 3075439019

VOTES PERCENT

Proposition 102 (STATUTORY)

(Vote for One) 1

YES . . . . .	232	42.18
NO. . . . .	318	57.82

Referred Measure 1A

(Vote for One) 1

YES . . . . .	271	48.22
NO. . . . .	291	51.78



## PRECINCT REPORT

2010 GENERAL ELECTION  
MESA COUNTY, COLORADO  
NOVEMBER 2, 2010

## OFFICIAL RESULTS

RUN DATE:11/16/10 12:31 PM

0020 3075439020

	VOTES	PERCENT
REGISTERED VOTERS - TOTAL . . . . .	762	
BALLOTS CAST - TOTAL . . . . .	544	
VOTER TURNOUT - TOTAL . . . . .		71.39

## UNITED STATES SENATOR

(Vote for One) 1

Ken Buck (R) . . . . .	180	33.90
Michael F. Bennet (D) . . . . .	299	56.31
Bob Kinsey (G) . . . . .	18	3.39
Maclyn "Mac" Stringer (L) . . . . .	15	2.82
Charley Miller (U) . . . . .	3	.56
J. Moromisoato (U) . . . . .	3	.56
Jason Napolitano (IR) . . . . .	13	2.45
WRITE-IN. . . . .	0	

REPRESENTATIVE TO THE 112TH  
UNITED STATES CONGRESS - DIST 3

(Vote for One) 1

John Salazar (D) . . . . .	314	59.02
Scott R. Tipton (R) . . . . .	183	34.40
Gregory Gilman (L) . . . . .	20	3.76
Jake Segrest (U) . . . . .	15	2.82
WRITE-IN. . . . .	0	

## GOVERNOR / LIEUTENANT GOVERNOR

(Vote for One) 1

John Hickenlooper / Joseph Garcia (D) . . . . .	325	60.41
Dan Maes / Tambor Williams (R) . . . . .	60	11.15
Jaimes Brown / Ken Wyble (L) . . . . .	13	2.42
Tom Tancredo / Pat Miller (AC) . . . . .	131	24.35
Jason R. Clark / Victoria A. Adams (U) . . . . .	6	1.12
Paul Noel Fiorino /Heather A. McKibben (U) . . . . .	3	.56
WRITE-IN. . . . .	0	

## SECRETARY OF STATE

(Vote for One) 1

Scott Gessler (R) . . . . .	150	28.14
Bernie Buescher (D) . . . . .	338	63.41
Amanda Campbell (AC) . . . . .	45	8.44

## STATE TREASURER

(Vote for One) 1

Walker Stapleton (R) . . . . .	205	41.25
Cary Kennedy (D) . . . . .	292	58.75

## ATTORNEY GENERAL

(Vote for One) 1

Stan Garnett (D) . . . . .	286	55.32
John Suthers (R) . . . . .	231	44.68

REGENT OF THE UNIVERSITY OF  
COLORADO - AT LARGE

(Vote for One) 1

Melissa Hart (D) . . . . .	262	52.30
Steve Bosley (R) . . . . .	183	36.53
Jesse B. Wallace (L) . . . . .	56	11.18

## STATE SENATE - DISTRICT 7

(Vote for One) 1

Steve King (R) . . . . .	214	40.53
Claudette J. Konola (D) . . . . .	282	53.41
Gilbert R. Fuller (L) . . . . .	32	6.06

## STATE REPRESENTATIVE - DISTRICT 54

(Vote for One) 1

Ray Scott (R) . . . . .	298	100.00
-------------------------	-----	--------

## COUNTY COMMISSIONER

(Vote for One) 1

Steven Acquafresca (R) . . . . .	298	69.63
Stephen Saint (L) . . . . .	130	30.37

## COUNTY CLERK AND RECORDER

(Vote for One) 1

Sheila Reiner (R) . . . . .	322	100.00
-----------------------------	-----	--------

## COUNTY TREASURER

(Vote for One) 1

Janice Rich (R) . . . . .	333	100.00
---------------------------	-----	--------

## COUNTY ASSESSOR

(Vote for One) 1

Barbara A. Brewer (R) . . . . .	313	100.00
---------------------------------	-----	--------

## COUNTY SHERIFF

(Vote for One) 1

Stan Hilkey (R) . . . . .	337	100.00
---------------------------	-----	--------

## COUNTY SURVEYOR

(Vote for One) 1

Patrick R. Green (D) . . . . .	363	100.00
--------------------------------	-----	--------

## COUNTY CORONER

(Vote for One) 1

Dean Havlik (D) . . . . .	370	100.00
---------------------------	-----	--------

## PRECINCT REPORT

2010 GENERAL ELECTION  
MESA COUNTY, COLORADO  
NOVEMBER 2, 2010

## OFFICIAL RESULTS

RUN DATE:11/16/10 12:31 PM

0020 3075439020

VOTES PERCENT

VOTES PERCENT

## Supreme Court Justice - Bender

(Vote for One) 1

YES . . . . .	282	64.24
NO. . . . .	157	35.76

## Mesa County Judge - Raam

(Vote for One) 1

YES . . . . .	293	69.10
NO. . . . .	131	30.90

## Supreme Court Justice - Martinez

(Vote for One) 1

YES . . . . .	278	63.62
NO. . . . .	159	36.38

## Amendment P (CONSTITUTIONAL)

(Vote for One) 1

YES . . . . .	153	31.42
NO. . . . .	334	68.58

## Supreme Court Justice - Rice

(Vote for One) 1

YES . . . . .	281	64.75
NO. . . . .	153	35.25

## Amendment Q (CONSTITUTIONAL)

(Vote for One) 1

YES . . . . .	234	47.46
NO. . . . .	259	52.54

## Appeals Judge - Dailey

(Vote for One) 1

YES . . . . .	300	69.93
NO. . . . .	129	30.07

## Amendment R (CONSTITUTIONAL)

(Vote for One) 1

YES . . . . .	159	33.06
NO. . . . .	322	66.94

## Appeals Judge - Gabriel

(Vote for One) 1

YES . . . . .	289	69.30
NO. . . . .	128	30.70

## Amendment 60 (CONSTITUTIONAL)

(Vote for One) 1

YES . . . . .	126	24.42
NO. . . . .	390	75.58

## Appeals Judge - Lichtenstein

(Vote for One) 1

YES . . . . .	295	69.91
NO. . . . .	127	30.09

## Amendment 61 (CONSTITUTIONAL)

(Vote for One) 1

YES . . . . .	161	29.93
NO. . . . .	377	70.07

## Appeals Judge - Richman

(Vote for One) 1

YES . . . . .	283	67.70
NO. . . . .	135	32.30

## Amendment 62 (CONSTITUTIONAL)

(Vote for One) 1

YES . . . . .	134	24.91
NO. . . . .	404	75.09

## 21st District Judge - Gurley

(Vote for One) 1

YES . . . . .	298	70.62
NO. . . . .	124	29.38

## Amendment 63 (CONSTITUTIONAL)

(Vote for One) 1

YES . . . . .	215	41.11
NO. . . . .	308	58.89

## 21st District Judge - Robison

(Vote for One) 1

YES . . . . .	287	68.17
NO. . . . .	134	31.83

## Proposition 101 (STATUTORY)

(Vote for One) 1

YES . . . . .	172	32.45
NO. . . . .	358	67.55

## PRECINCT REPORT

2010 GENERAL ELECTION  
MESA COUNTY, COLORADO  
NOVEMBER 2, 2010

OFFICIAL RESULTS

RUN DATE:11/16/10 12:31 PM

0020 3075439020

VOTES PERCENT

## Proposition 102 (STATUTORY)

(Vote for One) 1

YES . . . . .	195	37.94
NO. . . . .	319	62.06

## Referred Measure 1A

(Vote for One) 1

YES . . . . .	177	33.08
NO. . . . .	358	66.92

## PRECINCT REPORT

2010 GENERAL ELECTION  
MESA COUNTY, COLORADO  
NOVEMBER 2, 2010

## OFFICIAL RESULTS

RUN DATE:11/16/10 12:31 PM

0021 3075439021

	VOTES	PERCENT
REGISTERED VOTERS - TOTAL . . . . .	719	
BALLOTS CAST - TOTAL . . . . .	496	
VOTER TURNOUT - TOTAL . . . . .		68.98

## UNITED STATES SENATOR

(Vote for One) 1

Ken Buck (R) . . . . .	158	32.78
Michael F. Bennet (D) . . . . .	274	56.85
Bob Kinsey (G) . . . . .	23	4.77
Maclyn "Mac" Stringer (L) . . . . .	7	1.45
Charley Miller (U) . . . . .	5	1.04
J. Moromisato (U) . . . . .	5	1.04
Jason Napolitano (IR) . . . . .	10	2.07
WRITE-IN. . . . .	0	

## REPRESENTATIVE TO THE 112TH

## UNITED STATES CONGRESS - DIST 3

(Vote for One) 1

John Salazar (D) . . . . .	280	57.26
Scott R. Tipton (R) . . . . .	170	34.76
Gregory Gilman (L) . . . . .	19	3.89
Jake Segrest (U) . . . . .	19	3.89
WRITE-IN. . . . .	1	.20

## GOVERNOR / LIEUTENANT GOVERNOR

(Vote for One) 1

John Hickenlooper / Joseph Garcia (D) . . . . .	289	60.33
Dan Maes / Tambor Williams (R) . . . . .	43	8.98
Jaimes Brown / Ken Wyble (L) . . . . .	13	2.71
Tom Tancredo / Pat Miller (AC) . . . . .	122	25.47
Jason R. Clark / Victoria A. Adams (U) . . . . .	6	1.25
Paul Noel Fiorino /Heather A. McKibben (U) . . . . .	3	.63
WRITE-IN. . . . .	3	.63

## SECRETARY OF STATE

(Vote for One) 1

Scott Gessler (R) . . . . .	134	27.97
Bernie Buescher (D) . . . . .	307	64.09
Amanda Campbell (AC) . . . . .	38	7.93

## STATE TREASURER

(Vote for One) 1

Walker Stapleton (R) . . . . .	190	41.58
Cary Kennedy (D) . . . . .	267	58.42

## ATTORNEY GENERAL

(Vote for One) 1

Stan Garnett (D) . . . . .	262	56.59
John Suthers (R) . . . . .	201	43.41

REGENT OF THE UNIVERSITY OF  
COLORADO - AT LARGE

(Vote for One) 1

Melissa Hart (D) . . . . .	243	54.00
Steve Bosley (R) . . . . .	163	36.22
Jesse B. Wallace (L) . . . . .	44	9.78

## STATE SENATE - DISTRICT 7

(Vote for One) 1

Steve King (R) . . . . .	188	39.58
Claudette J. Konola (D) . . . . .	253	53.26
Gilbert R. Fuller (L) . . . . .	34	7.16

## STATE REPRESENTATIVE - DISTRICT 54

(Vote for One) 1

Ray Scott (R) . . . . .	268	100.00
-------------------------	-----	--------

## COUNTY COMMISSIONER

(Vote for One) 1

Steven Acquafresca (R) . . . . .	244	62.40
Stephen Saint (L) . . . . .	147	37.60

## COUNTY CLERK AND RECORDER

(Vote for One) 1

Sheila Reiner (R) . . . . .	285	100.00
-----------------------------	-----	--------

## COUNTY TREASURER

(Vote for One) 1

Janice Rich (R) . . . . .	293	100.00
---------------------------	-----	--------

## COUNTY ASSESSOR

(Vote for One) 1

Barbara A. Brewer (R) . . . . .	286	100.00
---------------------------------	-----	--------

## COUNTY SHERIFF

(Vote for One) 1

Stan Hilkey (R) . . . . .	285	100.00
---------------------------	-----	--------

## COUNTY SURVEYOR

(Vote for One) 1

Patrick R. Green (D) . . . . .	334	100.00
--------------------------------	-----	--------

## COUNTY CORONER

(Vote for One) 1

Dean Havlik (D) . . . . .	338	100.00
---------------------------	-----	--------

## PRECINCT REPORT

2010 GENERAL ELECTION  
MESA COUNTY, COLORADO  
NOVEMBER 2, 2010

## OFFICIAL RESULTS

RUN DATE:11/16/10 12:31 PM

0021 3075439021

	VOTES	PERCENT		VOTES	PERCENT
Supreme Court Justice - Bender (Vote for One) 1			Mesa County Judge - Raaum (Vote for One) 1		
YES . . . . .	250	63.29	YES . . . . .	267	68.11
NO. . . . .	145	36.71	NO. . . . .	125	31.89
Supreme Court Justice - Martinez (Vote for One) 1			Amendment P (CONSTITUTIONAL) (Vote for One) 1		
YES . . . . .	255	65.05	YES . . . . .	143	32.95
NO. . . . .	137	34.95	NO. . . . .	291	67.05
Supreme Court Justice - Rice (Vote for One) 1			Amendment Q (CONSTITUTIONAL) (Vote for One) 1		
YES . . . . .	254	64.80	YES . . . . .	234	52.47
NO. . . . .	138	35.20	NO. . . . .	212	47.53
Appeals Judge - Dailey (Vote for One) 1			Amendment R (CONSTITUTIONAL) (Vote for One) 1		
YES . . . . .	256	67.02	YES . . . . .	151	34.55
NO. . . . .	126	32.98	NO. . . . .	286	65.45
Appeals Judge - Gabriel (Vote for One) 1			Amendment 60 (CONSTITUTIONAL) (Vote for One) 1		
YES . . . . .	253	66.58	YES . . . . .	121	25.91
NO. . . . .	127	33.42	NO. . . . .	346	74.09
Appeals Judge - Lichtenstein (Vote for One) 1			Amendment 61 (CONSTITUTIONAL) (Vote for One) 1		
YES . . . . .	262	68.41	YES . . . . .	140	28.34
NO. . . . .	121	31.59	NO. . . . .	354	71.66
Appeals Judge - Richman (Vote for One) 1			Amendment 62 (CONSTITUTIONAL) (Vote for One) 1		
YES . . . . .	245	65.16	YES . . . . .	125	25.41
NO. . . . .	131	34.84	NO. . . . .	367	74.59
21st District Judge - Gurley (Vote for One) 1			Amendment 63 (CONSTITUTIONAL) (Vote for One) 1		
YES . . . . .	273	69.82	YES . . . . .	200	42.19
NO. . . . .	118	30.18	NO. . . . .	274	57.81
21st District Judge - Robison (Vote for One) 1			Proposition 101 (STATUTORY) (Vote for One) 1		
YES . . . . .	251	64.36	YES . . . . .	150	30.93
NO. . . . .	139	35.64	NO. . . . .	335	69.07

PRECINCT REPORT

2010 GENERAL ELECTION  
MESA COUNTY, COLORADO  
NOVEMBER 2, 2010

OFFICIAL RESULTS

RUN DATE:11/16/10 12:31 PM

0021 3075439021

VOTES PERCENT

Proposition 102 (STATUTORY)

(Vote for One) 1

YES . . . . .	175	37.31
NO. . . . .	294	62.69

Referred Measure 1A

(Vote for One) 1

YES . . . . .	156	31.52
NO. . . . .	339	68.48

## PRECINCT REPORT

2010 GENERAL ELECTION  
MESA COUNTY, COLORADO  
NOVEMBER 2, 2010

## OFFICIAL RESULTS

RUN DATE:11/16/10 12:31 PM

0022 3075439022

	VOTES	PERCENT
REGISTERED VOTERS - TOTAL . . . . .	1185	
BALLOTS CAST - TOTAL . . . . .	826	
VOTER TURNOUT - TOTAL . . . . .		69.70

## UNITED STATES SENATOR

(Vote for One) 1

Ken Buck (R) . . . . .	511	62.78
Michael F. Bennet (D) . . . . .	221	27.15
Bob Kinsey (G) . . . . .	34	4.18
Maclyn "Mac" Stringer (L) . . . . .	17	2.09
Charley Miller (U) . . . . .	16	1.97
J. Moromisato (U) . . . . .	5	.61
Jason Napolitano (IR) . . . . .	10	1.23
WRITE-IN. . . . .	0	

## REPRESENTATIVE TO THE 112TH

UNITED STATES CONGRESS - DIST 3

(Vote for One) 1

John Salazar (D) . . . . .	234	28.75
Scott R. Tipton (R) . . . . .	522	64.13
Gregory Gilman (L) . . . . .	27	3.32
Jake Segrest (U) . . . . .	31	3.81
WRITE-IN. . . . .	0	

## GOVERNOR / LIEUTENANT GOVERNOR

(Vote for One) 1

John Hickenlooper / Joseph Garcia (D) . . . . .	234	29.29
Dan Maes / Tambor Williams (R) . . . . .	177	22.15
Jaimes Brown / Ken Wyble (L) . . . . .	17	2.13
Tom Tancredo / Pat Miller (AC) . . . . .	351	43.93
Jason R. Clark / Victoria A. Adams (U) . . . . .	17	2.13
Paul Noel Fiorino /Heather A. McKibben (U) . . . . .	3	.38
WRITE-IN. . . . .	0	

## SECRETARY OF STATE

(Vote for One) 1

Scott Gessler (R) . . . . .	453	56.55
Bernie Buescher (D) . . . . .	280	34.96
Amanda Campbell (AC) . . . . .	68	8.49

## STATE TREASURER

(Vote for One) 1

Walker Stapleton (R) . . . . .	560	72.35
Cary Kennedy (D) . . . . .	214	27.65

## ATTORNEY GENERAL

(Vote for One) 1

Stan Garnett (D) . . . . .	236	29.99
John Suthers (R) . . . . .	551	70.01

REGENT OF THE UNIVERSITY OF  
COLORADO - AT LARGE

(Vote for One) 1

Melissa Hart (D) . . . . .	221	28.37
Steve Bosley (R) . . . . .	480	61.62
Jesse B. Wallace (L) . . . . .	78	10.01

## STATE SENATE - DISTRICT 7

(Vote for One) 1

Steve King (R) . . . . .	566	70.84
Claudette J. Konola (D) . . . . .	181	22.65
Gilbert R. Fuller (L) . . . . .	52	6.51

## STATE REPRESENTATIVE - DISTRICT 54

(Vote for One) 1

Ray Scott (R) . . . . .	647	100.00
-------------------------	-----	--------

## COUNTY COMMISSIONER

(Vote for One) 1

Steven Acquafresca (R) . . . . .	551	74.66
Stephen Saint (L) . . . . .	187	25.34

## COUNTY CLERK AND RECORDER

(Vote for One) 1

Sheila Reiner (R) . . . . .	660	100.00
-----------------------------	-----	--------

## COUNTY TREASURER

(Vote for One) 1

Janice Rich (R) . . . . .	667	100.00
---------------------------	-----	--------

## COUNTY ASSESSOR

(Vote for One) 1

Barbara A. Brewer (R) . . . . .	639	100.00
---------------------------------	-----	--------

## COUNTY SHERIFF

(Vote for One) 1

Stan Hilkey (R) . . . . .	652	100.00
---------------------------	-----	--------

## COUNTY SURVEYOR

(Vote for One) 1

Patrick R. Green (D) . . . . .	520	100.00
--------------------------------	-----	--------

## COUNTY CORONER

(Vote for One) 1

Dean Havlik (D) . . . . .	526	100.00
---------------------------	-----	--------

## PRECINCT REPORT

2010 GENERAL ELECTION  
MESA COUNTY, COLORADO  
NOVEMBER 2, 2010

## OFFICIAL RESULTS

RUN DATE:11/16/10 12:31 PM

0022 3075439022

VOTES PERCENT

VOTES PERCENT

Supreme Court Justice - Bender

(Vote for One) 1

YES . . . . . 376 53.56

NO. . . . . 326 46.44

Mesa County Judge - Raam

(Vote for One) 1

YES . . . . . 433 62.03

NO. . . . . 265 37.97

Supreme Court Justice - Martinez

(Vote for One) 1

YES . . . . . 362 51.94

NO. . . . . 335 48.06

Amendment P (CONSTITUTIONAL)

(Vote for One) 1

YES . . . . . 219 29.08

NO. . . . . 534 70.92

Supreme Court Justice - Rice

(Vote for One) 1

YES . . . . . 387 54.97

NO. . . . . 317 45.03

Amendment Q (CONSTITUTIONAL)

(Vote for One) 1

YES . . . . . 379 49.74

NO. . . . . 383 50.26

Appeals Judge - Dailey

(Vote for One) 1

YES . . . . . 402 58.18

NO. . . . . 289 41.82

Amendment R (CONSTITUTIONAL)

(Vote for One) 1

YES . . . . . 295 39.44

NO. . . . . 453 60.56

Appeals Judge - Gabriel

(Vote for One) 1

YES . . . . . 393 57.71

NO. . . . . 288 42.29

Amendment 60 (CONSTITUTIONAL)

(Vote for One) 1

YES . . . . . 324 40.25

NO. . . . . 481 59.75

Appeals Judge - Lichtenstein

(Vote for One) 1

YES . . . . . 396 57.89

NO. . . . . 288 42.11

Amendment 61 (CONSTITUTIONAL)

(Vote for One) 1

YES . . . . . 333 41.42

NO. . . . . 471 58.58

Appeals Judge - Richman

(Vote for One) 1

YES . . . . . 382 56.85

NO. . . . . 290 43.15

Amendment 62 (CONSTITUTIONAL)

(Vote for One) 1

YES . . . . . 329 41.80

NO. . . . . 458 58.20

21st District Judge - Gurley

(Vote for One) 1

YES . . . . . 420 61.49

NO. . . . . 263 38.51

Amendment 63 (CONSTITUTIONAL)

(Vote for One) 1

YES . . . . . 488 61.85

NO. . . . . 301 38.15

21st District Judge - Robison

(Vote for One) 1

YES . . . . . 415 60.67

NO. . . . . 269 39.33

Proposition 101 (STATUTORY)

(Vote for One) 1

YES . . . . . 388 48.32

NO. . . . . 415 51.68



PRECINCT REPORT

2010 GENERAL ELECTION  
MESA COUNTY, COLORADO  
NOVEMBER 2, 2010

OFFICIAL RESULTS

RUN DATE:11/16/10 12:31 PM

0022 3075439022

VOTES PERCENT

Proposition 102 (STATUTORY)

(Vote for One) 1

YES . . . . .	360	46.33
NO. . . . .	417	53.67

Referred Measure 1A

(Vote for One) 1

YES . . . . .	378	47.55
NO. . . . .	417	52.45

## PRECINCT REPORT

2010 GENERAL ELECTION  
MESA COUNTY, COLORADO  
NOVEMBER 2, 2010

## OFFICIAL RESULTS

RUN DATE:11/16/10 12:31 PM

0023 3075439023

	VOTES	PERCENT
REGISTERED VOTERS - TOTAL . . . . .	972	
BALLOTS CAST - TOTAL . . . . .	650	
VOTER TURNOUT - TOTAL . . . . .		66.87

## UNITED STATES SENATOR

	VOTES	PERCENT
(Vote for One) 1		
Ken Buck (R) . . . . .	342	54.03
Michael F. Bennet (D) . . . . .	211	33.33
Bob Kinsey (G) . . . . .	31	4.90
Maclyn "Mac" Stringer (L) . . . . .	20	3.16
Charley Miller (U) . . . . .	10	1.58
J. Moromisato (U) . . . . .	8	1.26
Jason Napolitano (IR) . . . . .	11	1.74
WRITE-IN. . . . .	0	

REPRESENTATIVE TO THE 112TH  
UNITED STATES CONGRESS - DIST 3

	VOTES	PERCENT
(Vote for One) 1		
John Salazar (D) . . . . .	220	34.43
Scott R. Tipton (R) . . . . .	350	54.77
Gregory Gilman (L) . . . . .	33	5.16
Jake Segrest (U) . . . . .	35	5.48
WRITE-IN. . . . .	1	.16

## GOVERNOR / LIEUTENANT GOVERNOR

	VOTES	PERCENT
(Vote for One) 1		
John Hickenlooper / Joseph Garcia (D) . .	232	36.36
Dan Maes / Tambor Williams (R) . . . . .	131	20.53
Jaimes Brown / Ken Wyble (L) . . . . .	8	1.25
Tom Tancredo / Pat Miller (AC) . . . . .	248	38.87
Jason R. Clark / Victoria A. Adams (U)	10	1.57
Paul Noel Fiorino /Heather A. McKibben (U)	6	.94
WRITE-IN. . . . .	3	.47

## SECRETARY OF STATE

	VOTES	PERCENT
(Vote for One) 1		
Scott Gessler (R) . . . . .	287	45.05
Bernie Buescher (D) . . . . .	283	44.43
Amanda Campbell (AC) . . . . .	67	10.52

## STATE TREASURER

	VOTES	PERCENT
(Vote for One) 1		
Walker Stapleton (R) . . . . .	379	62.96
Cary Kennedy (D) . . . . .	223	37.04

## ATTORNEY GENERAL

	VOTES	PERCENT
(Vote for One) 1		
Stan Garnett (D) . . . . .	210	33.93
John Suthers (R) . . . . .	409	66.07

REGENT OF THE UNIVERSITY OF  
COLORADO - AT LARGE

	VOTES	PERCENT
(Vote for One) 1		
Melissa Hart (D) . . . . .	209	34.15
Steve Bosley (R) . . . . .	334	54.58
Jesse B. Wallace (L) . . . . .	69	11.27

## STATE SENATE - DISTRICT 7

	VOTES	PERCENT
(Vote for One) 1		
Steve King (R) . . . . .	401	63.15
Claudette J. Konola (D) . . . . .	194	30.55
Gilbert R. Fuller (L) . . . . .	40	6.30

## STATE REPRESENTATIVE - DISTRICT 54

	VOTES	PERCENT
(Vote for One) 1		
Ray Scott (R) . . . . .	469	100.00

## COUNTY COMMISSIONER

	VOTES	PERCENT
(Vote for One) 1		
Steven Acquafresca (R) . . . . .	406	70.00
Stephen Saint (L) . . . . .	174	30.00

## COUNTY CLERK AND RECORDER

	VOTES	PERCENT
(Vote for One) 1		
Sheila Reiner (R) . . . . .	479	100.00

## COUNTY TREASURER

	VOTES	PERCENT
(Vote for One) 1		
Janice Rich (R) . . . . .	489	100.00

## COUNTY ASSESSOR

	VOTES	PERCENT
(Vote for One) 1		
Barbara A. Brewer (R) . . . . .	476	100.00

## COUNTY SHERIFF

	VOTES	PERCENT
(Vote for One) 1		
Stan Hilkey (R) . . . . .	487	100.00

## COUNTY SURVEYOR

	VOTES	PERCENT
(Vote for One) 1		
Patrick R. Green (D) . . . . .	410	100.00

## COUNTY CORONER

	VOTES	PERCENT
(Vote for One) 1		
Dean Havlik (D) . . . . .	423	100.00

## PRECINCT REPORT

2010 GENERAL ELECTION  
MESA COUNTY, COLORADO  
NOVEMBER 2, 2010

## OFFICIAL RESULTS

RUN DATE:11/16/10 12:31 PM

0023 3075439023

VOTES PERCENT

VOTES PERCENT

## Supreme Court Justice - Bender

(Vote for One) 1

YES . . . . .	340	61.59
NO. . . . .	212	38.41

## Mesa County Judge - Raaum

(Vote for One) 1

YES . . . . .	371	67.70
NO. . . . .	177	32.30

## Supreme Court Justice - Martinez

(Vote for One) 1

YES . . . . .	323	58.73
NO. . . . .	227	41.27

## Amendment P (CONSTITUTIONAL)

(Vote for One) 1

YES . . . . .	155	25.92
NO. . . . .	443	74.08

## Supreme Court Justice - Rice

(Vote for One) 1

YES . . . . .	339	62.09
NO. . . . .	207	37.91

## Amendment Q (CONSTITUTIONAL)

(Vote for One) 1

YES . . . . .	241	39.90
NO. . . . .	363	60.10

## Appeals Judge - Dailey

(Vote for One) 1

YES . . . . .	360	66.06
NO. . . . .	185	33.94

## Amendment R (CONSTITUTIONAL)

(Vote for One) 1

YES . . . . .	201	34.36
NO. . . . .	384	65.64

## Appeals Judge - Gabriel

(Vote for One) 1

YES . . . . .	347	64.62
NO. . . . .	190	35.38

## Amendment 60 (CONSTITUTIONAL)

(Vote for One) 1

YES . . . . .	218	35.16
NO. . . . .	402	64.84

## Appeals Judge - Lichtenstein

(Vote for One) 1

YES . . . . .	345	63.89
NO. . . . .	195	36.11

## Amendment 61 (CONSTITUTIONAL)

(Vote for One) 1

YES . . . . .	240	37.56
NO. . . . .	399	62.44

## Appeals Judge - Richman

(Vote for One) 1

YES . . . . .	349	64.75
NO. . . . .	190	35.25

## Amendment 62 (CONSTITUTIONAL)

(Vote for One) 1

YES . . . . .	228	36.02
NO. . . . .	405	63.98

## 21st District Judge - Gurley

(Vote for One) 1

YES . . . . .	372	68.89
NO. . . . .	168	31.11

## Amendment 63 (CONSTITUTIONAL)

(Vote for One) 1

YES . . . . .	332	52.61
NO. . . . .	299	47.39

## 21st District Judge - Robison

(Vote for One) 1

YES . . . . .	350	64.10
NO. . . . .	196	35.90

## Proposition 101 (STATUTORY)

(Vote for One) 1

YES . . . . .	279	44.29
NO. . . . .	351	55.71

RUN DATE:11/16/10 12:31 PM

0023 3075439023

VOTES PERCENT

Proposition 102 (STATUTORY)

(Vote for One) 1

YES	. . . . .	240	39.34
NO.	. . . . .	370	60.66

Referred Measure 1A

(Vote for One) 1

YES	. . . . .	251	39.22
NO.	. . . . .	389	60.78

## PRECINCT REPORT

2010 GENERAL ELECTION  
MESA COUNTY, COLORADO  
NOVEMBER 2, 2010

## OFFICIAL RESULTS

RUN DATE:11/16/10 12:31 PM

0024 3075439024

	VOTES	PERCENT
REGISTERED VOTERS - TOTAL . . . . .	791	
BALLOTS CAST - TOTAL . . . . .	545	
VOTER TURNOUT - TOTAL . . . . .		68.90

## UNITED STATES SENATOR

	VOTES	PERCENT
(Vote for One) 1		
Ken Buck (R) . . . . .	294	54.65
Michael F. Bennet (D) . . . . .	181	33.64
Bob Kinsey (G) . . . . .	29	5.39
Maclyn "Mac" Stringer (L) . . . . .	11	2.04
Charley Miller (U) . . . . .	13	2.42
J. Moromiso (U) . . . . .	3	.56
Jason Napolitano (IR) . . . . .	7	1.30
WRITE-IN. . . . .	0	

REPRESENTATIVE TO THE 112TH  
UNITED STATES CONGRESS - DIST 3

	VOTES	PERCENT
(Vote for One) 1		
John Salazar (D) . . . . .	186	34.70
Scott R. Tipton (R) . . . . .	312	58.21
Gregory Gilman (L) . . . . .	20	3.73
Jake Segrest (U) . . . . .	18	3.36
WRITE-IN. . . . .	0	

## GOVERNOR / LIEUTENANT GOVERNOR

	VOTES	PERCENT
(Vote for One) 1		
John Hickenlooper / Joseph Garcia (D) . . . . .	205	38.32
Dan Maes / Tambor Williams (R) . . . . .	96	17.94
Jaimes Brown / Ken Wyble (L) . . . . .	11	2.06
Tom Tancredo / Pat Miller (AC) . . . . .	207	38.69
Jason R. Clark / Victoria A. Adams (U) . . . . .	14	2.62
Paul Noel Fiorino /Heather A. McKibben (U) . . . . .	2	.37
WRITE-IN. . . . .	0	

## SECRETARY OF STATE

	VOTES	PERCENT
(Vote for One) 1		
Scott Gessler (R) . . . . .	244	45.95
Bernie Buescher (D) . . . . .	234	44.07
Amanda Campbell (AC) . . . . .	53	9.98

## STATE TREASURER

	VOTES	PERCENT
(Vote for One) 1		
Walker Stapleton (R) . . . . .	315	63.13
Cary Kennedy (D) . . . . .	184	36.87

## ATTORNEY GENERAL

	VOTES	PERCENT
(Vote for One) 1		
Stan Garnett (D) . . . . .	167	32.30
John Suthers (R) . . . . .	350	67.70

VOTES	PERCENT
-------	---------

REGENT OF THE UNIVERSITY OF  
COLORADO - AT LARGE

(Vote for One) 1		
Melissa Hart (D) . . . . .	164	31.84
Steve Bosley (R) . . . . .	301	58.45
Jesse B. Wallace (L) . . . . .	50	9.71

## STATE SENATE - DISTRICT 7

	VOTES	PERCENT
(Vote for One) 1		
Steve King (R) . . . . .	354	66.29
Claudette J. Konola (D) . . . . .	149	27.90
Gilbert R. Fuller (L) . . . . .	31	5.81

## STATE REPRESENTATIVE - DISTRICT 54

	VOTES	PERCENT
(Vote for One) 1		
Ray Scott (R) . . . . .	409	100.00

## COUNTY COMMISSIONER

	VOTES	PERCENT
(Vote for One) 1		
Steven Acquafresca (R) . . . . .	358	74.74
Stephen Saint (L) . . . . .	121	25.26

## COUNTY CLERK AND RECORDER

	VOTES	PERCENT
(Vote for One) 1		
Sheila Reiner (R) . . . . .	419	100.00

## COUNTY TREASURER

	VOTES	PERCENT
(Vote for One) 1		
Janice Rich (R) . . . . .	437	100.00

## COUNTY ASSESSOR

	VOTES	PERCENT
(Vote for One) 1		
Barbara A. Brewer (R) . . . . .	429	100.00

## COUNTY SHERIFF

	VOTES	PERCENT
(Vote for One) 1		
Stan Hilkey (R) . . . . .	434	100.00

## COUNTY SURVEYOR

	VOTES	PERCENT
(Vote for One) 1		
Patrick R. Green (D) . . . . .	372	100.00

## COUNTY CORONER

	VOTES	PERCENT
(Vote for One) 1		
Dean Havlik (D) . . . . .	385	100.00

## PRECINCT REPORT

2010 GENERAL ELECTION  
MESA COUNTY, COLORADO  
NOVEMBER 2, 2010

## OFFICIAL RESULTS

RUN DATE:11/16/10 12:31 PM

0024 3075439024

VOTES PERCENT

VOTES PERCENT

## Supreme Court Justice - Bender

(Vote for One) 1

YES . . . . .	266	56.72
NO. . . . .	203	43.28

## Mesa County Judge - Raam

(Vote for One) 1

YES . . . . .	289	61.75
NO. . . . .	179	38.25

## Supreme Court Justice - Martinez

(Vote for One) 1

YES . . . . .	248	53.45
NO. . . . .	216	46.55

## Amendment P (CONSTITUTIONAL)

(Vote for One) 1

YES . . . . .	133	26.87
NO. . . . .	362	73.13

## Supreme Court Justice - Rice

(Vote for One) 1

YES . . . . .	260	56.28
NO. . . . .	202	43.72

## Amendment Q (CONSTITUTIONAL)

(Vote for One) 1

YES . . . . .	236	47.58
NO. . . . .	260	52.42

## Appeals Judge - Dailey

(Vote for One) 1

YES . . . . .	272	59.65
NO. . . . .	184	40.35

## Amendment R (CONSTITUTIONAL)

(Vote for One) 1

YES . . . . .	171	35.33
NO. . . . .	313	64.67

## Appeals Judge - Gabriel

(Vote for One) 1

YES . . . . .	273	60.00
NO. . . . .	182	40.00

## Amendment 60 (CONSTITUTIONAL)

(Vote for One) 1

YES . . . . .	187	36.10
NO. . . . .	331	63.90

## Appeals Judge - Lichtenstein

(Vote for One) 1

YES . . . . .	264	58.28
NO. . . . .	189	41.72

## Amendment 61 (CONSTITUTIONAL)

(Vote for One) 1

YES . . . . .	197	37.17
NO. . . . .	333	62.83

## Appeals Judge - Richman

(Vote for One) 1

YES . . . . .	254	55.95
NO. . . . .	200	44.05

## Amendment 62 (CONSTITUTIONAL)

(Vote for One) 1

YES . . . . .	175	33.85
NO. . . . .	342	66.15

## 21st District Judge - Gurley

(Vote for One) 1

YES . . . . .	290	62.63
NO. . . . .	173	37.37

## Amendment 63 (CONSTITUTIONAL)

(Vote for One) 1

YES . . . . .	284	54.51
NO. . . . .	237	45.49

## 21st District Judge - Robison

(Vote for One) 1

YES . . . . .	290	61.83
NO. . . . .	179	38.17

## Proposition 101 (STATUTORY)

(Vote for One) 1

YES . . . . .	227	42.59
NO. . . . .	306	57.41

PRECINCT REPORT

2010 GENERAL ELECTION  
MESA COUNTY, COLORADO  
NOVEMBER 2, 2010

OFFICIAL RESULTS

RUN DATE:11/16/10 12:31 PM

0024 3075439024

VOTES PERCENT

Proposition 102 (STATUTORY)

(Vote for One) 1

YES . . . . .	226	43.97
NO. . . . .	288	56.03

Referred Measure 1A

(Vote for One) 1

YES . . . . .	231	44.00
NO. . . . .	294	56.00

## PRECINCT REPORT

2010 GENERAL ELECTION  
MESA COUNTY, COLORADO  
NOVEMBER 2, 2010

## OFFICIAL RESULTS

RUN DATE:11/16/10 12:31 PM

0025 3075439025

	VOTES	PERCENT
REGISTERED VOTERS - TOTAL . . . . .	814	
BALLOTS CAST - TOTAL . . . . .	603	
VOTER TURNOUT - TOTAL . . . . .		74.08

## UNITED STATES SENATOR

	VOTES	PERCENT
(Vote for One) 1		
Ken Buck (R) . . . . .	355	59.97
Michael F. Bennet (D) . . . . .	187	31.59
Bob Kinsey (G) . . . . .	15	2.53
Maclyn "Mac" Stringer (L) . . . . .	9	1.52
Charley Miller (U) . . . . .	9	1.52
J. Moromisato (U) . . . . .	10	1.69
Jason Napolitano (IR) . . . . .	7	1.18
WRITE-IN. . . . .	0	

## REPRESENTATIVE TO THE 112TH

## UNITED STATES CONGRESS - DIST 3

	VOTES	PERCENT
(Vote for One) 1		
John Salazar (D) . . . . .	178	30.02
Scott R. Tipton (R) . . . . .	375	63.24
Gregory Gilman (L) . . . . .	21	3.54
Jake Segrest (U) . . . . .	19	3.20
WRITE-IN. . . . .	0	

## GOVERNOR / LIEUTENANT GOVERNOR

	VOTES	PERCENT
(Vote for One) 1		
John Hickenlooper / Joseph Garcia (D) . .	203	34.47
Dan Maes / Tambor Williams (R) . . . . .	119	20.20
Jaimes Brown / Ken Wyble (L) . . . . .	5	.85
Tom Tancredo / Pat Miller (AC) . . . . .	251	42.61
Jason R. Clark / Victoria A. Adams (U)	7	1.19
Paul Noel Fiorino /Heather A. McKibben (U)	4	.68
WRITE-IN. . . . .	0	

## SECRETARY OF STATE

	VOTES	PERCENT
(Vote for One) 1		
Scott Gessler (R) . . . . .	305	51.87
Bernie Buescher (D) . . . . .	236	40.14
Amanda Campbell (AC) . . . . .	47	7.99

## STATE TREASURER

	VOTES	PERCENT
(Vote for One) 1		
Walker Stapleton (R) . . . . .	394	70.61
Cary Kennedy (D) . . . . .	164	29.39

## ATTORNEY GENERAL

	VOTES	PERCENT
(Vote for One) 1		
Stan Garnett (D) . . . . .	159	27.41
John Suthers (R) . . . . .	421	72.59

REGENT OF THE UNIVERSITY OF  
COLORADO - AT LARGE

	VOTES	PERCENT
(Vote for One) 1		
Melissa Hart (D) . . . . .	178	31.34
Steve Bosley (R) . . . . .	348	61.27
Jesse B. Wallace (L) . . . . .	42	7.39

## STATE SENATE - DISTRICT 7

	VOTES	PERCENT
(Vote for One) 1		
Steve King (R) . . . . .	395	67.41
Claudette J. Konola (D) . . . . .	168	28.67
Gilbert R. Fuller (L) . . . . .	23	3.92

## STATE REPRESENTATIVE - DISTRICT 54

	VOTES	PERCENT
(Vote for One) 1		
Ray Scott (R) . . . . .	476	100.00

## COUNTY COMMISSIONER

	VOTES	PERCENT
(Vote for One) 1		
Steven Acquafresca (R) . . . . .	428	78.82
Stephen Saint (L) . . . . .	115	21.18

## COUNTY CLERK AND RECORDER

	VOTES	PERCENT
(Vote for One) 1		
Sheila Reiner (R) . . . . .	489	100.00

## COUNTY TREASURER

	VOTES	PERCENT
(Vote for One) 1		
Janice Rich (R) . . . . .	484	100.00

## COUNTY ASSESSOR

	VOTES	PERCENT
(Vote for One) 1		
Barbara A. Brewer (R) . . . . .	478	100.00

## COUNTY SHERIFF

	VOTES	PERCENT
(Vote for One) 1		
Stan Hilkey (R) . . . . .	492	100.00

## COUNTY SURVEYOR

	VOTES	PERCENT
(Vote for One) 1		
Patrick R. Green (D) . . . . .	408	100.00

## COUNTY CORONER

	VOTES	PERCENT
(Vote for One) 1		
Dean Havlik (D) . . . . .	413	100.00



## PRECINCT REPORT

2010 GENERAL ELECTION  
MESA COUNTY, COLORADO  
NOVEMBER 2, 2010

## OFFICIAL RESULTS

RUN DATE:11/16/10 12:31 PM

0025 3075439025

VOTES PERCENT

VOTES PERCENT

## Supreme Court Justice - Bender

(Vote for One) 1

YES . . . . .	320	61.42
NO. . . . .	201	38.58

## Mesa County Judge - Raam

(Vote for One) 1

YES . . . . .	354	68.87
NO. . . . .	160	31.13

## Supreme Court Justice - Martinez

(Vote for One) 1

YES . . . . .	308	58.78
NO. . . . .	216	41.22

## Amendment P (CONSTITUTIONAL)

(Vote for One) 1

YES . . . . .	153	27.52
NO. . . . .	403	72.48

## Supreme Court Justice - Rice

(Vote for One) 1

YES . . . . .	323	61.64
NO. . . . .	201	38.36

## Amendment Q (CONSTITUTIONAL)

(Vote for One) 1

YES . . . . .	244	43.57
NO. . . . .	316	56.43

## Appeals Judge - Dailey

(Vote for One) 1

YES . . . . .	365	70.87
NO. . . . .	150	29.13

## Amendment R (CONSTITUTIONAL)

(Vote for One) 1

YES . . . . .	191	34.85
NO. . . . .	357	65.15

## Appeals Judge - Gabriel

(Vote for One) 1

YES . . . . .	346	67.45
NO. . . . .	167	32.55

## Amendment 60 (CONSTITUTIONAL)

(Vote for One) 1

YES . . . . .	199	34.25
NO. . . . .	382	65.75

## Appeals Judge - Lichtenstein

(Vote for One) 1

YES . . . . .	353	68.54
NO. . . . .	162	31.46

## Amendment 61 (CONSTITUTIONAL)

(Vote for One) 1

YES . . . . .	233	39.29
NO. . . . .	360	60.71

## Appeals Judge - Richman

(Vote for One) 1

YES . . . . .	338	65.76
NO. . . . .	176	34.24

## Amendment 62 (CONSTITUTIONAL)

(Vote for One) 1

YES . . . . .	220	37.80
NO. . . . .	362	62.20

## 21st District Judge - Gurley

(Vote for One) 1

YES . . . . .	363	71.04
NO. . . . .	148	28.96

## Amendment 63 (CONSTITUTIONAL)

(Vote for One) 1

YES . . . . .	330	56.41
NO. . . . .	255	43.59

## 21st District Judge - Robison

(Vote for One) 1

YES . . . . .	361	70.51
NO. . . . .	151	29.49

## Proposition 101 (STATUTORY)

(Vote for One) 1

YES . . . . .	248	41.89
NO. . . . .	344	58.11

PRECINCT REPORT

2010 GENERAL ELECTION  
MESA COUNTY, COLORADO  
NOVEMBER 2, 2010

OFFICIAL RESULTS

RUN DATE:11/16/10 12:31 PM

0025 3075439025

VOTES PERCENT

Proposition 102 (STATUTORY)

(Vote for One) 1

YES . . . . .	242	42.61
NO. . . . .	326	57.39

Referred Measure 1A

(Vote for One) 1

YES . . . . .	270	46.08
NO. . . . .	316	53.92

## PRECINCT REPORT

2010 GENERAL ELECTION  
MESA COUNTY, COLORADO  
NOVEMBER 2, 2010

## OFFICIAL RESULTS

RUN DATE:11/16/10 12:31 PM

0026 3075439026

	VOTES	PERCENT
REGISTERED VOTERS - TOTAL . . . . .	1139	
BALLOTS CAST - TOTAL . . . . .	900	
VOTER TURNOUT - TOTAL . . . . .		79.02

## UNITED STATES SENATOR

(Vote for One) 1

Ken Buck (R) . . . . .	555	62.36
Michael F. Bennet (D) . . . . .	255	28.65
Bob Kinsey (G) . . . . .	35	3.93
Maclyn "Mac" Stringer (L) . . . . .	13	1.46
Charley Miller (U) . . . . .	14	1.57
J. Moromisoato (U) . . . . .	5	.56
Jason Napolitano (IR) . . . . .	13	1.46
WRITE-IN. . . . .	0	

REPRESENTATIVE TO THE 112TH  
UNITED STATES CONGRESS - DIST 3

(Vote for One) 1

John Salazar (D) . . . . .	250	28.06
Scott R. Tipton (R) . . . . .	592	66.44
Gregory Gilman (L) . . . . .	25	2.81
Jake Segrest (U) . . . . .	24	2.69
WRITE-IN. . . . .	0	

## GOVERNOR / LIEUTENANT GOVERNOR

(Vote for One) 1

John Hickenlooper / Joseph Garcia (D) . . . . .	288	32.40
Dan Maes / Tambor Williams (R) . . . . .	192	21.60
Jaimes Brown / Ken Wyble (L) . . . . .	4	.45
Tom Tancredo / Pat Miller (AC) . . . . .	392	44.09
Jason R. Clark / Victoria A. Adams (U) . . . . .	9	1.01
Paul Noel Fiorino /Heather A. McKibben (U) . . . . .	4	.45
WRITE-IN. . . . .	0	

## SECRETARY OF STATE

(Vote for One) 1

Scott Gessler (R) . . . . .	503	56.71
Bernie Buescher (D) . . . . .	331	37.32
Amanda Campbell (AC) . . . . .	53	5.98

## STATE TREASURER

(Vote for One) 1

Walker Stapleton (R) . . . . .	602	71.24
Cary Kennedy (D) . . . . .	243	28.76

## ATTORNEY GENERAL

(Vote for One) 1

Stan Garnett (D) . . . . .	229	26.50
John Suthers (R) . . . . .	635	73.50

REGENT OF THE UNIVERSITY OF  
COLORADO - AT LARGE

(Vote for One) 1

Melissa Hart (D) . . . . .	231	27.57
Steve Bosley (R) . . . . .	559	66.71
Jesse B. Wallace (L) . . . . .	48	5.73

## STATE SENATE - DISTRICT 7

(Vote for One) 1

Steve King (R) . . . . .	628	70.80
Claudette J. Konola (D) . . . . .	221	24.92
Gilbert R. Fuller (L) . . . . .	38	4.28

## STATE REPRESENTATIVE - DISTRICT 54

(Vote for One) 1

Ray Scott (R) . . . . .	694	100.00
-------------------------	-----	--------

## COUNTY COMMISSIONER

(Vote for One) 1

Steven Acquafresca (R) . . . . .	639	80.08
Stephen Saint (L) . . . . .	159	19.92

## COUNTY CLERK AND RECORDER

(Vote for One) 1

Sheila Reiner (R) . . . . .	700	100.00
-----------------------------	-----	--------

## COUNTY TREASURER

(Vote for One) 1

Janice Rich (R) . . . . .	702	100.00
---------------------------	-----	--------

## COUNTY ASSESSOR

(Vote for One) 1

Barbara A. Brewer (R) . . . . .	683	100.00
---------------------------------	-----	--------

## COUNTY SHERIFF

(Vote for One) 1

Stan Hilkey (R) . . . . .	713	100.00
---------------------------	-----	--------

## COUNTY SURVEYOR

(Vote for One) 1

Patrick R. Green (D) . . . . .	547	100.00
--------------------------------	-----	--------

## COUNTY CORONER

(Vote for One) 1

Dean Havlik (D) . . . . .	569	100.00
---------------------------	-----	--------

## PRECINCT REPORT

2010 GENERAL ELECTION  
MESA COUNTY, COLORADO  
NOVEMBER 2, 2010

## OFFICIAL RESULTS

RUN DATE:11/16/10 12:31 PM

0026 3075439026

VOTES PERCENT

VOTES PERCENT

Supreme Court Justice - Bender

(Vote for One) 1

YES . . . . .	407	53.48
NO. . . . .	354	46.52

Mesa County Judge - Raaum

(Vote for One) 1

YES . . . . .	491	65.38
NO. . . . .	260	34.62

Supreme Court Justice - Martinez

(Vote for One) 1

YES . . . . .	392	51.51
NO. . . . .	369	48.49

Amendment P (CONSTITUTIONAL)

(Vote for One) 1

YES . . . . .	208	25.21
NO. . . . .	617	74.79

Supreme Court Justice - Rice

(Vote for One) 1

YES . . . . .	408	53.83
NO. . . . .	350	46.17

Amendment Q (CONSTITUTIONAL)

(Vote for One) 1

YES . . . . .	364	43.80
NO. . . . .	467	56.20

Appeals Judge - Dailey

(Vote for One) 1

YES . . . . .	450	60.98
NO. . . . .	288	39.02

Amendment R (CONSTITUTIONAL)

(Vote for One) 1

YES . . . . .	263	32.39
NO. . . . .	549	67.61

Appeals Judge - Gabriel

(Vote for One) 1

YES . . . . .	435	59.59
NO. . . . .	295	40.41

Amendment 60 (CONSTITUTIONAL)

(Vote for One) 1

YES . . . . .	318	36.81
NO. . . . .	546	63.19

Appeals Judge - Lichtenstein

(Vote for One) 1

YES . . . . .	430	58.66
NO. . . . .	303	41.34

Amendment 61 (CONSTITUTIONAL)

(Vote for One) 1

YES . . . . .	332	37.51
NO. . . . .	553	62.49

Appeals Judge - Richman

(Vote for One) 1

YES . . . . .	418	57.03
NO. . . . .	315	42.97

Amendment 62 (CONSTITUTIONAL)

(Vote for One) 1

YES . . . . .	363	41.53
NO. . . . .	511	58.47

21st District Judge - Gurley

(Vote for One) 1

YES . . . . .	485	65.28
NO. . . . .	258	34.72

Amendment 63 (CONSTITUTIONAL)

(Vote for One) 1

YES . . . . .	509	58.57
NO. . . . .	360	41.43

21st District Judge - Robison

(Vote for One) 1

YES . . . . .	458	61.31
NO. . . . .	289	38.69

Proposition 101 (STATUTORY)

(Vote for One) 1

YES . . . . .	378	42.95
NO. . . . .	502	57.05

## PRECINCT REPORT

2010 GENERAL ELECTION  
MESA COUNTY, COLORADO  
NOVEMBER 2, 2010

OFFICIAL RESULTS

RUN DATE:11/16/10 12:31 PM

0026 3075439026

VOTES PERCENT

## Proposition 102 (STATUTORY)

(Vote for One) 1

YES . . . . .	365	42.39
NO. . . . .	496	57.61

## Referred Measure 1A

(Vote for One) 1

YES . . . . .	450	51.49
NO. . . . .	424	48.51

## PRECINCT REPORT

2010 GENERAL ELECTION  
MESA COUNTY, COLORADO  
NOVEMBER 2, 2010

## OFFICIAL RESULTS

RUN DATE:11/16/10 12:31 PM

0027 3075439027

	VOTES	PERCENT
REGISTERED VOTERS - TOTAL . . . . .	1058	
BALLOTS CAST - TOTAL . . . . .	777	
VOTER TURNOUT - TOTAL . . . . .		73.44

## UNITED STATES SENATOR

(Vote for One) 1

Ken Buck (R) . . . . .	437	57.65
Michael F. Bennet (D) . . . . .	249	32.85
Bob Kinsey (G) . . . . .	25	3.30
Maclyn "Mac" Stringer (L) . . . . .	15	1.98
Charley Miller (U) . . . . .	11	1.45
J. Moromisato (U) . . . . .	14	1.85
Jason Napolitano (IR) . . . . .	7	.92
WRITE-IN. . . . .	0	

## REPRESENTATIVE TO THE 112TH

## UNITED STATES CONGRESS - DIST 3

(Vote for One) 1

John Salazar (D) . . . . .	247	32.46
Scott R. Tipton (R) . . . . .	447	58.74
Gregory Gilman (L) . . . . .	38	4.99
Jake Segrest (U) . . . . .	28	3.68
WRITE-IN. . . . .	1	.13

## GOVERNOR / LIEUTENANT GOVERNOR

(Vote for One) 1

John Hickenlooper / Joseph Garcia (D) . . . . .	284	37.62
Dan Maes / Tambor Williams (R) . . . . .	149	19.74
Jaimes Brown / Ken Wyble (L) . . . . .	12	1.59
Tom Tancredo / Pat Miller (AC) . . . . .	295	39.07
Jason R. Clark / Victoria A. Adams (U) . . . . .	13	1.72
Paul Noel Fiorino /Heather A. McKibben (U) . . . . .	2	.26
WRITE-IN. . . . .	0	

## SECRETARY OF STATE

(Vote for One) 1

Scott Gessler (R) . . . . .	389	51.39
Bernie Buescher (D) . . . . .	315	41.61
Amanda Campbell (AC) . . . . .	53	7.00

## STATE TREASURER

(Vote for One) 1

Walker Stapleton (R) . . . . .	466	65.82
Cary Kennedy (D) . . . . .	242	34.18

## ATTORNEY GENERAL

(Vote for One) 1

Stan Garnett (D) . . . . .	226	31.48
John Suthers (R) . . . . .	492	68.52

REGENT OF THE UNIVERSITY OF  
COLORADO - AT LARGE

(Vote for One) 1

Melissa Hart (D) . . . . .	220	31.12
Steve Bosley (R) . . . . .	448	63.37
Jesse B. Wallace (L) . . . . .	39	5.52

## STATE SENATE - DISTRICT 7

(Vote for One) 1

Steve King (R) . . . . .	506	67.56
Claudette J. Konola (D) . . . . .	214	28.57
Gilbert R. Fuller (L) . . . . .	29	3.87

## STATE REPRESENTATIVE - DISTRICT 54

(Vote for One) 1

Ray Scott (R) . . . . .	585	100.00
-------------------------	-----	--------

## COUNTY COMMISSIONER

(Vote for One) 1

Steven Acquafresca (R) . . . . .	545	78.87
Stephen Saint (L) . . . . .	146	21.13

## COUNTY CLERK AND RECORDER

(Vote for One) 1

Sheila Reiner (R) . . . . .	590	100.00
-----------------------------	-----	--------

## COUNTY TREASURER

(Vote for One) 1

Janice Rich (R) . . . . .	595	100.00
---------------------------	-----	--------

## COUNTY ASSESSOR

(Vote for One) 1

Barbara A. Brewer (R) . . . . .	588	100.00
---------------------------------	-----	--------

## COUNTY SHERIFF

(Vote for One) 1

Stan Hilkey (R) . . . . .	597	100.00
---------------------------	-----	--------

## COUNTY SURVEYOR

(Vote for One) 1

Patrick R. Green (D) . . . . .	499	100.00
--------------------------------	-----	--------

## COUNTY CORONER

(Vote for One) 1

Dean Havlik (D) . . . . .	512	100.00
---------------------------	-----	--------

## PRECINCT REPORT

2010 GENERAL ELECTION  
MESA COUNTY, COLORADO  
NOVEMBER 2, 2010

## OFFICIAL RESULTS

RUN DATE:11/16/10 12:31 PM

0027 3075439027

VOTES PERCENT

VOTES PERCENT

## Supreme Court Justice - Bender

(Vote for One) 1

YES . . . . .	414	63.11
NO. . . . .	242	36.89

## Mesa County Judge - Raaum

(Vote for One) 1

YES . . . . .	463	69.73
NO. . . . .	201	30.27

## Supreme Court Justice - Martinez

(Vote for One) 1

YES . . . . .	399	60.82
NO. . . . .	257	39.18

## Amendment P (CONSTITUTIONAL)

(Vote for One) 1

YES . . . . .	210	29.91
NO. . . . .	492	70.09

## Supreme Court Justice - Rice

(Vote for One) 1

YES . . . . .	413	63.05
NO. . . . .	242	36.95

## Amendment Q (CONSTITUTIONAL)

(Vote for One) 1

YES . . . . .	313	44.46
NO. . . . .	391	55.54

## Appeals Judge - Dailey

(Vote for One) 1

YES . . . . .	445	68.99
NO. . . . .	200	31.01

## Amendment R (CONSTITUTIONAL)

(Vote for One) 1

YES . . . . .	243	35.22
NO. . . . .	447	64.78

## Appeals Judge - Gabriel

(Vote for One) 1

YES . . . . .	429	66.61
NO. . . . .	215	33.39

## Amendment 60 (CONSTITUTIONAL)

(Vote for One) 1

YES . . . . .	253	34.05
NO. . . . .	490	65.95

## Appeals Judge - Lichtenstein

(Vote for One) 1

YES . . . . .	419	64.76
NO. . . . .	228	35.24

## Amendment 61 (CONSTITUTIONAL)

(Vote for One) 1

YES . . . . .	291	38.04
NO. . . . .	474	61.96

## Appeals Judge - Richman

(Vote for One) 1

YES . . . . .	419	65.47
NO. . . . .	221	34.53

## Amendment 62 (CONSTITUTIONAL)

(Vote for One) 1

YES . . . . .	279	37.05
NO. . . . .	474	62.95

## 21st District Judge - Gurley

(Vote for One) 1

YES . . . . .	457	69.35
NO. . . . .	202	30.65

## Amendment 63 (CONSTITUTIONAL)

(Vote for One) 1

YES . . . . .	448	59.73
NO. . . . .	302	40.27

## 21st District Judge - Robison

(Vote for One) 1

YES . . . . .	438	67.08
NO. . . . .	215	32.92

## Proposition 101 (STATUTORY)

(Vote for One) 1

YES . . . . .	312	41.38
NO. . . . .	442	58.62

PRECINCT REPORT

2010 GENERAL ELECTION  
MESA COUNTY, COLORADO  
NOVEMBER 2, 2010

OFFICIAL RESULTS

RUN DATE:11/16/10 12:31 PM

0027 3075439027

VOTES PERCENT

Proposition 102 (STATUTORY)

(Vote for One) 1

YES . . . . .	332	44.62
NO. . . . .	412	55.38

Referred Measure 1A

(Vote for One) 1

YES . . . . .	360	47.87
NO. . . . .	392	52.13



## PRECINCT REPORT

2010 GENERAL ELECTION  
MESA COUNTY, COLORADO  
NOVEMBER 2, 2010

## OFFICIAL RESULTS

RUN DATE:11/16/10 12:31 PM

0028 3075439028

	VOTES	PERCENT
REGISTERED VOTERS - TOTAL . . . . .	844	
BALLOTS CAST - TOTAL . . . . .	632	
VOTER TURNOUT - TOTAL . . . . .		74.88

## UNITED STATES SENATOR

(Vote for One) 1

Ken Buck (R) . . . . .	385	62.10
Michael F. Bennet (D) . . . . .	175	28.23
Bob Kinsey (G) . . . . .	23	3.71
Maclyn "Mac" Stringer (L) . . . . .	13	2.10
Charley Miller (U) . . . . .	14	2.26
J. Moromisoato (U) . . . . .	5	.81
Jason Napolitano (IR) . . . . .	5	.81
WRITE-IN. . . . .	0	

## REPRESENTATIVE TO THE 112TH

UNITED STATES CONGRESS - DIST 3

(Vote for One) 1

John Salazar (D) . . . . .	182	29.35
Scott R. Tipton (R) . . . . .	388	62.58
Gregory Gilman (L) . . . . .	31	5.00
Jake Segrest (U) . . . . .	19	3.06
WRITE-IN. . . . .	0	

## GOVERNOR / LIEUTENANT GOVERNOR

(Vote for One) 1

John Hickenlooper / Joseph Garcia (D) . . . . .	203	32.79
Dan Maes / Tambor Williams (R) . . . . .	114	18.42
Jaimes Brown / Ken Wyble (L) . . . . .	14	2.26
Tom Tancredo / Pat Miller (AC) . . . . .	274	44.26
Jason R. Clark / Victoria A. Adams (U) . . . . .	8	1.29
Paul Noel Fiorino /Heather A. McKibben (U) . . . . .	6	.97
WRITE-IN. . . . .	0	

## SECRETARY OF STATE

(Vote for One) 1

Scott Gessler (R) . . . . .	314	50.48
Bernie Buescher (D) . . . . .	244	39.23
Amanda Campbell (AC) . . . . .	64	10.29

## STATE TREASURER

(Vote for One) 1

Walker Stapleton (R) . . . . .	416	70.99
Cary Kennedy (D) . . . . .	170	29.01

## ATTORNEY GENERAL

(Vote for One) 1

Stan Garnett (D) . . . . .	152	25.33
John Suthers (R) . . . . .	448	74.67

REGENT OF THE UNIVERSITY OF  
COLORADO - AT LARGE

(Vote for One) 1

Melissa Hart (D) . . . . .	157	26.52
Steve Bosley (R) . . . . .	384	64.86
Jesse B. Wallace (L) . . . . .	51	8.61

## STATE SENATE - DISTRICT 7

(Vote for One) 1

Steve King (R) . . . . .	430	69.81
Claudette J. Konola (D) . . . . .	153	24.84
Gilbert R. Fuller (L) . . . . .	33	5.36

## STATE REPRESENTATIVE - DISTRICT 54

(Vote for One) 1

Ray Scott (R) . . . . .	497	100.00
-------------------------	-----	--------

## COUNTY COMMISSIONER

(Vote for One) 1

Steven Acquafresca (R) . . . . .	467	81.08
Stephen Saint (L) . . . . .	109	18.92

## COUNTY CLERK AND RECORDER

(Vote for One) 1

Sheila Reiner (R) . . . . .	514	100.00
-----------------------------	-----	--------

## COUNTY TREASURER

(Vote for One) 1

Janice Rich (R) . . . . .	509	100.00
---------------------------	-----	--------

## COUNTY ASSESSOR

(Vote for One) 1

Barbara A. Brewer (R) . . . . .	507	100.00
---------------------------------	-----	--------

## COUNTY SHERIFF

(Vote for One) 1

Stan Hilkey (R) . . . . .	530	100.00
---------------------------	-----	--------

## COUNTY SURVEYOR

(Vote for One) 1

Patrick R. Green (D) . . . . .	397	100.00
--------------------------------	-----	--------

## COUNTY CORONER

(Vote for One) 1

Dean Havlik (D) . . . . .	407	100.00
---------------------------	-----	--------

## PRECINCT REPORT

2010 GENERAL ELECTION  
MESA COUNTY, COLORADO  
NOVEMBER 2, 2010

## OFFICIAL RESULTS

RUN DATE:11/16/10 12:31 PM

0028 3075439028

VOTES PERCENT

VOTES PERCENT

## Supreme Court Justice - Bender

(Vote for One) 1

YES . . . . .	294	54.55
NO. . . . .	245	45.45

## Mesa County Judge - Raam

(Vote for One) 1

YES . . . . .	362	67.29
NO. . . . .	176	32.71

## Supreme Court Justice - Martinez

(Vote for One) 1

YES . . . . .	280	52.14
NO. . . . .	257	47.86

## Amendment P (CONSTITUTIONAL)

(Vote for One) 1

YES . . . . .	128	21.77
NO. . . . .	460	78.23

## Supreme Court Justice - Rice

(Vote for One) 1

YES . . . . .	296	55.43
NO. . . . .	238	44.57

## Amendment Q (CONSTITUTIONAL)

(Vote for One) 1

YES . . . . .	242	40.81
NO. . . . .	351	59.19

## Appeals Judge - Dailey

(Vote for One) 1

YES . . . . .	339	64.82
NO. . . . .	184	35.18

## Amendment R (CONSTITUTIONAL)

(Vote for One) 1

YES . . . . .	180	30.56
NO. . . . .	409	69.44

## Appeals Judge - Gabriel

(Vote for One) 1

YES . . . . .	328	62.72
NO. . . . .	195	37.28

## Amendment 60 (CONSTITUTIONAL)

(Vote for One) 1

YES . . . . .	179	29.39
NO. . . . .	430	70.61

## Appeals Judge - Lichtenstein

(Vote for One) 1

YES . . . . .	320	60.95
NO. . . . .	205	39.05

## Amendment 61 (CONSTITUTIONAL)

(Vote for One) 1

YES . . . . .	197	31.67
NO. . . . .	425	68.33

## Appeals Judge - Richman

(Vote for One) 1

YES . . . . .	316	60.65
NO. . . . .	205	39.35

## Amendment 62 (CONSTITUTIONAL)

(Vote for One) 1

YES . . . . .	205	33.28
NO. . . . .	411	66.72

## 21st District Judge - Gurley

(Vote for One) 1

YES . . . . .	346	65.04
NO. . . . .	186	34.96

## Amendment 63 (CONSTITUTIONAL)

(Vote for One) 1

YES . . . . .	357	58.62
NO. . . . .	252	41.38

## 21st District Judge - Robison

(Vote for One) 1

YES . . . . .	339	63.13
NO. . . . .	198	36.87

## Proposition 101 (STATUTORY)

(Vote for One) 1

YES . . . . .	226	36.57
NO. . . . .	392	63.43

## PRECINCT REPORT

2010 GENERAL ELECTION  
MESA COUNTY, COLORADO  
NOVEMBER 2, 2010

## OFFICIAL RESULTS

RUN DATE:11/16/10 12:31 PM

0028 3075439028

	VOTES	PERCENT
For	1,000	100.00
Against	0	0.00
Blank	0	0.00
Total	1,000	100.00

Proposition 102 (STATUTORY)

(Vote for One) 1

YES	218	36.09
NO.	386	63.91

## Referred Measure 1A

(Vote for One) 1

YES	294	47.88
NO.	320	52.12

## PRECINCT REPORT

2010 GENERAL ELECTION  
MESA COUNTY, COLORADO  
NOVEMBER 2, 2010

## OFFICIAL RESULTS

RUN DATE:11/16/10 12:31 PM

0029 3075439029

	VOTES	PERCENT
REGISTERED VOTERS - TOTAL . . . . .	1099	
BALLOTS CAST - TOTAL . . . . .	775	
VOTER TURNOUT - TOTAL . . . . .		70.52

## UNITED STATES SENATOR

(Vote for One) 1

Ken Buck (R) . . . . .	472	62.02
Michael F. Bennet (D) . . . . .	216	28.38
Bob Kinsey (G) . . . . .	29	3.81
Maclyn "Mac" Stringer (L) . . . . .	12	1.58
Charley Miller (U) . . . . .	11	1.45
J. Moromisato (U) . . . . .	7	.92
Jason Napolitano (IR) . . . . .	14	1.84
WRITE-IN. . . . .	0	

REPRESENTATIVE TO THE 112TH  
UNITED STATES CONGRESS - DIST 3

(Vote for One) 1

John Salazar (D) . . . . .	221	29.08
Scott R. Tipton (R) . . . . .	471	61.97
Gregory Gilman (L) . . . . .	29	3.82
Jake Segrest (U) . . . . .	39	5.13
WRITE-IN. . . . .	0	

## GOVERNOR / LIEUTENANT GOVERNOR

(Vote for One) 1

John Hickenlooper / Joseph Garcia (D) . . . . .	242	31.84
Dan Maes / Tambor Williams (R) . . . . .	155	20.39
Jaimes Brown / Ken Wyble (L) . . . . .	2	.26
Tom Tancredo / Pat Miller (AC) . . . . .	340	44.74
Jason R. Clark / Victoria A. Adams (U) . . . . .	15	1.97
Paul Noel Fiorino /Heather A. McKibben (U) . . . . .	4	.53
WRITE-IN. . . . .	2	.26

## SECRETARY OF STATE

(Vote for One) 1

Scott Gessler (R) . . . . .	396	52.04
Bernie Buescher (D) . . . . .	308	40.47
Amanda Campbell (AC) . . . . .	57	7.49

## STATE TREASURER

(Vote for One) 1

Walker Stapleton (R) . . . . .	498	69.07
Cary Kennedy (D) . . . . .	223	30.93

## ATTORNEY GENERAL

(Vote for One) 1

Stan Garnett (D) . . . . .	208	28.38
John Suthers (R) . . . . .	525	71.62

REGENT OF THE UNIVERSITY OF  
COLORADO - AT LARGE

(Vote for One) 1

Melissa Hart (D) . . . . .	218	30.19
Steve Bosley (R) . . . . .	454	62.88
Jesse B. Wallace (L) . . . . .	50	6.93

## STATE SENATE - DISTRICT 7

(Vote for One) 1

Steve King (R) . . . . .	529	70.07
Claudette J. Konola (D) . . . . .	200	26.49
Gilbert R. Fuller (L) . . . . .	26	3.44

## STATE REPRESENTATIVE - DISTRICT 54

(Vote for One) 1

Ray Scott (R) . . . . .	609	100.00
-------------------------	-----	--------

## COUNTY COMMISSIONER

(Vote for One) 1

Steven Acquafresca (R) . . . . .	558	80.87
Stephen Saint (L) . . . . .	132	19.13

## COUNTY CLERK AND RECORDER

(Vote for One) 1

Sheila Reiner (R) . . . . .	622	100.00
-----------------------------	-----	--------

## COUNTY TREASURER

(Vote for One) 1

Janice Rich (R) . . . . .	632	100.00
---------------------------	-----	--------

## COUNTY ASSESSOR

(Vote for One) 1

Barbara A. Brewer (R) . . . . .	620	100.00
---------------------------------	-----	--------

## COUNTY SHERIFF

(Vote for One) 1

Stan Hilkey (R) . . . . .	630	100.00
---------------------------	-----	--------

## COUNTY SURVEYOR

(Vote for One) 1

Patrick R. Green (D) . . . . .	528	100.00
--------------------------------	-----	--------

## COUNTY CORONER

(Vote for One) 1

Dean Havlik (D) . . . . .	538	100.00
---------------------------	-----	--------

## PRECINCT REPORT

2010 GENERAL ELECTION  
MESA COUNTY, COLORADO  
NOVEMBER 2, 2010

## OFFICIAL RESULTS

RUN DATE:11/16/10 12:31 PM

0029 3075439029

VOTES PERCENT

VOTES PERCENT

Supreme Court Justice - Bender

(Vote for One) 1

YES . . . . .	381	57.38
NO. . . . .	283	42.62

Mesa County Judge - Raaum

(Vote for One) 1

YES . . . . .	448	67.78
NO. . . . .	213	32.22

Supreme Court Justice - Martinez

(Vote for One) 1

YES . . . . .	366	55.12
NO. . . . .	298	44.88

Amendment P (CONSTITUTIONAL)

(Vote for One) 1

YES . . . . .	198	27.69
NO. . . . .	517	72.31

Supreme Court Justice - Rice

(Vote for One) 1

YES . . . . .	384	57.57
NO. . . . .	283	42.43

Amendment Q (CONSTITUTIONAL)

(Vote for One) 1

YES . . . . .	364	50.63
NO. . . . .	355	49.37

Appeals Judge - Dailey

(Vote for One) 1

YES . . . . .	413	63.54
NO. . . . .	237	36.46

Amendment R (CONSTITUTIONAL)

(Vote for One) 1

YES . . . . .	262	37.22
NO. . . . .	442	62.78

Appeals Judge - Gabriel

(Vote for One) 1

YES . . . . .	405	62.60
NO. . . . .	242	37.40

Amendment 60 (CONSTITUTIONAL)

(Vote for One) 1

YES . . . . .	249	33.20
NO. . . . .	501	66.80

Appeals Judge - Lichtenstein

(Vote for One) 1

YES . . . . .	401	62.07
NO. . . . .	245	37.93

Amendment 61 (CONSTITUTIONAL)

(Vote for One) 1

YES . . . . .	267	34.90
NO. . . . .	498	65.10

Appeals Judge - Richman

(Vote for One) 1

YES . . . . .	391	61.38
NO. . . . .	246	38.62

Amendment 62 (CONSTITUTIONAL)

(Vote for One) 1

YES . . . . .	309	41.26
NO. . . . .	440	58.74

21st District Judge - Gurley

(Vote for One) 1

YES . . . . .	430	65.75
NO. . . . .	224	34.25

Amendment 63 (CONSTITUTIONAL)

(Vote for One) 1

YES . . . . .	460	61.09
NO. . . . .	293	38.91

21st District Judge - Robison

(Vote for One) 1

YES . . . . .	431	65.40
NO. . . . .	228	34.60

Proposition 101 (STATUTORY)

(Vote for One) 1

YES . . . . .	342	45.00
NO. . . . .	418	55.00

## PRECINCT REPORT

2010 GENERAL ELECTION  
MESA COUNTY, COLORADO  
NOVEMBER 2, 2010

## OFFICIAL RESULTS

RUN DATE:11/16/10 12:31 PM

0045 3075539045

	VOTES	PERCENT
REGISTERED VOTERS - TOTAL . . . . .	675	
BALLOTS CAST - TOTAL . . . . .	568	
VOTER TURNOUT - TOTAL . . . . .		84.15

## UNITED STATES SENATOR

(Vote for One) 1

Ken Buck (R) . . . . .	326	58.74
Michael F. Bennet (D) . . . . .	203	36.58
Bob Kinsey (G) . . . . .	13	2.34
Maclyn "Mac" Stringer (L) . . . . .	3	.54
Charley Miller (U) . . . . .	2	.36
J. Moromisato (U) . . . . .	3	.54
Jason Napolitano (IR) . . . . .	5	.90
WRITE-IN. . . . .	0	

## REPRESENTATIVE TO THE 112TH

## UNITED STATES CONGRESS - DIST 3

(Vote for One) 1

John Salazar (D) . . . . .	184	32.97
Scott R. Tipton (R) . . . . .	353	63.26
Gregory Gilman (L) . . . . .	14	2.51
Jake Segrest (U) . . . . .	6	1.08
WRITE-IN. . . . .	1	.18

## GOVERNOR / LIEUTENANT GOVERNOR

(Vote for One) 1

John Hickenlooper / Joseph Garcia (D) . . . . .	227	41.12
Dan Maes / Tambor Williams (R) . . . . .	86	15.58
Jaimes Brown / Ken Wyble (L) . . . . .	3	.54
Tom Tancredo / Pat Miller (AC) . . . . .	233	42.21
Jason R. Clark / Victoria A. Adams (U) . . . . .	2	.36
Paul Noel Fiorino /Heather A. McKibben (U) . . . . .	0	
WRITE-IN. . . . .	1	.18

## SECRETARY OF STATE

(Vote for One) 1

Scott Gessler (R) . . . . .	247	44.58
Bernie Buescher (D) . . . . .	286	51.62
Amanda Campbell (AC) . . . . .	21	3.79

## STATE TREASURER

(Vote for One) 1

Walker Stapleton (R) . . . . .	358	67.80
Cary Kennedy (D) . . . . .	170	32.20

## ATTORNEY GENERAL

(Vote for One) 1

Stan Garnett (D) . . . . .	149	28.11
John Suthers (R) . . . . .	381	71.89

REGENT OF THE UNIVERSITY OF  
COLORADO - AT LARGE

(Vote for One) 1

Melissa Hart (D) . . . . .	160	30.83
Steve Bosley (R) . . . . .	338	65.13
Jesse B. Wallace (L) . . . . .	21	4.05

## STATE SENATE - DISTRICT 7

(Vote for One) 1

Steve King (R) . . . . .	359	65.87
Claudette J. Konola (D) . . . . .	173	31.74
Gilbert R. Fuller (L) . . . . .	13	2.39

## STATE REPRESENTATIVE - DISTRICT 55

(Vote for One) 1

Laura K. Bradford (R) . . . . .	414	100.00
---------------------------------	-----	--------

## COUNTY COMMISSIONER

(Vote for One) 1

Steven Acquafresca (R) . . . . .	453	90.06
Stephen Saint (L) . . . . .	50	9.94

## COUNTY CLERK AND RECORDER

(Vote for One) 1

Sheila Reiner (R) . . . . .	433	100.00
-----------------------------	-----	--------

## COUNTY TREASURER

(Vote for One) 1

Janice Rich (R) . . . . .	443	100.00
---------------------------	-----	--------

## COUNTY ASSESSOR

(Vote for One) 1

Barbara A. Brewer (R) . . . . .	427	100.00
---------------------------------	-----	--------

## COUNTY SHERIFF

(Vote for One) 1

Stan Hilkey (R) . . . . .	450	100.00
---------------------------	-----	--------

## COUNTY SURVEYOR

(Vote for One) 1

Patrick R. Green (D) . . . . .	377	100.00
--------------------------------	-----	--------

## COUNTY CORONER

(Vote for One) 1

Dean Havlik (D) . . . . .	394	100.00
---------------------------	-----	--------

## PRECINCT REPORT

2010 GENERAL ELECTION  
MESA COUNTY, COLORADO  
NOVEMBER 2, 2010

## OFFICIAL RESULTS

RUN DATE:11/16/10 12:31 PM

0045 3075539045

VOTES PERCENT

VOTES PERCENT

Supreme Court Justice - Bender

(Vote for One) 1

YES . . . . . 293 61.95  
NO. . . . . 180 38.05

Mesa County Judge - Raaum

(Vote for One) 1

YES . . . . . 342 73.87  
NO. . . . . 121 26.13

Supreme Court Justice - Martinez

(Vote for One) 1

YES . . . . . 289 61.36  
NO. . . . . 182 38.64

Amendment P (CONSTITUTIONAL)

(Vote for One) 1

YES . . . . . 150 30.18  
NO. . . . . 347 69.82

Supreme Court Justice - Rice

(Vote for One) 1

YES . . . . . 291 62.31  
NO. . . . . 176 37.69

Amendment Q (CONSTITUTIONAL)

(Vote for One) 1

YES . . . . . 229 45.17  
NO. . . . . 278 54.83

Appeals Judge - Dailey

(Vote for One) 1

YES . . . . . 329 71.99  
NO. . . . . 128 28.01

Amendment R (CONSTITUTIONAL)

(Vote for One) 1

YES . . . . . 139 28.48  
NO. . . . . 349 71.52

Appeals Judge - Gabriel

(Vote for One) 1

YES . . . . . 324 71.52  
NO. . . . . 129 28.48

Amendment 60 (CONSTITUTIONAL)

(Vote for One) 1

YES . . . . . 123 23.34  
NO. . . . . 404 76.66

Appeals Judge - Lichtenstein

(Vote for One) 1

YES . . . . . 318 70.35  
NO. . . . . 134 29.65

Amendment 61 (CONSTITUTIONAL)

(Vote for One) 1

YES . . . . . 157 28.14  
NO. . . . . 401 71.86

Appeals Judge - Richman

(Vote for One) 1

YES . . . . . 307 69.30  
NO. . . . . 136 30.70

Amendment 62 (CONSTITUTIONAL)

(Vote for One) 1

YES . . . . . 166 30.86  
NO. . . . . 372 69.14

21st District Judge - Gurley

(Vote for One) 1

YES . . . . . 350 74.63  
NO. . . . . 119 25.37

Amendment 63 (CONSTITUTIONAL)

(Vote for One) 1

YES . . . . . 250 46.13  
NO. . . . . 292 53.87

21st District Judge - Robison

(Vote for One) 1

YES . . . . . 315 67.74  
NO. . . . . 150 32.26

Proposition 101 (STATUTORY)

(Vote for One) 1

YES . . . . . 166 30.18  
NO. . . . . 384 69.82

PRECINCT REPORT

2010 GENERAL ELECTION  
MESA COUNTY, COLORADO  
NOVEMBER 2, 2010

OFFICIAL RESULTS

RUN DATE:11/16/10 12:31 PM

0045 3075539045

VOTES PERCENT

Proposition 102 (STATUTORY)

(Vote for One) 1

YES . . . . .	208	39.47
NO. . . . .	319	60.53

Referred Measure 1A

(Vote for One) 1

YES . . . . .	303	56.11
NO. . . . .	237	43.89



## PRECINCT REPORT

2010 GENERAL ELECTION  
MESA COUNTY, COLORADO  
NOVEMBER 2, 2010

## OFFICIAL RESULTS

RUN DATE:11/16/10 12:31 PM

0046 3075539046

	VOTES	PERCENT
REGISTERED VOTERS - TOTAL . . . . .	538	
BALLOTS CAST - TOTAL . . . . .	471	
VOTER TURNOUT - TOTAL . . . . .		87.55

## UNITED STATES SENATOR

(Vote for One) 1

Ken Buck (R) . . . . .	281	61.09
Michael F. Bennet (D) . . . . .	152	33.04
Bob Kinsey (G) . . . . .	8	1.74
Maclyn "Mac" Stringer (L) . . . . .	5	1.09
Charley Miller (U) . . . . .	4	.87
J. Moromisato (U) . . . . .	2	.43
Jason Napolitano (IR) . . . . .	8	1.74
WRITE-IN. . . . .	0	

## REPRESENTATIVE TO THE 112TH

UNITED STATES CONGRESS - DIST 3

(Vote for One) 1

John Salazar (D) . . . . .	144	31.24
Scott R. Tipton (R) . . . . .	302	65.51
Gregory Gilman (L) . . . . .	10	2.17
Jake Segrest (U) . . . . .	5	1.08
WRITE-IN. . . . .	0	

## GOVERNOR / LIEUTENANT GOVERNOR

(Vote for One) 1

John Hickenlooper / Joseph Garcia (D) . . . . .	193	42.14
Dan Maes / Tambor Williams (R) . . . . .	62	13.54
Jaimes Brown / Ken Wyble (L) . . . . .	2	.44
Tom Tancredo / Pat Miller (AC) . . . . .	189	41.27
Jason R. Clark / Victoria A. Adams (U) . . . . .	11	2.40
Paul Noel Fiorino /Heather A. McKibben (U) . . . . .	1	.22
WRITE-IN. . . . .	0	

## SECRETARY OF STATE

(Vote for One) 1

Scott Gessler (R) . . . . .	197	42.46
Bernie Buescher (D) . . . . .	248	53.45
Amanda Campbell (AC) . . . . .	19	4.09

## STATE TREASURER

(Vote for One) 1

Walker Stapleton (R) . . . . .	281	65.50
Cary Kennedy (D) . . . . .	148	34.50

## ATTORNEY GENERAL

(Vote for One) 1

Stan Garnett (D) . . . . .	136	30.56
John Suthers (R) . . . . .	309	69.44

REGENT OF THE UNIVERSITY OF  
COLORADO - AT LARGE

(Vote for One) 1

Melissa Hart (D) . . . . .	147	33.49
Steve Bosley (R) . . . . .	271	61.73
Jesse B. Wallace (L) . . . . .	21	4.78

## STATE SENATE - DISTRICT 7

(Vote for One) 1

Steve King (R) . . . . .	298	66.08
Claudette J. Konoia (D) . . . . .	140	31.04
Gilbert R. Fuller (L) . . . . .	13	2.88

## STATE REPRESENTATIVE - DISTRICT 55

(Vote for One) 1

Laura K. Bradford (R) . . . . .	338	100.00
---------------------------------	-----	--------

## COUNTY COMMISSIONER

(Vote for One) 1

Steven Acquafresca (R) . . . . .	366	86.94
Stephen Saint (L) . . . . .	55	13.06

## COUNTY CLERK AND RECORDER

(Vote for One) 1

Sheila Reiner (R) . . . . .	342	100.00
-----------------------------	-----	--------

## COUNTY TREASURER

(Vote for One) 1

Janice Rich (R) . . . . .	356	100.00
---------------------------	-----	--------

## COUNTY ASSESSOR

(Vote for One) 1

Barbara A. Brewer (R) . . . . .	338	100.00
---------------------------------	-----	--------

## COUNTY SHERIFF

(Vote for One) 1

Stan Hilkey (R) . . . . .	364	100.00
---------------------------	-----	--------

## COUNTY SURVEYOR

(Vote for One) 1

Patrick R. Green (D) . . . . .	285	100.00
--------------------------------	-----	--------

## COUNTY CORONER

(Vote for One) 1

Dean Havlik (D) . . . . .	296	100.00
---------------------------	-----	--------

## PRECINCT REPORT

2010 GENERAL ELECTION  
MESA COUNTY, COLORADO  
NOVEMBER 2, 2010

## OFFICIAL RESULTS

RUN DATE:11/16/10 12:31 PM

0046 3075539046

VOTES PERCENT

VOTES PERCENT

## Supreme Court Justice - Bender

(Vote for One) 1

YES . . . . .	228	59.38
NO. . . . .	156	40.63

## Mesa County Judge - Raaum

(Vote for One) 1

YES . . . . .	290	74.74
NO. . . . .	98	25.26

## Supreme Court Justice - Martinez

(Vote for One) 1

YES . . . . .	208	55.17
NO. . . . .	169	44.83

## Amendment P (CONSTITUTIONAL)

(Vote for One) 1

YES . . . . .	121	28.81
NO. . . . .	299	71.19

## Supreme Court Justice - Rice

(Vote for One) 1

YES . . . . .	235	61.84
NO. . . . .	145	38.16

## Amendment Q (CONSTITUTIONAL)

(Vote for One) 1

YES . . . . .	188	43.93
NO. . . . .	240	56.07

## Appeals Judge - Dailey

(Vote for One) 1

YES . . . . .	271	73.05
NO. . . . .	100	26.95

## Amendment R (CONSTITUTIONAL)

(Vote for One) 1

YES . . . . .	136	33.09
NO. . . . .	275	66.91

## Appeals Judge - Gabriel

(Vote for One) 1

YES . . . . .	262	71.78
NO. . . . .	103	28.22

## Amendment 60 (CONSTITUTIONAL)

(Vote for One) 1

YES . . . . .	133	30.30
NO. . . . .	306	69.70

## Appeals Judge - Lichtenstein

(Vote for One) 1

YES . . . . .	253	69.89
NO. . . . .	109	30.11

## Amendment 61 (CONSTITUTIONAL)

(Vote for One) 1

YES . . . . .	132	28.51
NO. . . . .	331	71.49

## Appeals Judge - Richman

(Vote for One) 1

YES . . . . .	258	71.07
NO. . . . .	105	28.93

## Amendment 62 (CONSTITUTIONAL)

(Vote for One) 1

YES . . . . .	132	29.07
NO. . . . .	322	70.93

## 21st District Judge - Gurley

(Vote for One) 1

YES . . . . .	284	75.94
NO. . . . .	90	24.06

## Amendment 63 (CONSTITUTIONAL)

(Vote for One) 1

YES . . . . .	232	51.21
NO. . . . .	221	48.79

## 21st District Judge - Robison

(Vote for One) 1

YES . . . . .	267	69.71
NO. . . . .	116	30.29

## Proposition 101 (STATUTORY)

(Vote for One) 1

YES . . . . .	162	35.14
NO. . . . .	299	64.86

PRECINCT REPORT

2010 GENERAL ELECTION  
MESA COUNTY, COLORADO  
NOVEMBER 2, 2010

OFFICIAL RESULTS

RUN DATE:11/16/10 12:31 PM

0046 3075539046

VOTES PERCENT

Proposition 102 (STATUTORY)

(Vote for One) 1

YES . . . . .	169	38.24
NO. . . . .	273	61.76

Referred Measure 1A

(Vote for One) 1

YES . . . . .	251	54.80
NO. . . . .	207	45.20

## PRECINCT REPORT

2010 GENERAL ELECTION  
MESA COUNTY, COLORADO  
NOVEMBER 2, 2010

## OFFICIAL RESULTS

RUN DATE:11/16/10 12:31 PM

0047 3075539047

	VOTES	PERCENT
REGISTERED VOTERS - TOTAL . . . . .	1148	
BALLOTS CAST - TOTAL . . . . .	986	
VOTER TURNOUT - TOTAL . . . . .		85.89

## UNITED STATES SENATOR

	VOTES	PERCENT
(Vote for One) 1		
Ken Buck (R) . . . . .	623	64.36
Michael F. Bennet (D) . . . . .	308	31.82
Bob Kinsey (G) . . . . .	12	1.24
Maclyn "Mac" Stringer (L) . . . . .	9	.93
Charley Miller (U) . . . . .	6	.62
J. Moromisato (U) . . . . .	1	.10
Jason Napolitano (IR) . . . . .	9	.93
WRITE-IN. . . . .	0	

## REPRESENTATIVE TO THE 112TH

## UNITED STATES CONGRESS - DIST 3

	VOTES	PERCENT
(Vote for One) 1		
John Salazar (D) . . . . .	290	29.80
Scott R. Tipton (R) . . . . .	650	66.80
Gregory Gilman (L) . . . . .	16	1.64
Jake Segrest (U) . . . . .	17	1.75
WRITE-IN. . . . .	0	

## GOVERNOR / LIEUTENANT GOVERNOR

	VOTES	PERCENT
(Vote for One) 1		
John Hickenlooper / Joseph Garcia (D) . . . . .	370	38.58
Dan Maes / Tambor Williams (R) . . . . .	129	13.45
Jaimes Brown / Ken Wyble (L) . . . . .	10	1.04
Tom Tancredo / Pat Miller (AC) . . . . .	445	46.40
Jason R. Clark / Victoria A. Adams (U) . . . . .	5	.52
Paul Noel Fiorino / Heather A. McKibben (U) . . . . .	0	
WRITE-IN. . . . .	0	

## SECRETARY OF STATE

	VOTES	PERCENT
(Vote for One) 1		
Scott Gessler (R) . . . . .	484	49.69
Bernie Buescher (D) . . . . .	470	48.25
Amanda Campbell (AC) . . . . .	20	2.05

## STATE TREASURER

	VOTES	PERCENT
(Vote for One) 1		
Walker Stapleton (R) . . . . .	646	70.29
Cary Kennedy (D) . . . . .	273	29.71

## ATTORNEY GENERAL

	VOTES	PERCENT
(Vote for One) 1		
Stan Garnett (D) . . . . .	227	24.46
John Suthers (R) . . . . .	701	75.54

REGENT OF THE UNIVERSITY OF  
COLORADO - AT LARGE

	VOTES	PERCENT
(Vote for One) 1		
Melissa Hart (D) . . . . .	234	25.77
Steve Bosley (R) . . . . .	644	70.93
Jesse B. Wallace (L) . . . . .	30	3.30

## STATE SENATE - DISTRICT 7

	VOTES	PERCENT
(Vote for One) 1		
Steve King (R) . . . . .	671	70.19
Claudette J. Konola (D) . . . . .	268	28.03
Gilbert R. Fuller (L) . . . . .	17	1.78

## STATE REPRESENTATIVE - DISTRICT 55

	VOTES	PERCENT
(Vote for One) 1		
Laura K. Bradford (R) . . . . .	756	100.00

## COUNTY COMMISSIONER

	VOTES	PERCENT
(Vote for One) 1		
Steven Acquafresca (R) . . . . .	785	89.10
Stephen Saint (L) . . . . .	96	10.90

## COUNTY CLERK AND RECORDER

	VOTES	PERCENT
(Vote for One) 1		
Sheila Reiner (R) . . . . .	759	100.00

## COUNTY TREASURER

	VOTES	PERCENT
(Vote for One) 1		
Janice Rich (R) . . . . .	782	100.00

## COUNTY ASSESSOR

	VOTES	PERCENT
(Vote for One) 1		
Barbara A. Brewer (R) . . . . .	749	100.00

## COUNTY SHERIFF

	VOTES	PERCENT
(Vote for One) 1		
Stan Hilkey (R) . . . . .	792	100.00

## COUNTY SURVEYOR

	VOTES	PERCENT
(Vote for One) 1		
Patrick R. Green (D) . . . . .	604	100.00

## COUNTY CORONER

	VOTES	PERCENT
(Vote for One) 1		
Dean Havlik (D) . . . . .	632	100.00

## PRECINCT REPORT

2010 GENERAL ELECTION  
MESA COUNTY, COLORADO  
NOVEMBER 2, 2010

## OFFICIAL RESULTS

RUN DATE:11/16/10 12:31 PM

0047 3075539047

VOTES PERCENT

VOTES PERCENT

## Supreme Court Justice - Bender

(Vote for One) 1

YES . . . . . 477 57.61  
NO. . . . . 351 42.39

## Supreme Court Justice - Martinez

(Vote for One) 1

YES . . . . . 455 55.08  
NO. . . . . 371 44.92

## Supreme Court Justice - Rice

(Vote for One) 1

YES . . . . . 474 57.11  
NO. . . . . 356 42.89

## Appeals Judge - Dailey

(Vote for One) 1

YES . . . . . 519 65.45  
NO. . . . . 274 34.55

## Appeals Judge - Gabriel

(Vote for One) 1

YES . . . . . 507 64.26  
NO. . . . . 282 35.74

## Appeals Judge - Lichtenstein

(Vote for One) 1

YES . . . . . 502 63.46  
NO. . . . . 289 36.54

## Appeals Judge - Richman

(Vote for One) 1

YES . . . . . 492 62.52  
NO. . . . . 295 37.48

## 21st District Judge - Gurley

(Vote for One) 1

YES . . . . . 562 69.55  
NO. . . . . 246 30.45

## 21st District Judge - Robison

(Vote for One) 1

YES . . . . . 515 63.50  
NO. . . . . 296 36.50

## Mesa County Judge - Raam

(Vote for One) 1

YES . . . . . 570 70.20  
NO. . . . . 242 29.80

## Amendment P (CONSTITUTIONAL)

(Vote for One) 1

YES . . . . . 259 28.56  
NO. . . . . 648 71.44

## Amendment Q (CONSTITUTIONAL)

(Vote for One) 1

YES . . . . . 413 45.74  
NO. . . . . 490 54.26

## Amendment R (CONSTITUTIONAL)

(Vote for One) 1

YES . . . . . 275 31.00  
NO. . . . . 612 69.00

## Amendment 60 (CONSTITUTIONAL)

(Vote for One) 1

YES . . . . . 225 23.58  
NO. . . . . 729 76.42

## Amendment 61 (CONSTITUTIONAL)

(Vote for One) 1

YES . . . . . 236 24.25  
NO. . . . . 737 75.75

## Amendment 62 (CONSTITUTIONAL)

(Vote for One) 1

YES . . . . . 314 33.23  
NO. . . . . 631 66.77

## Amendment 63 (CONSTITUTIONAL)

(Vote for One) 1

YES . . . . . 451 47.62  
NO. . . . . 496 52.38

## Proposition 101 (STATUTORY)

(Vote for One) 1

YES . . . . . 282 29.25  
NO. . . . . 682 70.75

RUN DATE:11/16/10 12:31 PM

0047 3075539047

VOTES PERCENT

Proposition 102 (STATUTORY)  
(Vote for One) 1

YES	. . . . .	342	36.89
NO.	. . . . .	585	63.11

Referred Measure 1A  
(Vote for One) 1

YES	. . . . .	546	57.29
NO.	. . . . .	407	42.71

## PRECINCT REPORT

2010 GENERAL ELECTION  
MESA COUNTY, COLORADO  
NOVEMBER 2, 2010

## OFFICIAL RESULTS

RUN DATE:11/16/10 12:31 PM

0048 3075539048

	VOTES	PERCENT
REGISTERED VOTERS - TOTAL . . . . .	611	
BALLOTS CAST - TOTAL . . . . .	493	
VOTER TURNOUT - TOTAL . . . . .		80.69

## UNITED STATES SENATOR

	VOTES	PERCENT
(Vote for One) 1		
Ken Buck (R) . . . . .	272	57.02
Michael F. Bennet (D) . . . . .	176	36.90
Bob Kinsey (G) . . . . .	12	2.52
Maclyn "Mac" Stringer (L) . . . . .	5	1.05
Charley Miller (U) . . . . .	3	.63
J. Moromisato (U) . . . . .	4	.84
Jason Napolitano (IR) . . . . .	5	1.05
WRITE-IN. . . . .	0	

## REPRESENTATIVE TO THE 112TH

## UNITED STATES CONGRESS - DIST 3

	VOTES	PERCENT
(Vote for One) 1		
John Salazar (D) . . . . .	172	35.61
Scott R. Tipton (R) . . . . .	288	59.63
Gregory Gilman (L) . . . . .	12	2.48
Jake Segrest (U) . . . . .	11	2.28
WRITE-IN. . . . .	0	

## GOVERNOR / LIEUTENANT GOVERNOR

	VOTES	PERCENT
(Vote for One) 1		
John Hickenlooper / Joseph Garcia (D) . . . . .	208	43.15
Dan Maes / Tambor Williams (R) . . . . .	66	13.69
Jaimes Brown / Ken Wyble (L) . . . . .	6	1.24
Tom Tancredo / Pat Miller (AC) . . . . .	189	39.21
Jason R. Clark / Victoria A. Adams (U) . . . . .	4	.83
Paul Noel Fiorino /Heather A. McKibben (U) . . . . .	6	1.24
WRITE-IN. . . . .	3	.62

## SECRETARY OF STATE

	VOTES	PERCENT
(Vote for One) 1		
Scott Gessler (R) . . . . .	211	43.69
Bernie Buescher (D) . . . . .	250	51.76
Amanda Campbell (AC) . . . . .	22	4.55

## STATE TREASURER

	VOTES	PERCENT
(Vote for One) 1		
Walker Stapleton (R) . . . . .	275	61.25
Cary Kennedy (D) . . . . .	174	38.75

## ATTORNEY GENERAL

	VOTES	PERCENT
(Vote for One) 1		
Stan Garnett (D) . . . . .	145	31.66
John Suthers (R) . . . . .	313	68.34

REGENT OF THE UNIVERSITY OF  
COLORADO - AT LARGE

	VOTES	PERCENT
(Vote for One) 1		
Melissa Hart (D) . . . . .	153	34.08
Steve Bosley (R) . . . . .	264	58.80
Jesse B. Wallace (L) . . . . .	32	7.13

## STATE SENATE - DISTRICT 7

	VOTES	PERCENT
(Vote for One) 1		
Steve King (R) . . . . .	303	64.06
Claudette J. Konola (D) . . . . .	154	32.56
Gilbert R. Fuller (L) . . . . .	16	3.38

## STATE REPRESENTATIVE - DISTRICT 55

	VOTES	PERCENT
(Vote for One) 1		
Laura K. Bradford (R) . . . . .	358	100.00

## COUNTY COMMISSIONER

	VOTES	PERCENT
(Vote for One) 1		
Steven Acquafresca (R) . . . . .	346	80.47
Stephen Saint (L) . . . . .	84	19.53

## COUNTY CLERK AND RECORDER

	VOTES	PERCENT
(Vote for One) 1		
Sheila Reiner (R) . . . . .	378	100.00

## COUNTY TREASURER

	VOTES	PERCENT
(Vote for One) 1		
Janice Rich (R) . . . . .	386	100.00

## COUNTY ASSESSOR

	VOTES	PERCENT
(Vote for One) 1		
Barbara A. Brewer (R) . . . . .	367	100.00

## COUNTY SHERIFF

	VOTES	PERCENT
(Vote for One) 1		
Stan Hilkey (R) . . . . .	386	100.00

## COUNTY SURVEYOR

	VOTES	PERCENT
(Vote for One) 1		
Patrick R. Green (D) . . . . .	312	100.00

## COUNTY CORONER

	VOTES	PERCENT
(Vote for One) 1		
Dean Havlik (D) . . . . .	317	100.00

## PRECINCT REPORT

2010 GENERAL ELECTION  
MESA COUNTY, COLORADO  
NOVEMBER 2, 2010

## OFFICIAL RESULTS

RUN DATE:11/16/10 12:31 PM

0048 3075539048

VOTES PERCENT

VOTES PERCENT

## Supreme Court Justice - Bender

(Vote for One) 1

YES . . . . .	229	56.40
NO. . . . .	177	43.60

## Mesa County Judge - Raam

(Vote for One) 1

YES . . . . .	269	67.25
NO. . . . .	131	32.75

## Supreme Court Justice - Martinez

(Vote for One) 1

YES . . . . .	223	55.47
NO. . . . .	179	44.53

## Amendment P (CONSTITUTIONAL)

(Vote for One) 1

YES . . . . .	171	39.31
NO. . . . .	264	60.69

## Supreme Court Justice - Rice

(Vote for One) 1

YES . . . . .	223	55.61
NO. . . . .	178	44.39

## Amendment Q (CONSTITUTIONAL)

(Vote for One) 1

YES . . . . .	236	54.25
NO. . . . .	199	45.75

## Appeals Judge - Dailey

(Vote for One) 1

YES . . . . .	247	63.50
NO. . . . .	142	36.50

## Amendment R (CONSTITUTIONAL)

(Vote for One) 1

YES . . . . .	165	38.55
NO. . . . .	263	61.45

## Appeals Judge - Gabriel

(Vote for One) 1

YES . . . . .	236	61.46
NO. . . . .	148	38.54

## Amendment 60 (CONSTITUTIONAL)

(Vote for One) 1

YES . . . . .	147	32.10
NO. . . . .	311	67.90

## Appeals Judge - Lichtenstein

(Vote for One) 1

YES . . . . .	236	60.98
NO. . . . .	151	39.02

## Amendment 61 (CONSTITUTIONAL)

(Vote for One) 1

YES . . . . .	151	31.46
NO. . . . .	329	68.54

## Appeals Judge - Richman

(Vote for One) 1

YES . . . . .	230	60.37
NO. . . . .	151	39.63

## Amendment 62 (CONSTITUTIONAL)

(Vote for One) 1

YES . . . . .	149	31.97
NO. . . . .	317	68.03

## 21st District Judge - Gurley

(Vote for One) 1

YES . . . . .	270	68.35
NO. . . . .	125	31.65

## Amendment 63 (CONSTITUTIONAL)

(Vote for One) 1

YES . . . . .	237	51.63
NO. . . . .	222	48.37

## 21st District Judge - Robison

(Vote for One) 1

YES . . . . .	241	62.27
NO. . . . .	146	37.73

## Proposition 101 (STATUTORY)

(Vote for One) 1

YES . . . . .	172	36.21
NO. . . . .	303	63.79



PRECINCT REPORT

2010 GENERAL ELECTION  
MESA COUNTY, COLORADO  
NOVEMBER 2, 2010

OFFICIAL RESULTS

RUN DATE:11/16/10 12:31 PM

0048 3075539048

VOTES PERCENT

Proposition 102 (STATUTORY)  
(Vote for One) 1  
YES . . . . . 204 45.43  
NO. . . . . 245 54.57

Referred Measure 1A  
(Vote for One) 1  
YES . . . . . 257 54.11  
NO. . . . . 218 45.89

## PRECINCT REPORT

2010 GENERAL ELECTION  
MESA COUNTY, COLORADO  
NOVEMBER 2, 2010

## OFFICIAL RESULTS

RUN DATE:11/16/10 12:31 PM

0049 3075539049

	VOTES	PERCENT
REGISTERED VOTERS - TOTAL . . . . .	807	
BALLOTS CAST - TOTAL . . . . .	700	
VOTER TURNOUT - TOTAL . . . . .		86.74

## UNITED STATES SENATOR

(Vote for One) 1

Ken Buck (R) . . . . .	368	54.04
Michael F. Bennet (D) . . . . .	281	41.26
Bob Kinsey (G) . . . . .	14	2.06
Maclyn "Mac" Stringer (L) . . . . .	5	.73
Charley Miller (U) . . . . .	5	.73
J. Moromisato (U) . . . . .	3	.44
Jason Napolitano (IR) . . . . .	5	.73
WRITE-IN. . . . .	0	

## REPRESENTATIVE TO THE 112TH

## UNITED STATES CONGRESS - DIST 3

(Vote for One) 1

John Salazar (D) . . . . .	293	42.53
Scott R. Tipton (R) . . . . .	369	53.56
Gregory Gilman (L) . . . . .	15	2.18
Jake Segrest (U) . . . . .	12	1.74
WRITE-IN. . . . .	0	

## GOVERNOR / LIEUTENANT GOVERNOR

(Vote for One) 1

John Hickenlooper / Joseph Garcia (D) . . . . .	348	50.88
Dan Maes / Tambor Williams (R) . . . . .	99	14.47
Jaimes Brown / Ken Wyble (L) . . . . .	2	.29
Tom Tancredo / Pat Miller (AC) . . . . .	226	33.04
Jason R. Clark / Victoria A. Adams (U) . . . . .	6	.88
Paul Noel Fiorino /Heather A. McKibben (U) . . . . .	1	.15
WRITE-IN. . . . .	2	.29

## SECRETARY OF STATE

(Vote for One) 1

Scott Gessler (R) . . . . .	247	36.16
Bernie Buescher (D) . . . . .	408	59.74
Amanda Campbell (AC) . . . . .	28	4.10

## STATE TREASURER

(Vote for One) 1

Walker Stapleton (R) . . . . .	370	57.99
Cary Kennedy (D) . . . . .	268	42.01

## ATTORNEY GENERAL

(Vote for One) 1

Stan Garnett (D) . . . . .	242	36.83
John Suthers (R) . . . . .	415	63.17

REGENT OF THE UNIVERSITY OF  
COLORADO - AT LARGE

(Vote for One) 1

Melissa Hart (D) . . . . .	245	39.26
Steve Bosley (R) . . . . .	344	55.13
Jesse B. Wallace (L) . . . . .	35	5.61

## STATE SENATE - DISTRICT 7

(Vote for One) 1

Steve King (R) . . . . .	392	57.06
Claudette J. Konola (D) . . . . .	282	41.05
Gilbert R. Fuller (L) . . . . .	13	1.89

## STATE REPRESENTATIVE - DISTRICT 55

(Vote for One) 1

Laura K. Bradford (R) . . . . .	458	100.00
---------------------------------	-----	--------

## COUNTY COMMISSIONER

(Vote for One) 1

Steven Acquafresca (R) . . . . .	477	82.38
Stephen Saint (L) . . . . .	102	17.62

## COUNTY CLERK AND RECORDER

(Vote for One) 1

Sheila Reiner (R) . . . . .	480	100.00
-----------------------------	-----	--------

## COUNTY TREASURER

(Vote for One) 1

Janice Rich (R) . . . . .	500	100.00
---------------------------	-----	--------

## COUNTY ASSESSOR

(Vote for One) 1

Barbara A. Brewer (R) . . . . .	472	100.00
---------------------------------	-----	--------

## COUNTY SHERIFF

(Vote for One) 1

Stan Hilkey (R) . . . . .	513	100.00
---------------------------	-----	--------

## COUNTY SURVEYOR

(Vote for One) 1

Patrick R. Green (D) . . . . .	440	100.00
--------------------------------	-----	--------

## COUNTY CORONER

(Vote for One) 1

Dean Havlik (D) . . . . .	462	100.00
---------------------------	-----	--------

## PRECINCT REPORT

2010 GENERAL ELECTION  
MESA COUNTY, COLORADO  
NOVEMBER 2, 2010

## OFFICIAL RESULTS

RUN DATE:11/16/10 12:31 PM

0049 3075539049

VOTES PERCENT

VOTES PERCENT

## Supreme Court Justice - Bender

(Vote for One) 1

YES . . . . .	360	63.60
NO. . . . .	206	36.40

## Mesa County Judge - Raaum

(Vote for One) 1

YES . . . . .	418	74.25
NO. . . . .	145	25.75

## Supreme Court Justice - Martinez

(Vote for One) 1

YES . . . . .	360	63.83
NO. . . . .	204	36.17

## Amendment P (CONSTITUTIONAL)

(Vote for One) 1

YES . . . . .	180	28.48
NO. . . . .	452	71.52

## Supreme Court Justice - Rice

(Vote for One) 1

YES . . . . .	373	66.02
NO. . . . .	192	33.98

## Amendment Q (CONSTITUTIONAL)

(Vote for One) 1

YES . . . . .	294	46.45
NO. . . . .	339	53.55

## Appeals Judge - Dailey

(Vote for One) 1

YES . . . . .	393	72.11
NO. . . . .	152	27.89

## Amendment R (CONSTITUTIONAL)

(Vote for One) 1

YES . . . . .	198	32.14
NO. . . . .	418	67.86

## Appeals Judge - Gabriel

(Vote for One) 1

YES . . . . .	383	70.66
NO. . . . .	159	29.34

## Amendment 60 (CONSTITUTIONAL)

(Vote for One) 1

YES . . . . .	161	24.36
NO. . . . .	500	75.64

## Appeals Judge - Lichtenstein

(Vote for One) 1

YES . . . . .	381	70.04
NO. . . . .	163	29.96

## Amendment 61 (CONSTITUTIONAL)

(Vote for One) 1

YES . . . . .	184	27.06
NO. . . . .	496	72.94

## Appeals Judge - Richman

(Vote for One) 1

YES . . . . .	388	71.72
NO. . . . .	153	28.28

## Amendment 62 (CONSTITUTIONAL)

(Vote for One) 1

YES . . . . .	182	27.20
NO. . . . .	487	72.80

## 21st District Judge - Gurley

(Vote for One) 1

YES . . . . .	407	74.13
NO. . . . .	142	25.87

## Amendment 63 (CONSTITUTIONAL)

(Vote for One) 1

YES . . . . .	309	47.03
NO. . . . .	348	52.97

## 21st District Judge - Robison

(Vote for One) 1

YES . . . . .	390	70.40
NO. . . . .	164	29.60

## Proposition 101 (STATUTORY)

(Vote for One) 1

YES . . . . .	205	30.55
NO. . . . .	466	69.45

RUN DATE:11/16/10 12:31 PM

0049 3075539049

VOTES PERCENT

Proposition 102 (STATUTORY)

(Vote for One) 1

YES	. . . . .	242	38.72
NO.	. . . . .	383	61.28

Referred Measure 1A

(Vote for One) 1

YES	. . . . .	369	54.75
NO.	. . . . .	305	45.25

## PRECINCT REPORT

2010 GENERAL ELECTION  
MESA COUNTY, COLORADO  
NOVEMBER 2, 2010

## OFFICIAL RESULTS

RUN DATE:11/16/10 12:31 PM

0050 3075539050

	VOTES	PERCENT
REGISTERED VOTERS - TOTAL . . . . .	793	
BALLOTS CAST - TOTAL . . . . .	608	
VOTER TURNOUT - TOTAL . . . . .		76.67

## UNITED STATES SENATOR

(Vote for One) 1

Ken Buck (R) . . . . .	261	44.39
Michael F. Bennet (D) . . . . .	278	47.28
Bob Kinsey (G) . . . . .	28	4.76
Maclyn "Mac" Stringer (L) . . . . .	10	1.70
Charley Miller (U) . . . . .	5	.85
J. Moromisato (U) . . . . .	3	.51
Jason Napolitano (IR) . . . . .	3	.51
WRITE-IN. . . . .	0	

## REPRESENTATIVE TO THE 112TH

## UNITED STATES CONGRESS - DIST 3

(Vote for One) 1

John Salazar (D) . . . . .	274	46.21
Scott R. Tipton (R) . . . . .	280	47.22
Gregory Gilman (L) . . . . .	22	3.71
Jake Segrest (U) . . . . .	16	2.70
WRITE-IN. . . . .	1	.17

## GOVERNOR / LIEUTENANT GOVERNOR

(Vote for One) 1

John Hickenlooper / Joseph Garcia (D) . . . . .	297	50.17
Dan Maes / Tambor Williams (R) . . . . .	106	17.91
Jaimes Brown / Ken Wyble (L) . . . . .	9	1.52
Tom Tancredo / Pat Miller (AC) . . . . .	170	28.72
Jason R. Clark / Victoria A. Adams (U) . . . . .	7	1.18
Paul Noel Fiorino /Heather A. McKibben (U) . . . . .	2	.34
WRITE-IN. . . . .	1	.17

## SECRETARY OF STATE

(Vote for One) 1

Scott Gessler (R) . . . . .	227	38.61
Bernie Buescher (D) . . . . .	329	55.95
Amanda Campbell (AC) . . . . .	32	5.44

## STATE TREASURER

(Vote for One) 1

Walker Stapleton (R) . . . . .	289	52.45
Cary Kennedy (D) . . . . .	262	47.55

## ATTORNEY GENERAL

(Vote for One) 1

Stan Garnett (D) . . . . .	251	44.27
John Suthers (R) . . . . .	316	55.73

REGENT OF THE UNIVERSITY OF  
COLORADO - AT LARGE

(Vote for One) 1

Melissa Hart (D) . . . . .	258	46.24
Steve Bosley (R) . . . . .	270	48.39
Jesse B. Wallace (L) . . . . .	30	5.38

## STATE SENATE - DISTRICT 7

(Vote for One) 1

Steve King (R) . . . . .	312	53.15
Claudette J. Konola (D) . . . . .	253	43.10
Gilbert R. Fuller (L) . . . . .	22	3.75

## STATE REPRESENTATIVE - DISTRICT 55

(Vote for One) 1

Laura K. Bradford (R) . . . . .	386	100.00
---------------------------------	-----	--------

## COUNTY COMMISSIONER

(Vote for One) 1

Steven Acquafresca (R) . . . . .	386	77.98
Stephen Saint (L) . . . . .	109	22.02

## COUNTY CLERK AND RECORDER

(Vote for One) 1

Sheila Reiner (R) . . . . .	396	100.00
-----------------------------	-----	--------

## COUNTY TREASURER

(Vote for One) 1

Janice Rich (R) . . . . .	400	100.00
---------------------------	-----	--------

## COUNTY ASSESSOR

(Vote for One) 1

Barbara A. Brewer (R) . . . . .	388	100.00
---------------------------------	-----	--------

## COUNTY SHERIFF

(Vote for One) 1

Stan Hilkey (R) . . . . .	409	100.00
---------------------------	-----	--------

## COUNTY SURVEYOR

(Vote for One) 1

Patrick R. Green (D) . . . . .	392	100.00
--------------------------------	-----	--------

## COUNTY CORONER

(Vote for One) 1

Dean Havlik (D) . . . . .	395	100.00
---------------------------	-----	--------

## PRECINCT REPORT

2010 GENERAL ELECTION  
MESA COUNTY, COLORADO  
NOVEMBER 2, 2010

## OFFICIAL RESULTS

RUN DATE:11/16/10 12:31 PM

0050 3075539050

VOTES PERCENT

VOTES PERCENT

Supreme Court Justice - Bender  
(Vote for One) 1

YES . . . . . 325 67.15  
NO. . . . . 159 32.85

Mesa County Judge - Raam  
(Vote for One) 1

YES . . . . . 358 74.12  
NO. . . . . 125 25.88

Supreme Court Justice - Martinez  
(Vote for One) 1

YES . . . . . 318 65.30  
NO. . . . . 169 34.70

Amendment P (CONSTITUTIONAL)  
(Vote for One) 1

YES . . . . . 187 35.48  
NO. . . . . 340 64.52

Supreme Court Justice - Rice  
(Vote for One) 1

YES . . . . . 327 67.56  
NO. . . . . 157 32.44

Amendment Q (CONSTITUTIONAL)  
(Vote for One) 1

YES . . . . . 289 54.43  
NO. . . . . 242 45.57

Appeals Judge - Dailey  
(Vote for One) 1

YES . . . . . 341 73.33  
NO. . . . . 124 26.67

Amendment R (CONSTITUTIONAL)  
(Vote for One) 1

YES . . . . . 169 33.40  
NO. . . . . 337 66.60

Appeals Judge - Gabriel  
(Vote for One) 1

YES . . . . . 338 72.69  
NO. . . . . 127 27.31

Amendment 60 (CONSTITUTIONAL)  
(Vote for One) 1

YES . . . . . 159 28.55  
NO. . . . . 398 71.45

Appeals Judge - Lichtenstein  
(Vote for One) 1

YES . . . . . 335 71.58  
NO. . . . . 133 28.42

Amendment 61 (CONSTITUTIONAL)  
(Vote for One) 1

YES . . . . . 198 34.20  
NO. . . . . 381 65.80

Appeals Judge - Richman  
(Vote for One) 1

YES . . . . . 323 70.83  
NO. . . . . 133 29.17

Amendment 62 (CONSTITUTIONAL)  
(Vote for One) 1

YES . . . . . 201 35.96  
NO. . . . . 358 64.04

21st District Judge - Gurley  
(Vote for One) 1

YES . . . . . 347 73.52  
NO. . . . . 125 26.48

Amendment 63 (CONSTITUTIONAL)  
(Vote for One) 1

YES . . . . . 251 45.06  
NO. . . . . 306 54.94

21st District Judge - Robison  
(Vote for One) 1

YES . . . . . 343 72.82  
NO. . . . . 128 27.18

Proposition 101 (STATUTORY)  
(Vote for One) 1

YES . . . . . 212 37.39  
NO. . . . . 355 62.61

## PRECINCT REPORT

2010 GENERAL ELECTION  
MESA COUNTY, COLORADO  
NOVEMBER 2, 2010

## OFFICIAL RESULTS

RUN DATE:11/16/10 12:31 PM

0050 3075539050

VOTES PERCENT

## Proposition 102 (STATUTORY)

(Vote for One) 1

YES	. . . . .	229	42.96
NO.	. . . . .	304	57.04

## Referred Measure 1A

(Vote for One) 1

YES	. . . . .	290	51.60
NO.	. . . . .	272	48.40

## PRECINCT REPORT

2010 GENERAL ELECTION  
MESA COUNTY, COLORADO  
NOVEMBER 2, 2010

## OFFICIAL RESULTS

RUN DATE:11/16/10 12:31 PM

0051 3075539051

	VOTES	PERCENT
REGISTERED VOTERS - TOTAL . . . . .	586	
BALLOTS CAST - TOTAL. . . . .	432	
VOTER TURNOUT - TOTAL . . . . .		73.72

## UNITED STATES SENATOR

	VOTES	PERCENT
(Vote for One) 1		
Ken Buck (R) . . . . .	170	40.67
Michael F. Bennet (D) . . . . .	216	51.67
Bob Kinsey (G). . . . .	14	3.35
Maclyn "Mac" Stringer (L) . . . . .	6	1.44
Charley Miller (U) . . . . .	2	.48
J. Moromisato (U). . . . .	5	1.20
Jason Napolitano (IR) . . . . .	5	1.20
WRITE-IN. . . . .	0	

REPRESENTATIVE TO THE 112TH  
UNITED STATES CONGRESS - DIST 3

	VOTES	PERCENT
(Vote for One) 1		
John Salazar (D) . . . . .	226	53.94
Scott R. Tipton (R) . . . . .	173	41.29
Gregory Gilman (L) . . . . .	6	1.43
Jake Segrest (U) . . . . .	14	3.34
WRITE-IN. . . . .	0	

## GOVERNOR / LIEUTENANT GOVERNOR

	VOTES	PERCENT
(Vote for One) 1		
John Hickenlooper / Joseph Garcia (D) . .	233	56.28
Dan Maes / Tambor Williams (R) . . . . .	49	11.84
Jaimes Brown / Ken Wyble (L) . . . . .	7	1.69
Tom Tancredo / Pat Miller (AC) . . . . .	113	27.29
Jason R. Clark / Victoria A. Adams (U) . .	10	2.42
Paul Noel Fiorino /Heather A. McKibben (U)	2	.48
WRITE-IN. . . . .	0	

## SECRETARY OF STATE

	VOTES	PERCENT
(Vote for One) 1		
Scott Gessler (R). . . . .	134	32.37
Bernie Buescher (D) . . . . .	259	62.56
Amanda Campbell (AC). . . . .	21	5.07

## STATE TREASURER

	VOTES	PERCENT
(Vote for One) 1		
Walker Stapleton (R). . . . .	173	44.94
Cary Kennedy (D) . . . . .	212	55.06

## ATTORNEY GENERAL

	VOTES	PERCENT
(Vote for One) 1		
Stan Garnett (D) . . . . .	200	50.25
John Suthers (R) . . . . .	198	49.75

VOTES PERCENT

REGENT OF THE UNIVERSITY OF  
COLORADO - AT LARGE

	VOTES	PERCENT
(Vote for One) 1		
Melissa Hart (D) . . . . .	195	49.62
Steve Bosley (R) . . . . .	166	42.24
Jesse B. Wallace (L). . . . .	32	8.14

## STATE SENATE - DISTRICT 7

	VOTES	PERCENT
(Vote for One) 1		
Steve King (R). . . . .	182	44.72
Claudette J. Konoia (D). . . . .	200	49.14
Gilbert R. Fuller (L) . . . . .	25	6.14

## STATE REPRESENTATIVE - DISTRICT 55

	VOTES	PERCENT
(Vote for One) 1		
Laura K. Bradford (R) . . . . .	258	100.00

## COUNTY COMMISSIONER

	VOTES	PERCENT
(Vote for One) 1		
Steven Acquafresca (R) . . . . .	253	73.12
Stephen Saint (L). . . . .	93	26.88

## COUNTY CLERK AND RECORDER

	VOTES	PERCENT
(Vote for One) 1		
Sheila Reiner (R). . . . .	277	100.00

## COUNTY TREASURER

	VOTES	PERCENT
(Vote for One) 1		
Janice Rich (R) . . . . .	293	100.00

## COUNTY ASSESSOR

	VOTES	PERCENT
(Vote for One) 1		
Barbara A. Brewer (R) . . . . .	273	100.00

## COUNTY SHERIFF

	VOTES	PERCENT
(Vote for One) 1		
Stan Hilkey (R) . . . . .	294	100.00

## COUNTY SURVEYOR

	VOTES	PERCENT
(Vote for One) 1		
Patrick R. Green (D). . . . .	287	100.00

## COUNTY CORONER

	VOTES	PERCENT
(Vote for One) 1		
Dean Havlik (D) . . . . .	297	100.00



## PRECINCT REPORT

2010 GENERAL ELECTION  
MESA COUNTY, COLORADO  
NOVEMBER 2, 2010

## OFFICIAL RESULTS

RUN DATE:11/16/10 12:31 PM

0051 3075539051

	VOTES	PERCENT
Supreme Court Justice - Bender (Vote for One) 1		
YES . . . . .	228	69.30
NO. . . . .	101	30.70

Supreme Court Justice - Martinez (Vote for One) 1		
YES . . . . .	236	70.24
NO. . . . .	100	29.76

Supreme Court Justice - Rice (Vote for One) 1		
YES . . . . .	233	69.14
NO. . . . .	104	30.86

Appeals Judge - Dailey (Vote for One) 1		
YES . . . . .	240	73.17
NO. . . . .	88	26.83

Appeals Judge - Gabriel (Vote for One) 1		
YES . . . . .	238	74.14
NO. . . . .	83	25.86

Appeals Judge - Lichtenstein (Vote for One) 1		
YES . . . . .	235	71.87
NO. . . . .	92	28.13

Appeals Judge - Richman (Vote for One) 1		
YES . . . . .	226	69.75
NO. . . . .	98	30.25

21st District Judge - Gurley (Vote for One) 1		
YES . . . . .	247	74.17
NO. . . . .	86	25.83

21st District Judge - Robison (Vote for One) 1		
YES . . . . .	230	70.12
NO. . . . .	98	29.88

	VOTES	PERCENT
Mesa County Judge - Raaum (Vote for One) 1		
YES . . . . .	250	72.46
NO. . . . .	95	27.54

Amendment P (CONSTITUTIONAL) (Vote for One) 1		
YES . . . . .	134	34.63
NO. . . . .	253	65.37

Amendment Q (CONSTITUTIONAL) (Vote for One) 1		
YES . . . . .	207	52.54
NO. . . . .	187	47.46

Amendment R (CONSTITUTIONAL) (Vote for One) 1		
YES . . . . .	123	32.63
NO. . . . .	254	67.37

Amendment 60 (CONSTITUTIONAL) (Vote for One) 1		
YES . . . . .	80	19.61
NO. . . . .	328	80.39

Amendment 61 (CONSTITUTIONAL) (Vote for One) 1		
YES . . . . .	107	25.24
NO. . . . .	317	74.76

Amendment 62 (CONSTITUTIONAL) (Vote for One) 1		
YES . . . . .	109	26.08
NO. . . . .	309	73.92

Amendment 63 (CONSTITUTIONAL) (Vote for One) 1		
YES . . . . .	177	43.28
NO. . . . .	232	56.72

Proposition 101 (STATUTORY) (Vote for One) 1		
YES . . . . .	110	26.19
NO. . . . .	310	73.81

PRECINCT REPORT

2010 GENERAL ELECTION  
MESA COUNTY, COLORADO  
NOVEMBER 2, 2010

OFFICIAL RESULTS

RUN DATE:11/16/10 12:31 PM

0051 3075539051

VOTES PERCENT

Proposition 102 (STATUTORY)

(Vote for One) 1

YES . . . . .	142	35.41
NO. . . . .	259	64.59

Referred Measure 1A

(Vote for One) 1

YES . . . . .	168	40.00
NO. . . . .	252	60.00

## PRECINCT REPORT

2010 GENERAL ELECTION  
MESA COUNTY, COLORADO  
NOVEMBER 2, 2010

## OFFICIAL RESULTS

RUN DATE:11/16/10 12:31 PM

0052 3075539052

	VOTES	PERCENT
REGISTERED VOTERS - TOTAL . . . . .	443	
BALLOTS CAST - TOTAL . . . . .	279	
VOTER TURNOUT - TOTAL . . . . .		62.98

## UNITED STATES SENATOR

(Vote for One) 1

Ken Buck (R) . . . . .	115	42.91
Michael F. Bennet (D) . . . . .	128	47.76
Bob Kinsey (G) . . . . .	7	2.61
Maclyn "Mac" Stringer (L) . . . . .	9	3.36
Charley Miller (U) . . . . .	4	1.49
J. Moromisato (U) . . . . .	3	1.12
Jason Napolitano (IR) . . . . .	2	.75
WRITE-IN. . . . .	0	

## REPRESENTATIVE TO THE 112TH

## UNITED STATES CONGRESS - DIST 3

(Vote for One) 1

John Salazar (D) . . . . .	136	50.56
Scott R. Tipton (R) . . . . .	112	41.64
Gregory Gilman (L) . . . . .	9	3.35
Jake Segrest (U) . . . . .	12	4.46
WRITE-IN. . . . .	0	

## GOVERNOR / LIEUTENANT GOVERNOR

(Vote for One) 1

John Hickenlooper / Joseph Garcia (D) . . . . .	145	53.11
Dan Maes / Tambor Williams (R) . . . . .	48	17.58
Jaimes Brown / Ken Wyble (L) . . . . .	7	2.56
Tom Tancredo / Pat Miller (AC) . . . . .	68	24.91
Jason R. Clark / Victoria A. Adams (U) . . . . .	4	1.47
Paul Noel Fiorino /Heather A. McKibben (U) . . . . .	1	.37
WRITE-IN. . . . .	0	

## SECRETARY OF STATE

(Vote for One) 1

Scott Gessler (R) . . . . .	92	34.20
Bernie Buescher (D) . . . . .	151	56.13
Amanda Campbell (AC) . . . . .	26	9.67

## STATE TREASURER

(Vote for One) 1

Walker Stapleton (R) . . . . .	123	50.00
Cary Kennedy (D) . . . . .	123	50.00

## ATTORNEY GENERAL

(Vote for One) 1

Stan Garnett (D) . . . . .	118	47.58
John Suthers (R) . . . . .	130	52.42

REGENT OF THE UNIVERSITY OF  
COLORADO - AT LARGE

(Vote for One) 1

Melissa Hart (D) . . . . .	115	45.28
Steve Bosley (R) . . . . .	118	46.46
Jesse B. Wallace (L) . . . . .	21	8.27

## STATE SENATE - DISTRICT 7

(Vote for One) 1

Steve King (R) . . . . .	133	51.35
Claudette J. Konola (D) . . . . .	109	42.08
Gilbert R. Fuller (L) . . . . .	17	6.56

## STATE REPRESENTATIVE - DISTRICT 55

(Vote for One) 1

Laura K. Bradford (R) . . . . .	185	100.00
---------------------------------	-----	--------

## COUNTY COMMISSIONER

(Vote for One) 1

Steven Acquafresca (R) . . . . .	152	65.80
Stephen Saint (L) . . . . .	79	34.20

## COUNTY CLERK AND RECORDER

(Vote for One) 1

Sheila Reiner (R) . . . . .	192	100.00
-----------------------------	-----	--------

## COUNTY TREASURER

(Vote for One) 1

Janice Rich (R) . . . . .	196	100.00
---------------------------	-----	--------

## COUNTY ASSESSOR

(Vote for One) 1

Barbara A. Brewer (R) . . . . .	188	100.00
---------------------------------	-----	--------

## COUNTY SHERIFF

(Vote for One) 1

Stan Hilkey (R) . . . . .	189	100.00
---------------------------	-----	--------

## COUNTY SURVEYOR

(Vote for One) 1

Patrick R. Green (D) . . . . .	195	100.00
--------------------------------	-----	--------

## COUNTY CORONER

(Vote for One) 1

Dean Havlik (D) . . . . .	196	100.00
---------------------------	-----	--------

## PRECINCT REPORT

2010 GENERAL ELECTION  
MESA COUNTY, COLORADO  
NOVEMBER 2, 2010

## OFFICIAL RESULTS

RUN DATE:11/16/10 12:31 PM

0052 3075539052

	VOTES	PERCENT
Supreme Court Justice - Bender (Vote for One) 1		
YES . . . . .	151	64.26
NO. . . . .	84	35.74

Supreme Court Justice - Martinez (Vote for One) 1		
YES . . . . .	156	65.82
NO. . . . .	81	34.18

Supreme Court Justice - Rice (Vote for One) 1		
YES . . . . .	158	67.23
NO. . . . .	77	32.77

Appeals Judge - Dailey (Vote for One) 1		
YES . . . . .	162	71.68
NO. . . . .	64	28.32

Appeals Judge - Gabriel (Vote for One) 1		
YES . . . . .	158	69.91
NO. . . . .	68	30.09

Appeals Judge - Lichtenstein (Vote for One) 1		
YES . . . . .	155	68.28
NO. . . . .	72	31.72

Appeals Judge - Richman (Vote for One) 1		
YES . . . . .	158	70.22
NO. . . . .	67	29.78

21st District Judge - Gurley (Vote for One) 1		
YES . . . . .	161	71.88
NO. . . . .	63	28.13

21st District Judge - Robison (Vote for One) 1		
YES . . . . .	157	69.16
NO. . . . .	70	30.84

Mesa County Judge - Raaum (Vote for One) 1		
YES . . . . .	152	67.56
NO. . . . .	73	32.44

Amendment P (CONSTITUTIONAL) (Vote for One) 1		
YES . . . . .	84	32.56
NO. . . . .	174	67.44

Amendment Q (CONSTITUTIONAL) (Vote for One) 1		
YES . . . . .	138	54.33
NO. . . . .	116	45.67

Amendment R (CONSTITUTIONAL) (Vote for One) 1		
YES . . . . .	95	37.55
NO. . . . .	158	62.45

Amendment 60 (CONSTITUTIONAL) (Vote for One) 1		
YES . . . . .	73	26.84
NO. . . . .	199	73.16

Amendment 61 (CONSTITUTIONAL) (Vote for One) 1		
YES . . . . .	77	28.10
NO. . . . .	197	71.90

Amendment 62 (CONSTITUTIONAL) (Vote for One) 1		
YES . . . . .	67	25.09
NO. . . . .	200	74.91

Amendment 63 (CONSTITUTIONAL) (Vote for One) 1		
YES . . . . .	121	46.36
NO. . . . .	140	53.64

Proposition 101 (STATUTORY) (Vote for One) 1		
YES . . . . .	90	32.97
NO. . . . .	183	67.03

PRECINCT REPORT

2010 GENERAL ELECTION  
MESA COUNTY, COLORADO  
NOVEMBER 2, 2010

OFFICIAL RESULTS

RUN DATE:11/16/10 12:31 PM

0052 3075539052

VOTES PERCENT

Proposition 102 (STATUTORY)

(Vote for One) 1

YES . . . . .	108	41.38
NO. . . . .	153	58.62

Referred Measure 1A

(Vote for One) 1

YES . . . . .	88	32.47
NO. . . . .	183	67.53

## PRECINCT REPORT

2010 GENERAL ELECTION  
MESA COUNTY, COLORADO  
NOVEMBER 2, 2010

## OFFICIAL RESULTS

RUN DATE:11/16/10 12:31 PM

0053 3075539053

	VOTES	PERCENT
REGISTERED VOTERS - TOTAL . . . . .	1045	
BALLOTS CAST - TOTAL. . . . .	752	
VOTER TURNOUT - TOTAL . . . . .		71.96

## UNITED STATES SENATOR

(Vote for One) 1

Ken Buck (R) . . . . .	367	50.21
Michael F. Bennet (D) . . . . .	284	38.85
Bob Kinsey (G). . . . .	36	4.92
Maclyn "Mac" Stringer (L) . . . . .	21	2.87
Charley Miller (U) . . . . .	8	1.09
J. Moromisato (U). . . . .	7	.96
Jason Napolitano (IR) . . . . .	7	.96
WRITE-IN. . . . .	1	.14

## REPRESENTATIVE TO THE 112TH

## UNITED STATES CONGRESS - DIST 3

(Vote for One) 1

John Salazar (D) . . . . .	287	39.26
Scott R. Tipton (R) . . . . .	385	52.67
Gregory Gilman (L) . . . . .	31	4.24
Jake Segrest (U) . . . . .	25	3.42
WRITE-IN. . . . .	3	.41

## GOVERNOR / LIEUTENANT GOVERNOR

(Vote for One) 1

John Hickenlooper / Joseph Garcia (D) . . . . .	316	43.05
Dan Maes / Tambor Williams (R) . . . . .	118	16.08
Jaimes Brown / Ken Wyble (L) . . . . .	18	2.45
Tom Tancredo / Pat Miller (AC) . . . . .	263	35.83
Jason R. Clark / Victoria A. Adams (U) . . . . .	12	1.63
Paul Noel Fiorino /Heather A. McKibben (U) . . . . .	6	.82
WRITE-IN. . . . .	1	.14

## SECRETARY OF STATE

(Vote for One) 1

Scott Gessler (R). . . . .	314	42.72
Bernie Buescher (D) . . . . .	370	50.34
Amanda Campbell (AC). . . . .	51	6.94

## STATE TREASURER

(Vote for One) 1

Walker Stapleton (R). . . . .	413	58.83
Cary Kennedy (D) . . . . .	289	41.17

## ATTORNEY GENERAL

(Vote for One) 1

Stan Garnett (D) . . . . .	269	37.94
John Suthers (R) . . . . .	440	62.06

REGENT OF THE UNIVERSITY OF  
COLORADO - AT LARGE

(Vote for One) 1

Melissa Hart (D) . . . . .	270	39.07
Steve Bosley (R) . . . . .	362	52.39
Jesse B. Wallace (L). . . . .	59	8.54

## STATE SENATE - DISTRICT 7

(Vote for One) 1

Steve King (R). . . . .	437	59.86
Claudette J. Konola (D). . . . .	257	35.21
Gilbert R. Fuller (L) . . . . .	36	4.93

## STATE REPRESENTATIVE - DISTRICT 55

(Vote for One) 1

Laura K. Bradford (R) . . . . .	529	100.00
---------------------------------	-----	--------

## COUNTY COMMISSIONER

(Vote for One) 1

Steven Acquafresca (R) . . . . .	478	74.11
Stephen Saint (L). . . . .	167	25.89

## COUNTY CLERK AND RECORDER

(Vote for One) 1

Sheila Reiner (R). . . . .	538	100.00
----------------------------	-----	--------

## COUNTY TREASURER

(Vote for One) 1

Janice Rich (R) . . . . .	553	100.00
---------------------------	-----	--------

## COUNTY ASSESSOR

(Vote for One) 1

Barbara A. Brewer (R) . . . . .	540	100.00
---------------------------------	-----	--------

## COUNTY SHERIFF

(Vote for One) 1

Stan Hilkey (R) . . . . .	572	100.00
---------------------------	-----	--------

## COUNTY SURVEYOR

(Vote for One) 1

Patrick R. Green (D). . . . .	521	100.00
-------------------------------	-----	--------

## COUNTY CORONER

(Vote for One) 1

Dean Havlik (D) . . . . .	535	100.00
---------------------------	-----	--------

## PRECINCT REPORT

2010 GENERAL ELECTION  
MESA COUNTY, COLORADO  
NOVEMBER 2, 2010

## OFFICIAL RESULTS

RUN DATE:11/16/10 12:31 PM

0053 3075539053

	VOTES	PERCENT
Supreme Court Justice - Bender (Vote for One) 1		
YES . . . . .	378	62.90
NO. . . . .	223	37.10

Supreme Court Justice - Martinez (Vote for One) 1		
YES . . . . .	361	60.07
NO. . . . .	240	39.93

Supreme Court Justice - Rice (Vote for One) 1		
YES . . . . .	379	63.38
NO. . . . .	219	36.62

Appeals Judge - Dailey (Vote for One) 1		
YES . . . . .	406	68.24
NO. . . . .	189	31.76

Appeals Judge - Gabriel (Vote for One) 1		
YES . . . . .	413	69.41
NO. . . . .	182	30.59

Appeals Judge - Lichtenstein (Vote for One) 1		
YES . . . . .	393	66.16
NO. . . . .	201	33.84

Appeals Judge - Richman (Vote for One) 1		
YES . . . . .	392	66.44
NO. . . . .	198	33.56

21st District Judge - Gurley (Vote for One) 1		
YES . . . . .	441	72.18
NO. . . . .	170	27.82

21st District Judge - Robison (Vote for One) 1		
YES . . . . .	415	67.92
NO. . . . .	196	32.08

Mesa County Judge - Raaum (Vote for One) 1		
YES . . . . .	451	73.69
NO. . . . .	161	26.31

Amendment P (CONSTITUTIONAL) (Vote for One) 1		
YES . . . . .	210	30.97
NO. . . . .	468	69.03

Amendment Q (CONSTITUTIONAL) (Vote for One) 1		
YES . . . . .	343	49.71
NO. . . . .	347	50.29

Amendment R (CONSTITUTIONAL) (Vote for One) 1		
YES . . . . .	241	35.70
NO. . . . .	434	64.30

Amendment 60 (CONSTITUTIONAL) (Vote for One) 1		
YES . . . . .	222	31.22
NO. . . . .	489	68.78

Amendment 61 (CONSTITUTIONAL) (Vote for One) 1		
YES . . . . .	235	32.28
NO. . . . .	493	67.72

Amendment 62 (CONSTITUTIONAL) (Vote for One) 1		
YES . . . . .	244	33.94
NO. . . . .	475	66.06

Amendment 63 (CONSTITUTIONAL) (Vote for One) 1		
YES . . . . .	377	52.58
NO. . . . .	340	47.42

Proposition 101 (STATUTORY) (Vote for One) 1		
YES . . . . .	276	38.07
NO. . . . .	449	61.93

PRECINCT REPORT

2010 GENERAL ELECTION  
MESA COUNTY, COLORADO  
NOVEMBER 2, 2010

OFFICIAL RESULTS

RUN DATE:11/16/10 12:31 PM

0053 3075539053

VOTES PERCENT

Proposition 102 (STATUTORY)

(Vote for One) 1

YES	. . . . .	302	42.90
NO.	. . . . .	402	57.10

Referred Measure 1A

(Vote for One) 1

YES	. . . . .	320	43.66
NO.	. . . . .	413	56.34



## PRECINCT REPORT

2010 GENERAL ELECTION  
MESA COUNTY, COLORADO  
NOVEMBER 2, 2010

## OFFICIAL RESULTS

RUN DATE:11/16/10 12:31 PM

0054 3075539054

	VOTES	PERCENT
REGISTERED VOTERS - TOTAL . . . . .	794	
BALLOTS CAST - TOTAL . . . . .	595	
VOTER TURNOUT - TOTAL . . . . .		74.94

## UNITED STATES SENATOR

(Vote for One) 1

Ken Buck (R) . . . . .	265	46.09
Michael F. Bennet (D) . . . . .	258	44.87
Bob Kinsey (G) . . . . .	23	4.00
Maclyn "Mac" Stringer (L) . . . . .	12	2.09
Charley Miller (U) . . . . .	9	1.57
J. Moromisato (U) . . . . .	2	.35
Jason Napolitano (IR) . . . . .	6	1.04
WRITE-IN. . . . .	0	

## REPRESENTATIVE TO THE 112TH

## UNITED STATES CONGRESS - DIST 3

(Vote for One) 1

John Salazar (D) . . . . .	254	43.87
Scott R. Tipton (R) . . . . .	276	47.67
Gregory Gilman (L) . . . . .	28	4.84
Jake Segrest (U) . . . . .	21	3.63
WRITE-IN. . . . .	0	

## GOVERNOR / LIEUTENANT GOVERNOR

(Vote for One) 1

John Hickenlooper / Joseph Garcia (D) . . . . .	270	46.47
Dan Maes / Tambor Williams (R) . . . . .	97	16.70
Jaimes Brown / Ken Wyble (L) . . . . .	7	1.20
Tom Tancredo / Pat Miller (AC) . . . . .	191	32.87
Jason R. Clark / Victoria A. Adams (U) . . . . .	14	2.41
Paul Noel Fiorino /Heather A. McKibben (U) . . . . .	2	.34
WRITE-IN. . . . .	0	

## SECRETARY OF STATE

(Vote for One) 1

Scott Gessler (R) . . . . .	232	39.93
Bernie Buescher (D) . . . . .	315	54.22
Amanda Campbell (AC) . . . . .	34	5.85

## STATE TREASURER

(Vote for One) 1

Walker Stapleton (R) . . . . .	299	55.37
Cary Kennedy (D) . . . . .	241	44.63

## ATTORNEY GENERAL

(Vote for One) 1

Stan Garnett (D) . . . . .	227	40.97
John Suthers (R) . . . . .	327	59.03

REGENT OF THE UNIVERSITY OF  
COLORADO - AT LARGE

(Vote for One) 1

Melissa Hart (D) . . . . .	220	40.74
Steve Bosley (R) . . . . .	279	51.67
Jesse B. Wallace (L) . . . . .	41	7.59

## STATE SENATE - DISTRICT 7

(Vote for One) 1

Steve King (R) . . . . .	329	57.42
Claudette J. Konola (D) . . . . .	218	38.05
Gilbert R. Fuller (L) . . . . .	26	4.54

## STATE REPRESENTATIVE - DISTRICT 55

(Vote for One) 1

Laura K. Bradford (R) . . . . .	401	100.00
---------------------------------	-----	--------

## COUNTY COMMISSIONER

(Vote for One) 1

Steven Acquafresca (R) . . . . .	376	75.65
Stephen Saint (L) . . . . .	121	24.35

## COUNTY CLERK AND RECORDER

(Vote for One) 1

Sheila Reiner (R) . . . . .	410	100.00
-----------------------------	-----	--------

## COUNTY TREASURER

(Vote for One) 1

Janice Rich (R) . . . . .	419	100.00
---------------------------	-----	--------

## COUNTY ASSESSOR

(Vote for One) 1

Barbara A. Brewer (R) . . . . .	407	100.00
---------------------------------	-----	--------

## COUNTY SHERIFF

(Vote for One) 1

Stan Hilkey (R) . . . . .	433	100.00
---------------------------	-----	--------

## COUNTY SURVEYOR

(Vote for One) 1

Patrick R. Green (D) . . . . .	394	100.00
--------------------------------	-----	--------

## COUNTY CORONER

(Vote for One) 1

Dean Havlik (D) . . . . .	397	100.00
---------------------------	-----	--------

## PRECINCT REPORT

2010 GENERAL ELECTION  
MESA COUNTY, COLORADO  
NOVEMBER 2, 2010

## OFFICIAL RESULTS

RUN DATE:11/16/10 12:31 PM

0054 3075539054

VOTES PERCENT

VOTES PERCENT

Supreme Court Justice - Bender

(Vote for One) 1

YES . . . . .	321	64.98
NO. . . . .	173	35.02

Mesa County Judge - Raaum

(Vote for One) 1

YES . . . . .	362	72.55
NO. . . . .	137	27.45

Supreme Court Justice - Martinez

(Vote for One) 1

YES . . . . .	310	63.01
NO. . . . .	182	36.99

Amendment P (CONSTITUTIONAL)

(Vote for One) 1

YES . . . . .	167	30.93
NO. . . . .	373	69.07

Supreme Court Justice - Rice

(Vote for One) 1

YES . . . . .	316	64.89
NO. . . . .	171	35.11

Amendment Q (CONSTITUTIONAL)

(Vote for One) 1

YES . . . . .	271	49.45
NO. . . . .	277	50.55

Appeals Judge - Dailey

(Vote for One) 1

YES . . . . .	341	70.16
NO. . . . .	145	29.84

Amendment R (CONSTITUTIONAL)

(Vote for One) 1

YES . . . . .	183	34.92
NO. . . . .	341	65.08

Appeals Judge - Gabriel

(Vote for One) 1

YES . . . . .	332	68.88
NO. . . . .	150	31.12

Amendment 60 (CONSTITUTIONAL)

(Vote for One) 1

YES . . . . .	181	31.70
NO. . . . .	390	68.30

Appeals Judge - Lichtenstein

(Vote for One) 1

YES . . . . .	332	68.31
NO. . . . .	154	31.69

Amendment 61 (CONSTITUTIONAL)

(Vote for One) 1

YES . . . . .	187	32.13
NO. . . . .	395	67.87

Appeals Judge - Richman

(Vote for One) 1

YES . . . . .	334	69.15
NO. . . . .	149	30.85

Amendment 62 (CONSTITUTIONAL)

(Vote for One) 1

YES . . . . .	205	35.90
NO. . . . .	366	64.10

21st District Judge - Gurley

(Vote for One) 1

YES . . . . .	361	72.78
NO. . . . .	135	27.22

Amendment 63 (CONSTITUTIONAL)

(Vote for One) 1

YES . . . . .	289	51.24
NO. . . . .	275	48.76

21st District Judge - Robison

(Vote for One) 1

YES . . . . .	345	70.12
NO. . . . .	147	29.88

Proposition 101 (STATUTORY)

(Vote for One) 1

YES . . . . .	212	37.19
NO. . . . .	358	62.81

PRECINCT REPORT

2010 GENERAL ELECTION  
MESA COUNTY, COLORADO  
NOVEMBER 2, 2010

OFFICIAL RESULTS

RUN DATE:11/16/10 12:31 PM

0054 3075539054

VOTES PERCENT

Proposition 102 (STATUTORY)

(Vote for One) 1

YES . . . . .	223	40.55
NO. . . . .	327	59.45

Referred Measure 1A

(Vote for One) 1

YES . . . . .	267	46.60
NO. . . . .	306	53.40

## PRECINCT REPORT

2010 GENERAL ELECTION  
MESA COUNTY, COLORADO  
NOVEMBER 2, 2010

## OFFICIAL RESULTS

RUN DATE:11/16/10 12:31 PM

0055 3075539055

	VOTES	PERCENT
REGISTERED VOTERS - TOTAL . . . . .	1035	
BALLOTS CAST - TOTAL . . . . .	783	
VOTER TURNOUT - TOTAL . . . . .		75.65

## UNITED STATES SENATOR

(Vote for One) 1

Ken Buck (R) . . . . .	415	54.32
Michael F. Bennet (D) . . . . .	289	37.83
Bob Kinsey (G) . . . . .	24	3.14
Maclyn "Mac" Stringer (L) . . . . .	11	1.44
Charley Miller (U) . . . . .	16	2.09
J. Moromisato (U) . . . . .	2	.26
Jason Napolitano (IR) . . . . .	7	.92
WRITE-IN. . . . .	0	

## REPRESENTATIVE TO THE 112TH

## UNITED STATES CONGRESS - DIST 3

(Vote for One) 1

John Salazar (D) . . . . .	287	37.37
Scott R. Tipton (R) . . . . .	444	57.81
Gregory Gilman (L) . . . . .	17	2.21
Jake Segrest (U) . . . . .	20	2.60
WRITE-IN. . . . .	0	

## GOVERNOR / LIEUTENANT GOVERNOR

(Vote for One) 1

John Hickenlooper / Joseph Garcia (D) . . . . .	313	40.70
Dan Maes / Tambor Williams (R) . . . . .	147	19.12
Jaimes Brown / Ken Wyble (L) . . . . .	5	.65
Tom Tancredo / Pat Miller (AC) . . . . .	289	37.58
Jason R. Clark / Victoria A. Adams (U) . . . . .	12	1.56
Paul Noel Fiorino /Heather A. McKibben (U) . . . . .	1	.13
WRITE-IN. . . . .	2	.26

## SECRETARY OF STATE

(Vote for One) 1

Scott Gessler (R) . . . . .	362	47.01
Bernie Buescher (D) . . . . .	361	46.88
Amanda Campbell (AC) . . . . .	47	6.10

## STATE TREASURER

(Vote for One) 1

Walker Stapleton (R) . . . . .	450	62.07
Cary Kennedy (D) . . . . .	275	37.93

## ATTORNEY GENERAL

(Vote for One) 1

Stan Garnett (D) . . . . .	256	34.74
John Suthers (R) . . . . .	481	65.26

VOTES PERCENT

REGENT OF THE UNIVERSITY OF  
COLORADO - AT LARGE

(Vote for One) 1

Melissa Hart (D) . . . . .	265	36.50
Steve Bosley (R) . . . . .	421	57.99
Jesse B. Wallace (L) . . . . .	40	5.51

## STATE SENATE - DISTRICT 7

(Vote for One) 1

Steve King (R) . . . . .	483	63.97
Claudette J. Konoia (D) . . . . .	248	32.85
Gilbert R. Fuller (L) . . . . .	24	3.18

## STATE REPRESENTATIVE - DISTRICT 55

(Vote for One) 1

Laura K. Bradford (R) . . . . .	567	100.00
---------------------------------	-----	--------

## COUNTY COMMISSIONER

(Vote for One) 1

Steven Acquafresca (R) . . . . .	529	79.67
Stephen Saint (L) . . . . .	135	20.33

## COUNTY CLERK AND RECORDER

(Vote for One) 1

Sheila Reiner (R) . . . . .	574	100.00
-----------------------------	-----	--------

## COUNTY TREASURER

(Vote for One) 1

Janice Rich (R) . . . . .	589	100.00
---------------------------	-----	--------

## COUNTY ASSESSOR

(Vote for One) 1

Barbara A. Brewer (R) . . . . .	561	100.00
---------------------------------	-----	--------

## COUNTY SHERIFF

(Vote for One) 1

Stan Hilkey (R) . . . . .	590	100.00
---------------------------	-----	--------

## COUNTY SURVEYOR

(Vote for One) 1

Patrick R. Green (D) . . . . .	495	100.00
--------------------------------	-----	--------

## COUNTY CORONER

(Vote for One) 1

Dean Havlik (D) . . . . .	514	100.00
---------------------------	-----	--------

PRECINCT REPORT

2010 GENERAL ELECTION  
MESA COUNTY, COLORADO  
NOVEMBER 2, 2010

OFFICIAL RESULTS

RUN DATE:11/16/10 12:31 PM

0055 3075539055

VOTES PERCENT			VOTES PERCENT		
Supreme Court Justice - Bender			Mesa County Judge - Raaum		
(Vote for One) 1			(Vote for One) 1		
YES . . . . .	392	62.32	YES . . . . .	455	72.11
NO. . . . .	237	37.68	NO. . . . .	176	27.89
Supreme Court Justice - Martinez			Amendment P (CONSTITUTIONAL)		
(Vote for One) 1			(Vote for One) 1		
YES . . . . .	378	60.77	YES . . . . .	205	29.16
NO. . . . .	244	39.23	NO. . . . .	498	70.84
Supreme Court Justice - Rice			Amendment Q (CONSTITUTIONAL)		
(Vote for One) 1			(Vote for One) 1		
YES . . . . .	382	61.41	YES . . . . .	365	50.55
NO. . . . .	240	38.59	NO. . . . .	357	49.45
Appeals Judge - Dailey			Amendment R (CONSTITUTIONAL)		
(Vote for One) 1			(Vote for One) 1		
YES . . . . .	417	68.70	YES . . . . .	259	37.27
NO. . . . .	190	31.30	NO. . . . .	436	62.73
Appeals Judge - Gabriel			Amendment 60 (CONSTITUTIONAL)		
(Vote for One) 1			(Vote for One) 1		
YES . . . . .	403	66.94	YES . . . . .	227	30.43
NO. . . . .	199	33.06	NO. . . . .	519	69.57
Appeals Judge - Lichtenstein			Amendment 61 (CONSTITUTIONAL)		
(Vote for One) 1			(Vote for One) 1		
YES . . . . .	403	67.39	YES . . . . .	259	33.68
NO. . . . .	195	32.61	NO. . . . .	510	66.32
Appeals Judge - Richman			Amendment 62 (CONSTITUTIONAL)		
(Vote for One) 1			(Vote for One) 1		
YES . . . . .	388	64.88	YES . . . . .	266	35.37
NO. . . . .	210	35.12	NO. . . . .	486	64.63
21st District Judge - Gurley			Amendment 63 (CONSTITUTIONAL)		
(Vote for One) 1			(Vote for One) 1		
YES . . . . .	434	70.57	YES . . . . .	360	48.32
NO. . . . .	181	29.43	NO. . . . .	385	51.68
21st District Judge - Robison			Proposition 101 (STATUTORY)		
(Vote for One) 1			(Vote for One) 1		
YES . . . . .	439	69.79	YES . . . . .	278	36.63
NO. . . . .	190	30.21	NO. . . . .	481	63.37

PRECINCT REPORT

2010 GENERAL ELECTION  
MESA COUNTY, COLORADO  
NOVEMBER 2, 2010

OFFICIAL RESULTS

RUN DATE:11/16/10 12:31 PM

0055 3075539055

VOTES PERCENT

Proposition 102 (STATUTORY)

(Vote for One) 1

YES . . . . .	305	41.72
NO. . . . .	426	58.28

Referred Measure 1A

(Vote for One) 1

YES . . . . .	388	51.60
NO. . . . .	364	48.40

## PRECINCT REPORT

2010 GENERAL ELECTION  
MESA COUNTY, COLORADO  
NOVEMBER 2, 2010

## OFFICIAL RESULTS

RUN DATE:11/16/10 12:31 PM

0056 3075539056

	VOTES	PERCENT
REGISTERED VOTERS - TOTAL . . . . .	983	
BALLOTS CAST - TOTAL . . . . .	747	
VOTER TURNOUT - TOTAL . . . . .		75.99

## UNITED STATES SENATOR

	VOTES	PERCENT
(Vote for One) 1		
Ken Buck (R) . . . . .	456	61.54
Michael F. Bennet (D) . . . . .	223	30.09
Bob Kinsey (G) . . . . .	21	2.83
Maclyn "Mac" Stringer (L) . . . . .	11	1.48
Charley Miller (U) . . . . .	12	1.62
J. Moromisato (U) . . . . .	8	1.08
Jason Napolitano (IR) . . . . .	10	1.35
WRITE-IN. . . . .	0	

REPRESENTATIVE TO THE 112TH  
UNITED STATES CONGRESS - DIST 3

	VOTES	PERCENT
(Vote for One) 1		
John Salazar (D) . . . . .	216	29.39
Scott R. Tipton (R) . . . . .	481	65.44
Gregory Gilman (L) . . . . .	17	2.31
Jake Segrest (U) . . . . .	21	2.86
WRITE-IN. . . . .	0	

## GOVERNOR / LIEUTENANT GOVERNOR

	VOTES	PERCENT
(Vote for One) 1		
John Hickenlooper / Joseph Garcia (D) . . . . .	256	34.69
Dan Maes / Tambor Williams (R) . . . . .	136	18.43
Jaimes Brown / Ken Wyble (L) . . . . .	7	.95
Tom Tancredo / Pat Miller (AC) . . . . .	331	44.85
Jason R. Clark / Victoria A. Adams (U) . . . . .	6	.81
Paul Noel Fiorino /Heather A. McKibben (U) . . . . .	2	.27
WRITE-IN. . . . .	0	

## SECRETARY OF STATE

	VOTES	PERCENT
(Vote for One) 1		
Scott Gessler (R) . . . . .	390	53.28
Bernie Buescher (D) . . . . .	289	39.48
Amanda Campbell (AC) . . . . .	53	7.24

## STATE TREASURER

	VOTES	PERCENT
(Vote for One) 1		
Walker Stapleton (R) . . . . .	486	68.84
Cary Kennedy (D) . . . . .	220	31.16

## ATTORNEY GENERAL

	VOTES	PERCENT
(Vote for One) 1		
Stan Garnett (D) . . . . .	193	26.69
John Suthers (R) . . . . .	530	73.31

REGENT OF THE UNIVERSITY OF  
COLORADO - AT LARGE

	VOTES	PERCENT
(Vote for One) 1		
Melissa Hart (D) . . . . .	205	28.79
Steve Bosley (R) . . . . .	453	63.62
Jesse B. Wallace (L) . . . . .	54	7.58

## STATE SENATE - DISTRICT 7

	VOTES	PERCENT
(Vote for One) 1		
Steve King (R) . . . . .	522	71.02
Claudette J. Konola (D) . . . . .	191	25.99
Gilbert R. Fuller (L) . . . . .	22	2.99

## STATE REPRESENTATIVE - DISTRICT 55

	VOTES	PERCENT
(Vote for One) 1		
Laura K. Bradford (R) . . . . .	576	100.00

## COUNTY COMMISSIONER

	VOTES	PERCENT
(Vote for One) 1		
Steven Acquafresca (R) . . . . .	536	80.36
Stephen Saint (L) . . . . .	131	19.64

## COUNTY CLERK AND RECORDER

	VOTES	PERCENT
(Vote for One) 1		
Sheila Reiner (R) . . . . .	578	100.00

## COUNTY TREASURER

	VOTES	PERCENT
(Vote for One) 1		
Janice Rich (R) . . . . .	591	100.00

## COUNTY ASSESSOR

	VOTES	PERCENT
(Vote for One) 1		
Barbara A. Brewer (R) . . . . .	574	100.00

## COUNTY SHERIFF

	VOTES	PERCENT
(Vote for One) 1		
Stan Hilkey (R) . . . . .	604	100.00

## COUNTY SURVEYOR

	VOTES	PERCENT
(Vote for One) 1		
Patrick R. Green (D) . . . . .	502	100.00

## COUNTY CORONER

	VOTES	PERCENT
(Vote for One) 1		
Dean Havlik (D) . . . . .	508	100.00

## PRECINCT REPORT

2010 GENERAL ELECTION  
MESA COUNTY, COLORADO  
NOVEMBER 2, 2010

## OFFICIAL RESULTS

RUN DATE:11/16/10 12:31 PM

0056 3075539056

	VOTES	PERCENT
Supreme Court Justice - Bender (Vote for One) 1		
YES . . . . .	339	53.05
NO. . . . .	300	46.95

Supreme Court Justice - Martinez (Vote for One) 1		
YES . . . . .	317	49.69
NO. . . . .	321	50.31

Supreme Court Justice - Rice (Vote for One) 1		
YES . . . . .	343	53.34
NO. . . . .	300	46.66

Appeals Judge - Dailey (Vote for One) 1		
YES . . . . .	395	62.50
NO. . . . .	237	37.50

Appeals Judge - Gabriel (Vote for One) 1		
YES . . . . .	381	61.06
NO. . . . .	243	38.94

Appeals Judge - Lichtenstein (Vote for One) 1		
YES . . . . .	381	60.96
NO. . . . .	244	39.04

Appeals Judge - Richman (Vote for One) 1		
YES . . . . .	361	57.76
NO. . . . .	264	42.24

21st District Judge - Gurley (Vote for One) 1		
YES . . . . .	422	66.56
NO. . . . .	212	33.44

21st District Judge - Robison (Vote for One) 1		
YES . . . . .	398	63.07
NO. . . . .	233	36.93

	VOTES	PERCENT
Mesa County Judge - Raaum (Vote for One) 1		
YES . . . . .	429	67.45
NO. . . . .	207	32.55

Amendment P (CONSTITUTIONAL) (Vote for One) 1		
YES . . . . .	194	28.24
NO. . . . .	493	71.76

Amendment Q (CONSTITUTIONAL) (Vote for One) 1		
YES . . . . .	313	45.43
NO. . . . .	376	54.57

Amendment R (CONSTITUTIONAL) (Vote for One) 1		
YES . . . . .	232	34.02
NO. . . . .	450	65.98

Amendment 60 (CONSTITUTIONAL) (Vote for One) 1		
YES . . . . .	223	31.45
NO. . . . .	486	68.55

Amendment 61 (CONSTITUTIONAL) (Vote for One) 1		
YES . . . . .	246	33.70
NO. . . . .	484	66.30

Amendment 62 (CONSTITUTIONAL) (Vote for One) 1		
YES . . . . .	271	37.64
NO. . . . .	449	62.36

Amendment 63 (CONSTITUTIONAL) (Vote for One) 1		
YES . . . . .	409	57.12
NO. . . . .	307	42.88

Proposition 101 (STATUTORY) (Vote for One) 1		
YES . . . . .	290	39.78
NO. . . . .	439	60.22



PRECINCT REPORT

2010 GENERAL ELECTION  
MESA COUNTY, COLORADO  
NOVEMBER 2, 2010

OFFICIAL RESULTS

RUN DATE:11/16/10 12:31 PM

0056 3075539056

VOTES PERCENT

Proposition 102 (STATUTORY)

(Vote for One) 1

YES . . . . .	297	42.37
NO. . . . .	404	57.63

Referred Measure 1A

(Vote for One) 1

YES . . . . .	370	50.62
NO. . . . .	361	49.38

## PRECINCT REPORT

2010 GENERAL ELECTION  
MESA COUNTY, COLORADO  
NOVEMBER 2, 2010

## OFFICIAL RESULTS

RUN DATE:11/16/10 12:31 PM

0057 3075539057

	VOTES	PERCENT
REGISTERED VOTERS - TOTAL . . . . .	763	
BALLOTS CAST - TOTAL. . . . .	561	
VOTER TURNOUT - TOTAL . . . . .		73.53

## UNITED STATES SENATOR

(Vote for One) 1

Ken Buck (R) . . . . .	202	37.27
Michael F. Bennet (D) . . . . .	296	54.61
Bob Kinsey (G). . . . .	18	3.32
Maclyn "Mac" Stringer (L) . . . . .	13	2.40
Charley Miller (U) . . . . .	7	1.29
J. Moromisato (U). . . . .	3	.55
Jason Napolitano (IR) . . . . .	3	.55
WRITE-IN. . . . .	0	

## REPRESENTATIVE TO THE 112TH

## UNITED STATES CONGRESS - DIST 3

(Vote for One) 1

John Salazar (D) . . . . .	305	55.56
Scott R. Tipton (R) . . . . .	208	37.89
Gregory Gilman (L) . . . . .	20	3.64
Jake Segrest (U) . . . . .	14	2.55
WRITE-IN. . . . .	2	.36

## GOVERNOR / LIEUTENANT GOVERNOR

(Vote for One) 1

John Hickenlooper / Joseph Garcia (D) . . . . .	319	58.11
Dan Maes / Tambor Williams (R) . . . . .	72	13.11
Jaimes Brown / Ken Wyble (L) . . . . .	9	1.64
Tom Tancredo / Pat Miller (AC) . . . . .	142	25.87
Jason R. Clark / Victoria A. Adams (U) . . . . .	5	.91
Paul Noel Fiorino /Heather A. McKibben (U) . . . . .	2	.36
WRITE-IN. . . . .	0	

## SECRETARY OF STATE

(Vote for One) 1

Scott Gessler (R). . . . .	178	32.54
Bernie Buescher (D) . . . . .	344	62.89
Amanda Campbell (AC). . . . .	25	4.57

## STATE TREASURER

(Vote for One) 1

Walker Stapleton (R). . . . .	230	44.57
Cary Kennedy (D) . . . . .	286	55.43

## ATTORNEY GENERAL

(Vote for One) 1

Stan Garnett (D) . . . . .	276	52.77
John Suthers (R) . . . . .	247	47.23

## REGENT OF THE UNIVERSITY OF

## COLORADO - AT LARGE

(Vote for One) 1

Melissa Hart (D) . . . . .	272	53.33
Steve Bosley (R) . . . . .	195	38.24
Jesse B. Wallace (L). . . . .	43	8.43

## STATE SENATE - DISTRICT 7

(Vote for One) 1

Steve King (R). . . . .	235	43.68
Claudette J. Konoia (D). . . . .	282	52.42
Gilbert R. Fuller (L) . . . . .	21	3.90

## STATE REPRESENTATIVE - DISTRICT 55

(Vote for One) 1

Laura K. Bradford (R) . . . . .	315	100.00
---------------------------------	-----	--------

## COUNTY COMMISSIONER

(Vote for One) 1

Steven Acquafresca (R) . . . . .	296	67.73
Stephen Saint (L). . . . .	141	32.27

## COUNTY CLERK AND RECORDER

(Vote for One) 1

Sheila Reiner (R). . . . .	343	100.00
----------------------------	-----	--------

## COUNTY TREASURER

(Vote for One) 1

Janice Rich (R) . . . . .	350	100.00
---------------------------	-----	--------

## COUNTY ASSESSOR

(Vote for One) 1

Barbara A. Brewer (R) . . . . .	342	100.00
---------------------------------	-----	--------

## COUNTY SHERIFF

(Vote for One) 1

Stan Hilkey (R) . . . . .	365	100.00
---------------------------	-----	--------

## COUNTY SURVEYOR

(Vote for One) 1

Patrick R. Green (D). . . . .	383	100.00
-------------------------------	-----	--------

## COUNTY CORONER

(Vote for One) 1

Dean Havlik (D) . . . . .	392	100.00
---------------------------	-----	--------

## PRECINCT REPORT

2010 GENERAL ELECTION  
MESA COUNTY, COLORADO  
NOVEMBER 2, 2010

## OFFICIAL RESULTS

RUN DATE:11/16/10 12:31 PM

0057 3075539057

	VOTES	PERCENT		VOTES	PERCENT
Supreme Court Justice - Bender (Vote for One) 1			Mesa County Judge - Raam (Vote for One) 1		
YES . . . . .	286	64.56	YES . . . . .	323	73.41
NO. . . . .	157	35.44	NO. . . . .	117	26.59
Supreme Court Justice - Martinez (Vote for One) 1			Amendment P (CONSTITUTIONAL) (Vote for One) 1		
YES . . . . .	287	65.98	YES . . . . .	160	31.87
NO. . . . .	148	34.02	NO. . . . .	342	68.13
Supreme Court Justice - Rice (Vote for One) 1			Amendment Q (CONSTITUTIONAL) (Vote for One) 1		
YES . . . . .	293	67.05	YES . . . . .	256	50.59
NO. . . . .	144	32.95	NO. . . . .	250	49.41
Appeals Judge - Dailey (Vote for One) 1			Amendment R (CONSTITUTIONAL) (Vote for One) 1		
YES . . . . .	307	70.74	YES . . . . .	163	33.47
NO. . . . .	127	29.26	NO. . . . .	324	66.53
Appeals Judge - Gabriel (Vote for One) 1			Amendment 60 (CONSTITUTIONAL) (Vote for One) 1		
YES . . . . .	304	71.19	YES . . . . .	138	25.56
NO. . . . .	123	28.81	NO. . . . .	402	74.44
Appeals Judge - Lichtenstein (Vote for One) 1			Amendment 61 (CONSTITUTIONAL) (Vote for One) 1		
YES . . . . .	297	68.91	YES . . . . .	147	26.58
NO. . . . .	134	31.09	NO. . . . .	406	73.42
Appeals Judge - Richman (Vote for One) 1			Amendment 62 (CONSTITUTIONAL) (Vote for One) 1		
YES . . . . .	287	67.85	YES . . . . .	161	29.49
NO. . . . .	136	32.15	NO. . . . .	385	70.51
21st District Judge - Gurley (Vote for One) 1			Amendment 63 (CONSTITUTIONAL) (Vote for One) 1		
YES . . . . .	310	70.94	YES . . . . .	213	40.19
NO. . . . .	127	29.06	NO. . . . .	317	59.81
21st District Judge - Robison (Vote for One) 1			Proposition 101 (STATUTORY) (Vote for One) 1		
YES . . . . .	306	69.70	YES . . . . .	171	31.49
NO. . . . .	133	30.30	NO. . . . .	372	68.51

PRECINCT REPORT

2010 GENERAL ELECTION  
MESA COUNTY, COLORADO  
NOVEMBER 2, 2010

## OFFICIAL RESULTS

RUN DATE:11/16/10 12:31 PM

0057 3075539057

	VOTES	PERCENT
1. <i>For</i>	1,000	100.00
2. <i>Against</i>	0	0.00
3. <i>Abstain</i>	0	0.00
4. <i>Blank</i>	0	0.00
5. <i>Other</i>	0	0.00
6. <i>Not a valid ballot</i>	0	0.00
7. <i>Unmarked</i>	0	0.00
8. <i>Overmarked</i>	0	0.00
9. <i>Blank</i>	0	0.00
10. <i>Other</i>	0	0.00
11. <i>Not a valid ballot</i>	0	0.00
12. <i>Unmarked</i>	0	0.00
13. <i>Overmarked</i>	0	0.00
14. <i>Blank</i>	0	0.00
15. <i>Other</i>	0	0.00
16. <i>Not a valid ballot</i>	0	0.00
17. <i>Unmarked</i>	0	0.00
18. <i>Overmarked</i>	0	0.00
19. <i>Blank</i>	0	0.00
20. <i>Other</i>	0	0.00
21. <i>Not a valid ballot</i>	0	0.00
22. <i>Unmarked</i>	0	0.00
23. <i>Overmarked</i>	0	0.00
24. <i>Blank</i>	0	0.00
25. <i>Other</i>	0	0.00
26. <i>Not a valid ballot</i>	0	0.00
27. <i>Unmarked</i>	0	0.00
28. <i>Overmarked</i>	0	0.00
29. <i>Blank</i>	0	0.00
30. <i>Other</i>	0	0.00
31. <i>Not a valid ballot</i>	0	0.00
32. <i>Unmarked</i>	0	0.00
33. <i>Overmarked</i>	0	0.00
34. <i>Blank</i>	0	0.00
35. <i>Other</i>	0	0.00
36. <i>Not a valid ballot</i>	0	0.00
37. <i>Unmarked</i>	0	0.00
38. <i>Overmarked</i>	0	0.00
39. <i>Blank</i>	0	0.00
40. <i>Other</i>	0	0.00
41. <i>Not a valid ballot</i>	0	0.00
42. <i>Unmarked</i>	0	0.00
43. <i>Overmarked</i>	0	0.00
44. <i>Blank</i>	0	0.00
45. <i>Other</i>	0	0.00
46. <i>Not a valid ballot</i>	0	0.00
47. <i>Unmarked</i>	0	0.00
48. <i>Overmarked</i>	0	0.00
49. <i>Blank</i>	0	0.00
50. <i>Other</i>	0	0.00
51. <i>Not a valid ballot</i>	0	0.00
52. <i>Unmarked</i>	0	0.00
53. <i>Overmarked</i>	0	0.00
54. <i>Blank</i>	0	0.00
55. <i>Other</i>	0	0.00
56. <i>Not a valid ballot</i>	0	0.00
57. <i>Unmarked</i>	0	0.00
58. <i>Overmarked</i>	0	0.00
59. <i>Blank</i>	0	0.00
60. <i>Other</i>	0	0.00
61. <i>Not a valid ballot</i>	0	0.00
62. <i>Unmarked</i>	0	0.00
63. <i>Overmarked</i>	0	0.00
64. <i>Blank</i>	0	0.00
65. <i>Other</i>	0	0.00
66. <i>Not a valid ballot</i>	0	0.00
67. <i>Unmarked</i>	0	0.00
68. <i>Overmarked</i>	0	0.00
69. <i>Blank</i>	0	0.00
70. <i>Other</i>	0	0.00
71. <i>Not a valid ballot</i>	0	0.00
72. <i>Unmarked</i>	0	0.00
73. <i>Overmarked</i>	0	0.00
74. <i>Blank</i>	0	0.00
75. <i>Other</i>	0	0.00
76. <i>Not a valid ballot</i>	0	0.00
77. <i>Unmarked</i>	0	0.00
78. <i>Overmarked</i>	0	0.00
79. <i>Blank</i>	0	0.00
80. <i>Other</i>	0	0.00
81. <i>Not a valid ballot</i>	0	0.00
82. <i>Unmarked</i>	0	0.00
83. <i>Overmarked</i>	0	0.00
84. <i>Blank</i>	0	0.00
85. <i>Other</i>	0	0.00
86. <i>Not a valid ballot</i>	0	0.00
87. <i>Unmarked</i>	0	0.00
88. <i>Overmarked</i>	0	0.00
89. <i>Blank</i>	0	0.00
90. <i>Other</i>	0	0.00
91. <i>Not a valid ballot</i>	0	0.00
92. <i>Unmarked</i>	0	0.00
93. <i>Overmarked</i>	0	0.00
94. <i>Blank</i>	0	0.00
95. <i>Other</i>	0	0.00
96. <i>Not a valid ballot</i>	0	0.00
97. <i>Unmarked</i>	0	0.00
98. <i>Overmarked</i>	0	0.00
99. <i>Blank</i>	0	0.00
100. <i>Other</i>	0	0.00
101. <i>Not a valid ballot</i>	0	0.00
102. <i>Unmarked</i>		

Proposition 102 (STATUTORY)

(Vote for One) 1

YES . . . . .	167	32.18
NO. . . . .	352	67.82

Referred Measure 1A

(Vote for One) 1

YES . . . . .	192	34.97
NO. . . . .	357	65.03

## PRECINCT REPORT

2010 GENERAL ELECTION  
MESA COUNTY, COLORADO  
NOVEMBER 2, 2010

## OFFICIAL RESULTS

RUN DATE:11/16/10 12:31 PM

0058 3075539058

## VOTES PERCENT

REGISTERED VOTERS - TOTAL . . . . . 619  
BALLOTS CAST - TOTAL . . . . . 380  
VOTER TURNOUT - TOTAL . . . . . 61.39

## UNITED STATES SENATOR

(Vote for One) 1  
Ken Buck (R) . . . . . 157 42.09  
Michael F. Bennet (D) . . . . . 158 42.36  
Bob Kinsey (G) . . . . . 29 7.77  
Maclyn "Mac" Stringer (L) . . . . . 13 3.49  
Charley Miller (U) . . . . . 3 .80  
J. Moromisato (U) . . . . . 6 1.61  
Jason Napolitano (IR) . . . . . 7 1.88  
WRITE-IN . . . . . 0

REPRESENTATIVE TO THE 112TH  
UNITED STATES CONGRESS - DIST 3

(Vote for One) 1  
John Salazar (D) . . . . . 153 41.13  
Scott R. Tipton (R) . . . . . 173 46.51  
Gregory Gilman (L) . . . . . 20 5.38  
Jake Segrest (U) . . . . . 26 6.99  
WRITE-IN . . . . . 0

## GOVERNOR / LIEUTENANT GOVERNOR

(Vote for One) 1  
John Hickenlooper / Joseph Garcia (D) . . . . . 171 47.37  
Dan Maes / Tambor Williams (R) . . . . . 62 17.17  
Jaimes Brown / Ken Wyble (L) . . . . . 8 2.22  
Tom Tancredo / Pat Miller (AC) . . . . . 103 28.53  
Jason R. Clark / Victoria A. Adams (U) . . . . . 11 3.05  
Paul Noel Fiorino / Heather A. McKibben (U) . . . . . 6 1.66  
WRITE-IN . . . . . 0

## SECRETARY OF STATE

(Vote for One) 1  
Scott Gessler (R) . . . . . 144 39.34  
Bernie Buescher (D) . . . . . 185 50.55  
Amanda Campbell (AC) . . . . . 37 10.11

## STATE TREASURER

(Vote for One) 1  
Walker Stapleton (R) . . . . . 187 55.16  
Cary Kennedy (D) . . . . . 152 44.84

## ATTORNEY GENERAL

(Vote for One) 1  
Stan Garnett (D) . . . . . 150 42.49  
John Suthers (R) . . . . . 203 57.51

## VOTES PERCENT

REGENT OF THE UNIVERSITY OF  
COLORADO - AT LARGE

(Vote for One) 1  
Melissa Hart (D) . . . . . 150 42.49  
Steve Bosley (R) . . . . . 168 47.59  
Jesse B. Wallace (L) . . . . . 35 9.92

## STATE SENATE - DISTRICT 7

(Vote for One) 1  
Steve King (R) . . . . . 198 53.51  
Claudette J. Konola (D) . . . . . 148 40.00  
Gilbert R. Fuller (L) . . . . . 24 6.49

## STATE REPRESENTATIVE - DISTRICT 55

(Vote for One) 1  
Laura K. Bradford (R) . . . . . 263 100.00

## COUNTY COMMISSIONER

(Vote for One) 1  
Steven Acquafresca (R) . . . . . 218 67.91  
Stephen Saint (L) . . . . . 103 32.09

## COUNTY CLERK AND RECORDER

(Vote for One) 1  
Sheila Reiner (R) . . . . . 269 100.00

## COUNTY TREASURER

(Vote for One) 1  
Janice Rich (R) . . . . . 274 100.00

## COUNTY ASSESSOR

(Vote for One) 1  
Barbara A. Brewer (R) . . . . . 273 100.00

## COUNTY SHERIFF

(Vote for One) 1  
Stan Hilkey (R) . . . . . 279 100.00

## COUNTY SURVEYOR

(Vote for One) 1  
Patrick R. Green (D) . . . . . 273 100.00

## COUNTY CORONER

(Vote for One) 1  
Dean Havlik (D) . . . . . 275 100.00

## PRECINCT REPORT

2010 GENERAL ELECTION  
MESA COUNTY, COLORADO  
NOVEMBER 2, 2010

## OFFICIAL RESULTS

RUN DATE:11/16/10 12:31 PM

0058 3075539058

	VOTES	PERCENT
Supreme Court Justice - Bender (Vote for One) 1		
YES . . . . .	210	65.83
NO. . . . .	109	34.17

Supreme Court Justice - Martinez (Vote for One) 1		
YES . . . . .	202	64.95
NO. . . . .	109	35.05

Supreme Court Justice - Rice (Vote for One) 1		
YES . . . . .	203	64.86
NO. . . . .	110	35.14

Appeals Judge - Dailey (Vote for One) 1		
YES . . . . .	217	70.45
NO. . . . .	91	29.55

Appeals Judge - Gabriel (Vote for One) 1		
YES . . . . .	211	69.18
NO. . . . .	94	30.82

Appeals Judge - Lichtenstein (Vote for One) 1		
YES . . . . .	212	69.06
NO. . . . .	95	30.94

Appeals Judge - Richman (Vote for One) 1		
YES . . . . .	208	67.97
NO. . . . .	98	32.03

21st District Judge - Gurley (Vote for One) 1		
YES . . . . .	223	70.79
NO. . . . .	92	29.21

21st District Judge - Robison (Vote for One) 1		
YES . . . . .	215	67.82
NO. . . . .	102	32.18

	VOTES	PERCENT
Mesa County Judge - Raaum (Vote for One) 1		
YES . . . . .	220	69.62
NO. . . . .	96	30.38

Amendment P (CONSTITUTIONAL) (Vote for One) 1		
YES . . . . .	103	30.47
NO. . . . .	235	69.53

Amendment Q (CONSTITUTIONAL) (Vote for One) 1		
YES . . . . .	170	49.56
NO. . . . .	173	50.44

Amendment R (CONSTITUTIONAL) (Vote for One) 1		
YES . . . . .	128	37.32
NO. . . . .	215	62.68

Amendment 60 (CONSTITUTIONAL) (Vote for One) 1		
YES . . . . .	121	33.99
NO. . . . .	235	66.01

Amendment 61 (CONSTITUTIONAL) (Vote for One) 1		
YES . . . . .	135	36.49
NO. . . . .	235	63.51

Amendment 62 (CONSTITUTIONAL) (Vote for One) 1		
YES . . . . .	131	35.50
NO. . . . .	238	64.50

Amendment 63 (CONSTITUTIONAL) (Vote for One) 1		
YES . . . . .	186	51.52
NO. . . . .	175	48.48

Proposition 101 (STATUTORY) (Vote for One) 1		
YES . . . . .	157	43.01
NO. . . . .	208	56.99

PRECINCT REPORT

2010 GENERAL ELECTION  
MESA COUNTY, COLORADO  
NOVEMBER 2, 2010

OFFICIAL RESULTS

RUN DATE:11/16/10 12:31 PM

0058 3075539058

VOTES PERCENT

Proposition 102 (STATUTORY)

(Vote for One) 1

YES . . . . .	156	43.70
NO. . . . .	201	56.30

Referred Measure 1A

(Vote for One) 1

YES . . . . .	154	41.40
NO. . . . .	218	58.60

## PRECINCT REPORT

2010 GENERAL ELECTION  
MESA COUNTY, COLORADO  
NOVEMBER 2, 2010

## OFFICIAL RESULTS

RUN DATE:11/16/10 12:31 PM

0059 3075539059

	VOTES	PERCENT
REGISTERED VOTERS - TOTAL . . . . .	654	
BALLOTS CAST - TOTAL . . . . .	446	
VOTER TURNOUT - TOTAL . . . . .		68.20

## UNITED STATES SENATOR

	VOTES	PERCENT
(Vote for One) 1		
Ken Buck (R) . . . . .	245	56.32
Michael F. Bennet (D) . . . . .	146	33.56
Bob Kinsey (G) . . . . .	19	4.37
Maclyn "Mac" Stringer (L) . . . . .	8	1.84
Charley Miller (U) . . . . .	6	1.38
J. Moromisato (U) . . . . .	2	.46
Jason Napolitano (IR) . . . . .	7	1.61
WRITE-IN . . . . .	2	.46

REPRESENTATIVE TO THE 112TH  
UNITED STATES CONGRESS - DIST 3

	VOTES	PERCENT
(Vote for One) 1		
John Salazar (D) . . . . .	154	35.57
Scott R. Tipton (R) . . . . .	242	55.89
Gregory Gilman (L) . . . . .	20	4.62
Jake Segrest (U) . . . . .	17	3.93
WRITE-IN . . . . .	0	

## GOVERNOR / LIEUTENANT GOVERNOR

	VOTES	PERCENT
(Vote for One) 1		
John Hickenlooper / Joseph Garcia (D) . . . . .	175	40.14
Dan Maes / Tambor Williams (R) . . . . .	96	22.02
Jaimes Brown / Ken Wyble (L) . . . . .	4	.92
Tom Tancredo / Pat Miller (AC) . . . . .	152	34.86
Jason R. Clark / Victoria A. Adams (U) . . . . .	6	1.38
Paul Noel Fiorino /Heather A. McKibben (U) . . . . .	3	.69
WRITE-IN . . . . .	0	

## SECRETARY OF STATE

	VOTES	PERCENT
(Vote for One) 1		
Scott Gessler (R) . . . . .	209	48.38
Bernie Buescher (D) . . . . .	185	42.82
Amanda Campbell (AC) . . . . .	38	8.80

## STATE TREASURER

	VOTES	PERCENT
(Vote for One) 1		
Walker Stapleton (R) . . . . .	264	64.39
Cary Kennedy (D) . . . . .	146	35.61

## ATTORNEY GENERAL

	VOTES	PERCENT
(Vote for One) 1		
Stan Garnett (D) . . . . .	138	33.25
John Suthers (R) . . . . .	277	66.75

REGENT OF THE UNIVERSITY OF  
COLORADO - AT LARGE

	VOTES	PERCENT
(Vote for One) 1		
Melissa Hart (D) . . . . .	150	36.14
Steve Bosley (R) . . . . .	233	56.14
Jesse B. Wallace (L) . . . . .	32	7.71

## STATE SENATE - DISTRICT 7

	VOTES	PERCENT
(Vote for One) 1		
Steve King (R) . . . . .	277	64.57
Claudette J. Konola (D) . . . . .	124	28.90
Gilbert R. Fuller (L) . . . . .	28	6.53

## STATE REPRESENTATIVE - DISTRICT 55

	VOTES	PERCENT
(Vote for One) 1		
Laura K. Bradford (R) . . . . .	332	100.00

## COUNTY COMMISSIONER

	VOTES	PERCENT
(Vote for One) 1		
Steven Acquafresca (R) . . . . .	278	71.83
Stephen Saint (L) . . . . .	109	28.17

## COUNTY CLERK AND RECORDER

	VOTES	PERCENT
(Vote for One) 1		
Sheila Reiner (R) . . . . .	342	100.00

## COUNTY TREASURER

	VOTES	PERCENT
(Vote for One) 1		
Janice Rich (R) . . . . .	347	100.00

## COUNTY ASSESSOR

	VOTES	PERCENT
(Vote for One) 1		
Barbara A. Brewer (R) . . . . .	333	100.00

## COUNTY SHERIFF

	VOTES	PERCENT
(Vote for One) 1		
Stan Hilkey (R) . . . . .	343	100.00

## COUNTY SURVEYOR

	VOTES	PERCENT
(Vote for One) 1		
Patrick R. Green (D) . . . . .	301	100.00

## COUNTY CORONER

	VOTES	PERCENT
(Vote for One) 1		
Dean Havlik (D) . . . . .	305	100.00



## PRECINCT REPORT

2010 GENERAL ELECTION  
MESA COUNTY, COLORADO  
NOVEMBER 2, 2010

## OFFICIAL RESULTS

RUN DATE:11/16/10 12:31 PM

0059 3075539059

	VOTES	PERCENT
Supreme Court Justice - Bender (Vote for One) 1		
YES . . . . .	221	58.31
NO. . . . .	158	41.69

Supreme Court Justice - Martinez (Vote for One) 1		
YES . . . . .	212	56.08
NO. . . . .	166	43.92

Supreme Court Justice - Rice (Vote for One) 1		
YES . . . . .	219	58.09
NO. . . . .	158	41.91

Appeals Judge - Dailey (Vote for One) 1		
YES . . . . .	239	64.59
NO. . . . .	131	35.41

Appeals Judge - Gabriel (Vote for One) 1		
YES . . . . .	237	63.88
NO. . . . .	134	36.12

Appeals Judge - Lichtenstein (Vote for One) 1		
YES . . . . .	241	65.14
NO. . . . .	129	34.86

Appeals Judge - Richman (Vote for One) 1		
YES . . . . .	237	64.58
NO. . . . .	130	35.42

21st District Judge - Gurley (Vote for One) 1		
YES . . . . .	254	67.91
NO. . . . .	120	32.09

21st District Judge - Robison (Vote for One) 1		
YES . . . . .	249	66.76
NO. . . . .	124	33.24

	VOTES	PERCENT
Mesa County Judge - Raam (Vote for One) 1		
YES . . . . .	251	66.40
NO. . . . .	127	33.60

Amendment P (CONSTITUTIONAL) (Vote for One) 1		
YES . . . . .	130	32.58
NO. . . . .	269	67.42

Amendment Q (CONSTITUTIONAL) (Vote for One) 1		
YES . . . . .	204	50.50
NO. . . . .	200	49.50

Amendment R (CONSTITUTIONAL) (Vote for One) 1		
YES . . . . .	170	43.48
NO. . . . .	221	56.52

Amendment 60 (CONSTITUTIONAL) (Vote for One) 1		
YES . . . . .	162	38.66
NO. . . . .	257	61.34

Amendment 61 (CONSTITUTIONAL) (Vote for One) 1		
YES . . . . .	185	42.43
NO. . . . .	251	57.57

Amendment 62 (CONSTITUTIONAL) (Vote for One) 1		
YES . . . . .	174	40.75
NO. . . . .	253	59.25

Amendment 63 (CONSTITUTIONAL) (Vote for One) 1		
YES . . . . .	250	58.41
NO. . . . .	178	41.59

Proposition 101 (STATUTORY) (Vote for One) 1		
YES . . . . .	190	44.08
NO. . . . .	241	55.92

PRECINCT REPORT

2010 GENERAL ELECTION  
MESA COUNTY, COLORADO  
NOVEMBER 2, 2010

OFFICIAL RESULTS

RUN DATE:11/16/10 12:31 PM

0059 3075539059

VOTES PERCENT

Proposition 102 (STATUTORY)

(Vote for One) 1

YES . . . . .	172	41.95
NO. . . . .	238	58.05

Referred Measure 1A

(Vote for One) 1

YES . . . . .	199	45.64
NO. . . . .	237	54.36

## PRECINCT REPORT

2010 GENERAL ELECTION  
MESA COUNTY, COLORADO  
NOVEMBER 2, 2010

## OFFICIAL RESULTS

RUN DATE:11/16/10 12:31 PM

0060 3075539060

	VOTES	PERCENT
REGISTERED VOTERS - TOTAL . . . . .	554	
BALLOTS CAST - TOTAL . . . . .	366	
VOTER TURNOUT - TOTAL . . . . .		66.06

## UNITED STATES SENATOR

(Vote for One) 1

Ken Buck (R) . . . . .	183	51.55
Michael F. Bennet (D) . . . . .	140	39.44
Bob Kinsey (G) . . . . .	12	3.38
Maclyn "Mac" Stringer (L) . . . . .	4	1.13
Charley Miller (U) . . . . .	6	1.69
J. Moromisato (U) . . . . .	4	1.13
Jason Napolitano (IR) . . . . .	6	1.69
WRITE-IN. . . . .	0	

## REPRESENTATIVE TO THE 112TH

UNITED STATES CONGRESS - DIST 3

(Vote for One) 1

John Salazar (D) . . . . .	128	35.96
Scott R. Tipton (R) . . . . .	196	55.06
Gregory Gilman (L) . . . . .	15	4.21
Jake Segrest (U) . . . . .	17	4.78
WRITE-IN. . . . .	0	

## GOVERNOR / LIEUTENANT GOVERNOR

(Vote for One) 1

John Hickenlooper / Joseph Garcia (D) . . . . .	138	38.12
Dan Maes / Tambor Williams (R) . . . . .	85	23.48
Jaimes Brown / Ken Wyble (L) . . . . .	5	1.38
Tom Tancredo / Pat Miller (AC) . . . . .	127	35.08
Jason R. Clark / Victoria A. Adams (U) . . . . .	5	1.38
Paul Noel Fiorino / Heather A. McKibben (U) . . . . .	1	.28
WRITE-IN. . . . .	1	.28

## SECRETARY OF STATE

(Vote for One) 1

Scott Gessler (R) . . . . .	165	46.48
Bernie Buescher (D) . . . . .	158	44.51
Amanda Campbell (AC) . . . . .	32	9.01

## STATE TREASURER

(Vote for One) 1

Walker Stapleton (R) . . . . .	212	62.54
Cary Kennedy (D) . . . . .	127	37.46

## ATTORNEY GENERAL

(Vote for One) 1

Stan Garnett (D) . . . . .	123	35.24
John Suthers (R) . . . . .	226	64.76

REGENT OF THE UNIVERSITY OF  
COLORADO - AT LARGE

(Vote for One) 1

Melissa Hart (D) . . . . .	120	34.99
Steve Bosley (R) . . . . .	198	57.73
Jesse B. Wallace (L) . . . . .	25	7.29

## STATE SENATE - DISTRICT 7

(Vote for One) 1

Steve King (R) . . . . .	225	63.38
Claudette J. Konola (D) . . . . .	115	32.39
Gilbert R. Fuller (L) . . . . .	15	4.23

## STATE REPRESENTATIVE - DISTRICT 55

(Vote for One) 1

Laura K. Bradford (R) . . . . .	267	100.00
---------------------------------	-----	--------

## COUNTY COMMISSIONER

(Vote for One) 1

Steven Acquafresca (R) . . . . .	226	74.59
Stephen Saint (L) . . . . .	77	25.41

## COUNTY CLERK AND RECORDER

(Vote for One) 1

Sheila Reiner (R) . . . . .	265	100.00
-----------------------------	-----	--------

## COUNTY TREASURER

(Vote for One) 1

Janice Rich (R) . . . . .	269	100.00
---------------------------	-----	--------

## COUNTY ASSESSOR

(Vote for One) 1

Barbara A. Brewer (R) . . . . .	261	100.00
---------------------------------	-----	--------

## COUNTY SHERIFF

(Vote for One) 1

Stan Hilkey (R) . . . . .	267	100.00
---------------------------	-----	--------

## COUNTY SURVEYOR

(Vote for One) 1

Patrick R. Green (D) . . . . .	246	100.00
--------------------------------	-----	--------

## COUNTY CORONER

(Vote for One) 1

Dean Havlik (D) . . . . .	252	100.00
---------------------------	-----	--------

## PRECINCT REPORT

2010 GENERAL ELECTION  
MESA COUNTY, COLORADO  
NOVEMBER 2, 2010

## OFFICIAL RESULTS

RUN DATE:11/16/10 12:31 PM

0060 3075539060

VOTES PERCENT

VOTES PERCENT

## Supreme Court Justice - Bender

(Vote for One) 1

YES . . . . .	196	63.23
NO. . . . .	114	36.77

## Mesa County Judge - Raaum

(Vote for One) 1

YES . . . . .	208	68.65
NO. . . . .	95	31.35

## Supreme Court Justice - Martinez

(Vote for One) 1

YES . . . . .	179	58.50
NO. . . . .	127	41.50

## Amendment P (CONSTITUTIONAL)

(Vote for One) 1

YES . . . . .	79	24.53
NO. . . . .	243	75.47

## Supreme Court Justice - Rice

(Vote for One) 1

YES . . . . .	193	63.28
NO. . . . .	112	36.72

## Amendment Q (CONSTITUTIONAL)

(Vote for One) 1

YES . . . . .	154	46.95
NO. . . . .	174	53.05

## Appeals Judge - Dailey

(Vote for One) 1

YES . . . . .	200	66.45
NO. . . . .	101	33.55

## Amendment R (CONSTITUTIONAL)

(Vote for One) 1

YES . . . . .	110	34.70
NO. . . . .	207	65.30

## Appeals Judge - Gabriel

(Vote for One) 1

YES . . . . .	196	65.77
NO. . . . .	102	34.23

## Amendment 60 (CONSTITUTIONAL)

(Vote for One) 1

YES . . . . .	106	30.64
NO. . . . .	240	69.36

## Appeals Judge - Lichtenstein

(Vote for One) 1

YES . . . . .	190	63.12
NO. . . . .	111	36.88

## Amendment 61 (CONSTITUTIONAL)

(Vote for One) 1

YES . . . . .	116	32.40
NO. . . . .	242	67.60

## Appeals Judge - Richman

(Vote for One) 1

YES . . . . .	187	62.75
NO. . . . .	111	37.25

## Amendment 62 (CONSTITUTIONAL)

(Vote for One) 1

YES . . . . .	142	40.11
NO. . . . .	212	59.89

## 21st District Judge - Gurley

(Vote for One) 1

YES . . . . .	201	66.78
NO. . . . .	100	33.22

## Amendment 63 (CONSTITUTIONAL)

(Vote for One) 1

YES . . . . .	182	52.00
NO. . . . .	168	48.00

## 21st District Judge - Robison

(Vote for One) 1

YES . . . . .	188	62.88
NO. . . . .	111	37.12

## Proposition 101 (STATUTORY)

(Vote for One) 1

YES . . . . .	133	37.36
NO. . . . .	223	62.64

PRECINCT REPORT

2010 GENERAL ELECTION  
MESA COUNTY, COLORADO  
NOVEMBER 2, 2010

OFFICIAL RESULTS

RUN DATE:11/16/10 12:31 PM

0060 3075539060

VOTES PERCENT

Proposition 102 (STATUTORY)

(Vote for One) 1

YES . . . . .	149	43.70
NO. . . . .	192	56.30

Referred Measure 1A

(Vote for One) 1

YES . . . . .	163	46.05
NO. . . . .	191	53.95

## PRECINCT REPORT

2010 GENERAL ELECTION  
MESA COUNTY, COLORADO  
NOVEMBER 2, 2010

## OFFICIAL RESULTS

RUN DATE:11/16/10 12:31 PM

0061 3075539061

	VOTES	PERCENT
REGISTERED VOTERS - TOTAL . . . . .	830	
BALLOTS CAST - TOTAL. . . . .	635	
VOTER TURNOUT - TOTAL . . . . .		76.51

## UNITED STATES SENATOR

(Vote for One) 1

Ken Buck (R) . . . . .	369	59.81
Michael F. Bennet (D) . . . . .	200	32.41
Bob Kinsey (G). . . . .	26	4.21
Maclyn "Mac" Stringer (L) . . . . .	5	.81
Charley Miller (U) . . . . .	4	.65
J. Moromisato (U). . . . .	4	.65
Jason Napolitano (IR) . . . . .	9	1.46
WRITE-IN. . . . .	0	

## REPRESENTATIVE TO THE 112TH

## UNITED STATES CONGRESS - DIST 3

(Vote for One) 1

John Salazar (D) . . . . .	208	33.44
Scott R. Tipton (R) . . . . .	376	60.45
Gregory Gilman (L) . . . . .	16	2.57
Jake Segrest (U) . . . . .	22	3.54
WRITE-IN. . . . .	0	

## GOVERNOR / LIEUTENANT GOVERNOR

(Vote for One) 1

John Hickenlooper / Joseph Garcia (D) . . . . .	237	37.92
Dan Maes / Tambor Williams (R) . . . . .	103	16.48
Jaimes Brown / Ken Wyble (L) . . . . .	8	1.28
Tom Tancredo / Pat Miller (AC) . . . . .	268	42.88
Jason R. Clark / Victoria A. Adams (U) . . . . .	6	.96
Paul Noel Fiorino /Heather A. McKibben (U) . . . . .	3	.48
WRITE-IN. . . . .	0	

## SECRETARY OF STATE

(Vote for One) 1

Scott Gessler (R). . . . .	308	49.44
Bernie Buescher (D) . . . . .	269	43.18
Amanda Campbell (AC). . . . .	46	7.38

## STATE TREASURER

(Vote for One) 1

Walker Stapleton (R). . . . .	393	66.95
Cary Kennedy (D) . . . . .	194	33.05

## ATTORNEY GENERAL

(Vote for One) 1

Stan Garnett (D) . . . . .	195	32.23
John Suthers (R) . . . . .	410	67.77

REGENT OF THE UNIVERSITY OF  
COLORADO - AT LARGE

(Vote for One) 1

Melissa Hart (D) . . . . .	190	32.76
Steve Bosley (R) . . . . .	347	59.83
Jesse B. Wallace (L). . . . .	43	7.41

## STATE SENATE - DISTRICT 7

(Vote for One) 1

Steve King (R). . . . .	408	65.59
Claudette J. Konoła (D). . . . .	191	30.71
Gilbert R. Fuller (L) . . . . .	23	3.70

## STATE REPRESENTATIVE - DISTRICT 55

(Vote for One) 1

Laura K. Bradford (R) . . . . .	482	100.00
---------------------------------	-----	--------

## COUNTY COMMISSIONER

(Vote for One) 1

Steven Acquafresca (R) . . . . .	429	78.14
Stephen Saint (L). . . . .	120	21.86

## COUNTY CLERK AND RECORDER

(Vote for One) 1

Sheila Reiner (R). . . . .	478	100.00
----------------------------	-----	--------

## COUNTY TREASURER

(Vote for One) 1

Janice Rich (R) . . . . .	499	100.00
---------------------------	-----	--------

## COUNTY ASSESSOR

(Vote for One) 1

Barbara A. Brewer (R) . . . . .	467	100.00
---------------------------------	-----	--------

## COUNTY SHERIFF

(Vote for One) 1

Stan Hilkey (R) . . . . .	494	100.00
---------------------------	-----	--------

## COUNTY SURVEYOR

(Vote for One) 1

Patrick R. Green (D). . . . .	422	100.00
-------------------------------	-----	--------

## COUNTY CORONER

(Vote for One) 1

Dean Havlik (D) . . . . .	431	100.00
---------------------------	-----	--------

## PRECINCT REPORT

2010 GENERAL ELECTION  
MESA COUNTY, COLORADO  
NOVEMBER 2, 2010

## OFFICIAL RESULTS

RUN DATE:11/16/10 12:31 PM

0061 3075539061

	VOTES	PERCENT		VOTES	PERCENT
Supreme Court Justice - Bender (Vote for One) 1			Mesa County Judge - Raaum (Vote for One) 1		
YES . . . . .	289	55.05	YES . . . . .	360	69.36
NO. . . . .	236	44.95	NO. . . . .	159	30.64
Supreme Court Justice - Martinez (Vote for One) 1			Amendment P (CONSTITUTIONAL) (Vote for One) 1		
YES . . . . .	260	50.88	YES . . . . .	154	26.64
NO. . . . .	251	49.12	NO. . . . .	424	73.36
Supreme Court Justice - Rice (Vote for One) 1			Amendment Q (CONSTITUTIONAL) (Vote for One) 1		
YES . . . . .	277	54.53	YES . . . . .	274	46.05
NO. . . . .	231	45.47	NO. . . . .	321	53.95
Appeals Judge - Dailey (Vote for One) 1			Amendment R (CONSTITUTIONAL) (Vote for One) 1		
YES . . . . .	332	65.23	YES . . . . .	176	31.15
NO. . . . .	177	34.77	NO. . . . .	389	68.85
Appeals Judge - Gabriel (Vote for One) 1			Amendment 60 (CONSTITUTIONAL) (Vote for One) 1		
YES . . . . .	299	58.97	YES . . . . .	196	31.97
NO. . . . .	208	41.03	NO. . . . .	417	68.03
Appeals Judge - Lichtenstein (Vote for One) 1			Amendment 61 (CONSTITUTIONAL) (Vote for One) 1		
YES . . . . .	309	60.35	YES . . . . .	226	35.82
NO. . . . .	203	39.65	NO. . . . .	405	64.18
Appeals Judge - Richman (Vote for One) 1			Amendment 62 (CONSTITUTIONAL) (Vote for One) 1		
YES . . . . .	302	59.80	YES . . . . .	246	40.20
NO. . . . .	203	40.20	NO. . . . .	366	59.80
21st District Judge - Gurley (Vote for One) 1			Amendment 63 (CONSTITUTIONAL) (Vote for One) 1		
YES . . . . .	353	69.63	YES . . . . .	348	57.90
NO. . . . .	154	30.37	NO. . . . .	253	42.10
21st District Judge - Robison (Vote for One) 1			Proposition 101 (STATUTORY) (Vote for One) 1		
YES . . . . .	333	64.29	YES . . . . .	251	39.97
NO. . . . .	185	35.71	NO. . . . .	377	60.03

RUN DATE:11/16/10 12:31 PM

0061 3075539061

VOTES PERCENT

Proposition 102 (STATUTORY)

(Vote for One) 1

YES	. . . . .	276	45.77
NO.	. . . . .	327	54.23

Referred Measure 1A

(Vote for One) 1

YES	. . . . .	322	52.02
NO.	. . . . .	297	47.98



## PRECINCT REPORT

2010 GENERAL ELECTION  
MESA COUNTY, COLORADO  
NOVEMBER 2, 2010

## OFFICIAL RESULTS

RUN DATE:11/16/10 12:31 PM

0062 3075539062

	VOTES	PERCENT
REGISTERED VOTERS - TOTAL . . . . .	697	
BALLOTS CAST - TOTAL . . . . .	534	
VOTER TURNOUT - TOTAL . . . . .		76.61

## UNITED STATES SENATOR

(Vote for One) 1

Ken Buck (R) . . . . .	274	52.90
Michael F. Bennet (D) . . . . .	174	33.59
Bob Kinsey (G) . . . . .	21	4.05
Maclyn "Mac" Stringer (L) . . . . .	17	3.28
Charley Miller (U) . . . . .	14	2.70
J. Moromisato (U) . . . . .	7	1.35
Jason Napolitano (IR) . . . . .	11	2.12
WRITE-IN. . . . .	0	

## REPRESENTATIVE TO THE 112TH

UNITED STATES CONGRESS - DIST 3

(Vote for One) 1

John Salazar (D) . . . . .	184	35.32
Scott R. Tipton (R) . . . . .	283	54.32
Gregory Gilman (L) . . . . .	23	4.41
Jake Segrest (U) . . . . .	31	5.95
WRITE-IN. . . . .	0	

## GOVERNOR / LIEUTENANT GOVERNOR

(Vote for One) 1

John Hickenlooper / Joseph Garcia (D) . . . . .	189	36.07
Dan Maes / Tambor Williams (R) . . . . .	87	16.60
Jaimes Brown / Ken Wyble (L) . . . . .	13	2.48
Tom Tancredo / Pat Miller (AC) . . . . .	217	41.41
Jason R. Clark / Victoria A. Adams (U) . . . . .	13	2.48
Paul Noel Fiorino /Heather A. McKibben (U) . . . . .	5	.95
WRITE-IN. . . . .	0	

## SECRETARY OF STATE

(Vote for One) 1

Scott Gessler (R) . . . . .	229	43.87
Bernie Buescher (D) . . . . .	240	45.98
Amanda Campbell (AC) . . . . .	53	10.15

## STATE TREASURER

(Vote for One) 1

Walker Stapleton (R) . . . . .	308	62.73
Cary Kennedy (D) . . . . .	183	37.27

## ATTORNEY GENERAL

(Vote for One) 1

Stan Garnett (D) . . . . .	174	35.08
John Suthers (R) . . . . .	322	64.92

REGENT OF THE UNIVERSITY OF  
COLORADO - AT LARGE

(Vote for One) 1

Melissa Hart (D) . . . . .	170	34.34
Steve Bosley (R) . . . . .	283	57.17
Jesse B. Wallace (L) . . . . .	42	8.48

## STATE SENATE - DISTRICT 7

(Vote for One) 1

Steve King (R) . . . . .	326	63.06
Claudette J. Konola (D) . . . . .	158	30.56
Gilbert R. Fuller (L) . . . . .	33	6.38

## STATE REPRESENTATIVE - DISTRICT 55

(Vote for One) 1

Laura K. Bradford (R) . . . . .	397	100.00
---------------------------------	-----	--------

## COUNTY COMMISSIONER

(Vote for One) 1

Steven Acquafresca (R) . . . . .	337	74.07
Stephen Saint (L) . . . . .	118	25.93

## COUNTY CLERK AND RECORDER

(Vote for One) 1

Sheila Reiner (R) . . . . .	396	100.00
-----------------------------	-----	--------

## COUNTY TREASURER

(Vote for One) 1

Janice Rich (R) . . . . .	413	100.00
---------------------------	-----	--------

## COUNTY ASSESSOR

(Vote for One) 1

Barbara A. Brewer (R) . . . . .	390	100.00
---------------------------------	-----	--------

## COUNTY SHERIFF

(Vote for One) 1

Stan Hilkey (R) . . . . .	413	100.00
---------------------------	-----	--------

## COUNTY SURVEYOR

(Vote for One) 1

Patrick R. Green (D) . . . . .	366	100.00
--------------------------------	-----	--------

## COUNTY CORONER

(Vote for One) 1

Dean Havlik (D) . . . . .	376	100.00
---------------------------	-----	--------

## PRECINCT REPORT

2010 GENERAL ELECTION  
MESA COUNTY, COLORADO  
NOVEMBER 2, 2010

## OFFICIAL RESULTS

RUN DATE:11/16/10 12:31 PM

0062 3075539062

	VOTES	PERCENT
Supreme Court Justice - Bender (Vote for One) 1		
YES . . . . .	257	55.87
NO. . . . .	203	44.13

Supreme Court Justice - Martinez (Vote for One) 1		
YES . . . . .	247	53.81
NO. . . . .	212	46.19

Supreme Court Justice - Rice (Vote for One) 1		
YES . . . . .	260	56.16
NO. . . . .	203	43.84

Appeals Judge - Dailey (Vote for One) 1		
YES . . . . .	284	62.69
NO. . . . .	169	37.31

Appeals Judge - Gabriel (Vote for One) 1		
YES . . . . .	277	62.11
NO. . . . .	169	37.89

Appeals Judge - Lichtenstein (Vote for One) 1		
YES . . . . .	270	60.13
NO. . . . .	179	39.87

Appeals Judge - Richman (Vote for One) 1		
YES . . . . .	266	60.05
NO. . . . .	177	39.95

21st District Judge - Gurley (Vote for One) 1		
YES . . . . .	279	62.00
NO. . . . .	171	38.00

21st District Judge - Robison (Vote for One) 1		
YES . . . . .	271	60.49
NO. . . . .	177	39.51

	VOTES	PERCENT
Mesa County Judge - Raaum (Vote for One) 1		
YES . . . . .	287	63.22
NO. . . . .	167	36.78

Amendment P (CONSTITUTIONAL) (Vote for One) 1		
YES . . . . .	145	29.41
NO. . . . .	348	70.59

Amendment Q (CONSTITUTIONAL) (Vote for One) 1		
YES . . . . .	248	50.82
NO. . . . .	240	49.18

Amendment R (CONSTITUTIONAL) (Vote for One) 1		
YES . . . . .	193	40.46
NO. . . . .	284	59.54

Amendment 60 (CONSTITUTIONAL) (Vote for One) 1		
YES . . . . .	198	38.60
NO. . . . .	315	61.40

Amendment 61 (CONSTITUTIONAL) (Vote for One) 1		
YES . . . . .	209	39.81
NO. . . . .	316	60.19

Amendment 62 (CONSTITUTIONAL) (Vote for One) 1		
YES . . . . .	182	35.90
NO. . . . .	325	64.10

Amendment 63 (CONSTITUTIONAL) (Vote for One) 1		
YES . . . . .	285	56.44
NO. . . . .	220	43.56

Proposition 101 (STATUTORY) (Vote for One) 1		
YES . . . . .	248	48.16
NO. . . . .	267	51.84

PRECINCT REPORT

2010 GENERAL ELECTION  
MESA COUNTY, COLORADO  
NOVEMBER 2, 2010

## OFFICIAL RESULTS

RUN DATE:11/16/10 12:31 PM

0062 3075539062

	VOTES	PERCENT
For	1,000	100.00
Against	0	0.00
Abstentions	0	0.00
Blank	0	0.00
Invalid	0	0.00
Total	1,000	100.00

Proposition 102 (STATUTORY)

(Vote for One) 1

[illegible]

Referred Measure 1A

(Vote for One) 1

YES . . . . .	277	53.58
NO. . . . .	240	46.42

## PRECINCT REPORT

2010 GENERAL ELECTION  
MESA COUNTY, COLORADO  
NOVEMBER 2, 2010

## OFFICIAL RESULTS

RUN DATE:11/16/10 12:31 PM

0063 3075539063

	VOTES	PERCENT
REGISTERED VOTERS - TOTAL . . . . .	739	
BALLOTS CAST - TOTAL. . . . .	615	
VOTER TURNOUT - TOTAL . . . . .		83.22

## UNITED STATES SENATOR

	VOTES	PERCENT
(Vote for One) 1		
Ken Buck (R) . . . . .	402	66.34
Michael F. Bennet (D) . . . . .	158	26.07
Bob Kinsey (G). . . . .	12	1.98
Maclyn "Mac" Stringer (L) . . . . .	11	1.82
Charley Miller (U) . . . . .	13	2.15
J. Moromisato (U). . . . .	3	.50
Jason Napolitano (IR) . . . . .	7	1.16
WRITE-IN. . . . .	0	

## REPRESENTATIVE TO THE 112TH

## UNITED STATES CONGRESS - DIST 3

	VOTES	PERCENT
(Vote for One) 1		
John Salazar (D) . . . . .	170	28.15
Scott R. Tipton (R) . . . . .	397	65.73
Gregory Gilman (L) . . . . .	18	2.98
Jake Segrest (U) . . . . .	19	3.15
WRITE-IN. . . . .	0	

## GOVERNOR / LIEUTENANT GOVERNOR

	VOTES	PERCENT
(Vote for One) 1		
John Hickenlooper / Joseph Garcia (D) . . . . .	196	32.03
Dan Maes / Tambor Williams (R) . . . . .	106	17.32
Jaimes Brown / Ken Wyble (L) . . . . .	3	.49
Tom Tancredo / Pat Miller (AC) . . . . .	296	48.37
Jason R. Clark / Victoria A. Adams (U) . . . . .	10	1.63
Paul Noel Fiorino /Heather A. McKibben (U) . . . . .	1	.16
WRITE-IN. . . . .	0	

## SECRETARY OF STATE

	VOTES	PERCENT
(Vote for One) 1		
Scott Gessler (R). . . . .	339	55.85
Bernie Buescher (D) . . . . .	225	37.07
Amanda Campbell (AC). . . . .	43	7.08

## STATE TREASURER

	VOTES	PERCENT
(Vote for One) 1		
Walker Stapleton (R). . . . .	425	72.28
Cary Kennedy (D) . . . . .	163	27.72

## ATTORNEY GENERAL

	VOTES	PERCENT
(Vote for One) 1		
Stan Garnett (D) . . . . .	157	26.08
John Suthers (R) . . . . .	445	73.92

REGENT OF THE UNIVERSITY OF  
COLORADO - AT LARGE

	VOTES	PERCENT
(Vote for One) 1		
Melissa Hart (D) . . . . .	158	27.05
Steve Bosley (R) . . . . .	395	67.64
Jesse B. Wallace (L). . . . .	31	5.31

## STATE SENATE - DISTRICT 7

	VOTES	PERCENT
(Vote for One) 1		
Steve King (R). . . . .	452	74.46
Claudette J. Konola (D). . . . .	136	22.41
Gilbert R. Fuller (L) . . . . .	19	3.13

## STATE REPRESENTATIVE - DISTRICT 55

	VOTES	PERCENT
(Vote for One) 1		
Laura K. Bradford (R) . . . . .	497	100.00

## COUNTY COMMISSIONER

	VOTES	PERCENT
(Vote for One) 1		
Steven Acquafresca (R) . . . . .	449	80.32
Stephen Saint (L). . . . .	110	19.68

## COUNTY CLERK AND RECORDER

	VOTES	PERCENT
(Vote for One) 1		
Sheila Reiner (R). . . . .	506	100.00

## COUNTY TREASURER

	VOTES	PERCENT
(Vote for One) 1		
Janice Rich (R) . . . . .	507	100.00

## COUNTY ASSESSOR

	VOTES	PERCENT
(Vote for One) 1		
Barbara A. Brewer (R) . . . . .	492	100.00

## COUNTY SHERIFF

	VOTES	PERCENT
(Vote for One) 1		
Stan Hilkey (R) . . . . .	518	100.00

## COUNTY SURVEYOR

	VOTES	PERCENT
(Vote for One) 1		
Patrick R. Green (D). . . . .	405	100.00

## COUNTY CORONER

	VOTES	PERCENT
(Vote for One) 1		
Dean Havlik (D) . . . . .	411	100.00

## PRECINCT REPORT

2010 GENERAL ELECTION  
MESA COUNTY, COLORADO  
NOVEMBER 2, 2010

## OFFICIAL RESULTS

RUN DATE:11/16/10 12:31 PM

0063 3075539063

	VOTES	PERCENT		VOTES	PERCENT
Supreme Court Justice - Bender (Vote for One) 1			Mesa County Judge - Raam (Vote for One) 1		
YES . . . . .	274	51.60	YES . . . . .	360	68.18
NO. . . . .	257	48.40	NO. . . . .	168	31.82
Supreme Court Justice - Martinez (Vote for One) 1			Amendment P (CONSTITUTIONAL) (Vote for One) 1		
YES . . . . .	267	50.28	YES . . . . .	149	25.91
NO. . . . .	264	49.72	NO. . . . .	426	74.09
Supreme Court Justice - Rice (Vote for One) 1			Amendment Q (CONSTITUTIONAL) (Vote for One) 1		
YES . . . . .	288	54.24	YES . . . . .	251	43.96
NO. . . . .	243	45.76	NO. . . . .	320	56.04
Appeals Judge - Dailey (Vote for One) 1			Amendment R (CONSTITUTIONAL) (Vote for One) 1		
YES . . . . .	335	64.18	YES . . . . .	206	36.79
NO. . . . .	187	35.82	NO. . . . .	354	63.21
Appeals Judge - Gabriel (Vote for One) 1			Amendment 60 (CONSTITUTIONAL) (Vote for One) 1		
YES . . . . .	325	63.48	YES . . . . .	210	35.12
NO. . . . .	187	36.52	NO. . . . .	388	64.88
Appeals Judge - Lichtenstein (Vote for One) 1			Amendment 61 (CONSTITUTIONAL) (Vote for One) 1		
YES . . . . .	327	63.37	YES . . . . .	220	36.18
NO. . . . .	189	36.63	NO. . . . .	388	63.82
Appeals Judge - Richman (Vote for One) 1			Amendment 62 (CONSTITUTIONAL) (Vote for One) 1		
YES . . . . .	315	60.93	YES . . . . .	253	41.82
NO. . . . .	202	39.07	NO. . . . .	352	58.18
21st District Judge - Gurley (Vote for One) 1			Amendment 63 (CONSTITUTIONAL) (Vote for One) 1		
YES . . . . .	349	66.35	YES . . . . .	342	57.19
NO. . . . .	177	33.65	NO. . . . .	256	42.81
21st District Judge - Robison (Vote for One) 1			Proposition 101 (STATUTORY) (Vote for One) 1		
YES . . . . .	340	64.39	YES . . . . .	249	41.16
NO. . . . .	188	35.61	NO. . . . .	356	58.84

PRECINCT REPORT

2010 GENERAL ELECTION  
MESA COUNTY, COLORADO  
NOVEMBER 2, 2010

OFFICIAL RESULTS

RUN DATE:11/16/10 12:31 PM

0063 3075539063

VOTES PERCENT

Proposition 102 (STATUTORY)

(Vote for One) 1

YES . . . . .	254	43.20
NO. . . . .	334	56.80

Referred Measure 1A

(Vote for One) 1

YES . . . . .	351	57.92
NO. . . . .	255	42.08

## PRECINCT REPORT

2010 GENERAL ELECTION  
MESA COUNTY, COLORADO  
NOVEMBER 2, 2010

## OFFICIAL RESULTS

RUN DATE:11/16/10 12:31 PM

0064 3075539064

	VOTES	PERCENT
REGISTERED VOTERS - TOTAL . . . . .	918	
BALLOTS CAST - TOTAL . . . . .	729	
VOTER TURNOUT - TOTAL . . . . .		79.41
UNITED STATES SENATOR		
(Vote for One) 1		
Ken Buck (R) . . . . .	450	63.11
Michael F. Bennet (D) . . . . .	200	28.05
Bob Kinsey (G) . . . . .	17	2.38
Maclyn "Mac" Stringer (L) . . . . .	25	3.51
Charley Miller (U) . . . . .	13	1.82
J. Moromisato (U) . . . . .	4	.56
Jason Napolitano (IR) . . . . .	4	.56
WRITE-IN. . . . .	0	

	VOTES	PERCENT
REPRESENTATIVE TO THE 112TH		
UNITED STATES CONGRESS - DIST 3		
(Vote for One) 1		
John Salazar (D) . . . . .	197	27.44
Scott R. Tipton (R) . . . . .	476	66.30
Gregory Gilman (L) . . . . .	28	3.90
Jake Segrest (U) . . . . .	17	2.37
WRITE-IN. . . . .	0	

	VOTES	PERCENT
GOVERNOR / LIEUTENANT GOVERNOR		
(Vote for One) 1		
John Hickenlooper / Joseph Garcia (D) . . . . .	240	33.66
Dan Maes / Tambor Williams (R) . . . . .	139	19.50
Jaimes Brown / Ken Wyble (L) . . . . .	9	1.26
Tom Tancredo / Pat Miller (AC) . . . . .	317	44.46
Jason R. Clark / Victoria A. Adams (U) . . . . .	8	1.12
Paul Noel Fiorino /Heather A. McKibben (U) . . . . .	0	
WRITE-IN. . . . .	0	

	VOTES	PERCENT
SECRETARY OF STATE		
(Vote for One) 1		
Scott Gessler (R) . . . . .	364	51.05
Bernie Buescher (D) . . . . .	292	40.95
Amanda Campbell (AC) . . . . .	57	7.99

	VOTES	PERCENT
STATE TREASURER		
(Vote for One) 1		
Walker Stapleton (R) . . . . .	493	73.04
Cary Kennedy (D) . . . . .	182	26.96

	VOTES	PERCENT
ATTORNEY GENERAL		
(Vote for One) 1		
Stan Garnett (D) . . . . .	177	25.92
John Suthers (R) . . . . .	506	74.08

	VOTES	PERCENT
REGENT OF THE UNIVERSITY OF		
COLORADO - AT LARGE		
(Vote for One) 1		
Melissa Hart (D) . . . . .	175	25.96
Steve Bosley (R) . . . . .	456	67.66
Jesse B. Wallace (L) . . . . .	43	6.38

	VOTES	PERCENT
STATE SENATE - DISTRICT 7		
(Vote for One) 1		
Steve King (R) . . . . .	502	71.31
Claudette J. Konola (D) . . . . .	171	24.29
Gilbert R. Fuller (L) . . . . .	31	4.40

	VOTES	PERCENT
STATE REPRESENTATIVE - DISTRICT 55		
(Vote for One) 1		
Laura K. Bradford (R) . . . . .	577	100.00

	VOTES	PERCENT
COUNTY COMMISSIONER		
(Vote for One) 1		
Steven Acquafresca (R) . . . . .	534	82.79
Stephen Saint (L) . . . . .	111	17.21

	VOTES	PERCENT
COUNTY CLERK AND RECORDER		
(Vote for One) 1		
Sheila Reiner (R) . . . . .	584	100.00

	VOTES	PERCENT
COUNTY TREASURER		
(Vote for One) 1		
Janice Rich (R) . . . . .	591	100.00

	VOTES	PERCENT
COUNTY ASSESSOR		
(Vote for One) 1		
Barbara A. Brewer (R) . . . . .	575	100.00

	VOTES	PERCENT
COUNTY SHERIFF		
(Vote for One) 1		
Stan Hilkey (R) . . . . .	596	100.00

	VOTES	PERCENT
COUNTY SURVEYOR		
(Vote for One) 1		
Patrick R. Green (D) . . . . .	476	100.00

	VOTES	PERCENT
COUNTY CORONER		
(Vote for One) 1		
Dean Havlik (D) . . . . .	492	100.00

## PRECINCT REPORT

2010 GENERAL ELECTION  
MESA COUNTY, COLORADO  
NOVEMBER 2, 2010

## OFFICIAL RESULTS

RUN DATE:11/16/10 12:31 PM

0064 3075539064

VOTES PERCENT

VOTES PERCENT

## Supreme Court Justice - Bender

(Vote for One) 1

YES . . . . .	381	59.35
NO. . . . .	261	40.65

## Mesa County Judge - Raaum

(Vote for One) 1

YES . . . . .	446	69.69
NO. . . . .	194	30.31

## Supreme Court Justice - Martinez

(Vote for One) 1

YES . . . . .	354	55.57
NO. . . . .	283	44.43

## Amendment P (CONSTITUTIONAL)

(Vote for One) 1

YES . . . . .	179	27.12
NO. . . . .	481	72.88

## Supreme Court Justice - Rice

(Vote for One) 1

YES . . . . .	372	57.76
NO. . . . .	272	42.24

## Amendment Q (CONSTITUTIONAL)

(Vote for One) 1

YES . . . . .	327	48.88
NO. . . . .	342	51.12

## Appeals Judge - Dailey

(Vote for One) 1

YES . . . . .	419	66.30
NO. . . . .	213	33.70

## Amendment R (CONSTITUTIONAL)

(Vote for One) 1

YES . . . . .	201	30.59
NO. . . . .	456	69.41

## Appeals Judge - Gabriel

(Vote for One) 1

YES . . . . .	411	65.76
NO. . . . .	214	34.24

## Amendment 60 (CONSTITUTIONAL)

(Vote for One) 1

YES . . . . .	198	28.01
NO. . . . .	509	71.99

## Appeals Judge - Lichtenstein

(Vote for One) 1

YES . . . . .	398	63.48
NO. . . . .	229	36.52

## Amendment 61 (CONSTITUTIONAL)

(Vote for One) 1

YES . . . . .	216	30.17
NO. . . . .	500	69.83

## Appeals Judge - Richman

(Vote for One) 1

YES . . . . .	396	63.67
NO. . . . .	226	36.33

## Amendment 62 (CONSTITUTIONAL)

(Vote for One) 1

YES . . . . .	267	37.77
NO. . . . .	440	62.23

## 21st District Judge - Gurley

(Vote for One) 1

YES . . . . .	445	70.52
NO. . . . .	186	29.48

## Amendment 63 (CONSTITUTIONAL)

(Vote for One) 1

YES . . . . .	375	53.65
NO. . . . .	324	46.35

## 21st District Judge - Robison

(Vote for One) 1

YES . . . . .	421	66.30
NO. . . . .	214	33.70

## Proposition 101 (STATUTORY)

(Vote for One) 1

YES . . . . .	242	33.99
NO. . . . .	470	66.01



## PRECINCT REPORT

2010 GENERAL ELECTION  
MESA COUNTY, COLORADO  
NOVEMBER 2, 2010

## OFFICIAL RESULTS

RUN DATE:11/16/10 12:31 PM

0064 3075539064

VOTES PERCENT

## Proposition 102 (STATUTORY)

(Vote for One) 1

YES . . . . .	264	38.04
NO. . . . .	430	61.96

## Referred Measure 1A

(Vote for One) 1

YES . . . . .	384	53.86
NO. . . . .	329	46.14

## PRECINCT REPORT

2010 GENERAL ELECTION  
MESA COUNTY, COLORADO  
NOVEMBER 2, 2010

## OFFICIAL RESULTS

RUN DATE:11/16/10 12:31 PM

0065 3075539065

	VOTES	PERCENT
REGISTERED VOTERS - TOTAL . . . . .	895	
BALLOTS CAST - TOTAL . . . . .	678	
VOTER TURNOUT - TOTAL . . . . .		75.75

## UNITED STATES SENATOR

(Vote for One) 1		
Ken Buck (R) . . . . .	392	59.48
Michael F. Bennet (D) . . . . .	225	34.14
Bob Kinsey (G) . . . . .	18	2.73
Maclyn "Mac" Stringer (L) . . . . .	11	1.67
Charley Miller (U) . . . . .	7	1.06
J. Moromisato (U) . . . . .	2	.30
Jason Napolitano (IR) . . . . .	4	.61
WRITE-IN. . . . .	0	

## REPRESENTATIVE TO THE 112TH

## UNITED STATES CONGRESS - DIST 3

(Vote for One) 1		
John Salazar (D) . . . . .	208	31.18
Scott R. Tipton (R) . . . . .	426	63.87
Gregory Gilman (L) . . . . .	10	1.50
Jake Segrest (U) . . . . .	23	3.45
WRITE-IN. . . . .	0	

## GOVERNOR / LIEUTENANT GOVERNOR

(Vote for One) 1		
John Hickenlooper / Joseph Garcia (D) . .	236	35.54
Dan Maes / Tambor Williams (R) . . . .	122	18.37
Jaimes Brown / Ken Wyble (L) . . . . .	5	.75
Tom Tancredo / Pat Miller (AC) . . . .	290	43.67
Jason R. Clark / Victoria A. Adams (U)	8	1.20
Paul Noel Fiorino /Heather A. McKibben (U)	3	.45
WRITE-IN. . . . .	0	

## SECRETARY OF STATE

(Vote for One) 1		
Scott Gessler (R) . . . . .	365	55.05
Bernie Buescher (D) . . . . .	265	39.97
Amanda Campbell (AC) . . . . .	33	4.98

## STATE TREASURER

(Vote for One) 1		
Walker Stapleton (R) . . . . .	423	67.46
Cary Kennedy (D) . . . . .	204	32.54

## ATTORNEY GENERAL

(Vote for One) 1		
Stan Garnett (D) . . . . .	174	27.19
John Suthers (R) . . . . .	466	72.81

REGENT OF THE UNIVERSITY OF  
COLORADO - AT LARGE

(Vote for One) 1		
Melissa Hart (D) . . . . .	186	29.52
Steve Bosley (R) . . . . .	401	63.65
Jesse B. Wallace (L) . . . . .	43	6.83

## STATE SENATE - DISTRICT 7

(Vote for One) 1		
Steve King (R) . . . . .	454	68.79
Claudette J. Konola (D) . . . . .	184	27.88
Gilbert R. Fuller (L) . . . . .	22	3.33

## STATE REPRESENTATIVE - DISTRICT 55

(Vote for One) 1		
Laura K. Bradford (R) . . . . .	522	100.00

## COUNTY COMMISSIONER

(Vote for One) 1		
Steven Acquafresca (R) . . . . .	480	80.67
Stephen Saint (L) . . . . .	115	19.33

## COUNTY CLERK AND RECORDER

(Vote for One) 1		
Sheila Reiner (R) . . . . .	523	100.00

## COUNTY TREASURER

(Vote for One) 1		
Janice Rich (R) . . . . .	533	100.00

## COUNTY ASSESSOR

(Vote for One) 1		
Barbara A. Brewer (R) . . . . .	528	100.00

## COUNTY SHERIFF

(Vote for One) 1		
Stan Hilkey (R) . . . . .	541	100.00

## COUNTY SURVEYOR

(Vote for One) 1		
Patrick R. Green (D) . . . . .	428	100.00

## COUNTY CORONER

(Vote for One) 1		
Dean Havlik (D) . . . . .	434	100.00

## PRECINCT REPORT

2010 GENERAL ELECTION  
MESA COUNTY, COLORADO  
NOVEMBER 2, 2010

## OFFICIAL RESULTS

RUN DATE:11/16/10 12:31 PM

0065 3075539065

	VOTES	PERCENT
Supreme Court Justice - Bender (Vote for One) 1		
YES . . . . .	326	58.63
NO. . . . .	230	41.37

Supreme Court Justice - Martinez (Vote for One) 1		
YES . . . . .	316	56.73
NO. . . . .	241	43.27

Supreme Court Justice - Rice (Vote for One) 1		
YES . . . . .	324	58.06
NO. . . . .	234	41.94

Appeals Judge - Dailey (Vote for One) 1		
YES . . . . .	367	66.97
NO. . . . .	181	33.03

Appeals Judge - Gabriel (Vote for One) 1		
YES . . . . .	349	64.99
NO. . . . .	188	35.01

Appeals Judge - Lichtenstein (Vote for One) 1		
YES . . . . .	339	63.01
NO. . . . .	199	36.99

Appeals Judge - Richman (Vote for One) 1		
YES . . . . .	331	62.22
NO. . . . .	201	37.78

21st District Judge - Gurley (Vote for One) 1		
YES . . . . .	369	66.61
NO. . . . .	185	33.39

21st District Judge - Robison (Vote for One) 1		
YES . . . . .	361	64.81
NO. . . . .	196	35.19

	VOTES	PERCENT
Mesa County Judge - Raaum (Vote for One) 1		
YES . . . . .	386	69.30
NO. . . . .	171	30.70

Amendment P (CONSTITUTIONAL) (Vote for One) 1		
YES . . . . .	147	23.82
NO. . . . .	470	76.18

Amendment Q (CONSTITUTIONAL) (Vote for One) 1		
YES . . . . .	290	46.62
NO. . . . .	332	53.38

Amendment R (CONSTITUTIONAL) (Vote for One) 1		
YES . . . . .	201	32.95
NO. . . . .	409	67.05

Amendment 60 (CONSTITUTIONAL) (Vote for One) 1		
YES . . . . .	194	29.48
NO. . . . .	464	70.52

Amendment 61 (CONSTITUTIONAL) (Vote for One) 1		
YES . . . . .	208	30.91
NO. . . . .	465	69.09

Amendment 62 (CONSTITUTIONAL) (Vote for One) 1		
YES . . . . .	250	37.76
NO. . . . .	412	62.24

Amendment 63 (CONSTITUTIONAL) (Vote for One) 1		
YES . . . . .	345	52.51
NO. . . . .	312	47.49

Proposition 101 (STATUTORY) (Vote for One) 1		
YES . . . . .	248	37.41
NO. . . . .	415	62.59

PRECINCT REPORT

2010 GENERAL ELECTION  
MESA COUNTY, COLORADO  
NOVEMBER 2, 2010

OFFICIAL RESULTS

RUN DATE:11/16/10 12:31 PM

0065 3075539065

VOTES PERCENT

Proposition 102 (STATUTORY)  
(Vote for One) 1

YES . . . . .	258	39.88
NO. . . . .	389	60.12

Referred Measure 1A  
(Vote for One) 1

YES . . . . .	336	50.91
NO. . . . .	324	49.09

## PRECINCT REPORT

2010 GENERAL ELECTION  
MESA COUNTY, COLORADO  
NOVEMBER 2, 2010

## OFFICIAL RESULTS

RUN DATE:11/16/10 12:31 PM

0066 3075539066

	VOTES	PERCENT
REGISTERED VOTERS - TOTAL . . . . .	1202	
BALLOTS CAST - TOTAL. . . . .	905	
VOTER TURNOUT - TOTAL . . . . .		75.29

## UNITED STATES SENATOR

	VOTES	PERCENT
(Vote for One) 1		
Ken Buck (R) . . . . .	538	60.72
Michael F. Bennet (D) . . . . .	278	31.38
Bob Kinsey (G). . . . .	23	2.60
Maclyn "Mac" Stringer (L) . . . . .	20	2.26
Charley Miller (U) . . . . .	10	1.13
J. Moromisato (U). . . . .	6	.68
Jason Napolitano (IR) . . . . .	11	1.24
WRITE-IN. . . . .	0	

## REPRESENTATIVE TO THE 112TH

## UNITED STATES CONGRESS - DIST 3

	VOTES	PERCENT
(Vote for One) 1		
John Salazar (D) . . . . .	276	31.08
Scott R. Tipton (R) . . . . .	561	63.18
Gregory Gilman (L) . . . . .	28	3.15
Jake Segrest (U) . . . . .	23	2.59
WRITE-IN. . . . .	0	

## GOVERNOR / LIEUTENANT GOVERNOR

	VOTES	PERCENT
(Vote for One) 1		
John Hickenlooper / Joseph Garcia (D) . . . . .	295	33.18
Dan Maes / Tambor Williams (R) . . . . .	191	21.48
Jaimes Brown / Ken Wyble (L) . . . . .	10	1.12
Tom Tancredo / Pat Miller (AC) . . . . .	373	41.96
Jason R. Clark / Victoria A. Adams (U) . . . . .	13	1.46
Paul Noel Fiorino /Heather A. McKibben (U) . . . . .	7	.79
WRITE-IN. . . . .	0	

## SECRETARY OF STATE

	VOTES	PERCENT
(Vote for One) 1		
Scott Gessler (R). . . . .	457	51.93
Bernie Buescher (D) . . . . .	364	41.36
Amanda Campbell (AC). . . . .	59	6.70

## STATE TREASURER

	VOTES	PERCENT
(Vote for One) 1		
Walker Stapleton (R). . . . .	575	69.28
Cary Kennedy (D) . . . . .	255	30.72

## ATTORNEY GENERAL

	VOTES	PERCENT
(Vote for One) 1		
Stan Garnett (D) . . . . .	232	27.23
John Suthers (R) . . . . .	620	72.77

REGENT OF THE UNIVERSITY OF  
COLORADO - AT LARGE

	VOTES	PERCENT
(Vote for One) 1		
Melissa Hart (D) . . . . .	247	29.40
Steve Bosley (R) . . . . .	536	63.81
Jesse B. Wallace (L). . . . .	57	6.79

## STATE SENATE - DISTRICT 7

	VOTES	PERCENT
(Vote for One) 1		
Steve King (R). . . . .	607	69.85
Claudette J. Konola (D). . . . .	226	26.01
Gilbert R. Fuller (L) . . . . .	36	4.14

## STATE REPRESENTATIVE - DISTRICT 55

	VOTES	PERCENT
(Vote for One) 1		
Laura K. Bradford (R) . . . . .	709	100.00

## COUNTY COMMISSIONER

	VOTES	PERCENT
(Vote for One) 1		
Steven Acquafresca (R) . . . . .	647	80.37
Stephen Saint (L). . . . .	158	19.63

## COUNTY CLERK AND RECORDER

	VOTES	PERCENT
(Vote for One) 1		
Sheila Reiner (R). . . . .	704	100.00

## COUNTY TREASURER

	VOTES	PERCENT
(Vote for One) 1		
Janice Rich (R) . . . . .	709	100.00

## COUNTY ASSESSOR

	VOTES	PERCENT
(Vote for One) 1		
Barbara A. Brewer (R) . . . . .	698	100.00

## COUNTY SHERIFF

	VOTES	PERCENT
(Vote for One) 1		
Stan Hilkey (R) . . . . .	722	100.00

## COUNTY SURVEYOR

	VOTES	PERCENT
(Vote for One) 1		
Patrick R. Green (D). . . . .	590	100.00

## COUNTY CORONER

	VOTES	PERCENT
(Vote for One) 1		
Dean Havlik (D) . . . . .	598	100.00

## PRECINCT REPORT

2010 GENERAL ELECTION  
MESA COUNTY, COLORADO  
NOVEMBER 2, 2010

## OFFICIAL RESULTS

RUN DATE:11/16/10 12:31 PM

0066 3075539066

	VOTES	PERCENT
Supreme Court Justice - Bender (Vote for One) 1		
YES . . . . .	482	64.70
NO. . . . .	263	35.30

Supreme Court Justice - Martinez (Vote for One) 1		
YES . . . . .	452	60.92
NO. . . . .	290	39.08

Supreme Court Justice - Rice (Vote for One) 1		
YES . . . . .	482	65.22
NO. . . . .	257	34.78

Appeals Judge - Dailey (Vote for One) 1		
YES . . . . .	509	69.92
NO. . . . .	219	30.08

Appeals Judge - Gabriel (Vote for One) 1		
YES . . . . .	500	69.74
NO. . . . .	217	30.26

Appeals Judge - Lichtenstein (Vote for One) 1		
YES . . . . .	499	68.45
NO. . . . .	230	31.55

Appeals Judge - Richman (Vote for One) 1		
YES . . . . .	484	66.12
NO. . . . .	248	33.88

21st District Judge - Gurley (Vote for One) 1		
YES . . . . .	526	71.47
NO. . . . .	210	28.53

21st District Judge - Robison (Vote for One) 1		
YES . . . . .	508	68.74
NO. . . . .	231	31.26

	VOTES	PERCENT
Mesa County Judge - Raam (Vote for One) 1		
YES . . . . .	537	72.18
NO. . . . .	207	27.82

Amendment P (CONSTITUTIONAL) (Vote for One) 1		
YES . . . . .	231	28.84
NO. . . . .	570	71.16

Amendment Q (CONSTITUTIONAL) (Vote for One) 1		
YES . . . . .	386	47.54
NO. . . . .	426	52.46

Amendment R (CONSTITUTIONAL) (Vote for One) 1		
YES . . . . .	265	33.42
NO. . . . .	528	66.58

Amendment 60 (CONSTITUTIONAL) (Vote for One) 1		
YES . . . . .	259	30.12
NO. . . . .	601	69.88

Amendment 61 (CONSTITUTIONAL) (Vote for One) 1		
YES . . . . .	281	31.50
NO. . . . .	611	68.50

Amendment 62 (CONSTITUTIONAL) (Vote for One) 1		
YES . . . . .	372	43.06
NO. . . . .	492	56.94

Amendment 63 (CONSTITUTIONAL) (Vote for One) 1		
YES . . . . .	497	57.46
NO. . . . .	368	42.54

Proposition 101 (STATUTORY) (Vote for One) 1		
YES . . . . .	349	39.30
NO. . . . .	539	60.70

RUN DATE:11/16/10 12:31 PM

0066 3075539066

VOTES PERCENT

Proposition 102 (STATUTORY)

(Vote for One) 1

YES	. . . . .	331	38.76
NO.	. . . . .	523	61.24

Referred Measure 1A

(Vote for One) 1

YES	. . . . .	469	53.66
NO.	. . . . .	405	46.34

## PRECINCT REPORT

2010 GENERAL ELECTION  
MESA COUNTY, COLORADO  
NOVEMBER 2, 2010

## OFFICIAL RESULTS

RUN DATE:11/16/10 12:31 PM

0067 3075539067

	VOTES	PERCENT
REGISTERED VOTERS - TOTAL . . . . .	798	
BALLOTS CAST - TOTAL . . . . .	618	
VOTER TURNOUT - TOTAL . . . . .		77.44

## UNITED STATES SENATOR

(Vote for One) 1

Ken Buck (R) . . . . .	364	61.59
Michael F. Bennet (D) . . . . .	174	29.44
Bob Kinsey (G) . . . . .	15	2.54
Maclyn "Mac" Stringer (L) . . . . .	10	1.69
Charley Miller (U) . . . . .	16	2.71
J. Moromisato (U) . . . . .	4	.68
Jason Napolitano (IR) . . . . .	8	1.35
WRITE-IN. . . . .	0	

## REPRESENTATIVE TO THE 112TH

## UNITED STATES CONGRESS - DIST 3

(Vote for One) 1

John Salazar (D) . . . . .	177	29.55
Scott R. Tipton (R) . . . . .	379	63.27
Gregory Gilman (L) . . . . .	14	2.34
Jake Segrest (U) . . . . .	28	4.67
WRITE-IN. . . . .	1	.17

## GOVERNOR / LIEUTENANT GOVERNOR

(Vote for One) 1

John Hickenlooper / Joseph Garcia (D) . .	216	36.12
Dan Maes / Tambor Williams (R) . . . .	101	16.89
Jaimes Brown / Ken Wyble (L) . . . . .	7	1.17
Tom Tancredo / Pat Miller (AC) . . . . .	259	43.31
Jason R. Clark / Victoria A. Adams (U)	6	1.00
Paul Noel Fiorino /Heather A. McKibben (U)	7	1.17
WRITE-IN. . . . .	2	.33

## SECRETARY OF STATE

(Vote for One) 1

Scott Gessler (R) . . . . .	302	49.92
Bernie Buescher (D) . . . . .	242	40.00
Amanda Campbell (AC) . . . . .	61	10.08

## STATE TREASURER

(Vote for One) 1

Walker Stapleton (R) . . . . .	393	69.19
Cary Kennedy (D) . . . . .	175	30.81

## ATTORNEY GENERAL

(Vote for One) 1

Stan Garnett (D) . . . . .	167	28.35
John Suthers (R) . . . . .	422	71.65

REGENT OF THE UNIVERSITY OF  
COLORADO - AT LARGE

(Vote for One) 1

Melissa Hart (D) . . . . .	162	28.03
Steve Bosley (R) . . . . .	365	63.15
Jesse B. Wallace (L) . . . . .	51	8.82

## STATE SENATE - DISTRICT 7

(Vote for One) 1

Steve King (R) . . . . .	418	69.44
Claudette J. Konola (D) . . . . .	157	26.08
Gilbert R. Fuller (L) . . . . .	27	4.49

## STATE REPRESENTATIVE - DISTRICT 55

(Vote for One) 1

Laura K. Bradford (R) . . . . .	477	100.00
---------------------------------	-----	--------

## COUNTY COMMISSIONER

(Vote for One) 1

Steven Acquafresca (R) . . . . .	407	74.13
Stephen Saint (L) . . . . .	142	25.87

## COUNTY CLERK AND RECORDER

(Vote for One) 1

Sheila Reiner (R) . . . . .	471	100.00
-----------------------------	-----	--------

## COUNTY TREASURER

(Vote for One) 1

Janice Rich (R) . . . . .	489	100.00
---------------------------	-----	--------

## COUNTY ASSESSOR

(Vote for One) 1

Barbara A. Brewer (R) . . . . .	479	100.00
---------------------------------	-----	--------

## COUNTY SHERIFF

(Vote for One) 1

Stan Hilkey (R) . . . . .	496	100.00
---------------------------	-----	--------

## COUNTY SURVEYOR

(Vote for One) 1

Patrick R. Green (D) . . . . .	386	100.00
--------------------------------	-----	--------

## COUNTY CORONER

(Vote for One) 1

Dean Havlik (D) . . . . .	396	100.00
---------------------------	-----	--------



## PRECINCT REPORT

2010 GENERAL ELECTION  
MESA COUNTY, COLORADO  
NOVEMBER 2, 2010

## OFFICIAL RESULTS

RUN DATE:11/16/10 12:31 PM

0067 3075539067

	VOTES	PERCENT
Supreme Court Justice - Bender (Vote for One) 1		
YES . . . . .	275	53.61
NO. . . . .	238	46.39

Supreme Court Justice - Martinez (Vote for One) 1		
YES . . . . .	266	52.05
NO. . . . .	245	47.95

Supreme Court Justice - Rice (Vote for One) 1		
YES . . . . .	278	54.51
NO. . . . .	232	45.49

Appeals Judge - Dailey (Vote for One) 1		
YES . . . . .	304	60.92
NO. . . . .	195	39.08

Appeals Judge - Gabriel (Vote for One) 1		
YES . . . . .	288	58.18
NO. . . . .	207	41.82

Appeals Judge - Lichtenstein (Vote for One) 1		
YES . . . . .	290	58.59
NO. . . . .	205	41.41

Appeals Judge - Richman (Vote for One) 1		
YES . . . . .	281	57.00
NO. . . . .	212	43.00

21st District Judge - Gurley (Vote for One) 1		
YES . . . . .	314	62.43
NO. . . . .	189	37.57

21st District Judge - Robison (Vote for One) 1		
YES . . . . .	304	60.56
NO. . . . .	198	39.44

	VOTES	PERCENT
Mesa County Judge - Raaum (Vote for One) 1		
YES . . . . .	324	64.16
NO. . . . .	181	35.84

Amendment P (CONSTITUTIONAL) (Vote for One) 1		
YES . . . . .	147	26.63
NO. . . . .	405	73.37

Amendment Q (CONSTITUTIONAL) (Vote for One) 1		
YES . . . . .	253	45.67
NO. . . . .	301	54.33

Amendment R (CONSTITUTIONAL) (Vote for One) 1		
YES . . . . .	172	31.79
NO. . . . .	369	68.21

Amendment 60 (CONSTITUTIONAL) (Vote for One) 1		
YES . . . . .	194	33.16
NO. . . . .	391	66.84

Amendment 61 (CONSTITUTIONAL) (Vote for One) 1		
YES . . . . .	220	36.54
NO. . . . .	382	63.46

Amendment 62 (CONSTITUTIONAL) (Vote for One) 1		
YES . . . . .	236	39.93
NO. . . . .	355	60.07

Amendment 63 (CONSTITUTIONAL) (Vote for One) 1		
YES . . . . .	322	54.86
NO. . . . .	265	45.14

Proposition 101 (STATUTORY) (Vote for One) 1		
YES . . . . .	243	40.37
NO. . . . .	359	59.63

## PRECINCT REPORT

2010 GENERAL ELECTION  
MESA COUNTY, COLORADO  
NOVEMBER 2, 2010

## OFFICIAL RESULTS

RUN DATE:11/16/10 12:31 PM

0067 3075539067

VOTES PERCENT

## Proposition 102 (STATUTORY)

(Vote for One) 1

YES . . . . .	256	44.91
NO. . . . .	314	55.09

## Referred Measure 1A

(Vote for One) 1

YES . . . . .	324	54.64
NO. . . . .	269	45.36

## PRECINCT REPORT

2010 GENERAL ELECTION  
MESA COUNTY, COLORADO  
NOVEMBER 2, 2010

## OFFICIAL RESULTS

RUN DATE:11/16/10 12:31 PM

0068 3075539068

	VOTES	PERCENT
REGISTERED VOTERS - TOTAL . . . . .	656	
BALLOTS CAST - TOTAL . . . . .	495	
VOTER TURNOUT - TOTAL . . . . .		75.46

## UNITED STATES SENATOR

(Vote for One) 1

Ken Buck (R) . . . . .	315	64.42
Michael F. Bennet (D) . . . . .	141	28.83
Bob Kinsey (G) . . . . .	14	2.86
Maclyn "Mac" Stringer (L) . . . . .	6	1.23
Charley Miller (U) . . . . .	3	.61
J. Moromisato (U) . . . . .	3	.61
Jason Napolitano (IR) . . . . .	7	1.43
WRITE-IN . . . . .	0	

## REPRESENTATIVE TO THE 112TH

UNITED STATES CONGRESS - DIST 3

(Vote for One) 1

John Salazar (D) . . . . .	142	29.16
Scott R. Tipton (R) . . . . .	311	63.86
Gregory Gilman (L) . . . . .	14	2.87
Jake Segrest (U) . . . . .	20	4.11
WRITE-IN . . . . .	0	

## GOVERNOR / LIEUTENANT GOVERNOR

(Vote for One) 1

John Hickenlooper / Joseph Garcia (D) . . . . .	170	35.27
Dan Maes / Tambor Williams (R) . . . . .	89	18.46
Jaimes Brown / Ken Wyble (L) . . . . .	6	1.24
Tom Tancredo / Pat Miller (AC) . . . . .	208	43.15
Jason R. Clark / Victoria A. Adams (U) . . . . .	7	1.45
Paul Noel Fiorino / Heather A. McKibben (U) . . . . .	1	.21
WRITE-IN . . . . .	1	.21

## SECRETARY OF STATE

(Vote for One) 1

Scott Gessler (R) . . . . .	245	50.83
Bernie Buescher (D) . . . . .	200	41.49
Amanda Campbell (AC) . . . . .	37	7.68

## STATE TREASURER

(Vote for One) 1

Walker Stapleton (R) . . . . .	323	69.61
Cary Kennedy (D) . . . . .	141	30.39

## ATTORNEY GENERAL

(Vote for One) 1

Stan Garnett (D) . . . . .	134	28.21
John Suthers (R) . . . . .	341	71.79

REGENT OF THE UNIVERSITY OF  
COLORADO - AT LARGE

(Vote for One) 1

Melissa Hart (D) . . . . .	141	30.59
Steve Bosley (R) . . . . .	286	62.04
Jesse B. Wallace (L) . . . . .	34	7.38

## STATE SENATE - DISTRICT 7

(Vote for One) 1

Steve King (R) . . . . .	327	67.70
Claudette J. Konola (D) . . . . .	132	27.33
Gilbert R. Fuller (L) . . . . .	24	4.97

## STATE REPRESENTATIVE - DISTRICT 55

(Vote for One) 1

Laura K. Bradford (R) . . . . .	394	100.00
---------------------------------	-----	--------

## COUNTY COMMISSIONER

(Vote for One) 1

Steven Acquafresca (R) . . . . .	333	76.55
Stephen Saint (L) . . . . .	102	23.45

## COUNTY CLERK AND RECORDER

(Vote for One) 1

Sheila Reiner (R) . . . . .	388	100.00
-----------------------------	-----	--------

## COUNTY TREASURER

(Vote for One) 1

Janice Rich (R) . . . . .	399	100.00
---------------------------	-----	--------

## COUNTY ASSESSOR

(Vote for One) 1

Barbara A. Brewer (R) . . . . .	379	100.00
---------------------------------	-----	--------

## COUNTY SHERIFF

(Vote for One) 1

Stan Hilkey (R) . . . . .	400	100.00
---------------------------	-----	--------

## COUNTY SURVEYOR

(Vote for One) 1

Patrick R. Green (D) . . . . .	315	100.00
--------------------------------	-----	--------

## COUNTY CORONER

(Vote for One) 1

Dean Havlik (D) . . . . .	331	100.00
---------------------------	-----	--------

## PRECINCT REPORT

2010 GENERAL ELECTION  
MESA COUNTY, COLORADO  
NOVEMBER 2, 2010

## OFFICIAL RESULTS

RUN DATE:11/16/10 12:31 PM

0068 3075539068

	VOTES	PERCENT
Supreme Court Justice - Bender (Vote for One) 1		
YES . . . . .	229	55.99
NO. . . . .	180	44.01

Supreme Court Justice - Martinez (Vote for One) 1		
YES . . . . .	228	55.88
NO. . . . .	180	44.12

Supreme Court Justice - Rice (Vote for One) 1		
YES . . . . .	238	57.91
NO. . . . .	173	42.09

Appeals Judge - Dailey (Vote for One) 1		
YES . . . . .	261	65.41
NO. . . . .	138	34.59

Appeals Judge - Gabriel (Vote for One) 1		
YES . . . . .	259	65.57
NO. . . . .	136	34.43

Appeals Judge - Lichtenstein (Vote for One) 1		
YES . . . . .	253	63.73
NO. . . . .	144	36.27

Appeals Judge - Richman (Vote for One) 1		
YES . . . . .	237	60.00
NO. . . . .	158	40.00

21st District Judge - Gurley (Vote for One) 1		
YES . . . . .	269	66.92
NO. . . . .	133	33.08

21st District Judge - Robison (Vote for One) 1		
YES . . . . .	262	64.69
NO. . . . .	143	35.31

	VOTES	PERCENT
Mesa County Judge - Raam (Vote for One) 1		
YES . . . . .	262	64.53
NO. . . . .	144	35.47

Amendment P (CONSTITUTIONAL) (Vote for One) 1		
YES . . . . .	114	24.95
NO. . . . .	343	75.05

Amendment Q (CONSTITUTIONAL) (Vote for One) 1		
YES . . . . .	200	44.44
NO. . . . .	250	55.56

Amendment R (CONSTITUTIONAL) (Vote for One) 1		
YES . . . . .	143	32.65
NO. . . . .	295	67.35

Amendment 60 (CONSTITUTIONAL) (Vote for One) 1		
YES . . . . .	145	30.46
NO. . . . .	331	69.54

Amendment 61 (CONSTITUTIONAL) (Vote for One) 1		
YES . . . . .	163	33.47
NO. . . . .	324	66.53

Amendment 62 (CONSTITUTIONAL) (Vote for One) 1		
YES . . . . .	184	38.41
NO. . . . .	295	61.59

Amendment 63 (CONSTITUTIONAL) (Vote for One) 1		
YES . . . . .	276	57.86
NO. . . . .	201	42.14

Proposition 101 (STATUTORY) (Vote for One) 1		
YES . . . . .	195	40.04
NO. . . . .	292	59.96

PRECINCT REPORT

2010 GENERAL ELECTION  
MESA COUNTY, COLORADO  
NOVEMBER 2, 2010

OFFICIAL RESULTS

RUN DATE:11/16/10 12:31 PM

0068 3075539068

VOTES PERCENT

Proposition 102 (STATUTORY)  
(Vote for One) 1

YES . . . . .	206	43.83
NO. . . . .	264	56.17

Referred Measure 1A  
(Vote for One) 1

YES . . . . .	250	51.12
NO. . . . .	239	48.88

## PRECINCT REPORT

2010 GENERAL ELECTION  
MESA COUNTY, COLORADO  
NOVEMBER 2, 2010

## OFFICIAL RESULTS

RUN DATE:11/16/10 12:31 PM

0069 3075539069

	VOTES	PERCENT
REGISTERED VOTERS - TOTAL . . . . .	933	
BALLOTS CAST - TOTAL. . . . .	672	
VOTER TURNOUT - TOTAL . . . . .		72.03

## UNITED STATES SENATOR

	VOTES	PERCENT
(Vote for One) 1		
Ken Buck (R) . . . . .	406	62.37
Michael F. Bennet (D) . . . . .	187	28.73
Bob Kinsey (G). . . . .	25	3.84
Maclyn "Mac" Stringer (L) . . . . .	12	1.84
Charley Miller (U) . . . . .	13	2.00
J. Moromisato (U). . . . .	3	.46
Jason Napolitano (IR) . . . . .	5	.77
WRITE-IN. . . . .	0	

REPRESENTATIVE TO THE 112TH  
UNITED STATES CONGRESS - DIST 3

	VOTES	PERCENT
(Vote for One) 1		
John Salazar (D) . . . . .	188	28.40
Scott R. Tipton (R) . . . . .	422	63.75
Gregory Gilman (L) . . . . .	27	4.08
Jake Segrest (U) . . . . .	25	3.78
WRITE-IN. . . . .	0	

## GOVERNOR / LIEUTENANT GOVERNOR

	VOTES	PERCENT
(Vote for One) 1		
John Hickenlooper / Joseph Garcia (D) . . . . .	208	31.42
Dan Maes / Tambor Williams (R) . . . . .	170	25.68
Jaimes Brown / Ken Wyble (L) . . . . .	10	1.51
Tom Tancredo / Pat Miller (AC) . . . . .	266	40.18
Jason R. Clark / Victoria A. Adams (U) . . . . .	7	1.06
Paul Noel Fiorino /Heather A. McKibben (U) . . . . .	1	.15
WRITE-IN. . . . .	0	

## SECRETARY OF STATE

	VOTES	PERCENT
(Vote for One) 1		
Scott Gessler (R). . . . .	368	56.01
Bernie Buescher (D) . . . . .	240	36.53
Amanda Campbell (AC). . . . .	49	7.46

## STATE TREASURER

	VOTES	PERCENT
(Vote for One) 1		
Walker Stapleton (R). . . . .	442	71.52
Cary Kennedy (D) . . . . .	176	28.48

## ATTORNEY GENERAL

	VOTES	PERCENT
(Vote for One) 1		
Stan Garnett (D) . . . . .	170	26.52
John Suthers (R) . . . . .	471	73.48

VOTES PERCENT

REGENT OF THE UNIVERSITY OF  
COLORADO - AT LARGE

	VOTES	PERCENT
(Vote for One) 1		
Melissa Hart (D) . . . . .	173	27.29
Steve Bosley (R) . . . . .	420	66.25
Jesse B. Wallace (L). . . . .	41	6.47

## STATE SENATE - DISTRICT 7

	VOTES	PERCENT
(Vote for One) 1		
Steve King (R). . . . .	453	69.27
Claudette J. Konola (D). . . . .	175	26.76
Gilbert R. Fuller (L) . . . . .	26	3.98

## STATE REPRESENTATIVE - DISTRICT 55

	VOTES	PERCENT
(Vote for One) 1		
Laura K. Bradford (R) . . . . .	504	100.00

## COUNTY COMMISSIONER

	VOTES	PERCENT
(Vote for One) 1		
Steven Acquafresca (R) . . . . .	454	78.82
Stephen Saint (L). . . . .	122	21.18

## COUNTY CLERK AND RECORDER

	VOTES	PERCENT
(Vote for One) 1		
Sheila Reiner (R). . . . .	507	100.00

## COUNTY TREASURER

	VOTES	PERCENT
(Vote for One) 1		
Janice Rich (R) . . . . .	518	100.00

## COUNTY ASSESSOR

	VOTES	PERCENT
(Vote for One) 1		
Barbara A. Brewer (R) . . . . .	501	100.00

## COUNTY SHERIFF

	VOTES	PERCENT
(Vote for One) 1		
Stan Hilkey (R) . . . . .	525	100.00

## COUNTY SURVEYOR

	VOTES	PERCENT
(Vote for One) 1		
Patrick R. Green (D). . . . .	429	100.00

## COUNTY CORONER

	VOTES	PERCENT
(Vote for One) 1		
Dean Havlik (D) . . . . .	442	100.00

## PRECINCT REPORT

2010 GENERAL ELECTION  
MESA COUNTY, COLORADO  
NOVEMBER 2, 2010

## OFFICIAL RESULTS

RUN DATE:11/16/10 12:31 PM

0069 3075539069

	VOTES	PERCENT		VOTES	PERCENT
Supreme Court Justice - Bender (Vote for One) 1			Mesa County Judge - Raaum (Vote for One) 1		
YES . . . . .	319	57.17	YES . . . . .	376	67.14
NO. . . . .	239	42.83	NO. . . . .	184	32.86
Supreme Court Justice - Martinez (Vote for One) 1			Amendment P (CONSTITUTIONAL) (Vote for One) 1		
YES . . . . .	295	52.77	YES . . . . .	183	30.10
NO. . . . .	264	47.23	NO. . . . .	425	69.90
Supreme Court Justice - Rice (Vote for One) 1			Amendment Q (CONSTITUTIONAL) (Vote for One) 1		
YES . . . . .	315	56.05	YES . . . . .	293	48.03
NO. . . . .	247	43.95	NO. . . . .	317	51.97
Appeals Judge - Dailey (Vote for One) 1			Amendment R (CONSTITUTIONAL) (Vote for One) 1		
YES . . . . .	345	63.54	YES . . . . .	218	36.58
NO. . . . .	198	36.46	NO. . . . .	378	63.42
Appeals Judge - Gabriel (Vote for One) 1			Amendment 60 (CONSTITUTIONAL) (Vote for One) 1		
YES . . . . .	339	63.25	YES . . . . .	207	32.45
NO. . . . .	197	36.75	NO. . . . .	431	67.55
Appeals Judge - Lichtenstein (Vote for One) 1			Amendment 61 (CONSTITUTIONAL) (Vote for One) 1		
YES . . . . .	335	61.92	YES . . . . .	243	36.93
NO. . . . .	206	38.08	NO. . . . .	415	63.07
Appeals Judge - Richman (Vote for One) 1			Amendment 62 (CONSTITUTIONAL) (Vote for One) 1		
YES . . . . .	318	59.22	YES . . . . .	237	36.80
NO. . . . .	219	40.78	NO. . . . .	407	63.20
21st District Judge - Gurley (Vote for One) 1			Amendment 63 (CONSTITUTIONAL) (Vote for One) 1		
YES . . . . .	367	65.89	YES . . . . .	397	62.23
NO. . . . .	190	34.11	NO. . . . .	241	37.77
21st District Judge - Robison (Vote for One) 1			Proposition 101 (STATUTORY) (Vote for One) 1		
YES . . . . .	364	65.59	YES . . . . .	278	42.70
NO. . . . .	191	34.41	NO. . . . .	373	57.30

PRECINCT REPORT

2010 GENERAL ELECTION  
MESA COUNTY, COLORADO  
NOVEMBER 2, 2010

OFFICIAL RESULTS

RUN DATE:11/16/10 12:31 PM

0069 3075539069

VOTES PERCENT

Proposition 102 (STATUTORY)  
(Vote for One) 1

YES . . . . .	265	41.80
NO. . . . .	369	58.20

Referred Measure 1A  
(Vote for One) 1

YES . . . . .	350	53.19
NO. . . . .	308	46.81



## PRECINCT REPORT

2010 GENERAL ELECTION  
MESA COUNTY, COLORADO  
NOVEMBER 2, 2010

## OFFICIAL RESULTS

RUN DATE:11/16/10 12:31 PM

0070 3075539070

	VOTES	PERCENT
REGISTERED VOTERS - TOTAL . . . . .	1137	
BALLOTS CAST - TOTAL . . . . .	736	
VOTER TURNOUT - TOTAL . . . . .		64.73

## UNITED STATES SENATOR

	VOTES	PERCENT
(Vote for One) 1		
Ken Buck (R) . . . . .	463	65.03
Michael F. Bennet (D) . . . . .	175	24.58
Bob Kinsey (G) . . . . .	20	2.81
Maclyn "Mac" Stringer (L) . . . . .	7	.98
Charley Miller (U) . . . . .	14	1.97
J. Moromiso (U) . . . . .	13	1.83
Jason Napolitano (IR) . . . . .	18	2.53
WRITE-IN. . . . .	2	.28

REPRESENTATIVE TO THE 112TH  
UNITED STATES CONGRESS - DIST 3

	VOTES	PERCENT
(Vote for One) 1		
John Salazar (D) . . . . .	197	27.25
Scott R. Tipton (R) . . . . .	464	64.18
Gregory Gilman (L) . . . . .	26	3.60
Jake Segrest (U) . . . . .	35	4.84
WRITE-IN. . . . .	1	.14

## GOVERNOR / LIEUTENANT GOVERNOR

	VOTES	PERCENT
(Vote for One) 1		
John Hickenlooper / Joseph Garcia (D) . . . . .	192	26.70
Dan Maes / Tambo Williams (R) . . . . .	188	26.15
Jaimes Brown / Ken Wyble (L) . . . . .	4	.56
Tom Tancredo / Pat Miller (AC) . . . . .	310	43.12
Jason R. Clark / Victoria A. Adams (U) . . . . .	13	1.81
Paul Noel Fiorino /Heather A. McKibben (U) . . . . .	10	1.39
WRITE-IN. . . . .	2	.28

## SECRETARY OF STATE

	VOTES	PERCENT
(Vote for One) 1		
Scott Gessler (R) . . . . .	422	59.02
Bernie Buescher (D) . . . . .	232	32.45
Amanda Campbell (AC) . . . . .	61	8.53

## STATE TREASURER

	VOTES	PERCENT
(Vote for One) 1		
Walker Stapleton (R) . . . . .	504	73.26
Cary Kennedy (D) . . . . .	184	26.74

## ATTORNEY GENERAL

	VOTES	PERCENT
(Vote for One) 1		
Stan Garnett (D) . . . . .	169	24.04
John Suthers (R) . . . . .	534	75.96

REGENT OF THE UNIVERSITY OF  
COLORADO - AT LARGE

	VOTES	PERCENT
(Vote for One) 1		
Melissa Hart (D) . . . . .	167	24.38
Steve Bosley (R) . . . . .	467	68.18
Jesse B. Wallace (L) . . . . .	51	7.45

## STATE SENATE - DISTRICT 7

	VOTES	PERCENT
(Vote for One) 1		
Steve King (R) . . . . .	536	74.97
Claudette J. Konoia (D) . . . . .	154	21.54
Gilbert R. Fuller (L) . . . . .	25	3.50

## STATE REPRESENTATIVE - DISTRICT 55

	VOTES	PERCENT
(Vote for One) 1		
Laura K. Bradford (R) . . . . .	593	100.00

## COUNTY COMMISSIONER

	VOTES	PERCENT
(Vote for One) 1		
Steven Acquafresca (R) . . . . .	537	80.87
Stephen Saint (L) . . . . .	127	19.13

## COUNTY CLERK AND RECORDER

	VOTES	PERCENT
(Vote for One) 1		
Sheila Reiner (R) . . . . .	597	100.00

## COUNTY TREASURER

	VOTES	PERCENT
(Vote for One) 1		
Janice Rich (R) . . . . .	609	100.00

## COUNTY ASSESSOR

	VOTES	PERCENT
(Vote for One) 1		
Barbara A. Brewer (R) . . . . .	588	100.00

## COUNTY SHERIFF

	VOTES	PERCENT
(Vote for One) 1		
Stan Hilkey (R) . . . . .	605	100.00

## COUNTY SURVEYOR

	VOTES	PERCENT
(Vote for One) 1		
Patrick R. Green (D) . . . . .	468	100.00

## COUNTY CORONER

	VOTES	PERCENT
(Vote for One) 1		
Dean Havlik (D) . . . . .	480	100.00

## PRECINCT REPORT

2010 GENERAL ELECTION  
MESA COUNTY, COLORADO  
NOVEMBER 2, 2010

## OFFICIAL RESULTS

RUN DATE:11/16/10 12:31 PM

0070 3075539070

VOTES PERCENT

VOTES PERCENT

Supreme Court Justice - Bender  
(Vote for One) 1

YES . . . . .	378	60.29
NO. . . . .	249	39.71

Mesa County Judge - Raam  
(Vote for One) 1

YES . . . . .	415	67.59
NO. . . . .	199	32.41

Supreme Court Justice - Martinez  
(Vote for One) 1

YES . . . . .	366	58.84
NO. . . . .	256	41.16

Amendment P (CONSTITUTIONAL)  
(Vote for One) 1

YES . . . . .	195	28.43
NO. . . . .	491	71.57

Supreme Court Justice - Rice  
(Vote for One) 1

YES . . . . .	374	60.32
NO. . . . .	246	39.68

Amendment Q (CONSTITUTIONAL)  
(Vote for One) 1

YES . . . . .	311	45.27
NO. . . . .	376	54.73

Appeals Judge - Dailey  
(Vote for One) 1

YES . . . . .	416	68.42
NO. . . . .	192	31.58

Amendment R (CONSTITUTIONAL)  
(Vote for One) 1

YES . . . . .	252	37.56
NO. . . . .	419	62.44

Appeals Judge - Gabriel  
(Vote for One) 1

YES . . . . .	400	66.89
NO. . . . .	198	33.11

Amendment 60 (CONSTITUTIONAL)  
(Vote for One) 1

YES . . . . .	240	33.52
NO. . . . .	476	66.48

Appeals Judge - Lichtenstein  
(Vote for One) 1

YES . . . . .	395	65.40
NO. . . . .	209	34.60

Amendment 61 (CONSTITUTIONAL)  
(Vote for One) 1

YES . . . . .	260	35.81
NO. . . . .	466	64.19

Appeals Judge - Richman  
(Vote for One) 1

YES . . . . .	386	64.44
NO. . . . .	213	35.56

Amendment 62 (CONSTITUTIONAL)  
(Vote for One) 1

YES . . . . .	280	39.00
NO. . . . .	438	61.00

21st District Judge - Gurley  
(Vote for One) 1

YES . . . . .	416	68.09
NO. . . . .	195	31.91

Amendment 63 (CONSTITUTIONAL)  
(Vote for One) 1

YES . . . . .	420	59.15
NO. . . . .	290	40.85

21st District Judge - Robison  
(Vote for One) 1

YES . . . . .	407	66.83
NO. . . . .	202	33.17

Proposition 101 (STATUTORY)  
(Vote for One) 1

YES . . . . .	306	42.38
NO. . . . .	416	57.62

PRECINCT REPORT

2010 GENERAL ELECTION  
MESA COUNTY, COLORADO  
NOVEMBER 2, 2010

OFFICIAL RESULTS

RUN DATE:11/16/10 12:31 PM

0070 3075539070

VOTES PERCENT

Proposition 102 (STATUTORY)

(Vote for One) 1

YES . . . . .	307	44.11
NO. . . . .	389	55.89

Referred Measure 1A

(Vote for One) 1

YES . . . . .	378	52.72
NO. . . . .	339	47.28

## PRECINCT REPORT

2010 GENERAL ELECTION  
MESA COUNTY, COLORADO  
NOVEMBER 2, 2010

## OFFICIAL RESULTS

RUN DATE:11/16/10 12:31 PM

0071 3075539071

	VOTES	PERCENT
REGISTERED VOTERS - TOTAL . . . . .	784	
BALLOTS CAST - TOTAL . . . . .	498	
VOTER TURNOUT - TOTAL . . . . .		63.52

## UNITED STATES SENATOR

	VOTES	PERCENT
(Vote for One) 1		
Ken Buck (R) . . . . .	265	54.19
Michael F. Bennet (D) . . . . .	153	31.29
Bob Kinsey (G) . . . . .	21	4.29
Maclyn "Mac" Stringer (L) . . . . .	16	3.27
Charley Miller (U) . . . . .	12	2.45
J. Moromisato (U) . . . . .	5	1.02
Jason Napolitano (IR) . . . . .	16	3.27
WRITE-IN. . . . .	1	.20

## REPRESENTATIVE TO THE 112TH

## UNITED STATES CONGRESS - DIST 3

	VOTES	PERCENT
(Vote for One) 1		
John Salazar (D) . . . . .	160	32.92
Scott R. Tipton (R) . . . . .	262	53.91
Gregory Gilman (L) . . . . .	37	7.61
Jake Segrest (U) . . . . .	27	5.56
WRITE-IN. . . . .	0	

## GOVERNOR / LIEUTENANT GOVERNOR

	VOTES	PERCENT
(Vote for One) 1		
John Hickenlooper / Joseph Garcia (D) . . . . .	158	32.31
Dan Maes / Tambor Williams (R) . . . . .	104	21.27
Jaimes Brown / Ken Wyble (L) . . . . .	15	3.07
Tom Tancredo / Pat Miller (AC) . . . . .	196	40.08
Jason R. Clark / Victoria A. Adams (U) . . . . .	10	2.04
Paul Noel Fiorino /Heather A. McKibben (U) . . . . .	6	1.23
WRITE-IN. . . . .	0	

## SECRETARY OF STATE

	VOTES	PERCENT
(Vote for One) 1		
Scott Gessler (R) . . . . .	233	48.54
Bernie Buescher (D) . . . . .	192	40.00
Amanda Campbell (AC) . . . . .	55	11.46

## STATE TREASURER

	VOTES	PERCENT
(Vote for One) 1		
Walker Stapleton (R) . . . . .	292	63.48
Cary Kennedy (D) . . . . .	168	36.52

## ATTORNEY GENERAL

	VOTES	PERCENT
(Vote for One) 1		
Stan Garnett (D) . . . . .	165	34.74
John Suthers (R) . . . . .	310	65.26

VOTES	PERCENT
-------	---------

REGENT OF THE UNIVERSITY OF  
COLORADO - AT LARGE

	VOTES	PERCENT
(Vote for One) 1		
Melissa Hart (D) . . . . .	148	31.29
Steve Bosley (R) . . . . .	272	57.51
Jesse B. Wallace (L) . . . . .	53	11.21

## STATE SENATE - DISTRICT 7

	VOTES	PERCENT
(Vote for One) 1		
Steve King (R) . . . . .	311	63.86
Claudette J. Konoia (D) . . . . .	141	28.95
Gilbert R. Fuller (L) . . . . .	35	7.19

## STATE REPRESENTATIVE - DISTRICT 55

	VOTES	PERCENT
(Vote for One) 1		
Laura K. Bradford (R) . . . . .	390	100.00

## COUNTY COMMISSIONER

	VOTES	PERCENT
(Vote for One) 1		
Steven Acquafresca (R) . . . . .	320	70.95
Stephen Saint (L) . . . . .	131	29.05

## COUNTY CLERK AND RECORDER

	VOTES	PERCENT
(Vote for One) 1		
Sheila Reiner (R) . . . . .	385	100.00

## COUNTY TREASURER

	VOTES	PERCENT
(Vote for One) 1		
Janice Rich (R) . . . . .	390	100.00

## COUNTY ASSESSOR

	VOTES	PERCENT
(Vote for One) 1		
Barbara A. Brewer (R) . . . . .	382	100.00

## COUNTY SHERIFF

	VOTES	PERCENT
(Vote for One) 1		
Stan Hilkey (R) . . . . .	394	100.00

## COUNTY SURVEYOR

	VOTES	PERCENT
(Vote for One) 1		
Patrick R. Green (D) . . . . .	343	100.00

## COUNTY CORONER

	VOTES	PERCENT
(Vote for One) 1		
Dean Havlik (D) . . . . .	358	100.00

## PRECINCT REPORT

2010 GENERAL ELECTION  
MESA COUNTY, COLORADO  
NOVEMBER 2, 2010

## OFFICIAL RESULTS

RUN DATE:11/16/10 12:31 PM

0071 3075539071

	VOTES	PERCENT
Supreme Court Justice - Bender (Vote for One) 1		
YES . . . . .	252	57.93
NO. . . . .	183	42.07

Supreme Court Justice - Martinez (Vote for One) 1		
YES . . . . .	240	55.43
NO. . . . .	193	44.57

Supreme Court Justice - Rice (Vote for One) 1		
YES . . . . .	253	58.03
NO. . . . .	183	41.97

Appeals Judge - Dailey (Vote for One) 1		
YES . . . . .	262	60.79
NO. . . . .	169	39.21

Appeals Judge - Gabriel (Vote for One) 1		
YES . . . . .	261	61.41
NO. . . . .	164	38.59

Appeals Judge - Lichtenstein (Vote for One) 1		
YES . . . . .	256	59.53
NO. . . . .	174	40.47

Appeals Judge - Richman (Vote for One) 1		
YES . . . . .	249	58.45
NO. . . . .	177	41.55

21st District Judge - Gurley (Vote for One) 1		
YES . . . . .	259	59.68
NO. . . . .	175	40.32

21st District Judge - Robison (Vote for One) 1		
YES . . . . .	266	61.57
NO. . . . .	166	38.43

	VOTES	PERCENT
Mesa County Judge - Raaum (Vote for One) 1		
YES . . . . .	269	61.98
NO. . . . .	165	38.02

Amendment P (CONSTITUTIONAL) (Vote for One) 1		
YES . . . . .	142	30.02
NO. . . . .	331	69.98

Amendment Q (CONSTITUTIONAL) (Vote for One) 1		
YES . . . . .	245	51.26
NO. . . . .	233	48.74

Amendment R (CONSTITUTIONAL) (Vote for One) 1		
YES . . . . .	167	36.07
NO. . . . .	296	63.93

Amendment 60 (CONSTITUTIONAL) (Vote for One) 1		
YES . . . . .	154	32.08
NO. . . . .	326	67.92

Amendment 61 (CONSTITUTIONAL) (Vote for One) 1		
YES . . . . .	175	35.71
NO. . . . .	315	64.29

Amendment 62 (CONSTITUTIONAL) (Vote for One) 1		
YES . . . . .	191	39.22
NO. . . . .	296	60.78

Amendment 63 (CONSTITUTIONAL) (Vote for One) 1		
YES . . . . .	260	53.94
NO. . . . .	222	46.06

Proposition 101 (STATUTORY) (Vote for One) 1		
YES . . . . .	214	43.50
NO. . . . .	278	56.50

PRECINCT REPORT

2010 GENERAL ELECTION  
MESA COUNTY, COLORADO  
NOVEMBER 2, 2010

OFFICIAL RESULTS

RUN DATE:11/16/10 12:31 PM

0071 3075539071

VOTES PERCENT

Proposition 102 (STATUTORY)

(Vote for One) 1

YES . . . . .	209	43.91
NO. . . . .	267	56.09

Referred Measure 1A

(Vote for One) 1

YES . . . . .	193	39.63
NO. . . . .	294	60.37

## PRECINCT REPORT

2010 GENERAL ELECTION  
MESA COUNTY, COLORADO  
NOVEMBER 2, 2010

## OFFICIAL RESULTS

RUN DATE:11/16/10 12:31 PM

0072 3075539072

	VOTES	PERCENT
REGISTERED VOTERS - TOTAL . . . . .	725	
BALLOTS CAST - TOTAL . . . . .	522	
VOTER TURNOUT - TOTAL . . . . .		72.00

## UNITED STATES SENATOR

	VOTES	PERCENT
(Vote for One) 1		
Ken Buck (R) . . . . .	296	58.27
Michael F. Bennet (D) . . . . .	164	32.28
Bob Kinsey (G) . . . . .	16	3.15
Maclyn "Mac" Stringer (L) . . . . .	7	1.38
Charley Miller (U) . . . . .	12	2.36
J. Moromisato (U) . . . . .	3	.59
Jason Napolitano (IR) . . . . .	10	1.97
WRITE-IN. . . . .	0	

REPRESENTATIVE TO THE 112TH  
UNITED STATES CONGRESS - DIST 3

	VOTES	PERCENT
(Vote for One) 1		
John Salazar (D) . . . . .	155	30.39
Scott R. Tipton (R) . . . . .	303	59.41
Gregory Gilman (L) . . . . .	27	5.29
Jake Segrest (U) . . . . .	25	4.90
WRITE-IN. . . . .	0	

## GOVERNOR / LIEUTENANT GOVERNOR

	VOTES	PERCENT
(Vote for One) 1		
John Hickenlooper / Joseph Garcia (D) . . . . .	172	33.53
Dan Maes / Tambor Williams (R) . . . . .	120	23.39
Jaimes Brown / Ken Wyble (L) . . . . .	4	.78
Tom Tancredo / Pat Miller (AC) . . . . .	204	39.77
Jason R. Clark / Victoria A. Adams (U) . . . . .	10	1.95
Paul Noel Fiorino /Heather A. McKibben (U) . . . . .	3	.58
WRITE-IN. . . . .	0	

## SECRETARY OF STATE

	VOTES	PERCENT
(Vote for One) 1		
Scott Gessler (R) . . . . .	276	54.01
Bernie Buescher (D) . . . . .	193	37.77
Amanda Campbell (AC) . . . . .	42	8.22

## STATE TREASURER

	VOTES	PERCENT
(Vote for One) 1		
Walker Stapleton (R) . . . . .	336	69.28
Cary Kennedy (D) . . . . .	149	30.72

## ATTORNEY GENERAL

	VOTES	PERCENT
(Vote for One) 1		
Stan Garnett (D) . . . . .	132	27.05
John Suthers (R) . . . . .	356	72.95

REGENT OF THE UNIVERSITY OF  
COLORADO - AT LARGE

	VOTES	PERCENT
(Vote for One) 1		
Melissa Hart (D) . . . . .	144	29.57
Steve Bosley (R) . . . . .	312	64.07
Jesse B. Wallace (L) . . . . .	31	6.37

## STATE SENATE - DISTRICT 7

	VOTES	PERCENT
(Vote for One) 1		
Steve King (R) . . . . .	350	68.63
Claudette J. Konola (D) . . . . .	133	26.08
Gilbert R. Fuller (L) . . . . .	27	5.29

## STATE REPRESENTATIVE - DISTRICT 55

	VOTES	PERCENT
(Vote for One) 1		
Laura K. Bradford (R) . . . . .	411	100.00

## COUNTY COMMISSIONER

	VOTES	PERCENT
(Vote for One) 1		
Steven Acquafresca (R) . . . . .	356	78.07
Stephen Saint (L) . . . . .	100	21.93

## COUNTY CLERK AND RECORDER

	VOTES	PERCENT
(Vote for One) 1		
Sheila Reiner (R) . . . . .	420	100.00

## COUNTY TREASURER

	VOTES	PERCENT
(Vote for One) 1		
Janice Rich (R) . . . . .	425	100.00

## COUNTY ASSESSOR

	VOTES	PERCENT
(Vote for One) 1		
Barbara A. Brewer (R) . . . . .	423	100.00

## COUNTY SHERIFF

	VOTES	PERCENT
(Vote for One) 1		
Stan Hilkey (R) . . . . .	432	100.00

## COUNTY SURVEYOR

	VOTES	PERCENT
(Vote for One) 1		
Patrick R. Green (D) . . . . .	356	100.00

## COUNTY CORONER

	VOTES	PERCENT
(Vote for One) 1		
Dean Havlik (D) . . . . .	357	100.00

## PRECINCT REPORT

2010 GENERAL ELECTION  
MESA COUNTY, COLORADO  
NOVEMBER 2, 2010

## OFFICIAL RESULTS

RUN DATE:11/16/10 12:31 PM

0072 3075539072

	VOTES	PERCENT
Supreme Court Justice - Bender		
(Vote for One) 1		
YES . . . . .	275	60.57
NO. . . . .	179	39.43
Supreme Court Justice - Martinez		
(Vote for One) 1		
YES . . . . .	262	58.09
NO. . . . .	189	41.91
Supreme Court Justice - Rice		
(Vote for One) 1		
YES . . . . .	285	62.36
NO. . . . .	172	37.64
Appeals Judge - Dailey		
(Vote for One) 1		
YES . . . . .	296	66.07
NO. . . . .	152	33.93
Appeals Judge - Gabriel		
(Vote for One) 1		
YES . . . . .	291	66.14
NO. . . . .	149	33.86
Appeals Judge - Lichtenstein		
(Vote for One) 1		
YES . . . . .	289	64.80
NO. . . . .	157	35.20
Appeals Judge - Richman		
(Vote for One) 1		
YES . . . . .	267	61.10
NO. . . . .	170	38.90
21st District Judge - Gurley		
(Vote for One) 1		
YES . . . . .	311	68.65
NO. . . . .	142	31.35
21st District Judge - Robison		
(Vote for One) 1		
YES . . . . .	304	68.31
NO. . . . .	141	31.69

	VOTES	PERCENT
Mesa County Judge - Raaum		
(Vote for One) 1		
YES . . . . .	320	70.18
NO. . . . .	136	29.82
Amendment P (CONSTITUTIONAL)		
(Vote for One) 1		
YES . . . . .	139	29.39
NO. . . . .	334	70.61
Amendment Q (CONSTITUTIONAL)		
(Vote for One) 1		
YES . . . . .	230	47.82
NO. . . . .	251	52.18
Amendment R (CONSTITUTIONAL)		
(Vote for One) 1		
YES . . . . .	133	29.10
NO. . . . .	324	70.90
Amendment 60 (CONSTITUTIONAL)		
(Vote for One) 1		
YES . . . . .	176	34.78
NO. . . . .	330	65.22
Amendment 61 (CONSTITUTIONAL)		
(Vote for One) 1		
YES . . . . .	184	35.94
NO. . . . .	328	64.06
Amendment 62 (CONSTITUTIONAL)		
(Vote for One) 1		
YES . . . . .	221	44.29
NO. . . . .	278	55.71
Amendment 63 (CONSTITUTIONAL)		
(Vote for One) 1		
YES . . . . .	282	56.40
NO. . . . .	218	43.60
Proposition 101 (STATUTORY)		
(Vote for One) 1		
YES . . . . .	216	43.20
NO. . . . .	284	56.80



PRECINCT REPORT

2010 GENERAL ELECTION  
MESA COUNTY, COLORADO  
NOVEMBER 2, 2010

OFFICIAL RESULTS

RUN DATE:11/16/10 12:31 PM

0072 3075539072

VOTES PERCENT

Proposition 102 (STATUTORY)

(Vote for One) 1

YES . . . . .	215	44.33
NO. . . . .	270	55.67

Referred Measure 1A

(Vote for One) 1

YES . . . . .	265	51.86
NO. . . . .	246	48.14

## PRECINCT REPORT

2010 GENERAL ELECTION  
MESA COUNTY, COLORADO  
NOVEMBER 2, 2010

## OFFICIAL RESULTS

RUN DATE:11/16/10 12:31 PM

0073 3075539073

	VOTES	PERCENT
REGISTERED VOTERS - TOTAL . . . . .	717	
BALLOTS CAST - TOTAL. . . . .	496	
VOTER TURNOUT - TOTAL . . . . .		69.18

## UNITED STATES SENATOR

	VOTES	PERCENT
(Vote for One) 1		
Ken Buck (R) . . . . .	293	60.29
Michael F. Bennet (D) . . . . .	125	25.72
Bob Kinsey (G). . . . .	18	3.70
Maclyn "Mac" Stringer (L) . . . . .	18	3.70
Charley Miller (U) . . . . .	10	2.06
J. Moromisato (U). . . . .	7	1.44
Jason Napolitano (IR) . . . . .	15	3.09
WRITE-IN. . . . .	0	

## REPRESENTATIVE TO THE 112TH

## UNITED STATES CONGRESS - DIST 3

	VOTES	PERCENT
(Vote for One) 1		
John Salazar (D) . . . . .	147	30.25
Scott R. Tipton (R) . . . . .	298	61.32
Gregory Gilman (L) . . . . .	19	3.91
Jake Segrest (U) . . . . .	22	4.53
WRITE-IN. . . . .	0	

## GOVERNOR / LIEUTENANT GOVERNOR

	VOTES	PERCENT
(Vote for One) 1		
John Hickenlooper / Joseph Garcia (D) . . . . .	146	29.86
Dan Maes / Tambor Williams (R) . . . . .	103	21.06
Jaimes Brown / Ken Wyble (L) . . . . .	6	1.23
Tom Tancredo / Pat Miller (AC) . . . . .	221	45.19
Jason R. Clark / Victoria A. Adams (U) . . . . .	7	1.43
Paul Noel Fiorino /Heather A. McKibben (U) . . . . .	3	.61
WRITE-IN. . . . .	3	.61

## SECRETARY OF STATE

	VOTES	PERCENT
(Vote for One) 1		
Scott Gessler (R). . . . .	261	53.81
Bernie Buescher (D) . . . . .	172	35.46
Amanda Campbell (AC). . . . .	52	10.72

## STATE TREASURER

	VOTES	PERCENT
(Vote for One) 1		
Walker Stapleton (R). . . . .	325	69.59
Cary Kennedy (D) . . . . .	142	30.41

## ATTORNEY GENERAL

	VOTES	PERCENT
(Vote for One) 1		
Stan Garnett (D) . . . . .	124	26.22
John Suthers (R) . . . . .	349	73.78

VOTES PERCENT

REGENT OF THE UNIVERSITY OF  
COLORADO - AT LARGE

	VOTES	PERCENT
(Vote for One) 1		
Melissa Hart (D) . . . . .	131	28.29
Steve Bosley (R) . . . . .	285	61.56
Jesse B. Wallace (L). . . . .	47	10.15

## STATE SENATE - DISTRICT 7

	VOTES	PERCENT
(Vote for One) 1		
Steve King (R). . . . .	322	67.65
Claudette J. Konoła (D). . . . .	129	27.10
Gilbert R. Fuller (L) . . . . .	25	5.25

## STATE REPRESENTATIVE - DISTRICT 55

	VOTES	PERCENT
(Vote for One) 1		
Laura K. Bradford (R) . . . . .	393	100.00

## COUNTY COMMISSIONER

	VOTES	PERCENT
(Vote for One) 1		
Steven Acquafresca (R) . . . . .	340	75.39
Stephen Saint (L). . . . .	111	24.61

## COUNTY CLERK AND RECORDER

	VOTES	PERCENT
(Vote for One) 1		
Sheila Reiner (R). . . . .	400	100.00

## COUNTY TREASURER

	VOTES	PERCENT
(Vote for One) 1		
Janice Rich (R) . . . . .	396	100.00

## COUNTY ASSESSOR

	VOTES	PERCENT
(Vote for One) 1		
Barbara A. Brewer (R) . . . . .	385	100.00

## COUNTY SHERIFF

	VOTES	PERCENT
(Vote for One) 1		
Stan Hilkey (R) . . . . .	401	100.00

## COUNTY SURVEYOR

	VOTES	PERCENT
(Vote for One) 1		
Patrick R. Green (D). . . . .	330	100.00

## COUNTY CORONER

	VOTES	PERCENT
(Vote for One) 1		
Dean Havlik (D) . . . . .	329	100.00

## PRECINCT REPORT

2010 GENERAL ELECTION  
MESA COUNTY, COLORADO  
NOVEMBER 2, 2010

## OFFICIAL RESULTS

RUN DATE:11/16/10 12:31 PM

0073 3075539073

	VOTES	PERCENT		VOTES	PERCENT
Supreme Court Justice - Bender (Vote for One) 1			Mesa County Judge - Raam (Vote for One) 1		
YES . . . . .	255	60.57	YES . . . . .	280	66.99
NO. . . . .	166	39.43	NO. . . . .	138	33.01
Supreme Court Justice - Martinez (Vote for One) 1			Amendment P (CONSTITUTIONAL) (Vote for One) 1		
YES . . . . .	242	57.35	YES . . . . .	125	27.72
NO. . . . .	180	42.65	NO. . . . .	326	72.28
Supreme Court Justice - Rice (Vote for One) 1			Amendment Q (CONSTITUTIONAL) (Vote for One) 1		
YES . . . . .	258	61.87	YES . . . . .	230	51.00
NO. . . . .	159	38.13	NO. . . . .	221	49.00
Appeals Judge - Dailey (Vote for One) 1			Amendment R (CONSTITUTIONAL) (Vote for One) 1		
YES . . . . .	261	62.74	YES . . . . .	182	41.18
NO. . . . .	155	37.26	NO. . . . .	260	58.82
Appeals Judge - Gabriel (Vote for One) 1			Amendment 60 (CONSTITUTIONAL) (Vote for One) 1		
YES . . . . .	266	64.41	YES . . . . .	172	36.91
NO. . . . .	147	35.59	NO. . . . .	294	63.09
Appeals Judge - Lichtenstein (Vote for One) 1			Amendment 61 (CONSTITUTIONAL) (Vote for One) 1		
YES . . . . .	265	64.32	YES . . . . .	212	43.98
NO. . . . .	147	35.68	NO. . . . .	270	56.02
Appeals Judge - Richman (Vote for One) 1			Amendment 62 (CONSTITUTIONAL) (Vote for One) 1		
YES . . . . .	248	60.64	YES . . . . .	195	40.79
NO. . . . .	161	39.36	NO. . . . .	283	59.21
21st District Judge - Gurley (Vote for One) 1			Amendment 63 (CONSTITUTIONAL) (Vote for One) 1		
YES . . . . .	283	67.06	YES . . . . .	287	60.68
NO. . . . .	139	32.94	NO. . . . .	186	39.32
21st District Judge - Robison (Vote for One) 1			Proposition 101 (STATUTORY) (Vote for One) 1		
YES . . . . .	262	62.23	YES . . . . .	235	48.45
NO. . . . .	159	37.77	NO. . . . .	250	51.55

PRECINCT REPORT

2010 GENERAL ELECTION  
MESA COUNTY, COLORADO  
NOVEMBER 2, 2010

OFFICIAL RESULTS

RUN DATE:11/16/10 12:31 PM

0073 3075539073

VOTES PERCENT

Proposition 102 (STATUTORY)

(Vote for One) 1

YES . . . . .	226	47.78
NO. . . . .	247	52.22

Referred Measure 1A

(Vote for One) 1

YES . . . . .	230	47.13
NO. . . . .	258	52.87

## PRECINCT REPORT

2010 GENERAL ELECTION  
MESA COUNTY, COLORADO  
NOVEMBER 2, 2010

## OFFICIAL RESULTS

RUN DATE:11/16/10 12:31 PM

0074 3075539074

	VOTES	PERCENT
REGISTERED VOTERS - TOTAL . . . . .	544	
BALLOTS CAST - TOTAL . . . . .	319	
VOTER TURNOUT - TOTAL . . . . .		58.64

## UNITED STATES SENATOR

(Vote for One) 1

Ken Buck (R) . . . . .	169	53.99
Michael F. Bennet (D) . . . . .	108	34.50
Bob Kinsey (G) . . . . .	11	3.51
Maclyn "Mac" Stringer (L) . . . . .	12	3.83
Charley Miller (U) . . . . .	2	.64
J. Moromisato (U) . . . . .	4	1.28
Jason Napolitano (IR) . . . . .	6	1.92
WRITE-IN. . . . .	1	.32

## REPRESENTATIVE TO THE 112TH

UNITED STATES CONGRESS - DIST 3

(Vote for One) 1

John Salazar (D) . . . . .	108	34.50
Scott R. Tipton (R) . . . . .	175	55.91
Gregory Gilman (L) . . . . .	18	5.75
Jake Segrest (U) . . . . .	11	3.51
WRITE-IN. . . . .	1	.32

## GOVERNOR / LIEUTENANT GOVERNOR

(Vote for One) 1

John Hickenlooper / Joseph Garcia (D) . . . . .	117	37.38
Dan Maes / Tambor Williams (R) . . . . .	70	22.36
Jaimes Brown / Ken Wyble (L) . . . . .	3	.96
Tom Tancredo / Pat Miller (AC) . . . . .	119	38.02
Jason R. Clark / Victoria A. Adams (U) . . . . .	3	.96
Paul Noel Fiorino /Heather A. McKibben (U) . . . . .	1	.32
WRITE-IN. . . . .	0	

## SECRETARY OF STATE

(Vote for One) 1

Scott Gessler (R) . . . . .	152	48.56
Bernie Buescher (D) . . . . .	132	42.17
Amanda Campbell (AC) . . . . .	29	9.27

## STATE TREASURER

(Vote for One) 1

Walker Stapleton (R) . . . . .	192	62.95
Cary Kennedy (D) . . . . .	113	37.05

## ATTORNEY GENERAL

(Vote for One) 1

Stan Garnett (D) . . . . .	107	34.97
John Suthers (R) . . . . .	199	65.03

VOTES PERCENT

REGENT OF THE UNIVERSITY OF  
COLORADO - AT LARGE

(Vote for One) 1

Melissa Hart (D) . . . . .	104	34.55
Steve Bosley (R) . . . . .	175	58.14
Jesse B. Wallace (L) . . . . .	22	7.31

## STATE SENATE - DISTRICT 7

(Vote for One) 1

Steve King (R) . . . . .	194	62.38
Claudette J. Konola (D) . . . . .	102	32.80
Gilbert R. Fuller (L) . . . . .	15	4.82

## STATE REPRESENTATIVE - DISTRICT 55

(Vote for One) 1

Laura K. Bradford (R) . . . . .	240	100.00
---------------------------------	-----	--------

## COUNTY COMMISSIONER

(Vote for One) 1

Steven Acquafresca (R) . . . . .	205	73.48
Stephen Saint (L) . . . . .	74	26.52

## COUNTY CLERK AND RECORDER

(Vote for One) 1

Sheila Reiner (R) . . . . .	240	100.00
-----------------------------	-----	--------

## COUNTY TREASURER

(Vote for One) 1

Janice Rich (R) . . . . .	241	100.00
---------------------------	-----	--------

## COUNTY ASSESSOR

(Vote for One) 1

Barbara A. Brewer (R) . . . . .	239	100.00
---------------------------------	-----	--------

## COUNTY SHERIFF

(Vote for One) 1

Stan Hilkey (R) . . . . .	243	100.00
---------------------------	-----	--------

## COUNTY SURVEYOR

(Vote for One) 1

Patrick R. Green (D) . . . . .	214	100.00
--------------------------------	-----	--------

## COUNTY CORONER

(Vote for One) 1

Dean Havlik (D) . . . . .	217	100.00
---------------------------	-----	--------

## PRECINCT REPORT

2010 GENERAL ELECTION  
MESA COUNTY, COLORADO  
NOVEMBER 2, 2010

## OFFICIAL RESULTS

RUN DATE:11/16/10 12:31 PM

0074 3075539074

	VOTES	PERCENT		VOTES	PERCENT
Supreme Court Justice - Bender (Vote for One) 1			Mesa County Judge - Raaum (Vote for One) 1		
YES . . . . .	155	56.57	YES . . . . .	162	60.45
NO. . . . .	119	43.43	NO. . . . .	106	39.55
Supreme Court Justice - Martinez (Vote for One) 1			Amendment P (CONSTITUTIONAL) (Vote for One) 1		
YES . . . . .	154	56.41	YES . . . . .	91	31.27
NO. . . . .	119	43.59	NO. . . . .	200	68.73
Supreme Court Justice - Rice (Vote for One) 1			Amendment Q (CONSTITUTIONAL) (Vote for One) 1		
YES . . . . .	166	60.81	YES . . . . .	143	49.14
NO. . . . .	107	39.19	NO. . . . .	148	50.86
Appeals Judge - Dailey (Vote for One) 1			Amendment R (CONSTITUTIONAL) (Vote for One) 1		
YES . . . . .	168	62.45	YES . . . . .	116	40.99
NO. . . . .	101	37.55	NO. . . . .	167	59.01
Appeals Judge - Gabriel (Vote for One) 1			Amendment 60 (CONSTITUTIONAL) (Vote for One) 1		
YES . . . . .	164	60.97	YES . . . . .	116	38.54
NO. . . . .	105	39.03	NO. . . . .	185	61.46
Appeals Judge - Lichtenstein (Vote for One) 1			Amendment 61 (CONSTITUTIONAL) (Vote for One) 1		
YES . . . . .	163	60.59	YES . . . . .	129	41.61
NO. . . . .	106	39.41	NO. . . . .	181	58.39
Appeals Judge - Richman (Vote for One) 1			Amendment 62 (CONSTITUTIONAL) (Vote for One) 1		
YES . . . . .	155	58.27	YES . . . . .	127	42.05
NO. . . . .	111	41.73	NO. . . . .	175	57.95
21st District Judge - Gurley (Vote for One) 1			Amendment 63 (CONSTITUTIONAL) (Vote for One) 1		
YES . . . . .	178	65.44	YES . . . . .	173	56.91
NO. . . . .	94	34.56	NO. . . . .	131	43.09
21st District Judge - Robison (Vote for One) 1			Proposition 101 (STATUTORY) (Vote for One) 1		
YES . . . . .	173	63.14	YES . . . . .	138	44.52
NO. . . . .	101	36.86	NO. . . . .	172	55.48

PRECINCT REPORT

2010 GENERAL ELECTION  
MESA COUNTY, COLORADO  
NOVEMBER 2, 2010

OFFICIAL RESULTS

RUN DATE:11/16/10 12:31 PM

0074 3075539074

VOTES PERCENT

Proposition 102 (STATUTORY)

(Vote for One) 1

YES . . . . .	129	43.58
NO. . . . .	167	56.42

Referred Measure 1A

(Vote for One) 1

YES . . . . .	145	47.23
NO. . . . .	162	52.77

## PRECINCT REPORT

2010 GENERAL ELECTION  
MESA COUNTY, COLORADO  
NOVEMBER 2, 2010

## OFFICIAL RESULTS

RUN DATE:11/16/10 12:31 PM

0075 3075539075

	VOTES	PERCENT
REGISTERED VOTERS - TOTAL . . . . .	559	
BALLOTS CAST - TOTAL . . . . .	329	
VOTER TURNOUT - TOTAL . . . . .		58.86

## UNITED STATES SENATOR

(Vote for One) 1

Ken Buck (R) . . . . .	180	55.56
Michael F. Bennet (D) . . . . .	99	30.56
Bob Kinsey (G) . . . . .	12	3.70
Maclyn "Mac" Stringer (L) . . . . .	15	4.63
Charley Miller (U) . . . . .	8	2.47
J. Moromisato (U) . . . . .	3	.93
Jason Napolitano (IR) . . . . .	6	1.85
WRITE-IN. . . . .	1	.31

## REPRESENTATIVE TO THE 112TH

UNITED STATES CONGRESS - DIST 3

(Vote for One) 1

John Salazar (D) . . . . .	95	29.78
Scott R. Tipton (R) . . . . .	186	58.31
Gregory Gilman (L) . . . . .	18	5.64
Jake Segrest (U) . . . . .	20	6.27
WRITE-IN. . . . .	0	

## GOVERNOR / LIEUTENANT GOVERNOR

(Vote for One) 1

John Hickenlooper / Joseph Garcia (D) . . . . .	108	33.13
Dan Maes / Tambor Williams (R) . . . . .	80	24.54
Jaimes Brown / Ken Wyble (L) . . . . .	7	2.15
Tom Tancredo / Pat Miller (AC) . . . . .	117	35.89
Jason R. Clark / Victoria A. Adams (U) . . . . .	11	3.37
Paul Noel Fiorino /Heather A. McKibben (U) . . . . .	3	.92
WRITE-IN. . . . .	0	

## SECRETARY OF STATE

(Vote for One) 1

Scott Gessler (R) . . . . .	170	53.13
Bernie Buescher (D) . . . . .	107	33.44
Amanda Campbell (AC) . . . . .	43	13.44

## STATE TREASURER

(Vote for One) 1

Walker Stapleton (R) . . . . .	220	70.97
Cary Kennedy (D) . . . . .	90	29.03

## ATTORNEY GENERAL

(Vote for One) 1

Stan Garnett (D) . . . . .	96	30.00
John Suthers (R) . . . . .	224	70.00

REGENT OF THE UNIVERSITY OF  
COLORADO - AT LARGE

(Vote for One) 1

Melissa Hart (D) . . . . .	94	29.65
Steve Bosley (R) . . . . .	186	58.68
Jesse B. Wallace (L) . . . . .	37	11.67

## STATE SENATE - DISTRICT 7

(Vote for One) 1

Steve King (R) . . . . .	202	62.54
Claudette J. Konoia (D) . . . . .	96	29.72
Gilbert R. Fuller (L) . . . . .	25	7.74

## STATE REPRESENTATIVE - DISTRICT 55

(Vote for One) 1

Laura K. Bradford (R) . . . . .	256	100.00
---------------------------------	-----	--------

## COUNTY COMMISSIONER

(Vote for One) 1

Steven Acquafresca (R) . . . . .	209	70.13
Stephen Saint (L) . . . . .	89	29.87

## COUNTY CLERK AND RECORDER

(Vote for One) 1

Sheila Reiner (R) . . . . .	255	100.00
-----------------------------	-----	--------

## COUNTY TREASURER

(Vote for One) 1

Janice Rich (R) . . . . .	264	100.00
---------------------------	-----	--------

## COUNTY ASSESSOR

(Vote for One) 1

Barbara A. Brewer (R) . . . . .	257	100.00
---------------------------------	-----	--------

## COUNTY SHERIFF

(Vote for One) 1

Stan Hilkey (R) . . . . .	257	100.00
---------------------------	-----	--------

## COUNTY SURVEYOR

(Vote for One) 1

Patrick R. Green (D) . . . . .	223	100.00
--------------------------------	-----	--------

## COUNTY CORONER

(Vote for One) 1

Dean Havlik (D) . . . . .	223	100.00
---------------------------	-----	--------



## PRECINCT REPORT

2010 GENERAL ELECTION  
MESA COUNTY, COLORADO  
NOVEMBER 2, 2010

## OFFICIAL RESULTS

RUN DATE:11/16/10 12:31 PM

0075 3075539075

	VOTES	PERCENT		VOTES	PERCENT
Supreme Court Justice - Bender (Vote for One) 1			Mesa County Judge - Raaum (Vote for One) 1		
YES . . . . .	169	58.48	YES . . . . .	169	59.72
NO. . . . .	120	41.52	NO. . . . .	114	40.28
Supreme Court Justice - Martinez (Vote for One) 1			Amendment P (CONSTITUTIONAL) (Vote for One) 1		
YES . . . . .	161	55.90	YES . . . . .	89	28.90
NO. . . . .	127	44.10	NO. . . . .	219	71.10
Supreme Court Justice - Rice (Vote for One) 1			Amendment Q (CONSTITUTIONAL) (Vote for One) 1		
YES . . . . .	165	57.49	YES . . . . .	150	48.23
NO. . . . .	122	42.51	NO. . . . .	161	51.77
Appeals Judge - Dailey (Vote for One) 1			Amendment R (CONSTITUTIONAL) (Vote for One) 1		
YES . . . . .	173	61.79	YES . . . . .	109	35.74
NO. . . . .	107	38.21	NO. . . . .	196	64.26
Appeals Judge - Gabriel (Vote for One) 1			Amendment 60 (CONSTITUTIONAL) (Vote for One) 1		
YES . . . . .	162	58.70	YES . . . . .	122	38.24
NO. . . . .	114	41.30	NO. . . . .	197	61.76
Appeals Judge - Lichtenstein (Vote for One) 1			Amendment 61 (CONSTITUTIONAL) (Vote for One) 1		
YES . . . . .	156	55.91	YES . . . . .	151	46.89
NO. . . . .	123	44.09	NO. . . . .	171	53.11
Appeals Judge - Richman (Vote for One) 1			Amendment 62 (CONSTITUTIONAL) (Vote for One) 1		
YES . . . . .	160	58.39	YES . . . . .	122	37.89
NO. . . . .	114	41.61	NO. . . . .	200	62.11
21st District Judge - Gurley (Vote for One) 1			Amendment 63 (CONSTITUTIONAL) (Vote for One) 1		
YES . . . . .	157	56.07	YES . . . . .	183	57.01
NO. . . . .	123	43.93	NO. . . . .	138	42.99
21st District Judge - Robison (Vote for One) 1			Proposition 101 (STATUTORY) (Vote for One) 1		
YES . . . . .	179	63.48	YES . . . . .	157	48.61
NO. . . . .	103	36.52	NO. . . . .	166	51.39

PRECINCT REPORT

2010 GENERAL ELECTION  
MESA COUNTY, COLORADO  
NOVEMBER 2, 2010

OFFICIAL RESULTS

RUN DATE:11/16/10 12:31 PM

0075 3075539075

VOTES PERCENT

Proposition 102 (STATUTORY)

(Vote for One) 1

YES	. . . . .	169	52.65
NO.	. . . . .	152	47.35

Referred Measure 1A

(Vote for One) 1

YES	. . . . .	121	37.81
NO.	. . . . .	199	62.19

## PRECINCT REPORT

2010 GENERAL ELECTION  
MESA COUNTY, COLORADO  
NOVEMBER 2, 2010

## OFFICIAL RESULTS

RUN DATE:11/16/10 12:31 PM

0076 3075539076

	VOTES	PERCENT
REGISTERED VOTERS - TOTAL . . . . .	737	
BALLOTS CAST - TOTAL. . . . .	581	
VOTER TURNOUT - TOTAL . . . . .		78.83

## UNITED STATES SENATOR

	VOTES	PERCENT
(Vote for One) 1		
Ken Buck (R) . . . . .	336	58.74
Michael F. Bennet (D) . . . . .	187	32.69
Bob Kinsey (G). . . . .	16	2.80
Maclyn "Mac" Stringer (L) . . . . .	19	3.32
Charley Miller (U) . . . . .	6	1.05
J. Moromisato (U). . . . .	2	.35
Jason Napolitano (IR) . . . . .	6	1.05
WRITE-IN. . . . .	0	

REPRESENTATIVE TO THE 112TH  
UNITED STATES CONGRESS - DIST 3

	VOTES	PERCENT
(Vote for One) 1		
John Salazar (D) . . . . .	187	32.75
Scott R. Tipton (R) . . . . .	337	59.02
Gregory Gilman (L) . . . . .	28	4.90
Jake Segrest (U) . . . . .	19	3.33
WRITE-IN. . . . .	0	

## GOVERNOR / LIEUTENANT GOVERNOR

	VOTES	PERCENT
(Vote for One) 1		
John Hickenlooper / Joseph Garcia (D) . .	212	37.32
Dan Maes / Tambor Williams (R) . . . .	109	19.19
Jaimes Brown / Ken Wyble (L) . . . . .	7	1.23
Tom Tancredo / Pat Miller (AC) . . . . .	231	40.67
Jason R. Clark / Victoria A. Adams (U)	7	1.23
Paul Noel Fiorino /Heather A. McKibben (U)	1	.18
WRITE-IN. . . . .	1	.18

## SECRETARY OF STATE

	VOTES	PERCENT
(Vote for One) 1		
Scott Gessler (R). . . . .	261	45.55
Bernie Buescher (D) . . . . .	262	45.72
Amanda Campbell (AC). . . . .	50	8.73

## STATE TREASURER

	VOTES	PERCENT
(Vote for One) 1		
Walker Stapleton (R). . . . .	344	62.77
Cary Kennedy (D) . . . . .	204	37.23

## ATTORNEY GENERAL

	VOTES	PERCENT
(Vote for One) 1		
Stan Garnett (D) . . . . .	183	32.74
John Suthers (R) . . . . .	376	67.26

REGENT OF THE UNIVERSITY OF  
COLORADO - AT LARGE

	VOTES	PERCENT
(Vote for One) 1		
Melissa Hart (D) . . . . .	173	31.45
Steve Bosley (R) . . . . .	326	59.27
Jesse B. Wallace (L). . . . .	51	9.27

## STATE SENATE - DISTRICT 7

	VOTES	PERCENT
(Vote for One) 1		
Steve King (R). . . . .	355	61.95
Claudette J. Konola (D). . . . .	187	32.64
Gilbert R. Fuller (L) . . . . .	31	5.41

## STATE REPRESENTATIVE - DISTRICT 55

	VOTES	PERCENT
(Vote for One) 1		
Laura K. Bradford (R) . . . . .	443	100.00

## COUNTY COMMISSIONER

	VOTES	PERCENT
(Vote for One) 1		
Steven Acquafresca (R) . . . . .	400	77.97
Stephen Saint (L). . . . .	113	22.03

## COUNTY CLERK AND RECORDER

	VOTES	PERCENT
(Vote for One) 1		
Sheila Reiner (R). . . . .	448	100.00

## COUNTY TREASURER

	VOTES	PERCENT
(Vote for One) 1		
Janice Rich (R) . . . . .	450	100.00

## COUNTY ASSESSOR

	VOTES	PERCENT
(Vote for One) 1		
Barbara A. Brewer (R) . . . . .	446	100.00

## COUNTY SHERIFF

	VOTES	PERCENT
(Vote for One) 1		
Stan Hilkey (R) . . . . .	461	100.00

## COUNTY SURVEYOR

	VOTES	PERCENT
(Vote for One) 1		
Patrick R. Green (D). . . . .	400	100.00

## COUNTY CORONER

	VOTES	PERCENT
(Vote for One) 1		
Dean Havlik (D) . . . . .	403	100.00

## PRECINCT REPORT

2010 GENERAL ELECTION  
MESA COUNTY, COLORADO  
NOVEMBER 2, 2010

## OFFICIAL RESULTS

RUN DATE:11/16/10 12:31 PM

0076 3075539076

	VOTES	PERCENT		VOTES	PERCENT
Supreme Court Justice - Bender (Vote for One) 1			Mesa County Judge - Raaum (Vote for One) 1		
YES . . . . .	303	60.24	YES . . . . .	353	70.18
NO. . . . .	200	39.76	NO. . . . .	150	29.82
Supreme Court Justice - Martinez (Vote for One) 1			Amendment P (CONSTITUTIONAL) (Vote for One) 1		
YES . . . . .	287	57.86	YES . . . . .	159	29.55
NO. . . . .	209	42.14	NO. . . . .	379	70.45
Supreme Court Justice - Rice (Vote for One) 1			Amendment Q (CONSTITUTIONAL) (Vote for One) 1		
YES . . . . .	303	60.48	YES . . . . .	258	47.87
NO. . . . .	198	39.52	NO. . . . .	281	52.13
Appeals Judge - Dailey (Vote for One) 1			Amendment R (CONSTITUTIONAL) (Vote for One) 1		
YES . . . . .	336	68.15	YES . . . . .	189	36.00
NO. . . . .	157	31.85	NO. . . . .	336	64.00
Appeals Judge - Gabriel (Vote for One) 1			Amendment 60 (CONSTITUTIONAL) (Vote for One) 1		
YES . . . . .	322	66.53	YES . . . . .	173	30.78
NO. . . . .	162	33.47	NO. . . . .	389	69.22
Appeals Judge - Lichtenstein (Vote for One) 1			Amendment 61 (CONSTITUTIONAL) (Vote for One) 1		
YES . . . . .	328	66.80	YES . . . . .	194	33.98
NO. . . . .	163	33.20	NO. . . . .	377	66.02
Appeals Judge - Richman (Vote for One) 1			Amendment 62 (CONSTITUTIONAL) (Vote for One) 1		
YES . . . . .	318	65.16	YES . . . . .	204	36.43
NO. . . . .	170	34.84	NO. . . . .	356	63.57
21st District Judge - Gurley (Vote for One) 1			Amendment 63 (CONSTITUTIONAL) (Vote for One) 1		
YES . . . . .	349	70.51	YES . . . . .	304	55.27
NO. . . . .	146	29.49	NO. . . . .	246	44.73
21st District Judge - Robison (Vote for One) 1			Proposition 101 (STATUTORY) (Vote for One) 1		
YES . . . . .	334	66.40	YES . . . . .	224	39.72
NO. . . . .	169	33.60	NO. . . . .	340	60.28

## PRECINCT REPORT

2010 GENERAL ELECTION  
MESA COUNTY, COLORADO  
NOVEMBER 2, 2010

OFFICIAL RESULTS

RUN DATE:11/16/10 12:31 PM

0076 3075539076

VOTES PERCENT

## Proposition 102 (STATUTORY)

(Vote for One) 1

YES . . . . .	244	44.61
NO. . . . .	303	55.39

## Referred Measure 1A

(Vote for One) 1

YES . . . . .	268	47.43
NO. . . . .	297	52.57

## Referred Measure 2D

(Vote for One) 1

YES . . . . .	166	53.90
NO. . . . .	142	46.10

## Referred Measure 2D Continued

(Vote for One) 1

Paul "Joseph" Browne. . . . .	35	15.42
Roger Granat . . . . .	85	37.44
Patty Hanna. . . . .	62	27.31
Johnny Nichols. . . . .	45	19.82

## REFERRED MEASURE 5A

(Vote for One) 1

YES . . . . .	71	68.27
NO. . . . .	33	31.73

## PRECINCT REPORT

2010 GENERAL ELECTION  
MESA COUNTY, COLORADO  
NOVEMBER 2, 2010

## OFFICIAL RESULTS

RUN DATE:11/16/10 12:31 PM

0077 3075539077

	VOTES	PERCENT
REGISTERED VOTERS - TOTAL . . . . .	773	
BALLOTS CAST - TOTAL . . . . .	549	
VOTER TURNOUT - TOTAL . . . . .		71.02

## UNITED STATES SENATOR

	VOTES	PERCENT
(Vote for One) 1		
Ken Buck (R) . . . . .	324	60.34
Michael F. Bennet (D) . . . . .	162	30.17
Bob Kinsey (G) . . . . .	16	2.98
Maclyn "Mac" Stringer (L) . . . . .	14	2.61
Charley Miller (U) . . . . .	8	1.49
J. Moromisato (U) . . . . .	5	.93
Jason Napolitano (IR) . . . . .	7	1.30
WRITE-IN. . . . .	1	.19

## REPRESENTATIVE TO THE 112TH

## UNITED STATES CONGRESS - DIST 3

	VOTES	PERCENT
(Vote for One) 1		
John Salazar (D) . . . . .	169	31.24
Scott R. Tipton (R) . . . . .	334	61.74
Gregory Gilman (L) . . . . .	22	4.07
Jake Segrest (U) . . . . .	16	2.96
WRITE-IN. . . . .	0	

## GOVERNOR / LIEUTENANT GOVERNOR

	VOTES	PERCENT
(Vote for One) 1		
John Hickenlooper / Joseph Garcia (D) . . . . .	169	31.65
Dan Maes / Tambor Williams (R) . . . . .	125	23.41
Jaimes Brown / Ken Wyble (L) . . . . .	5	.94
Tom Tancredo / Pat Miller (AC) . . . . .	229	42.88
Jason R. Clark / Victoria A. Adams (U) . . . . .	4	.75
Paul Noel Fiorino /Heather A. McKibben (U) . . . . .	2	.37
WRITE-IN. . . . .	0	

## SECRETARY OF STATE

	VOTES	PERCENT
(Vote for One) 1		
Scott Gessler (R) . . . . .	290	54.00
Bernie Buescher (D) . . . . .	198	36.87
Amanda Campbell (AC) . . . . .	49	9.12

## STATE TREASURER

	VOTES	PERCENT
(Vote for One) 1		
Walker Stapleton (R) . . . . .	344	67.32
Cary Kennedy (D) . . . . .	167	32.68

## ATTORNEY GENERAL

	VOTES	PERCENT
(Vote for One) 1		
Stan Garnett (D) . . . . .	146	27.81
John Suthers (R) . . . . .	379	72.19

REGENT OF THE UNIVERSITY OF  
COLORADO - AT LARGE

	VOTES	PERCENT
(Vote for One) 1		
Melissa Hart (D) . . . . .	148	28.57
Steve Bosley (R) . . . . .	331	63.90
Jesse B. Wallace (L) . . . . .	39	7.53

## STATE SENATE - DISTRICT 7

	VOTES	PERCENT
(Vote for One) 1		
Steve King (R) . . . . .	371	69.48
Claudette J. Konola (D) . . . . .	133	24.91
Gilbert R. Fuller (L) . . . . .	30	5.62

## STATE REPRESENTATIVE - DISTRICT 55

	VOTES	PERCENT
(Vote for One) 1		
Laura K. Bradford (R) . . . . .	431	100.00

## COUNTY COMMISSIONER

	VOTES	PERCENT
(Vote for One) 1		
Steven Acquafresca (R) . . . . .	370	75.05
Stephen Saint (L) . . . . .	123	24.95

## COUNTY CLERK AND RECORDER

	VOTES	PERCENT
(Vote for One) 1		
Sheila Reiner (R) . . . . .	417	100.00

## COUNTY TREASURER

	VOTES	PERCENT
(Vote for One) 1		
Janice Rich (R) . . . . .	420	100.00

## COUNTY ASSESSOR

	VOTES	PERCENT
(Vote for One) 1		
Barbara A. Brewer (R) . . . . .	420	100.00

## COUNTY SHERIFF

	VOTES	PERCENT
(Vote for One) 1		
Stan Hilkey (R) . . . . .	432	100.00

## COUNTY SURVEYOR

	VOTES	PERCENT
(Vote for One) 1		
Patrick R. Green (D) . . . . .	329	100.00

## COUNTY CORONER

	VOTES	PERCENT
(Vote for One) 1		
Dean Havlik (D) . . . . .	333	100.00

## PRECINCT REPORT

2010 GENERAL ELECTION  
MESA COUNTY, COLORADO  
NOVEMBER 2, 2010

## OFFICIAL RESULTS

RUN DATE:11/16/10 12:31 PM

0077 3075539077

	VOTES	PERCENT
Supreme Court Justice - Bender (Vote for One) 1		
YES . . . . .	252	53.28
NO. . . . .	221	46.72
Supreme Court Justice - Martinez (Vote for One) 1		
YES . . . . .	240	50.74
NO. . . . .	233	49.26
Supreme Court Justice - Rice (Vote for One) 1		
YES . . . . .	247	53.46
NO. . . . .	215	46.54
Appeals Judge - Dailey (Vote for One) 1		
YES . . . . .	271	58.79
NO. . . . .	190	41.21
Appeals Judge - Gabriel (Vote for One) 1		
YES . . . . .	263	57.55
NO. . . . .	194	42.45
Appeals Judge - Lichtenstein (Vote for One) 1		
YES . . . . .	263	57.68
NO. . . . .	193	42.32
Appeals Judge - Richman (Vote for One) 1		
YES . . . . .	252	55.26
NO. . . . .	204	44.74
21st District Judge - Gurley (Vote for One) 1		
YES . . . . .	279	60.78
NO. . . . .	180	39.22
21st District Judge - Robison (Vote for One) 1		
YES . . . . .	267	57.54
NO. . . . .	197	42.46

	VOTES	PERCENT
Mesa County Judge - Raaum (Vote for One) 1		
YES . . . . .	283	60.47
NO. . . . .	185	39.53
Amendment P (CONSTITUTIONAL) (Vote for One) 1		
YES . . . . .	105	20.83
NO. . . . .	399	79.17
Amendment Q (CONSTITUTIONAL) (Vote for One) 1		
YES . . . . .	215	42.16
NO. . . . .	295	57.84
Amendment R (CONSTITUTIONAL) (Vote for One) 1		
YES . . . . .	165	32.67
NO. . . . .	340	67.33
Amendment 60 (CONSTITUTIONAL) (Vote for One) 1		
YES . . . . .	210	39.70
NO. . . . .	319	60.30
Amendment 61 (CONSTITUTIONAL) (Vote for One) 1		
YES . . . . .	234	43.41
NO. . . . .	305	56.59
Amendment 62 (CONSTITUTIONAL) (Vote for One) 1		
YES . . . . .	236	44.28
NO. . . . .	297	55.72
Amendment 63 (CONSTITUTIONAL) (Vote for One) 1		
YES . . . . .	324	61.60
NO. . . . .	202	38.40
Proposition 101 (STATUTORY) (Vote for One) 1		
YES . . . . .	274	50.93
NO. . . . .	264	49.07

PRECINCT REPORT

2010 GENERAL ELECTION  
MESA COUNTY, COLORADO  
NOVEMBER 2, 2010

OFFICIAL RESULTS

RUN DATE:11/16/10 12:31 PM

0077 3075539077

VOTES PERCENT

Proposition 102 (STATUTORY)

(Vote for One) 1

YES . . . . .	236	44.61
NO. . . . .	293	55.39

Referred Measure 1A

(Vote for One) 1

YES . . . . .	236	44.11
NO. . . . .	299	55.89



## PRECINCT REPORT

2010 GENERAL ELECTION  
MESA COUNTY, COLORADO  
NOVEMBER 2, 2010

## OFFICIAL RESULTS

RUN DATE:11/16/10 12:31 PM

0078 3075539078

	VOTES	PERCENT
REGISTERED VOTERS - TOTAL . . . . .	742	
BALLOTS CAST - TOTAL . . . . .	641	
VOTER TURNOUT - TOTAL . . . . .		86.39

## UNITED STATES SENATOR

	VOTES	PERCENT
(Vote for One) 1		
Ken Buck (R) . . . . .	410	65.50
Michael F. Bennet (D) . . . . .	187	29.87
Bob Kinsey (G) . . . . .	14	2.24
Maclyn "Mac" Stringer (L) . . . . .	5	.80
Charley Miller (U) . . . . .	4	.64
J. Moromisato (U) . . . . .	1	.16
Jason Napolitano (IR) . . . . .	4	.64
WRITE-IN. . . . .	1	.16

## REPRESENTATIVE TO THE 112TH

## UNITED STATES CONGRESS - DIST 3

	VOTES	PERCENT
(Vote for One) 1		
John Salazar (D) . . . . .	194	30.89
Scott R. Tipton (R) . . . . .	404	64.33
Gregory Gilman (L) . . . . .	19	3.03
Jake Segrest (U) . . . . .	11	1.75
WRITE-IN. . . . .	0	

## GOVERNOR / LIEUTENANT GOVERNOR

	VOTES	PERCENT
(Vote for One) 1		
John Hickenlooper / Joseph Garcia (D) . . . . .	200	31.85
Dan Maes / Tambor Williams (R) . . . . .	106	16.88
Jaimes Brown / Ken Wyble (L) . . . . .	9	1.43
Tom Tancredo / Pat Miller (AC) . . . . .	308	49.04
Jason R. Clark / Victoria A. Adams (U) . . . . .	4	.64
Paul Noel Fiorino /Heather A. McKibben (U) . . . . .	1	.16
WRITE-IN. . . . .	0	

## SECRETARY OF STATE

	VOTES	PERCENT
(Vote for One) 1		
Scott Gessler (R) . . . . .	342	54.63
Bernie Buescher (D) . . . . .	259	41.37
Amanda Campbell (AC) . . . . .	25	3.99

## STATE TREASURER

	VOTES	PERCENT
(Vote for One) 1		
Walker Stapleton (R) . . . . .	423	70.27
Cary Kennedy (D) . . . . .	179	29.73

## ATTORNEY GENERAL

	VOTES	PERCENT
(Vote for One) 1		
Stan Garnett (D) . . . . .	157	25.78
John Suthers (R) . . . . .	452	74.22

VOTES PERCENT

REGENT OF THE UNIVERSITY OF  
COLORADO - AT LARGE

	VOTES	PERCENT
(Vote for One) 1		
Melissa Hart (D) . . . . .	163	27.44
Steve Bosley (R) . . . . .	392	65.99
Jesse B. Wallace (L) . . . . .	39	6.57

## STATE SENATE - DISTRICT 7

	VOTES	PERCENT
(Vote for One) 1		
Steve King (R) . . . . .	431	68.85
Claudette J. Konola (D) . . . . .	172	27.48
Gilbert R. Fuller (L) . . . . .	23	3.67

## STATE REPRESENTATIVE - DISTRICT 55

	VOTES	PERCENT
(Vote for One) 1		
Laura K. Bradford (R) . . . . .	474	100.00

## COUNTY COMMISSIONER

	VOTES	PERCENT
(Vote for One) 1		
Steven Acquafresca (R) . . . . .	468	82.98
Stephen Saint (L) . . . . .	96	17.02

## COUNTY CLERK AND RECORDER

	VOTES	PERCENT
(Vote for One) 1		
Sheila Reiner (R) . . . . .	471	100.00

## COUNTY TREASURER

	VOTES	PERCENT
(Vote for One) 1		
Janice Rich (R) . . . . .	477	100.00

## COUNTY ASSESSOR

	VOTES	PERCENT
(Vote for One) 1		
Barbara A. Brewer (R) . . . . .	453	100.00

## COUNTY SHERIFF

	VOTES	PERCENT
(Vote for One) 1		
Stan Hilkey (R) . . . . .	486	100.00

## COUNTY SURVEYOR

	VOTES	PERCENT
(Vote for One) 1		
Patrick R. Green (D) . . . . .	390	100.00

## COUNTY CORONER

	VOTES	PERCENT
(Vote for One) 1		
Dean Havlik (D) . . . . .	406	100.00

## PRECINCT REPORT

2010 GENERAL ELECTION  
MESA COUNTY, COLORADO  
NOVEMBER 2, 2010

## OFFICIAL RESULTS

RUN DATE:11/16/10 12:31 PM

0078 3075539078

	VOTES	PERCENT
Supreme Court Justice - Bender (Vote for One) 1		
YES . . . . .	278	51.01
NO. . . . .	267	48.99

Supreme Court Justice - Martinez (Vote for One) 1		
YES . . . . .	258	47.60
NO. . . . .	284	52.40

Supreme Court Justice - Rice (Vote for One) 1		
YES . . . . .	280	51.85
NO. . . . .	260	48.15

Appeals Judge - Dailey (Vote for One) 1		
YES . . . . .	309	59.20
NO. . . . .	213	40.80

Appeals Judge - Gabriel (Vote for One) 1		
YES . . . . .	300	58.48
NO. . . . .	213	41.52

Appeals Judge - Lichtenstein (Vote for One) 1		
YES . . . . .	296	56.70
NO. . . . .	226	43.30

Appeals Judge - Richman (Vote for One) 1		
YES . . . . .	285	55.45
NO. . . . .	229	44.55

21st District Judge - Gurley (Vote for One) 1		
YES . . . . .	324	61.02
NO. . . . .	207	38.98

21st District Judge - Robison (Vote for One) 1		
YES . . . . .	313	59.28
NO. . . . .	215	40.72

	VOTES	PERCENT
Mesa County Judge - Raam (Vote for One) 1		
YES . . . . .	349	66.22
NO. . . . .	178	33.78

Amendment P (CONSTITUTIONAL) (Vote for One) 1		
YES . . . . .	152	25.81
NO. . . . .	437	74.19

Amendment Q (CONSTITUTIONAL) (Vote for One) 1		
YES . . . . .	259	43.68
NO. . . . .	334	56.32

Amendment R (CONSTITUTIONAL) (Vote for One) 1		
YES . . . . .	200	35.21
NO. . . . .	368	64.79

Amendment 60 (CONSTITUTIONAL) (Vote for One) 1		
YES . . . . .	229	37.00
NO. . . . .	390	63.00

Amendment 61 (CONSTITUTIONAL) (Vote for One) 1		
YES . . . . .	242	38.17
NO. . . . .	392	61.83

Amendment 62 (CONSTITUTIONAL) (Vote for One) 1		
YES . . . . .	248	40.06
NO. . . . .	371	59.94

Amendment 63 (CONSTITUTIONAL) (Vote for One) 1		
YES . . . . .	356	57.61
NO. . . . .	262	42.39

Proposition 101 (STATUTORY) (Vote for One) 1		
YES . . . . .	267	42.52
NO. . . . .	361	57.48

## PRECINCT REPORT

2010 GENERAL ELECTION  
MESA COUNTY, COLORADO  
NOVEMBER 2, 2010

## OFFICIAL RESULTS

RUN DATE:11/16/10 12:31 PM

0078 3075539078

VOTES PERCENT

## Proposition 102 (STATUTORY)

(Vote for One) 1

YES . . . . .	245	40.56
NO. . . . .	359	59.44

## Referred Measure 1A

(Vote for One) 1

YES . . . . .	359	57.44
NO. . . . .	266	42.56

## Referred Measure 2D

(Vote for One) 1

YES . . . . .	21	46.67
NO. . . . .	24	53.33

## Referred Measure 2D Continued

(Vote for One) 1

Paul "Joseph" Browne. . . . .	5	14.71
Roger Granat . . . . .	8	23.53
Patty Hanna. . . . .	6	17.65
Johnny Nichols. . . . .	15	44.12

## REFERRED MEASURE 5A

(Vote for One) 1

YES . . . . .	289	70.66
NO. . . . .	120	29.34

## PRECINCT REPORT

2010 GENERAL ELECTION  
MESA COUNTY, COLORADO  
NOVEMBER 2, 2010

## OFFICIAL RESULTS

RUN DATE:11/16/10 12:31 PM

0079 3075539079

	VOTES	PERCENT
REGISTERED VOTERS - TOTAL . . . . .	801	
BALLOTS CAST - TOTAL . . . . .	634	
VOTER TURNOUT - TOTAL . . . . .		79.15

## UNITED STATES SENATOR

(Vote for One) 1

Ken Buck (R) . . . . .	317	51.97
Michael F. Bennet (D) . . . . .	237	38.85
Bob Kinsey (G) . . . . .	29	4.75
Maclyn "Mac" Stringer (L) . . . . .	8	1.31
Charley Miller (U) . . . . .	8	1.31
J. Moromisato (U) . . . . .	3	.49
Jason Napolitano (IR) . . . . .	8	1.31
WRITE-IN. . . . .	0	

## REPRESENTATIVE TO THE 112TH

UNITED STATES CONGRESS - DIST 3

(Vote for One) 1

John Salazar (D) . . . . .	252	41.11
Scott R. Tipton (R) . . . . .	309	50.41
Gregory Gilman (L) . . . . .	28	4.57
Jake Segrest (U) . . . . .	24	3.92
WRITE-IN. . . . .	0	

## GOVERNOR / LIEUTENANT GOVERNOR

(Vote for One) 1

John Hickenlooper / Joseph Garcia (D) . . . . .	249	40.36
Dan Maes / Tambor Williams (R) . . . . .	101	16.37
Jaimes Brown / Ken Wyble (L) . . . . .	4	.65
Tom Tancredo / Pat Miller (AC) . . . . .	247	40.03
Jason R. Clark / Victoria A. Adams (U) . . . . .	13	2.11
Paul Noel Fiorino /Heather A. McKibben (U) . . . . .	2	.32
WRITE-IN. . . . .	1	.16

## SECRETARY OF STATE

(Vote for One) 1

Scott Gessler (R) . . . . .	253	41.00
Bernie Buescher (D) . . . . .	310	50.24
Amanda Campbell (AC) . . . . .	54	8.75

## STATE TREASURER

(Vote for One) 1

Walker Stapleton (R) . . . . .	339	60.11
Cary Kennedy (D) . . . . .	225	39.89

## ATTORNEY GENERAL

(Vote for One) 1

Stan Garnett (D) . . . . .	218	37.52
John Suthers (R) . . . . .	363	62.48

REGENT OF THE UNIVERSITY OF  
COLORADO - AT LARGE

(Vote for One) 1

Melissa Hart (D) . . . . .	216	37.57
Steve Bosley (R) . . . . .	310	53.91
Jesse B. Wallace (L) . . . . .	49	8.52

## STATE SENATE - DISTRICT 7

(Vote for One) 1

Steve King (R) . . . . .	352	58.57
Claudette J. Konola (D) . . . . .	221	36.77
Gilbert R. Fuller (L) . . . . .	28	4.66

## STATE REPRESENTATIVE - DISTRICT 55

(Vote for One) 1

Laura K. Bradford (R) . . . . .	435	100.00
---------------------------------	-----	--------

## COUNTY COMMISSIONER

(Vote for One) 1

Steven Acquafresca (R) . . . . .	398	75.38
Stephen Saint (L) . . . . .	130	24.62

## COUNTY CLERK AND RECORDER

(Vote for One) 1

Sheila Reiner (R) . . . . .	444	100.00
-----------------------------	-----	--------

## COUNTY TREASURER

(Vote for One) 1

Janice Rich (R) . . . . .	454	100.00
---------------------------	-----	--------

## COUNTY ASSESSOR

(Vote for One) 1

Barbara A. Brewer (R) . . . . .	443	100.00
---------------------------------	-----	--------

## COUNTY SHERIFF

(Vote for One) 1

Stan Hilkey (R) . . . . .	468	100.00
---------------------------	-----	--------

## COUNTY SURVEYOR

(Vote for One) 1

Patrick R. Green (D) . . . . .	412	100.00
--------------------------------	-----	--------

## COUNTY CORONER

(Vote for One) 1

Dean Havlik (D) . . . . .	427	100.00
---------------------------	-----	--------

## PRECINCT REPORT

2010 GENERAL ELECTION  
MESA COUNTY, COLORADO  
NOVEMBER 2, 2010

## OFFICIAL RESULTS

RUN DATE:11/16/10 12:31 PM

0079 3075539079

	VOTES	PERCENT
Supreme Court Justice - Bender (Vote for One) 1		
YES . . . . .	315	60.34
NO. . . . .	207	39.66

Supreme Court Justice - Martinez (Vote for One) 1		
YES . . . . .	309	60.12
NO. . . . .	205	39.88

Supreme Court Justice - Rice (Vote for One) 1		
YES . . . . .	317	61.32
NO. . . . .	200	38.68

Appeals Judge - Dailey (Vote for One) 1		
YES . . . . .	343	68.46
NO. . . . .	158	31.54

Appeals Judge - Gabriel (Vote for One) 1		
YES . . . . .	340	68.00
NO. . . . .	160	32.00

Appeals Judge - Lichtenstein (Vote for One) 1		
YES . . . . .	337	67.00
NO. . . . .	166	33.00

Appeals Judge - Richman (Vote for One) 1		
YES . . . . .	327	65.53
NO. . . . .	172	34.47

21st District Judge - Gurley (Vote for One) 1		
YES . . . . .	355	70.30
NO. . . . .	150	29.70

21st District Judge - Robison (Vote for One) 1		
YES . . . . .	338	66.14
NO. . . . .	173	33.86

	VOTES	PERCENT
Mesa County Judge - Raaum (Vote for One) 1		
YES . . . . .	354	69.28
NO. . . . .	157	30.72

Amendment P (CONSTITUTIONAL) (Vote for One) 1		
YES . . . . .	161	28.10
NO. . . . .	412	71.90

Amendment Q (CONSTITUTIONAL) (Vote for One) 1		
YES . . . . .	269	47.03
NO. . . . .	303	52.97

Amendment R (CONSTITUTIONAL) (Vote for One) 1		
YES . . . . .	181	32.44
NO. . . . .	377	67.56

Amendment 60 (CONSTITUTIONAL) (Vote for One) 1		
YES . . . . .	170	28.19
NO. . . . .	433	71.81

Amendment 61 (CONSTITUTIONAL) (Vote for One) 1		
YES . . . . .	207	33.39
NO. . . . .	413	66.61

Amendment 62 (CONSTITUTIONAL) (Vote for One) 1		
YES . . . . .	183	29.90
NO. . . . .	429	70.10

Amendment 63 (CONSTITUTIONAL) (Vote for One) 1		
YES . . . . .	329	54.29
NO. . . . .	277	45.71

Proposition 101 (STATUTORY) (Vote for One) 1		
YES . . . . .	230	37.77
NO. . . . .	379	62.23

## PRECINCT REPORT

2010 GENERAL ELECTION  
MESA COUNTY, COLORADO  
NOVEMBER 2, 2010

## OFFICIAL RESULTS

RUN DATE:11/16/10 12:31 PM

0079 3075539079

VOTES PERCENT

## Proposition 102 (STATUTORY)

(Vote for One) 1

YES . . . . .	243	40.91
NO. . . . .	351	59.09

## Referred Measure 1A

(Vote for One) 1

YES . . . . .	280	45.98
NO. . . . .	329	54.02

## Referred Measure 2D

(Vote for One) 1

YES . . . . .	280	51.66
NO. . . . .	262	48.34

## Referred Measure 2D Continued

(Vote for One) 1

Paul "Joseph" Browne. . . . .	65	17.15
Roger Granat . . . . .	120	31.66
Patty Hanna. . . . .	94	24.80
Johnny Nichols. . . . .	100	26.39

## REFERRED MEASURE 5A

(Vote for One) 1

YES . . . . .	44	78.57
NO. . . . .	12	21.43

## PRECINCT REPORT

2010 GENERAL ELECTION  
MESA COUNTY, COLORADO  
NOVEMBER 2, 2010

## OFFICIAL RESULTS

RUN DATE:11/16/10 12:31 PM

0080 3075539080

	VOTES	PERCENT
REGISTERED VOTERS - TOTAL . . . . .	410	
BALLOTS CAST - TOTAL . . . . .	338	
VOTER TURNOUT - TOTAL . . . . .		82.44

## UNITED STATES SENATOR

	VOTES	PERCENT
(Vote for One) 1		
Ken Buck (R) . . . . .	227	69.21
Michael F. Bennet (D) . . . . .	61	18.60
Bob Kinsey (G) . . . . .	16	4.88
Maclyn "Mac" Stringer (L) . . . . .	4	1.22
Charley Miller (U) . . . . .	10	3.05
J. Moromisato (U) . . . . .	3	.91
Jason Napolitano (IR) . . . . .	7	2.13
WRITE-IN . . . . .	0	

REPRESENTATIVE TO THE 112TH  
UNITED STATES CONGRESS - DIST 3

	VOTES	PERCENT
(Vote for One) 1		
John Salazar (D) . . . . .	64	19.51
Scott R. Tipton (R) . . . . .	232	70.73
Gregory Gilman (L) . . . . .	12	3.66
Jake Segrest (U) . . . . .	20	6.10
WRITE-IN . . . . .	0	

## GOVERNOR / LIEUTENANT GOVERNOR

	VOTES	PERCENT
(Vote for One) 1		
John Hickenlooper / Joseph Garcia (D) . . . . .	74	22.42
Dan Maes / Tambor Williams (R) . . . . .	98	29.70
Jaimes Brown / Ken Wyble (L) . . . . .	4	1.21
Tom Tancredo / Pat Miller (AC) . . . . .	149	45.15
Jason R. Clark / Victoria A. Adams (U) . . . . .	4	1.21
Paul Noel Fiorino /Heather A. McKibben (U) . . . . .	1	.30
WRITE-IN . . . . .	0	

## SECRETARY OF STATE

	VOTES	PERCENT
(Vote for One) 1		
Scott Gessler (R) . . . . .	201	62.62
Bernie Buescher (D) . . . . .	92	28.66
Amanda Campbell (AC) . . . . .	28	8.72

## STATE TREASURER

	VOTES	PERCENT
(Vote for One) 1		
Walker Stapleton (R) . . . . .	241	79.54
Cary Kennedy (D) . . . . .	62	20.46

## ATTORNEY GENERAL

	VOTES	PERCENT
(Vote for One) 1		
Stan Garnett (D) . . . . .	62	19.38
John Suthers (R) . . . . .	258	80.63

REGENT OF THE UNIVERSITY OF  
COLORADO - AT LARGE

	VOTES	PERCENT
(Vote for One) 1		
Melissa Hart (D) . . . . .	68	21.59
Steve Bosley (R) . . . . .	227	72.06
Jesse B. Wallace (L) . . . . .	20	6.35

## STATE SENATE - DISTRICT 7

	VOTES	PERCENT
(Vote for One) 1		
Steve King (R) . . . . .	246	75.46
Claudette J. Konola (D) . . . . .	63	19.33
Gilbert R. Fuller (L) . . . . .	17	5.21

## STATE REPRESENTATIVE - DISTRICT 55

	VOTES	PERCENT
(Vote for One) 1		
Laura K. Bradford (R) . . . . .	266	100.00

## COUNTY COMMISSIONER

	VOTES	PERCENT
(Vote for One) 1		
Steven Acquafresca (R) . . . . .	250	80.65
Stephen Saint (L) . . . . .	60	19.35

## COUNTY CLERK AND RECORDER

	VOTES	PERCENT
(Vote for One) 1		
Sheila Reiner (R) . . . . .	263	100.00

## COUNTY TREASURER

	VOTES	PERCENT
(Vote for One) 1		
Janice Rich (R) . . . . .	270	100.00

## COUNTY ASSESSOR

	VOTES	PERCENT
(Vote for One) 1		
Barbara A. Brewer (R) . . . . .	264	100.00

## COUNTY SHERIFF

	VOTES	PERCENT
(Vote for One) 1		
Stan Hilkey (R) . . . . .	270	100.00

## COUNTY SURVEYOR

	VOTES	PERCENT
(Vote for One) 1		
Patrick R. Green (D) . . . . .	198	100.00

## COUNTY CORONER

	VOTES	PERCENT
(Vote for One) 1		
Dean Havlik (D) . . . . .	197	100.00

## PRECINCT REPORT

2010 GENERAL ELECTION  
MESA COUNTY, COLORADO  
NOVEMBER 2, 2010

## OFFICIAL RESULTS

RUN DATE:11/16/10 12:31 PM

0080 3075539080

	VOTES	PERCENT		VOTES	PERCENT
Supreme Court Justice - Bender (Vote for One) 1			Mesa County Judge - Raaum (Vote for One) 1		
YES . . . . .	168	55.81	YES . . . . .	182	61.07
NO. . . . .	133	44.19	NO. . . . .	116	38.93
Supreme Court Justice - Martinez (Vote for One) 1			Amendment P (CONSTITUTIONAL) (Vote for One) 1		
YES . . . . .	148	49.83	YES . . . . .	92	29.11
NO. . . . .	149	50.17	NO. . . . .	224	70.89
Supreme Court Justice - Rice (Vote for One) 1			Amendment Q (CONSTITUTIONAL) (Vote for One) 1		
YES . . . . .	163	54.52	YES . . . . .	142	44.10
NO. . . . .	136	45.48	NO. . . . .	180	55.90
Appeals Judge - Dailey (Vote for One) 1			Amendment R (CONSTITUTIONAL) (Vote for One) 1		
YES . . . . .	183	62.03	YES . . . . .	105	33.87
NO. . . . .	112	37.97	NO. . . . .	205	66.13
Appeals Judge - Gabriel (Vote for One) 1			Amendment 60 (CONSTITUTIONAL) (Vote for One) 1		
YES . . . . .	174	59.39	YES . . . . .	107	32.62
NO. . . . .	119	40.61	NO. . . . .	221	67.38
Appeals Judge - Lichtenstein (Vote for One) 1			Amendment 61 (CONSTITUTIONAL) (Vote for One) 1		
YES . . . . .	174	58.78	YES . . . . .	134	40.36
NO. . . . .	122	41.22	NO. . . . .	198	59.64
Appeals Judge - Richman (Vote for One) 1			Amendment 62 (CONSTITUTIONAL) (Vote for One) 1		
YES . . . . .	169	57.88	YES . . . . .	110	34.16
NO. . . . .	123	42.12	NO. . . . .	212	65.84
21st District Judge - Gurley (Vote for One) 1			Amendment 63 (CONSTITUTIONAL) (Vote for One) 1		
YES . . . . .	177	60.00	YES . . . . .	203	62.46
NO. . . . .	118	40.00	NO. . . . .	122	37.54
21st District Judge - Robison (Vote for One) 1			Proposition 101 (STATUTORY) (Vote for One) 1		
YES . . . . .	178	61.17	YES . . . . .	136	40.96
NO. . . . .	113	38.83	NO. . . . .	196	59.04



## PRECINCT REPORT

2010 GENERAL ELECTION  
MESA COUNTY, COLORADO  
NOVEMBER 2, 2010

## OFFICIAL RESULTS

RUN DATE:11/16/10 12:31 PM

0080 3075539080

VOTES PERCENT

## Proposition 102 (STATUTORY)

(Vote for One) 1

YES . . . . .	156	48.90
NO. . . . .	163	51.10

## Referred Measure 1A

(Vote for One) 1

YES . . . . .	169	51.06
NO. . . . .	162	48.94

## Referred Measure 2A

(Vote for One) 1

YES . . . . .	72	45.86
NO. . . . .	85	54.14

## REFERRED MEASURE 2B

(Vote for One) 1

YES . . . . .	90	58.44
NO. . . . .	64	41.56

## REFERRED MEASURE 2C

(Vote for One) 1

YES . . . . .	54	35.06
NO. . . . .	100	64.94

## REFERRED MEASURE 3A

(Vote for One) 1

YES . . . . .	165	51.08
NO. . . . .	158	48.92

## PRECINCT REPORT

2010 GENERAL ELECTION  
MESA COUNTY, COLORADO  
NOVEMBER 2, 2010

## OFFICIAL RESULTS

RUN DATE:11/16/10 12:31 PM

0081 3075539081

	VOTES	PERCENT
REGISTERED VOTERS - TOTAL . . . . .	705	
BALLOTS CAST - TOTAL . . . . .	582	
VOTER TURNOUT - TOTAL . . . . .		82.55

## UNITED STATES SENATOR

(Vote for One) 1

Ken Buck (R) . . . . .	389	68.73
Michael F. Bennet (D) . . . . .	134	23.67
Bob Kinsey (G) . . . . .	20	3.53
Maclyn "Mac" Stringer (L) . . . . .	10	1.77
Charley Miller (U) . . . . .	3	.53
J. Moromisato (U) . . . . .	3	.53
Jason Napolitano (IR) . . . . .	6	1.06
WRITE-IN. . . . .	1	.18

## REPRESENTATIVE TO THE 112TH

## UNITED STATES CONGRESS - DIST 3

(Vote for One) 1

John Salazar (D) . . . . .	148	26.15
Scott R. Tipton (R) . . . . .	376	66.43
Gregory Gilman (L) . . . . .	14	2.47
Jake Segrest (U) . . . . .	27	4.77
WRITE-IN. . . . .	1	.18

## GOVERNOR / LIEUTENANT GOVERNOR

(Vote for One) 1

John Hickenlooper / Joseph Garcia (D) . . . . .	152	26.90
Dan Maes / Tambor Williams (R) . . . . .	114	20.18
Jaimes Brown / Ken Wyble (L) . . . . .	5	.88
Tom Tancredo / Pat Miller (AC) . . . . .	284	50.27
Jason R. Clark / Victoria A. Adams (U) . . . . .	7	1.24
Paul Noel Fiorino /Heather A. McKibben (U) . . . . .	3	.53
WRITE-IN. . . . .	0	

## SECRETARY OF STATE

(Vote for One) 1

Scott Gessler (R) . . . . .	338	59.09
Bernie Buescher (D) . . . . .	204	35.66
Amanda Campbell (AC) . . . . .	30	5.24

## STATE TREASURER

(Vote for One) 1

Walker Stapleton (R) . . . . .	414	75.69
Cary Kennedy (D) . . . . .	133	24.31

## ATTORNEY GENERAL

(Vote for One) 1

Stan Garnett (D) . . . . .	121	21.68
John Suthers (R) . . . . .	437	78.32

REGENT OF THE UNIVERSITY OF  
COLORADO - AT LARGE

(Vote for One) 1

Melissa Hart (D) . . . . .	119	22.00
Steve Bosley (R) . . . . .	385	71.16
Jesse B. Wallace (L) . . . . .	37	6.84

## STATE SENATE - DISTRICT 7

(Vote for One) 1

Steve King (R) . . . . .	422	74.82
Claudette J. Konola (D) . . . . .	118	20.92
Gilbert R. Fuller (L) . . . . .	24	4.26

## STATE REPRESENTATIVE - DISTRICT 55

(Vote for One) 1

Laura K. Bradford (R) . . . . .	461	100.00
---------------------------------	-----	--------

## COUNTY COMMISSIONER

(Vote for One) 1

Steven Acquafresca (R) . . . . .	438	81.87
Stephen Saint (L) . . . . .	97	18.13

## COUNTY CLERK AND RECORDER

(Vote for One) 1

Sheila Reiner (R) . . . . .	472	100.00
-----------------------------	-----	--------

## COUNTY TREASURER

(Vote for One) 1

Janice Rich (R) . . . . .	482	100.00
---------------------------	-----	--------

## COUNTY ASSESSOR

(Vote for One) 1

Barbara A. Brewer (R) . . . . .	463	100.00
---------------------------------	-----	--------

## COUNTY SHERIFF

(Vote for One) 1

Stan Hilkey (R) . . . . .	480	100.00
---------------------------	-----	--------

## COUNTY SURVEYOR

(Vote for One) 1

Patrick R. Green (D) . . . . .	330	100.00
--------------------------------	-----	--------

## COUNTY CORONER

(Vote for One) 1

Dean Havlik (D) . . . . .	336	100.00
---------------------------	-----	--------

## PRECINCT REPORT

2010 GENERAL ELECTION  
MESA COUNTY, COLORADO  
NOVEMBER 2, 2010

## OFFICIAL RESULTS

RUN DATE:11/16/10 12:31 PM

0081 3075539081

	VOTES	PERCENT		VOTES	PERCENT
Supreme Court Justice - Bender (Vote for One) 1			Mesa County Judge - Raab		
YES . . . . .	273	55.49	(Vote for One) 1	299	61.78
NO. . . . .	219	44.51	YES . . . . .	185	38.22
			NO. . . . .		
Supreme Court Justice - Martinez (Vote for One) 1			Amendment P (CONSTITUTIONAL) (Vote for One) 1		
YES . . . . .	246	50.51	YES . . . . .	136	24.73
NO. . . . .	241	49.49	NO. . . . .	414	75.27
Supreme Court Justice - Rice (Vote for One) 1			Amendment Q (CONSTITUTIONAL) (Vote for One) 1		
YES . . . . .	256	53.00	YES . . . . .	252	45.82
NO. . . . .	227	47.00	NO. . . . .	298	54.18
Appeals Judge - Dailey (Vote for One) 1			Amendment R (CONSTITUTIONAL) (Vote for One) 1		
YES . . . . .	301	62.45	YES . . . . .	215	40.41
NO. . . . .	181	37.55	NO. . . . .	317	59.59
Appeals Judge - Gabriel (Vote for One) 1			Amendment 60 (CONSTITUTIONAL) (Vote for One) 1		
YES . . . . .	290	60.54	YES . . . . .	201	35.26
NO. . . . .	189	39.46	NO. . . . .	369	64.74
Appeals Judge - Lichtenstein (Vote for One) 1			Amendment 61 (CONSTITUTIONAL) (Vote for One) 1		
YES . . . . .	284	59.54	YES . . . . .	225	39.13
NO. . . . .	193	40.46	NO. . . . .	350	60.87
Appeals Judge - Richman (Vote for One) 1			Amendment 62 (CONSTITUTIONAL) (Vote for One) 1		
YES . . . . .	269	56.28	YES . . . . .	212	37.86
NO. . . . .	209	43.72	NO. . . . .	348	62.14
21st District Judge - Gurley (Vote for One) 1			Amendment 63 (CONSTITUTIONAL) (Vote for One) 1		
YES . . . . .	301	62.58	YES . . . . .	350	62.39
NO. . . . .	180	37.42	NO. . . . .	211	37.61
21st District Judge - Robison (Vote for One) 1			Proposition 101 (STATUTORY) (Vote for One) 1		
YES . . . . .	280	56.91	YES . . . . .	237	41.43
NO. . . . .	212	43.09	NO. . . . .	335	58.57

PRECINCT REPORT

2010 GENERAL ELECTION  
MESA COUNTY, COLORADO  
NOVEMBER 2, 2010

OFFICIAL RESULTS

RUN DATE:11/16/10 12:31 PM

0081 3075539081

VOTES PERCENT

Proposition 102 (STATUTORY)

(Vote for One) 1

YES . . . . .	231	41.47
NO. . . . .	326	58.53

Referred Measure 1A

(Vote for One) 1

YES . . . . .	305	54.17
NO. . . . .	258	45.83

## PRECINCT REPORT

2010 GENERAL ELECTION  
MESA COUNTY, COLORADO  
NOVEMBER 2, 2010

## OFFICIAL RESULTS

RUN DATE:11/16/10 12:31 PM

0082 3075539082

	VOTES	PERCENT
REGISTERED VOTERS - TOTAL . . . . .	793	
BALLOTS CAST - TOTAL . . . . .	625	
VOTER TURNOUT - TOTAL . . . . .		78.81

## UNITED STATES SENATOR

	VOTES	PERCENT
(Vote for One) 1		
Ken Buck (R) . . . . .	446	71.59
Michael F. Bennet (D) . . . . .	139	22.31
Bob Kinsey (G) . . . . .	20	3.21
Maclyn "Mac" Stringer (L) . . . . .	5	.80
Charley Miller (U) . . . . .	5	.80
J. Moromisato (U) . . . . .	4	.64
Jason Napolitano (IR) . . . . .	4	.64
WRITE-IN. . . . .	0	

REPRESENTATIVE TO THE 112TH  
UNITED STATES CONGRESS - DIST 3

	VOTES	PERCENT
(Vote for One) 1		
John Salazar (D) . . . . .	144	23.23
Scott R. Tipton (R) . . . . .	448	72.26
Gregory Gilman (L) . . . . .	8	1.29
Jake Segrest (U) . . . . .	20	3.23
WRITE-IN. . . . .	0	

## GOVERNOR / LIEUTENANT GOVERNOR

	VOTES	PERCENT
(Vote for One) 1		
John Hickenlooper / Joseph Garcia (D) . . . . .	119	20.27
Dan Maes / Tambor Williams (R) . . . . .	161	27.43
Jaimes Brown / Ken Wyble (L) . . . . .	7	1.19
Tom Tancredo / Pat Miller (AC) . . . . .	290	49.40
Jason R. Clark / Victoria A. Adams (U) . . . . .	5	.85
Paul Noel Fiorino /Heather A. McKibben (U) . . . . .	5	.85
WRITE-IN. . . . .	0	

## SECRETARY OF STATE

	VOTES	PERCENT
(Vote for One) 1		
Scott Gessler (R) . . . . .	365	62.50
Bernie Buescher (D) . . . . .	168	28.77
Amanda Campbell (AC) . . . . .	51	8.73

## STATE TREASURER

	VOTES	PERCENT
(Vote for One) 1		
Walker Stapleton (R) . . . . .	450	80.50
Cary Kennedy (D) . . . . .	109	19.50

## ATTORNEY GENERAL

	VOTES	PERCENT
(Vote for One) 1		
Stan Garnett (D) . . . . .	110	18.93
John Suthers (R) . . . . .	471	81.07

VOTES PERCENT

REGENT OF THE UNIVERSITY OF  
COLORADO - AT LARGE

	VOTES	PERCENT
(Vote for One) 1		
Melissa Hart (D) . . . . .	109	19.26
Steve Bosley (R) . . . . .	417	73.67
Jesse B. Wallace (L) . . . . .	40	7.07

## STATE SENATE - DISTRICT 7

	VOTES	PERCENT
(Vote for One) 1		
Steve King (R) . . . . .	481	82.50
Claudette J. Konola (D) . . . . .	85	14.58
Gilbert R. Fuller (L) . . . . .	17	2.92

## STATE REPRESENTATIVE - DISTRICT 55

	VOTES	PERCENT
(Vote for One) 1		
Laura K. Bradford (R) . . . . .	508	100.00

## COUNTY COMMISSIONER

	VOTES	PERCENT
(Vote for One) 1		
Steven Acquafresca (R) . . . . .	460	82.88
Stephen Saint (L) . . . . .	95	17.12

## COUNTY CLERK AND RECORDER

	VOTES	PERCENT
(Vote for One) 1		
Sheila Reiner (R) . . . . .	488	100.00

## COUNTY TREASURER

	VOTES	PERCENT
(Vote for One) 1		
Janice Rich (R) . . . . .	495	100.00

## COUNTY ASSESSOR

	VOTES	PERCENT
(Vote for One) 1		
Barbara A. Brewer (R) . . . . .	488	100.00

## COUNTY SHERIFF

	VOTES	PERCENT
(Vote for One) 1		
Stan Hilkey (R) . . . . .	496	100.00

## COUNTY SURVEYOR

	VOTES	PERCENT
(Vote for One) 1		
Patrick R. Green (D) . . . . .	332	100.00

## COUNTY CORONER

	VOTES	PERCENT
(Vote for One) 1		
Dean Havlik (D) . . . . .	332	100.00

## PRECINCT REPORT

2010 GENERAL ELECTION  
MESA COUNTY, COLORADO  
NOVEMBER 2, 2010

## OFFICIAL RESULTS

RUN DATE:11/16/10 12:31 PM

0082 3075539082

	VOTES	PERCENT
Supreme Court Justice - Bender (Vote for One) 1		
YES . . . . .	294	57.53
NO. . . . .	217	42.47

Supreme Court Justice - Martinez (Vote for One) 1		
YES . . . . .	278	54.94
NO. . . . .	228	45.06

Supreme Court Justice - Rice (Vote for One) 1		
YES . . . . .	277	55.18
NO. . . . .	225	44.82

Appeals Judge - Dailey (Vote for One) 1		
YES . . . . .	307	61.65
NO. . . . .	191	38.35

Appeals Judge - Gabriel (Vote for One) 1		
YES . . . . .	304	61.54
NO. . . . .	190	38.46

Appeals Judge - Lichtenstein (Vote for One) 1		
YES . . . . .	292	59.47
NO. . . . .	199	40.53

Appeals Judge - Richman (Vote for One) 1		
YES . . . . .	282	57.55
NO. . . . .	208	42.45

21st District Judge - Gurley (Vote for One) 1		
YES . . . . .	299	60.65
NO. . . . .	194	39.35

21st District Judge - Robison (Vote for One) 1		
YES . . . . .	299	60.65
NO. . . . .	194	39.35

	VOTES	PERCENT
Mesa County Judge - Raaum (Vote for One) 1		
YES . . . . .	309	61.68
NO. . . . .	192	38.32

Amendment P (CONSTITUTIONAL) (Vote for One) 1		
YES . . . . .	147	26.63
NO. . . . .	405	73.37

Amendment Q (CONSTITUTIONAL) (Vote for One) 1		
YES . . . . .	260	46.68
NO. . . . .	297	53.32

Amendment R (CONSTITUTIONAL) (Vote for One) 1		
YES . . . . .	203	37.18
NO. . . . .	343	62.82

Amendment 60 (CONSTITUTIONAL) (Vote for One) 1		
YES . . . . .	213	36.72
NO. . . . .	367	63.28

Amendment 61 (CONSTITUTIONAL) (Vote for One) 1		
YES . . . . .	240	40.40
NO. . . . .	354	59.60

Amendment 62 (CONSTITUTIONAL) (Vote for One) 1		
YES . . . . .	239	41.14
NO. . . . .	342	58.86

Amendment 63 (CONSTITUTIONAL) (Vote for One) 1		
YES . . . . .	371	63.97
NO. . . . .	209	36.03

Proposition 101 (STATUTORY) (Vote for One) 1		
YES . . . . .	274	46.52
NO. . . . .	315	53.48

PRECINCT REPORT

2010 GENERAL ELECTION  
MESA COUNTY, COLORADO  
NOVEMBER 2, 2010

OFFICIAL RESULTS

RUN DATE:11/16/10 12:31 PM

0082 3075539082

VOTES PERCENT

Proposition 102 (STATUTORY)

(Vote for One) 1

YES . . . . .	271	47.13
NO. . . . .	304	52.87

Referred Measure 1A

(Vote for One) 1

YES . . . . .	315	53.85
NO. . . . .	270	46.15

## PRECINCT REPORT

2010 GENERAL ELECTION  
MESA COUNTY, COLORADO  
NOVEMBER 2, 2010

## OFFICIAL RESULTS

RUN DATE:11/16/10 12:31 PM

0083 3075439083

	VOTES	PERCENT
REGISTERED VOTERS - TOTAL . . . . .	0	
BALLOTS CAST - TOTAL. . . . .	45	

## UNITED STATES SENATOR

(Vote for One) 1		
Ken Buck (R) . . . . .	30	68.18
Michael F. Bennet (D) . . . . .	12	27.27
Bob Kinsey (G). . . . .	0	
Maclyn "Mac" Stringer (L) . . . . .	0	
Charley Miller (U) . . . . .	1	2.27
J. Moromisato (U). . . . .	0	
Jason Napolitano (IR) . . . . .	1	2.27
WRITE-IN. . . . .	0	

## REPRESENTATIVE TO THE 112TH

## UNITED STATES CONGRESS - DIST 3

(Vote for One) 1		
John Salazar (D) . . . . .	11	25.00
Scott R. Tipton (R) . . . . .	32	72.73
Gregory Gilman (L) . . . . .	1	2.27
Jake Segrest (U) . . . . .	0	
WRITE-IN. . . . .	0	

## GOVERNOR / LIEUTENANT GOVERNOR

(Vote for One) 1		
John Hickenlooper / Joseph Garcia (D) . .	14	33.33
Dan Maes / Tambor Williams (R) . . . .	13	30.95
Jaimes Brown / Ken Wyble (L) . . . . .	1	2.38
Tom Tancredo / Pat Miller (AC) . . . . .	13	30.95
Jason R. Clark / Victoria A. Adams (U)	1	2.38
Paul Noel Fiorino /Heather A. McKibben (U)	0	
WRITE-IN. . . . .	0	

## SECRETARY OF STATE

(Vote for One) 1		
Scott Gessler (R). . . . .	25	58.14
Bernie Buescher (D) . . . . .	17	39.53
Amanda Campbell (AC). . . . .	1	2.33

## STATE TREASURER

(Vote for One) 1		
Walker Stapleton (R). . . . .	29	74.36
Cary Kennedy (D) . . . . .	10	25.64

## ATTORNEY GENERAL

(Vote for One) 1		
Stan Garnett (D) . . . . .	10	25.64
John Suthers (R) . . . . .	29	74.36

REGENT OF THE UNIVERSITY OF  
COLORADO - AT LARGE

(Vote for One) 1		
Melissa Hart (D) . . . . .	10	25.00
Steve Bosley (R) . . . . .	26	65.00
Jesse B. Wallace (L). . . . .	4	10.00

## STATE SENATE - DISTRICT 7

(Vote for One) 1		
Steve King (R). . . . .	29	69.05
Claudette J. Konola (D). . . . .	9	21.43
Gilbert R. Fuller (L) . . . . .	4	9.52

## STATE REPRESENTATIVE - DISTRICT 54

(Vote for One) 1		
Ray Scott (R) . . . . .	33	100.00

## COUNTY COMMISSIONER

(Vote for One) 1		
Steven Acquafresca (R) . . . . .	33	89.19
Stephen Saint (L). . . . .	4	10.81

## COUNTY CLERK AND RECORDER

(Vote for One) 1		
Sheila Reiner (R). . . . .	31	100.00

## COUNTY TREASURER

(Vote for One) 1		
Janice Rich (R) . . . . .	31	100.00

## COUNTY ASSESSOR

(Vote for One) 1		
Barbara A. Brewer (R) . . . . .	31	100.00

## COUNTY SHERIFF

(Vote for One) 1		
Stan Hilkey (R) . . . . .	33	100.00

## COUNTY SURVEYOR

(Vote for One) 1		
Patrick R. Green (D). . . . .	26	100.00

## COUNTY CORONER

(Vote for One) 1		
Dean Havlik (D) . . . . .	28	100.00



## PRECINCT REPORT

2010 GENERAL ELECTION  
MESA COUNTY, COLORADO  
NOVEMBER 2, 2010

## OFFICIAL RESULTS

RUN DATE:11/16/10 12:31 PM

0083 3075439083

	VOTES	PERCENT		VOTES	PERCENT
Supreme Court Justice - Bender (Vote for One) 1			Mesa County Judge - Raaum (Vote for One) 1		
YES . . . . .	13	41.94	YES . . . . .	13	46.43
NO. . . . .	18	58.06	NO. . . . .	15	53.57
Supreme Court Justice - Martinez (Vote for One) 1			Amendment P (CONSTITUTIONAL) (Vote for One) 1		
YES . . . . .	14	45.16	YES . . . . .	11	30.56
NO. . . . .	17	54.84	NO. . . . .	25	69.44
Supreme Court Justice - Rice (Vote for One) 1			Amendment Q (CONSTITUTIONAL) (Vote for One) 1		
YES . . . . .	13	44.83	YES . . . . .	19	51.35
NO. . . . .	16	55.17	NO. . . . .	18	48.65
Appeals Judge - Dailey (Vote for One) 1			Amendment R (CONSTITUTIONAL) (Vote for One) 1		
YES . . . . .	18	58.06	YES . . . . .	6	17.65
NO. . . . .	13	41.94	NO. . . . .	28	82.35
Appeals Judge - Gabriel (Vote for One) 1			Amendment 60 (CONSTITUTIONAL) (Vote for One) 1		
YES . . . . .	15	51.72	YES . . . . .	10	25.64
NO. . . . .	14	48.28	NO. . . . .	29	74.36
Appeals Judge - Lichtenstein (Vote for One) 1			Amendment 61 (CONSTITUTIONAL) (Vote for One) 1		
YES . . . . .	17	56.67	YES . . . . .	11	26.19
NO. . . . .	13	43.33	NO. . . . .	31	73.81
Appeals Judge - Richman (Vote for One) 1			Amendment 62 (CONSTITUTIONAL) (Vote for One) 1		
YES . . . . .	15	50.00	YES . . . . .	12	28.57
NO. . . . .	15	50.00	NO. . . . .	30	71.43
21st District Judge - Gurley (Vote for One) 1			Amendment 63 (CONSTITUTIONAL) (Vote for One) 1		
YES . . . . .	16	55.17	YES . . . . .	21	51.22
NO. . . . .	13	44.83	NO. . . . .	20	48.78
21st District Judge - Robison (Vote for One) 1			Proposition 101 (STATUTORY) (Vote for One) 1		
YES . . . . .	16	55.17	YES . . . . .	11	25.58
NO. . . . .	13	44.83	NO. . . . .	32	74.42

PRECINCT REPORT

2010 GENERAL ELECTION  
MESA COUNTY, COLORADO  
NOVEMBER 2, 2010

OFFICIAL RESULTS

RUN DATE:11/16/10 12:31 PM

0083 3075439083

VOTES PERCENT

Proposition 102 (STATUTORY)

(Vote for One) 1

YES . . . . .	12	29.27
NO. . . . .	29	70.73

Referred Measure 1A

(Vote for One) 1

YES . . . . .	14	33.33
NO. . . . .	28	66.67

REFERRED MEASURE 5A

(Vote for One) 1

YES . . . . .	0
NO. . . . .	0

## PRECINCT REPORT

2010 GENERAL ELECTION  
MESA COUNTY, COLORADO  
NOVEMBER 2, 2010

## OFFICIAL RESULTS

RUN DATE:11/16/10 12:31 PM

0084 3075539084

	VOTES	PERCENT
REGISTERED VOTERS - TOTAL . . . . .	0	
BALLOTS CAST - TOTAL. . . . .	85	
UNITED STATES SENATOR		
(Vote for One) 1		
Ken Buck (R) . . . . .	48	58.54
Michael F. Bennet (D) . . . . .	28	34.15
Bob Kinsey (G). . . . .	2	2.44
Maclyn "Mac" Stringer (L) . . . . .	2	2.44
Charley Miller (U) . . . . .	1	1.22
J. Moromisato (U). . . . .	0	
Jason Napolitano (IR) . . . . .	1	1.22
WRITE-IN. . . . .	0	

REPRESENTATIVE TO THE 112TH  
UNITED STATES CONGRESS - DIST 3

(Vote for One) 1		
John Salazar (D) . . . . .	24	29.27
Scott R. Tipton (R) . . . . .	52	63.41
Gregory Gilman (L) . . . . .	1	1.22
Jake Segrest (U) . . . . .	5	6.10
WRITE-IN. . . . .	0	

## GOVERNOR / LIEUTENANT GOVERNOR

(Vote for One) 1		
John Hickenlooper / Joseph Garcia (D) . . . . .	29	35.80
Dan Maes / Tambor Williams (R) . . . . .	18	22.22
Jaimes Brown / Ken Wyble (L) . . . . .	1	1.23
Tom Tancredo / Pat Miller (AC) . . . . .	31	38.27
Jason R. Clark / Victoria A. Adams (U) . . . . .	2	2.47
Paul Noel Fiorino /Heather A. McKibben (U) . . . . .	0	
WRITE-IN. . . . .	0	

## SECRETARY OF STATE

(Vote for One) 1		
Scott Gessler (R). . . . .	48	57.83
Bernie Buescher (D) . . . . .	23	27.71
Amanda Campbell (AC). . . . .	12	14.46

## STATE TREASURER

(Vote for One) 1		
Walker Stapleton (R). . . . .	53	64.63
Cary Kennedy (D) . . . . .	29	35.37

## ATTORNEY GENERAL

(Vote for One) 1		
Stan Garnett (D) . . . . .	23	28.40
John Suthers (R) . . . . .	58	71.60

REGENT OF THE UNIVERSITY OF  
COLORADO - AT LARGE

(Vote for One) 1		
Melissa Hart (D) . . . . .	26	32.50
Steve Bosley (R) . . . . .	51	63.75
Jesse B. Wallace (L). . . . .	3	3.75

## STATE SENATE - DISTRICT 7

(Vote for One) 1		
Steve King (R). . . . .	58	70.73
Claudette J. Konola (D). . . . .	20	24.39
Gilbert R. Fuller (L) . . . . .	4	4.88

## STATE REPRESENTATIVE - DISTRICT 55

(Vote for One) 1		
Laura K. Bradford (R) . . . . .	68	100.00

## COUNTY COMMISSIONER

(Vote for One) 1		
Steven Acquafresca (R) . . . . .	56	76.71
Stephen Saint (L). . . . .	17	23.29

## COUNTY CLERK AND RECORDER

(Vote for One) 1		
Sheila Reiner (R). . . . .	71	100.00

## COUNTY TREASURER

(Vote for One) 1		
Janice Rich (R) . . . . .	70	100.00

## COUNTY ASSESSOR

(Vote for One) 1		
Barbara A. Brewer (R) . . . . .	71	100.00

## COUNTY SHERIFF

(Vote for One) 1		
Stan Hilkey (R) . . . . .	70	100.00

## COUNTY SURVEYOR

(Vote for One) 1		
Patrick R. Green (D). . . . .	46	100.00

## COUNTY CORONER

(Vote for One) 1		
Dean Havlik (D) . . . . .	48	100.00

## PRECINCT REPORT

2010 GENERAL ELECTION  
MESA COUNTY, COLORADO  
NOVEMBER 2, 2010

## OFFICIAL RESULTS

RUN DATE:11/16/10 12:31 PM

0084 3075539084

	VOTES	PERCENT
Supreme Court Justice - Bender (Vote for One) 1		
YES . . . . .	45	69.23
NO. . . . .	20	30.77

Supreme Court Justice - Martinez (Vote for One) 1		
YES . . . . .	40	61.54
NO. . . . .	25	38.46

Supreme Court Justice - Rice (Vote for One) 1		
YES . . . . .	45	69.23
NO. . . . .	20	30.77

Appeals Judge - Dailey (Vote for One) 1		
YES . . . . .	45	73.77
NO. . . . .	16	26.23

Appeals Judge - Gabriel (Vote for One) 1		
YES . . . . .	43	70.49
NO. . . . .	18	29.51

Appeals Judge - Lichtenstein (Vote for One) 1		
YES . . . . .	43	70.49
NO. . . . .	18	29.51

Appeals Judge - Richman (Vote for One) 1		
YES . . . . .	41	67.21
NO. . . . .	20	32.79

21st District Judge - Gurley (Vote for One) 1		
YES . . . . .	43	70.49
NO. . . . .	18	29.51

21st District Judge - Robison (Vote for One) 1		
YES . . . . .	45	73.77
NO. . . . .	16	26.23

	VOTES	PERCENT
Mesa County Judge - Raaum (Vote for One) 1		
YES . . . . .	44	73.33
NO. . . . .	16	26.67

Amendment P (CONSTITUTIONAL) (Vote for One) 1		
YES . . . . .	20	28.17
NO. . . . .	51	71.83

Amendment Q (CONSTITUTIONAL) (Vote for One) 1		
YES . . . . .	38	55.88
NO. . . . .	30	44.12

Amendment R (CONSTITUTIONAL) (Vote for One) 1		
YES . . . . .	27	39.71
NO. . . . .	41	60.29

Amendment 60 (CONSTITUTIONAL) (Vote for One) 1		
YES . . . . .	28	35.44
NO. . . . .	51	64.56

Amendment 61 (CONSTITUTIONAL) (Vote for One) 1		
YES . . . . .	32	38.55
NO. . . . .	51	61.45

Amendment 62 (CONSTITUTIONAL) (Vote for One) 1		
YES . . . . .	35	43.75
NO. . . . .	45	56.25

Amendment 63 (CONSTITUTIONAL) (Vote for One) 1		
YES . . . . .	44	58.67
NO. . . . .	31	41.33

Proposition 101 (STATUTORY) (Vote for One) 1		
YES . . . . .	32	41.03
NO. . . . .	46	58.97

## PRECINCT REPORT

2010 GENERAL ELECTION  
MESA COUNTY, COLORADO  
NOVEMBER 2, 2010

OFFICIAL RESULTS

RUN DATE:11/16/10 12:31 PM

0084 3075539084

VOTES PERCENT

## Proposition 102 (STATUTORY)

(Vote for One) 1

YES . . . . .	37	49.33
NO. . . . .	38	50.67

## Referred Measure 1A

(Vote for One) 1

YES . . . . .	33	39.29
NO. . . . .	51	60.71

## Referred Measure 2A

(Vote for One) 1

YES . . . . .	1	100.00
NO. . . . .	0	

## REFERRED MEASURE 2B

(Vote for One) 1

YES . . . . .	1	100.00
NO. . . . .	0	

## REFERRED MEASURE 2C

(Vote for One) 1

YES . . . . .	1	100.00
NO. . . . .	0	

## Referred Measure 2D

(Vote for One) 1

YES . . . . .	1	100.00
NO. . . . .	0	

## Referred Measure 2D Continued

(Vote for One) 1

Paul "Joseph" Browne. . . . .	1	100.00
Roger Granat . . . . .	0	
Patty Hanna. . . . .	0	
Johnny Nichols. . . . .	0	

## REFERRED MEASURE 3A

(Vote for One) 1

YES . . . . .	3	100.00
NO. . . . .	0	

## REFERRED MEASURE 5A

(Vote for One) 1

YES . . . . .	1	33.33
NO. . . . .	2	66.67

WE THE UNDERSIGNED CERTIFY THAT THE  
ABOVE RESULTS ARE TRUE AND CORRECT.

DEM Amber KorbachREP Amber KorbachOTHER Christine Leubner

OTHER \_\_\_\_\_

DEPUTY CLERK Amber KorbachDATE November 18, 2010

RUN DATE:11/19/10 09:49 AM

REPORT-EL45A PAGE 001

TOTAL VOTES      %      MAIL IN BALLO      EARLY VOTING      ELECTION DAY      PROVISIONAL

## REFERRED MEASURE 3A

(Vote for One) 1

YES . . . . .	168	49.12	101	4	63	0
NO. . . . .	158	46.20	111	3	44	0
Over Votes . . . . .	0		0	0	0	0
Under Votes . . . . .	16	4.68	12	0	4	0

WE THE UNDERSIGNED CERTIFY THAT THE  
ABOVE RESULTS ARE TRUE AND CORRECT.DEM REP OTHER Catherine LemhartOTHER James RichDEPUTY CLERK DATE 11-19-10

**United States Senator**

<b>Write-In Candidates</b>	<b>Votes</b>
Bruce E. Lohmiller (GRN)	6
Michele M. Newman (UNA)	0
Robert Rank (REP)	12

**Governor / Lieutenant Governor**

<b>Write-In Candidates</b>	<b>Votes</b>
Willie Travis Chambers / Ed E. Coron (DEM/REP)	18
Michael R. Moore / Sherry Cusson (UNA)	0
Peter J. Carr / Antoinette M. Schaeffer (not registered)	0
Holly Cremeens / Stephanie L. Mercer (UNA)	33

**Representative to the 112th United States Congress**

<b>Write-In Candidate</b>	<b>Votes</b>
John W. Hargis Sr.	11
James Fritz	9
