

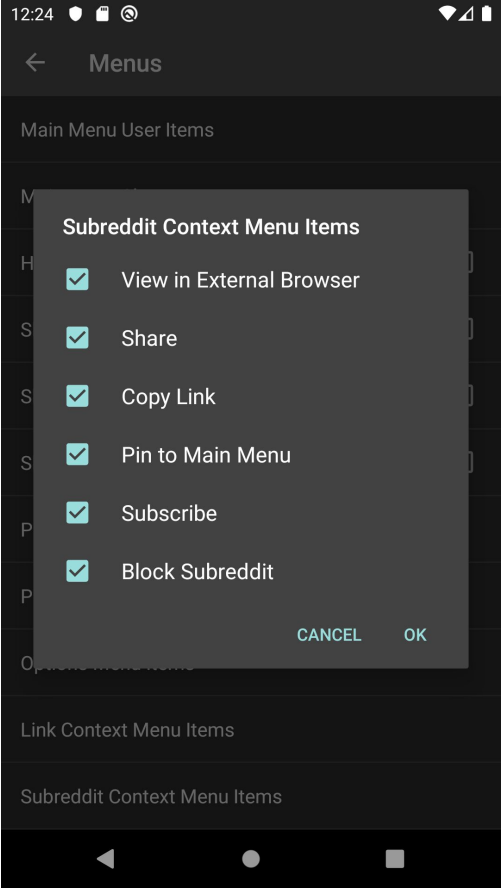
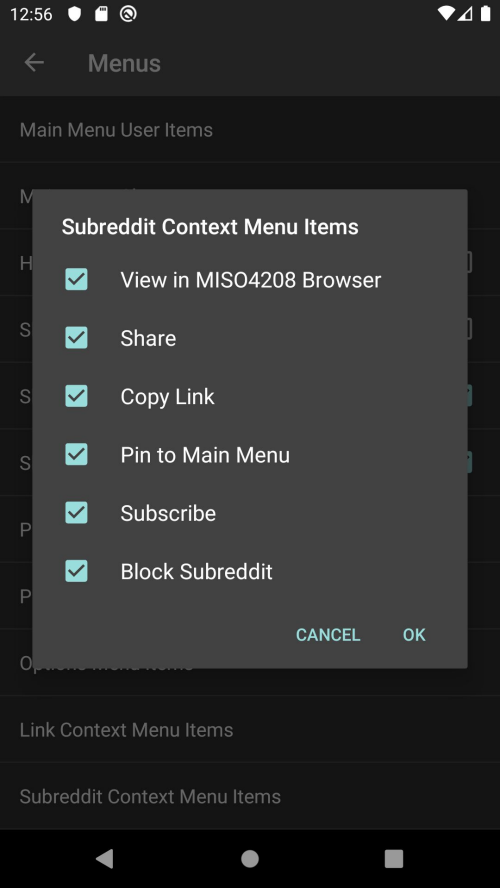
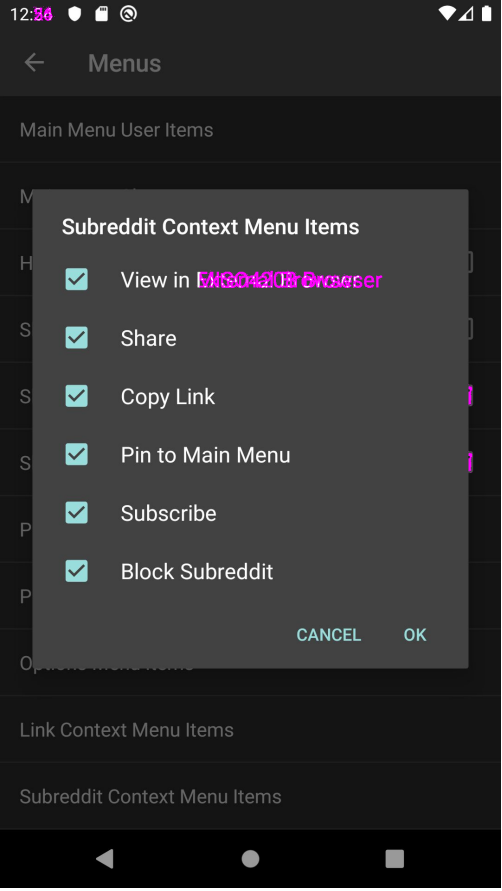
Información de Visual Regression Testing

Fecha reporte	Imagen Base	Imagen modificada	Diferencias	Resumen comparación
15/03/2020				<pre>{ "isSameDimensions": "true", "dimensionDifference": { "width": 0, "height": 0 }, "rawMisMatchPercentage": 8.388358410493828, "misMatchPercentage": "8.39", "diffBounds": { "top": 16, "left": 0, "bottom": 1793, "right": 1079 }, "analysisTime": 186 }</pre>
15/03/2020				<pre>{ "isSameDimensions": "true", "dimensionDifference": { "width": 0, "height": 0 }, "rawMisMatchPercentage": 0.4067322530864197, "misMatchPercentage": "0.41", "diffBounds": { "top": 16, "left": 72, "bottom": 1335, "right": 1016 }, "analysisTime": 667 }</pre>
15/03/2020				<pre>{ "isSameDimensions": "true", "dimensionDifference": { "width": 0, "height": 0 }, "rawMisMatchPercentage": 0.5100308641975309, "misMatchPercentage": "0.51", "diffBounds": { "top": 16, "left": 72, "bottom": 1087, "right": 1017 }, "analysisTime": 592 }</pre>

Fecha reporte	Imagen Base	Imagen modificada	Diferencias	Resumen comparación
15/03/2020				<pre>{ "isSameDimensions": "true", "dimensionDifference": { "width": 0, "height": 0 }, "rawMisMatchPercentage": 8.387827932098766, "misMatchPercentage": "8.39", "diffBounds": { "top": 16, "left": 0, "bottom": 1793, "right": 1079}, "analysisTime": 669 }</pre>
15/03/2020				<pre>{ "isSameDimensions": "false", "dimensionDifference": { "width": 360, "height": 640 }, "rawMisMatchPercentage": 92.16753472222223, "misMatchPercentage": "92.17", "diffBounds": { "top": 0, "left": 0, "bottom": 1919, "right": 1079}, "analysisTime": 711 }</pre>
15/03/2020				<pre>{ "isSameDimensions": "true", "dimensionDifference": { "width": 0, "height": 0 }, "rawMisMatchPercentage": 7.828125, "misMatchPercentage": "7.83", "diffBounds": { "top": 15, "left": 0, "bottom": 1793, "right": 1079}, "analysisTime": 530 }</pre>

Fecha reporte	Imagen Base	Imagen modificada	Diferencias	Resumen comparación
15/03/2020				<pre>{ "isSameDimensions": "true", "dimensionDifference": { "width": 0, "height": 0 }, "rawMisMatchPercentage": 7.254870756172839, "misMatchPercentage": "7.25", "diffBounds": { "top": 16, "left": 0, "bottom": 569, "right": 1079 }, "analysisTime": 724 }</pre>
15/03/2020				<pre>{ "isSameDimensions": "true", "dimensionDifference": { "width": 0, "height": 0 }, "rawMisMatchPercentage": 44.2349537037037, "misMatchPercentage": "44.23", "diffBounds": { "top": 16, "left": 0, "bottom": 1794, "right": 1079 }, "analysisTime": 658 }</pre>
15/03/2020				<pre>{ "isSameDimensions": "true", "dimensionDifference": { "width": 0, "height": 0 }, "rawMisMatchPercentage": 71.38609182098764, "misMatchPercentage": "71.39", "diffBounds": { "top": 0, "left": 0, "bottom": 1793, "right": 1079 }, "analysisTime": 819 }</pre>

Fecha reporte	Imagen Base	Imagen modificada	Diferencias	Resumen comparación
15/03/2020				<pre>{ "isSameDimensions": "true", "dimensionDifference": { "width": 0, "height": 0 }, "rawMisMatchPercentage": 3.8955439814814814, "misMatchPercentage": "3.90", "diffBounds": { "top": 16, "left": 0, "bottom": 1798, "right": 1079}, "analysisTime": 628 }</pre>
15/03/2020				<pre>{ "isSameDimensions": "true", "dimensionDifference": { "width": 0, "height": 0 }, "rawMisMatchPercentage": 0.3488136574074074, "misMatchPercentage": "0.35", "diffBounds": { "top": 16, "left": 43, "bottom": 639, "right": 258}, "analysisTime": 547 }</pre>
15/03/2020				<pre>{ "isSameDimensions": "true", "dimensionDifference": { "width": 0, "height": 0 }, "rawMisMatchPercentage": 87.78168402777777, "misMatchPercentage": "87.78", "diffBounds": { "top": 0, "left": 0, "bottom": 1797, "right": 1079}, "analysisTime": 672 }</pre>

Fecha reporte	Imagen Base	Imagen modificada	Diferencias	Resumen comparación
15/03/2020				<pre>{ "isSameDimensions": "true", "dimensionDifference": { "width": 0, "height": 0 }, "rawMisMatchPercentage": 0.4060088734567901, "misMatchPercentage": "0.41", "diffBounds": { "top": 16, "left": 72, "bottom": 1022, "right": 1017}, "analysisTime": 594 })</pre>