

Customer data along with detailed purchase histories

customer data along with detailed purchase histories

File Edit View Insert Format Data Tools Extensions Help Accessibility

100%

\$ % .0 .00 123 Default...

B I A

A1 | fx Customer ID

	A	B	C	D	E	F	G	H	I	J	K	
1	Customer ID	Name	Age	Country	Product Name	Purchase Date	Quantity	Unit Price	Total Price	Discount (%)	Net Price	Payr
2	FG2356	John Smith	32	USA	Smartphone	2023-01-15		\$399.99	\$799.98	5%	\$759.98	C
3	GU5683	Maria Lopez	28	Canada	Laptop	2023-02-10	1	\$1,099.50	\$1,099.50	10%	\$989.55	
4	KE7459	Chen Wei	41	China	Headphones	2023-03-18	5	\$49.99	\$249.95	0%	\$249.95	Ba
5	AM5123	Amina Khan	35	UAE	Tablet	2023-04-23	3	\$299.99	\$899.97	15%	\$764.97	
6	DV4291	David Miller	27	UK	Smartwatch	2023-05-15	1	\$199.99	\$199.99	5%	\$189.99	C
7	ST3021	Sakura Tanaka	30	Japan	Camera	2023-06-22	2	\$699.99	\$1,399.98	20%	\$1,119.98	C
8	LU1943	Lucas Moreira	33	Brazil	Speaker	2023-07-11	4	\$99.99	\$399.96	0%	\$399.96	
9	AR5629	Ali Rahman	45	Pakistan	Smartphone	2023-08-18	1	\$399.99	\$399.99	10%	\$359.99	Ba
10	EJ7485	Emma Jensen	22	Norway	Tablet	2023-09-05	2	\$299.99	\$599.98	5%	\$569.98	C
11	CR8902	Carlos Ruiz	39	Mexico	Laptop	2023-10-10	1	\$1,099.50	\$1,099.50	15%	\$934.58	
12	AS4561	Priya Patel	29	India	Smartwatch	2023-11-12	2	\$199.99	\$399.98	10%	\$359.98	C
13	MS3254	Ahmed Ibrahim	44	Egypt	Camera	2023-12-18	3	\$699.99	\$2,099.97	15%	\$1,784.97	Ba
14	JT4129	Julia Torres	27	Argentina	Headphones	2023-01-10	6	\$49.99	\$299.94	5%	\$284.94	
15	RN5614	Nina Rossi	34	Italy	Laptop	2023-02-15	1	\$1,099.50	\$1,099.50	10%	\$989.55	C
16	AP6271	Petra Novak	42	Czechia	Smartphone	2023-03-12	1	\$399.99	\$399.99	10%	\$359.99	
17	HV8309	Viktor Hahn	38	Germany	Tablet	2023-04-05	2	\$299.99	\$599.98	5%	\$569.98	C
18	OL3245	Laila Omar	46	Egypt	Speaker	2023-05-23	3	\$99.99	\$299.97	0%	\$299.97	C
19	FB6402	Binta Fofana	31	Senegal	Headphones	2023-06-01	2	\$49.99	\$99.98	5%	\$94.98	
20	JN2364	Naoki Jin	39	Japan	Laptop	2023-07-19	1	\$1,099.50	\$1,099.50	20%	\$879.60	

This sheet organizes customer information with unique IDs, ensuring accurate tracking of ages, countries, and detailed purchase histories.

customer data along with detailed purchase

File Edit View Insert Format Data Tools E

100%

\$ % .0 .00

A1 | fx Country

	A	B	C
1	Country	Payment Method	SUM of Total Price
2	Argentina	Cash	\$299.94
3	Argentina Total		\$299.94
4	Australia Total		\$799.98
5	Brazil	Cash	\$199.96
6		PayPal	\$399.96
7	Brazil Total		\$599.92
8	Canada	PayPal	\$1,099.50
9	Canada Total		\$1,099.50
10	China	Bank Transfer	\$249.95
11	China Total		\$249.95
12	Czechia	PayPal	\$399.99
13	Czechia Total		\$399.99
14	Egypt	Bank Transfer	\$2,099.97
15		Debit Card	\$299.97
16	Egypt Total		\$2,399.94
17	Germany	Credit Card	\$599.98
18	Germany Total		\$599.98

Pivot table summarizing total sales per country and payment method, providing a quick overview of high-sales areas.

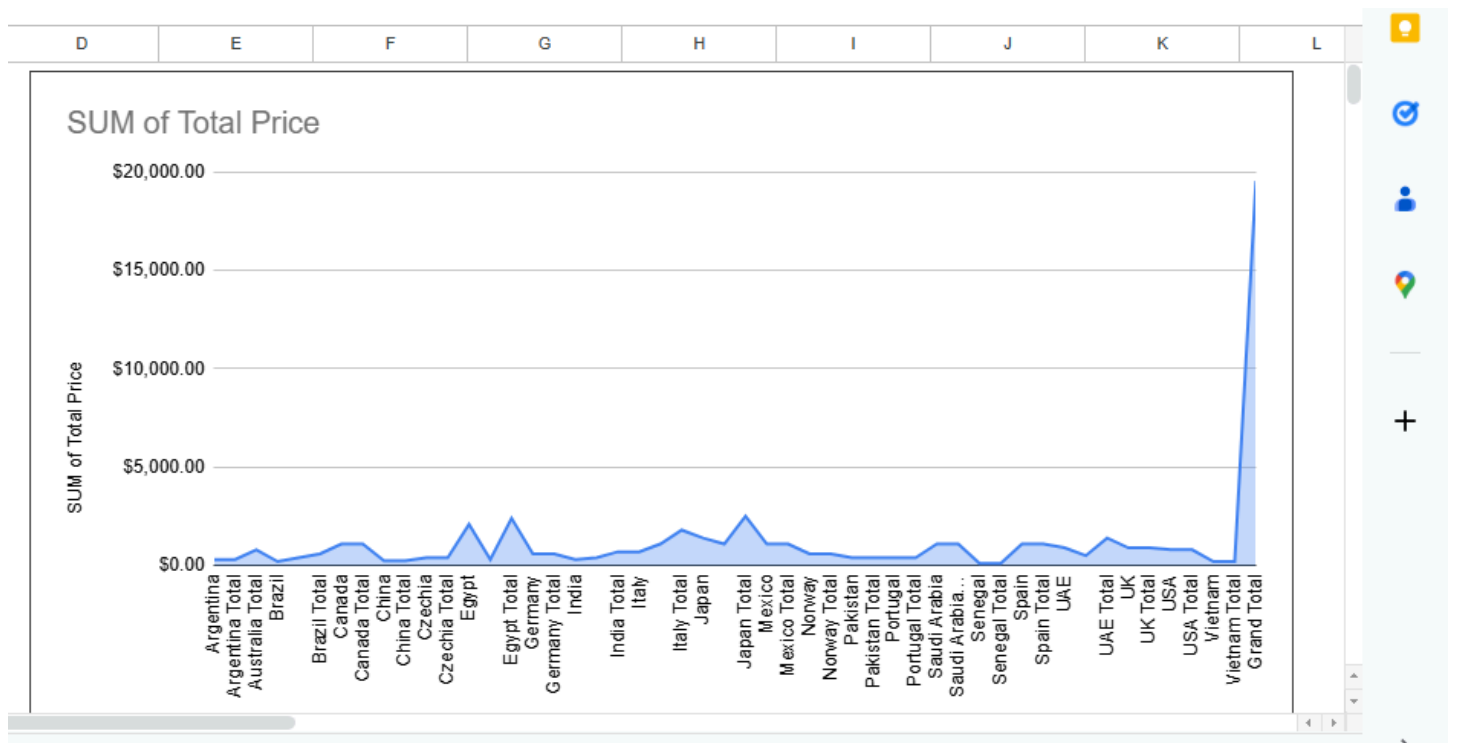














Chart visualizing sales by country to easily identify top-performing regions and focus efforts where sales are highest.

customer data along with detailed purchase history

FileEditViewInsertFormatDataToolsExtensions

100%

\$%1234567890

A1		 Total Revenue
	A	B
1	Total Revenue	\$19,546.44
2	Average Age	34
3	Total discount Given	\$2,269.59
4		
5		
6	Select The Product	Product Prize
7	Camera 	\$699.99
8		

A one-page dashboard with essential metrics, such as total revenue, average customer age, total discount amount, and XLOOKUP formula to search prizes of items.