

FUTURE ID

Table of contents

- [Welcome](#)
- [Create an account](#)
- [Create an organisation](#)
- [Remove a specific device](#)
- [Share your contact via QR Code](#)
- [Login to a platform](#)
- [User Manual](#)
- [Frequently Asked Questions](#)

Welcome

FUTURE ID is a Single Sign-On (SSO) and Profile Management Service owned and operated by the Dubai Future Foundation. It allows startups, entrepreneurs, academics, researchers, scientists, and the general public to securely and conveniently access a variety of our services.

With a FUTURE ID, you can conveniently access the following platforms:

- [Dubai Future Programs](#)
- [AREA 2071](#)
- [UAE Regulations Lab](#)

(More platforms will be added to this list over time.)

CREATE AN ACCOUNT

- Visit <https://id.dubaifuture.gov.ae>







Click on "Register" and complete your profile	<div>WELCOME BACK</div> <div><div>youremail@website.com</div></div> <div>Forgot your password? Reset it here.</div> <div>Or register as a new user.</div>

<p>Insert your email address and agree with the Terms and Conditions and Privacy Policy.</p>	<div data-bbox="722 185 1401 548"> <h2>WELCOME TO YOUR FUTURE ID</h2> <p><input type="text" value="youremail@website.com"/></p> <p><input checked="" type="checkbox"/> I agree to abide by the Terms and Conditions and Privacy Policy.</p> <p>Already have an account? Login.</p> </div>
<p>Insert a new password and agree with the Terms and Conditions and Privacy Policy.</p>	<div data-bbox="722 604 1401 974"> <h2>WELCOME TO YOUR FUTURE ID</h2> <p><input type="password" value="Password"/></p> <p><input checked="" type="checkbox"/> I agree to abide by the Terms and Conditions and Privacy Policy.</p> <p>Already have an account? Login.</p> </div>
<p>Enter the verification code which was sent to your email adress. If you didn't get an email yet, click on "Resend Email".</p>	<div data-bbox="722 1003 1401 1377"> <h2>WELCOME TO YOUR FUTURE ID</h2> <p><input type="text" value=""/><input type="text" value=""/><input type="text" value=""/><input type="text" value=""/></p> <p>Please enter the verification code that was sent to your email address. marco.ring00@gmail.com. Resend Email</p> <p><input type="button" value="CANCEL"/></p> <p>Already have an account? Login.</p> </div>
<p>Go to dashboard.</p>	

CREATE AN ORGANISATION

- Visit <https://id.dubaifuture.gov.ae>
- Click on "Login/Register":
 - If you're already signed in with FUTURE ID, you'll automatically be logged in.
 - If you're not signed in with FUTURE ID, you'll be redirected to FUTURE ID to sign in.

--	--

<p>Click on "ADD ORGANISATION" after finishing with "Login/Register".</p>	<div><div>FUTURE ID</div><div><div>EMAIL</div><div>PASSWORD</div><div>FIRST NAME</div><div>LAST NAME</div><div>PHOTO</div><div>JOB TITLE</div><div>SLOGAN</div><div>TAGS</div><div>LOCATION</div></div><div>+ ADD ORGANISATION</div></div>
<p>Insert your Organisation/Company Name.</p>	<div>CREATE ORGANISATION</div> <div><div>Organisation Name</div></div>
<p>Upload your logo by uploading an image either via drag & drop or browse your files.</p>	<div>LOGO</div> <div>Drag & Drop image or browse files</div> <div></div> <div>Browse Files...</div>

<p>Insert a short description of your organisation with maximum 200 letters.</p>	<div>SHORT DESCRIPTION</div> <div>test</div> <div></div> <div></div> <div></div> <div></div> <div>4 200 LETTERS</div>
<p>Insert a long description of your organisation with maximum 1000 letters.</p>	<div>LONG DESCRIPTION</div> <div> </div> <div></div> <div></div> <div></div> <div></div> <div>0 1000 LETTERS</div>
<p>Insert your company website URL.</p>	<div>COMPANY WEBSITE</div> <div> </div> <div></div>
<p>Insert your Social Media URL.</p>	<div>SOCIAL MEDIA</div> <div></div>

<p>Insert your location by typing your city and country. (e.g. Munich, Germany)</p>	<div>LOCATION</div> <div><div>Type to search...</div></div>
<p>Choose your core business between "Physical Product", "Consulting" and "Software".</p>	<div>CORE BUSINESS</div> <div><div>None</div><div><div>None</div><div>Physical Product</div><div>Consulting</div><div>Software</div></div></div>
<p>Add Tags here.</p>	<div>TAGS</div> <div><div>Add Tags</div><div>ADD</div></div>
<p>Add the number of full time employees working in your organisation/company.</p>	<div>FULL TIME EMPLOYEES</div> <div><div></div></div>



<p>Insert the incorporation date.</p>	<div>INCORPORATION DATE</div> <div><div></div><div></div><div></div></div>
<p>Choose your current market stage between "Idea", "Prototype", "Ready for Market" and "Product in Market".</p>	<div>MARKET STAGE</div> <div><div></div><div><div>Idea</div><div>Prototype</div><div>Ready for Market</div><div>Product in Market</div></div></div>
<p>Choose your funding type between "Self-Funded", "External Investment" and "Revenue".</p>	<div>FUNDING</div> <div><div></div><div><div>Self-Funded</div><div>External Investment</div><div>Revenue</div></div></div>

<p>Insert Members by adding their email address. Make them either to a member or to an admin.</p>	<div>MEMBERS</div> <div> <input type="text" value="Type an email..."/> ✕ </div> <div> <div>+</div> <div>Add as Member</div> </div> <div> <div>+</div> <div>Add as Admin</div> </div>
<p>Go back to dashboard.</p>	

REMOVE A SPECIFIC DEVICE

- Visit <https://id.dubaifuture.gov.ae>
- Click on "Login/Register":
 - If you're already signed in with FUTURE ID, you'll automatically be logged in.
 - If you're not signed in with FUTURE ID, you'll be redirected to FUTURE ID to sign in.










<p>Click on the hamburger button in the top right corner.</p>	<div>☰</div> <hr/> <div> <div>MOBILE</div> <div>BIOGRAPHY</div> </div>
<p>Click on "GO TO SETTINGS"</p>	<div>GO TO SETTINGS</div> <div>LOGOUT</div>

<p>Remove one of the devices listed below "DEVICES".</p>	<div data-bbox="724 219 954 286">DEVICES</div> <div data-bbox="767 320 903 450">  </div> <div data-bbox="740 456 930 479">DESKTOP - WINDOWS 10</div>
<p>Confirm by clicking "REMOVE DEVICE".</p>	<div data-bbox="732 591 1342 658">DESKTOP - Windows 10</div> <div data-bbox="916 801 1161 875"> <p>Logged in at 1:28 on the 6.4.2020</p> </div> <div data-bbox="916 920 1161 981"> <div>REMOVE DEVICE</div> </div>
<p>DONE</p>	<div data-bbox="767 1081 1347 1122">  Your Device has been successfully removed </div>
<p>Go back to dashboard.</p>	

SHARE YOUR CONTACT VIA QR CODE

- Visit <https://id.dubaifuture.gov.ae> on your smartphone.
- Click on "Login/Register":
 - If you're already signed in with FUTURE ID, you'll automatically be logged in.
 - If you're not signed in with FUTURE ID, you'll be redirected to FUTURE ID to sign in.

--	--

<p>Click on the hamburger button in the top right corner.</p>	<div data-bbox="686 212 968 280">FUTURE ID</div> <div data-bbox="1284 224 1332 264">  </div> <div data-bbox="737 344 868 477">  </div> <div data-bbox="766 497 837 526">EMAIL</div> <div data-bbox="954 344 1085 477">  </div> <div data-bbox="957 497 1082 526">PASSWORD</div> <div data-bbox="1153 327 1324 490">  </div> <div data-bbox="1173 497 1307 526">FIRST NAME</div> <div data-bbox="737 562 868 694">  </div> <div data-bbox="740 712 863 743">LAST NAME</div> <div data-bbox="954 562 1085 694">  </div> <div data-bbox="976 712 1062 743">PHOTO</div> <div data-bbox="1169 562 1307 694">  </div> <div data-bbox="1166 712 1315 743">NATIONALITY</div>
<p>Click on "SHARE YOUR PROFILE"</p>	<div data-bbox="807 884 1241 952">GO TO SETTINGS</div> <div data-bbox="743 1012 1310 1077">SHARE YOUR PROFILE</div> <div data-bbox="912 1137 1134 1202">LOGOUT</div>
<p>Now you can share the QR Code, which is shown on your display, with others.</p>	<div data-bbox="686 1328 968 1393">FUTURE ID</div> <div data-bbox="1284 1339 1332 1379">  </div> <div data-bbox="689 1438 1366 1547"> <p>To share your contact details with someone, have them scan the QR code with their mobile device.</p> </div> <div data-bbox="860 1626 1182 1944">  </div>

Go back to dashboard.	
-----------------------	--

LOGIN TO A PLATFORM

- Visit one of platforms listed above
- Click on "Login/Register":
 - If you're already signed in with FUTURE ID, you'll automatically be logged in.
 - If you're not signed in with FUTURE ID, you'll be redirected to FUTURE ID to sign in.

User Manual

Account Setup and Management

- [How do I create a FUTURE ID?](#)
- [How do I fill out and manage my profile?](#)
- [Which fields are mandatory and which are optional?](#)
- [How can I share my profile with others?](#)

Organizations

- [How do I create an organization?](#)
- [How can I add members to my organization?](#)
- [How do I make a member of my organization an admin?](#)
- [How can I delete my organization?](#)
- [What information is private and what is public?](#)

Account Security

- [How do I turn on Two-Factor Authentication for additional security?](#)
- [How do I view and manage the devices currently logged into my account?](#)
- [I received an email with a sign-in notification. What is this?](#)

Logging Into Platforms

- [How do I login to a platform with my FUTURE ID?](#)
- [How do I see which platforms have access to my data?](#)
- [How do I revoke a platform's access to my data?](#)

Frequently Asked Questions

- **Can anyone create a FUTURE ID?**

Yes, anyone can create a FUTURE ID and access any of our platforms.

- **How is FUTURE ID different from other Single Sign-On (SSO) services?**

FUTURE ID gives you access to platforms owned and operated by Dubai Future Foundation. Creating a free account keeps you connected to our global ecosystem of entrepreneurs, startups, academics, researchers, and scientists, and gives you access to many of our programs such as AREA 2071 and Dubai Future Accelerators.