

Cage...

All

Week...

All

Value Ca...

- ☐ High Value
- ☐ Low Value

Cage Co...

Multiple ...

C...

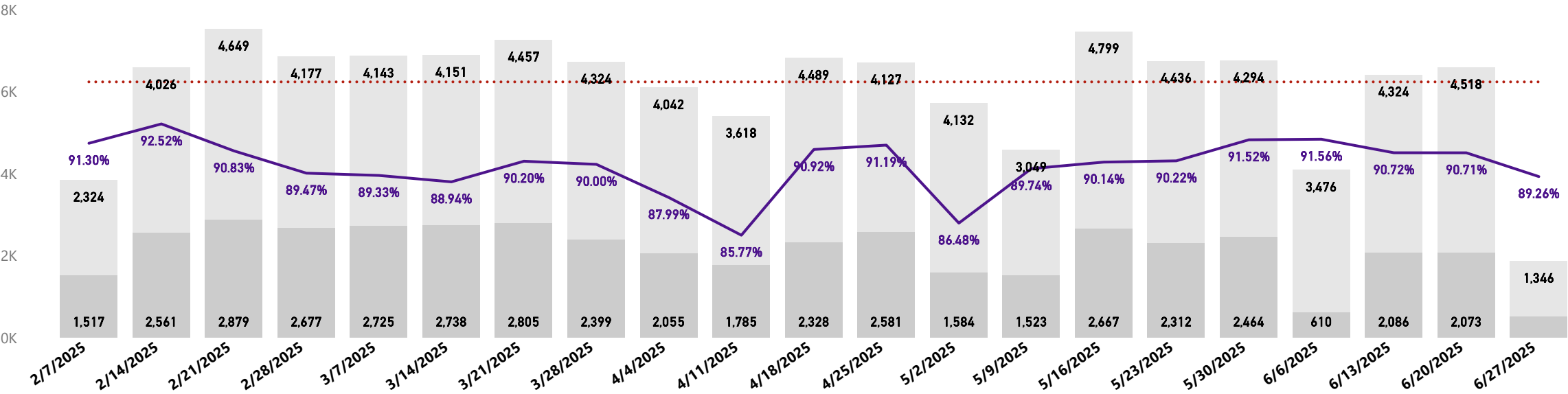
- ☐ 0day
- ☐ 1day
- ☐ 2day
- ☐ 3day
- ☐ 4day
- ☐ 5+...
- ☐ 5day

I...

- ☐ HA...
- ☐ SG...

OTC Trend (without HOLD)

Value Category ● High Value ● Low Value — OTC% OTC new goal



CageCode	9/6/2024	9/13/2024	9/20/2024	9/27/2024	10/4/2024	10/11/2024	10/18/2024	10/25/2024	11/1/2024	11/8/2024	11/15/2024	11/22/2024	11/29/2024	12/6/2024	12/13/2024
EXAMP	254	344	293	302	354	272	332	388	284	337	346	322	370	315	
DRAS	24	47	56	49	48	52	61	71	90	63	80	59	84	57	
MPS	79	159	135	148	225	57	169	162	170	133	138	169	157	168	
EXAMG	49	63	61	72	83	71	86	63	63	54	67	56	45	58	
WRFC	33	50	49	65	69	42	66	70	62	59	60	71	43	61	
UTLCN	38	27	27	37	33	33	43	29	37	39	36	34	40	47	
NEC	37	23	23	27	31	30	43	26	34	37	32	30	34	42	
INVMS	29	33	25	37	33	20	24	32	24	33	36	40	48	19	
ROD	16	25	36	25	31	26	31	25	42	37	25	15	25	28	
CUSRE	23	54	47	47	46	38	50	59	61	57	43	45	34	41	
DESCI	14	31	23	37	28	20	22	32	19	17	32	28	30	40	
VALUS	18	56	43	40	32	24	49	29	25	33	36	31	24	33	
MSORT Total	714	1056	948	1092	1188	818	1125	1150	1074	1048	1119	1084	1102	1089	1102

Weekending_...

9/27/2024

Value Category

☐ High Value

☐ Low Value

Clearance BY

☒ Fedex

☐ Non-Fedex

Import_GW

☐ HANIP

☒ SGNIP

CageCode

☐ (Blank)

☐ AGRI

☐ ATF

☐ BOND

☐ CAG

☐ CDLAY

OTC

Search

☒ Fail_7daysNotRls

☒ Fail_Imcompleted_S.

☒ Fail_LateRls

☒ Fail_Missort

Cage Code Cat...

Search

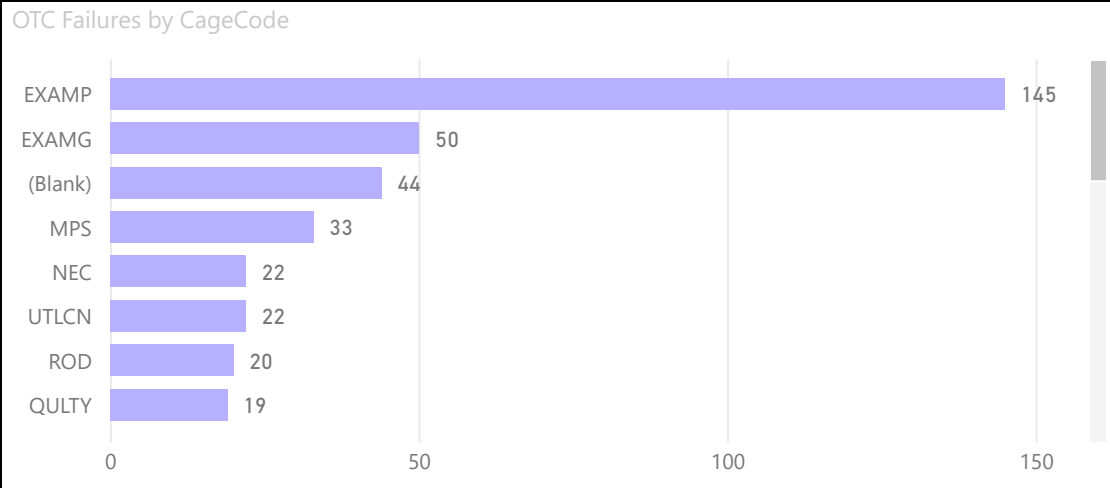
☐ Select all

☒ EXAMG

☒ EXAMP

☐ HOLD

☒ INIVMC



Cat-Cause	9/27/2024	Total
P55	141	141
T53	29	29
I21	21	21
O50	21	21
GAT	17	17
P73	15	15
	10	10
S50	10	10
A21	9	9
TCD	8	8
P73	6	6
Total	317	317

Weekending_d 9/27/2024		Total		
t (OTC)				
Cage Days	OTC Failures	OTC Base All	OTC Failures	OTC Base All
0day	45	61	45	61
1day	37	167	37	167
2day	37	216	37	216
3day	26	187	26	187
4day	36	199	36	199
5+day	123	453	123	453
5day	14	132	14	132
Total	318	1419	318	1419

Recip Company	9/27/2024	Total
	49	49
(PENTLAND) ASCO GENERAL SUPPLIES	1	1
?O?N MINH TU?N	1	1
3M VIETNAM	2	2
5.12 OFFICETEL GARDEN GATE BUIDING	1	1
A CHAU	1	1
ADMIN ERAGONLAB	1	1
AMS TECHNOLOGY COMPANY LIMITED	1	1
AMW VIET NAM JOINT STOCK COMPANY	1	1
AMW VIETNAM JOINT STOCK COMPANY	1	1
ANEAT CO., LTD	1	1
Total	317	317

shp_trk_nbr	Cat-Cause	Cage Days	Recipient	Shpr Company	Origin Cntry	Origin Loc Cd	Bondin_Date	Bondout_Time	Week Endi
401512541796	P73	5+day	VITALY BORISENKO	SAILRITE	US	FWAA	9/27/24		Sep-27
778705940083		2day	RIKEN VIET GAS DETECTOR TECHNOLOGY	RIKEN KEIKI CO., LTD.	JP	SDSX	9/23/24	9/25/2024 13:41	Sep-27
745192109145	P55	2day	BLUE STAR VN COMPANY LIMITED	Zebra Technologies Asia Pacific P/L	SG	SINA	9/26/24	9/28/2024 11:06	Sep-27
778752895623	P55	5+day	TRIACE VIETNAM CO.,LTD	C/O SANYEI SCANDINAVIA A/S	DK	BLLA	9/27/24		Sep-27
778779396931	R29	4day	ASTI ELECTRONICS CORPORATION	EXCELPOINT SYSTEMS (PTE) LTD	SG	XSPA	9/26/24	9/30/2024 15:00	Sep-27
778750109993	T53	1day	ANH KIM CNC PRODUCT TRADING SER JSC	ECHAINTOOL PRECISION CO.,LTD	TW	TXGA	9/25/24	9/26/2024 15:09	Sep-27

MTD	Goal	Variance
3.24	2.74	0.50

MTD	Goal	Variance %
91.75%	83.10%	8.65%

SLA 72hr

- ☐ SLA 72hr met
- ☐ SLA 72hr missed

6/1/2024

6/20/2025

STAT60 Loc

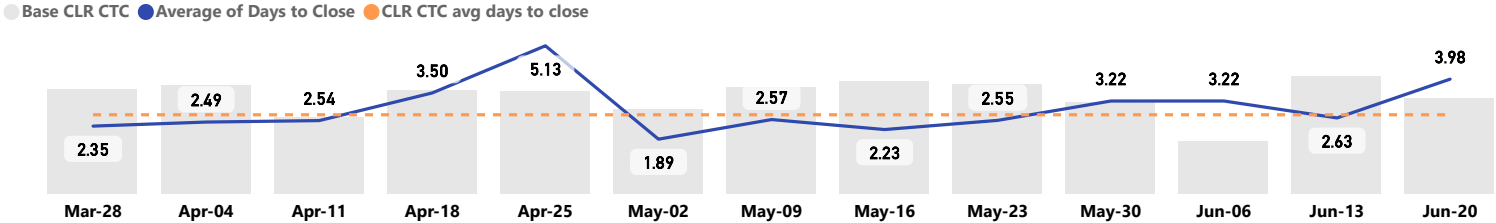
- ☐ (Blank)
- ☐ HAN
- ☐ Others
- ☐ SGN

Report View

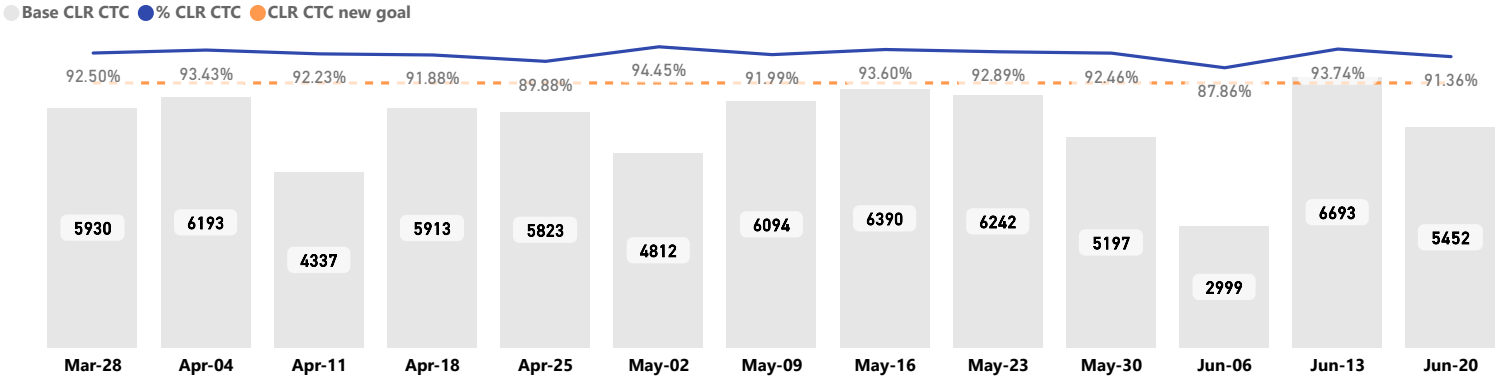
Monthly

Weekly

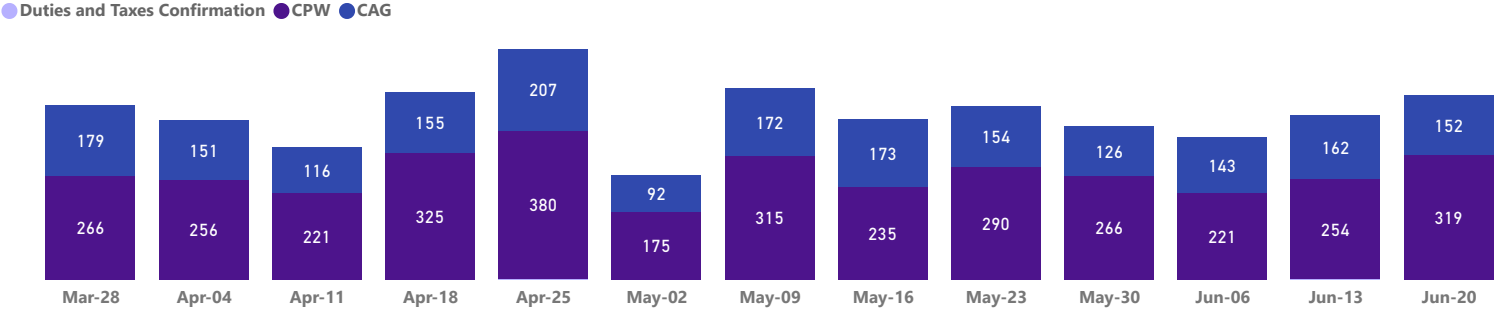
Clearance CTC - Average Days to Close



Clearance CTC - Case Closed in 3 days



Breakdown Failures by Subcase Type



MTD	Goal	Variance ...
2.73	3.04	-0.31

MTD	Goal	Variance %
80.84%	80.00%	0.84%

SLA 72hr

☐ SLA 72hr met

☐ SLA 72hr missed

6/1/2024

6/20/2025

Station Loc.

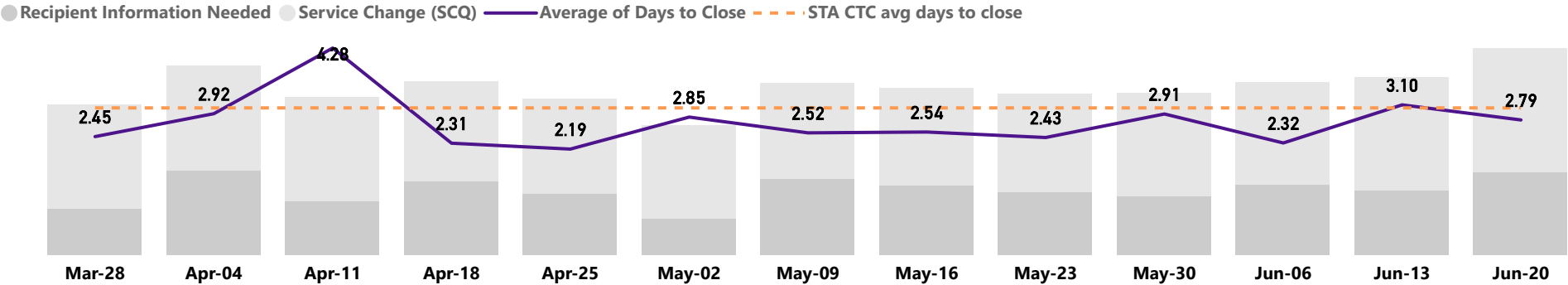
- ☐ HAN
- ☐ SGN

Report View

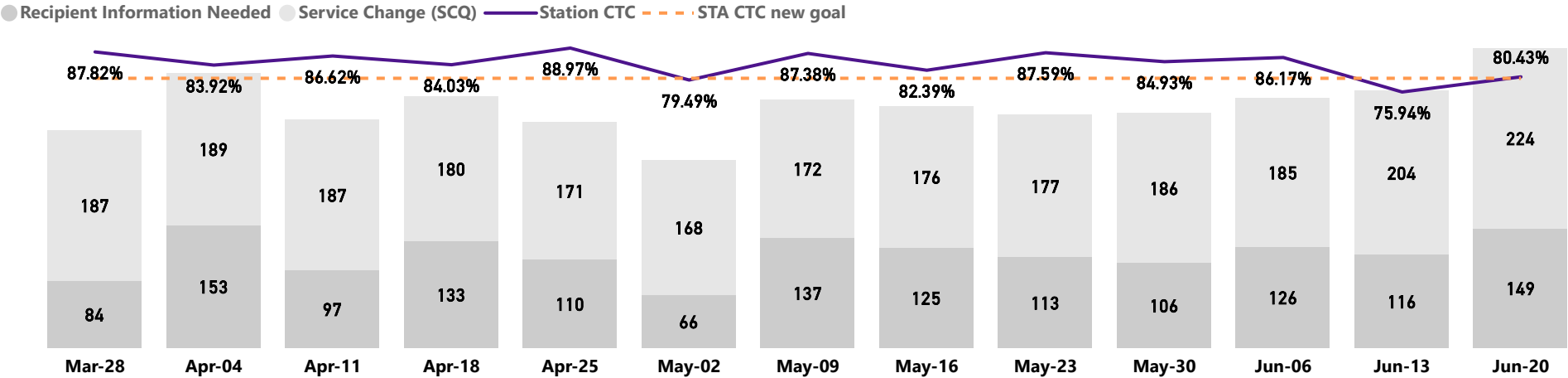
Monthly

Weekly

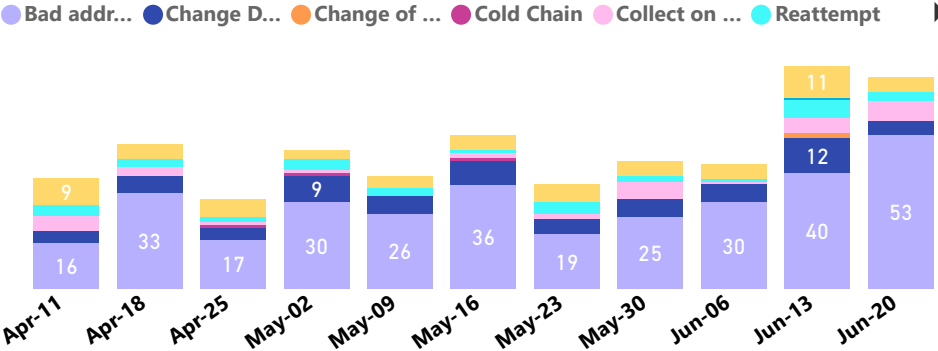
Station CTC - Average Days to Close



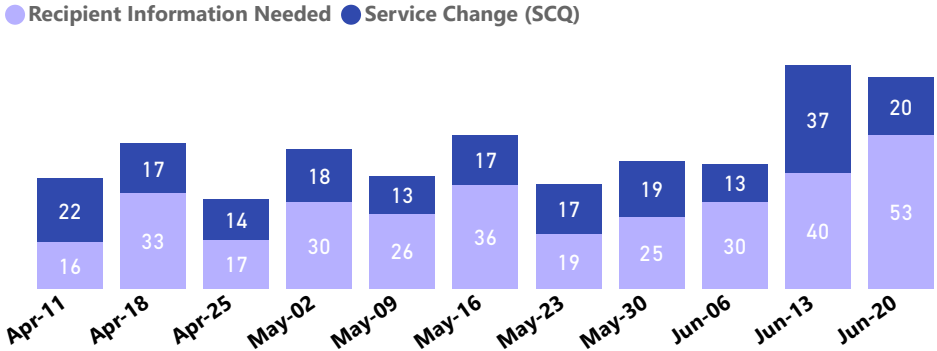
Station CTC - Case Closed in 3 days



Breakdown Failures by Sub-cases



Breakdown Failures by Case Type

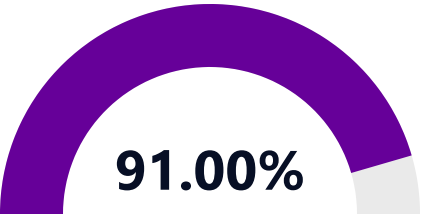


Report View

Monthly

Weekly

% VN REX83 Compliance



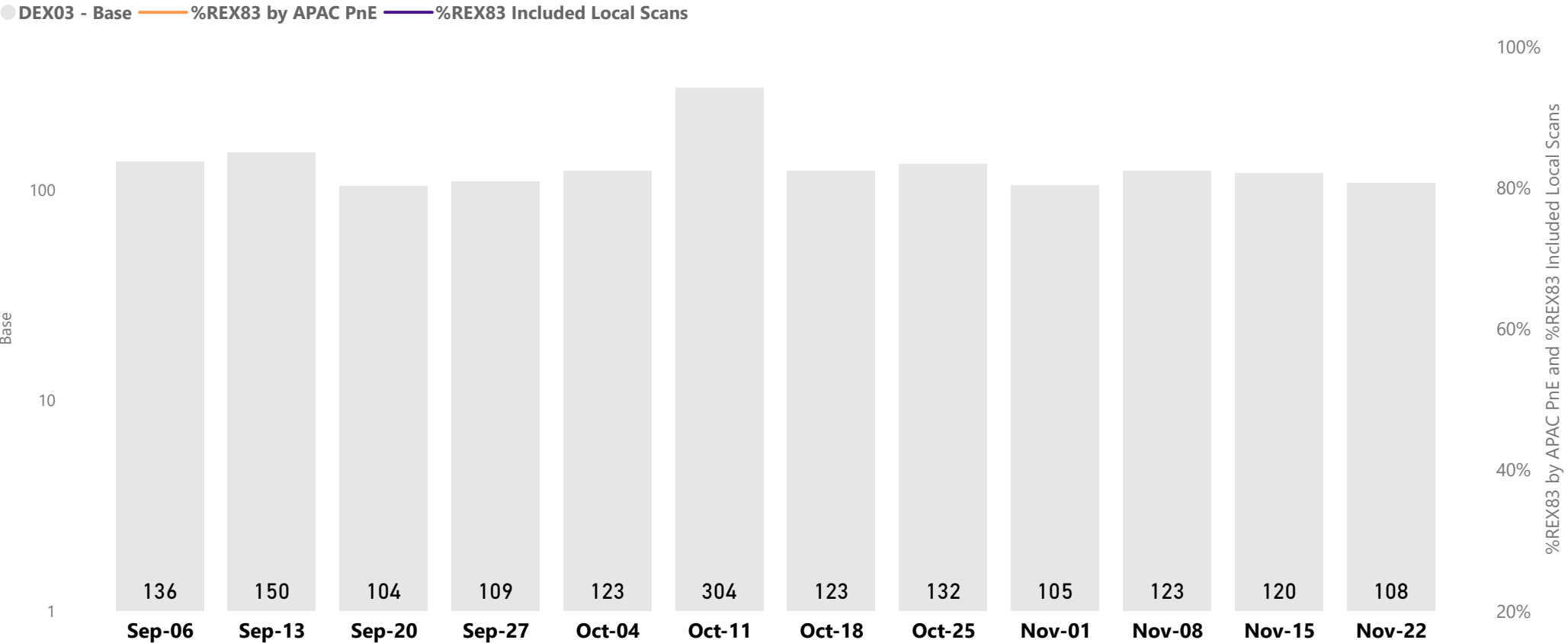
Loc

- Select all
- (Blank)
- DADA
- HANA
- HPHA
- SGN
- SGNA

Applied STAT14-29...

- Select all
- Applied REX
- Domestic Reroute ...
- Missing REX83
- Return/Abandon

DEX03 - REX83 Performance



Failures wt STAT/REX	Mar-24	Mar-31	Apr-07	Apr-14	Apr-21	Apr-28	May-05	May-12	May-19	May-26	Jun-02	Jun-09	Jun-16	Jun-23
Return/Abandon	38	22	29	34	19	25	15	14	25	21	16	16	19	21
Missing REX83	52	137	160	132	31	38	22	34	20	21	27	5	13	6
Domestic Reroute by GSP	24	54	60	63	8	8	3	3	9	5	14	3	3	9
Applied REX			3	3	1	1	6							
Total	114	213	252	232	59	72	46	51	54	47	57	24	35	36