

See discussions, stats, and author profiles for this publication at: <https://www.researchgate.net/publication/360038270>

Human Emotion Detection Using Open CV

Conference Paper · February 2022

DOI: 10.1109/CIPTM54933.2022.9754019

CITATIONS

0

READS

423

5 authors, including:



T. Poongodi

Galgotias University

55 PUBLICATIONS 205 CITATIONS

[SEE PROFILE](#)



Shrddha Sagar

Galgotias University

21 PUBLICATIONS 63 CITATIONS

[SEE PROFILE](#)



Suman Avdhesh Yadav

Amity University Greater Noida

24 PUBLICATIONS 103 CITATIONS

[SEE PROFILE](#)

Some of the authors of this publication are also working on these related projects:



Cyber Security [View project](#)



Component based system implemented with soft computing techniques [View project](#)

Human Emotion Detection Using Open CV

Mallika Srivastav
School of Computer Science and
Engineering
Galgotias University
Greater Noida, India
mallikasrivastav161114@gmail.com

Shrddha Sagar
School of Computer Science and
Engineering
Galgotias University
Greater Noida, India
sagarshraddha@gmail.com

Prakhar Mathur
School of Computer Science and
Engineering
Galgotias University
Greater Noida, India
prakharmathur1807@gmail.com

Suman Avdhesh Yadav
School of Computer Science and
Engineering
Amity University
Greater Noida, India
suman.avdheshyadav@gmail.com

T. Poongodi
School of Computer Science and
Engineering
Galgotias University
Greater Noida, India
tpoongodi2730@gmail.com

Abstract - Face recognition from picture or motion picture could be a standard point in bioscience analysis. This well called the facial detection, contend a vital play in closed-circuit entertainment because it doesn't want the object's sync. As face could be a variable thing having highest degree of frequency change its look, which creates facial recognition a tough downside in tablet display. During this, performance and speed of identification could be a major problem. Main objective of this research is to sight object of interest in real time and to stay chase of constant object supported camera and picture set rule by means of Open CV (a python library) and Python language. The technique includes 3 parts: recognition module, coaching module, identification library.

Keywords: Human Emotion Recognition, Emotion detection, Open CV.

I. INTRODUCTION

Human emotion detection is a technique which is used to distinguish the person's emotion from the motion image or pictures source it without human assistance. In 1960s, face distinguishing was proposed by Woodrow Wilson Bledsoe. Bledsoe proposed a mechanism that could distinguish pictures of face by using what's known as a RAND tablet, a device that people could use to emit electromagnetic rays. Since then, the PC is being continuously upgraded and enhanced, the technology is slowly evolving and are being used most in daily life routine object. It has been utilized largely for criminalist by laws judicial and military jobs [1]. As many of algorithm are brought for emotion detection and emotion recognition which assumed as a milestone. In this research paper, details will be discussed on face detection technique used to detect faces of individuals whose images are saved in the dataset and a model is developed for the evaluation of different dataset. The overview of this system is illustrated.

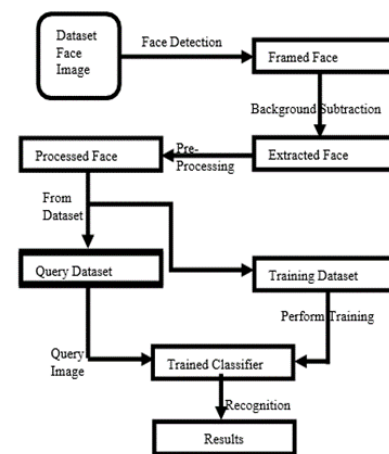


Figure 1. System Overview

II. LITERATURE SURVEY

Many researches had already been analyzed in emotion detection and feature extraction. Some of the important methods are as discussed below:

A. Linear Discriminate Analysis

LDA is a procedure of finding a linear mixture of elements that separate or divide more categories of things or occasion. Line layout can be achieved from the result. A higher amount of pixels are used to represent the emotion on a computer screen [2]. Pre-segmentation Analysis by line is used to minimize traits and make it manageable. The new dimension is a linear mixture of the pixel values that make up the template.

B. Principal Component Analysis

PCA involves an arithmetical process that converts a number of fickle that may be associated with a small number of unconnected variables. Data conflicts are calculated by the first major components and subsequent components cause

further variability. Analyzing the data for testing and making models predicting PCA is a widely used tool. Eigen value calculation of the data matrix covariance or single value matrix data decomposition was performed with the help of PCA. Eigenvector based multi-variate analysis was facilitated with the use of PCA. Existing variations in data are best detailed by exposing the inside anatomy of the raw data which inspect one of the most vital functions.

$$\text{Cov}(x, y) = 1/n \sum_{i=1}^n (x_i - \bar{x})(y_i - \bar{y}) \quad (1)$$

Covariance Formula

C. Hidden Markov Model

The Markov Hidden Model (HMM) are mathematical model utilized to elaborate the emergence of tangible situation based on interiors, which are not straightly in view. The examine situation is known the 'sign' and is a sub-element of the 'status' [2]. Markov's hidden models are best known for their effectiveness in the care of temporary patterns such as long para, written article, touch examine, marking part of article, partial extraction and bioinformatics.

III. PROBLEM DEFINITION

Human emotion detection is important in describing human emotions in programs that as the intelligence human interface and conversation, moving pictures, videoconference and live animation from animated pictures. There are many system models introduced for artificial based examine of facial pictures [2, 7, 4]. Between, Eigen's facial expression, first proposed by Sirovich and Kirby [1, 9] to include facial code that was accepted by Turk and Pentland for fragmentation removes key local or international "facial motives" in sight. The distinguishing features of this method are: eigenvector displays statistical features of independent face images; they captured many "signatures" of the earth's surface and, therefore, were tolerant and protected in a variety of places. Because facial recognition is often subject to various changes in the look of angles and hair as well as slight closure and not clearly image. Eigen's facial features are more computer-based and biologically sound than other modeling methods based on finding local visual characteristics and presentation of facial model by geometric measurements of those characteristics, for example geographic and eye size, nose and the mouth and its distance [3].

Eigen face features also provides an attractive way to transfer coded images to networks. However, there is a basic problem with present model of Eigen face. The current models of Eigen's face see only one-dimensional images taken at a narrow viewing angle, usually front-facing. This greatly reduces its durability and performance. For example, three face-to-face pictures of the similar face (i.e. one person) will probably be recognized as by dissimilar categories if the viewing non identical is big.

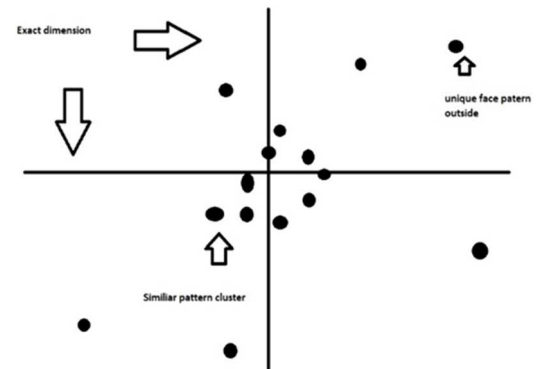


Figure 2: The different face space and with different view angles.

IV. PROPOSED TECHNIQUE

Object Detection using Har feature-among deluge segments is an better way to find an object suggested by Paul Viola and Michael Jones in their paper, "Rapid Object Detection uses the Boosted Cascade of Simple Features" in 2001. It is a system-based learning method where cascade activity is trained from many good and bad pictures. Here we will perform on human emotion recognition. Startingly, the algo requires a lot of +ve emotion specific images (face images) and -ve emotion specific images (face images) to train the distinguisher.

Then required to remove the characteristics from it. In present case, the Har features displayed in picture below are used. They are like our convolutional kernel. Each element is the same number achieved by neglecting the total number of pixels under a cream rectangle from a pixel's dot under a grey rectangle.

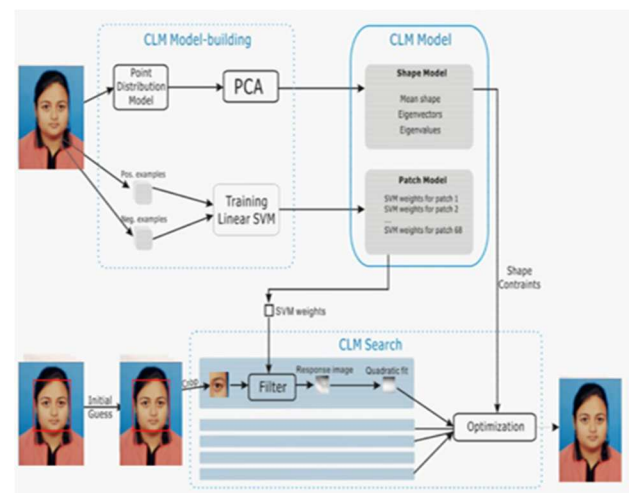


Figure 3. PCA Working

Now, every permuted shape and geographic of each kernel are utilized to compute many characteristics. Every characteristic compute, we require to search the addition of

the pixels under cream and grey rectangles. To compute it, they joined pics [3]. However, enlarge your picture, it minimizes the computation of a pixel to a function including just 4 pixels. It reduces the time. But these all the characteristics we computed, most of them are unnecessary. For example, consider the picture downside. The above line display two nice characteristics. The firstly selected characteristics look too specified on an area where the eye region is generally darkest than the nose, cheek region.

The secondly option selection depends at fact these eyes are darkest as the viaduct of the nose. And equal box at the cheeks and anywhere else are not important. We select the better characteristics for 190000+ characteristics with AdaBoost. In this case, we apply each element to all training images. In each case, they have seized it, despite obstacles we can scarcely imagine. "Surely, there would be mistakes or incorrect classification. We choose characteristics that have a least mistake ratio, which consider these were the most accurate characteristics that distinguish different facial expression in the images. Every picture is result's a same weight at the starting [4]. By every subdivision, the weight of the improperly separated pictures increases. Then the repeated procedure is done and new mistake ratio and new weights are computed. The procedure is going till the accurate accuracy or mistake level is reached or the needed number of characteristics are obtained.

The last category was the weight of those loose categories. It was known loose due to it alone cannot separate the picture, but altogether with different it forms a solid separator. The research states that even 300 characteristics give 85% accuracy. Those end set has about 7000 characteristics. So now you took a picture. Take each window 24x24 [4]. Use 6000 features in it. Check the face or not. In an image, a large part of the image is not a facial area. It was therefore the good plan to have an easy way crosscheck that the box was not a surface area. It not, discard if in one shot, and do not reconsider. Apart, concentration on area where these may be a face. In these, we expense a lot of time looking at potential area. In this they brought the idea of Cascade of Classifiers. Apart or using all 7000 elements in single window, the elements are clubbed into various dividing sections and applied individually. If the box fails in the firstly step, rejected that. We do not use rest of it. If this pass, use the secondly element of the characteristics and use the process. The box that go through every the sections is the facial area.

Projected measurement vector

$$p = Av \quad (2)$$

According to variance formula,

$$\sigma_v^2 = \frac{1}{n} \sum_{i=1}^n (p_i - \bar{p})^2 = \frac{1}{n} \sum_{i=1}^n p_i^2$$

$$(\text{From } (\bar{p}^2) = \frac{1}{n} \sum_{i=1}^n p_i) \sigma_v^2 = \frac{1}{n} ||p||^2 \quad (3)$$

Combining equation 2 and 3, we get ,

$$\sigma_v^2 = \frac{1}{n} \|A_v\|^2 \quad (4)$$

$$v \cdot w = v^T \cdot w \quad (5)$$

Combining equation 4 and 5 , we get ,

$$\begin{aligned} \frac{1}{n} \|A_v\|^2 &= \frac{1}{n} (Av)^T Av \\ &= \frac{1}{n} (v^T A^T Av) \end{aligned}$$

(from transpose properties)

$$\begin{aligned} &= \frac{1}{n} (v^T C v) \\ &= v^T C v \\ &= v^T \lambda v \end{aligned}$$

(from eigenvector definition)

$$= (\lambda v^T v)$$

(from Associativity of scalar multiplication)

$$\frac{1}{n} \|A_v\|^2 = \lambda \quad (6)$$

Combining equation 4 and 6, we get,

$$\sigma_p^2 = \lambda$$

Proving lemma 1, confirm that the removing of eigen vector with 0, eigen value would not be overripe.

V. RESULT DISCUSSION AND ANALYSIS

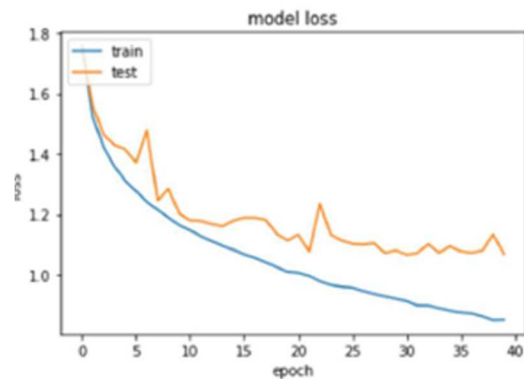


Figure 4. Mean Square Error or drop per epoch.

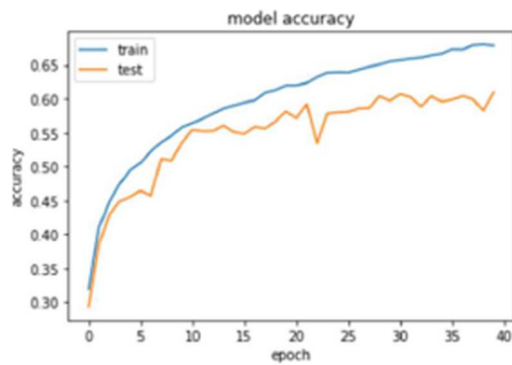


Figure 5. Model Accuracy per epoch.

Fig.4. detailed about training loss versus Validation Loss, greater the drop, mean square error gives the less pattern, therefore, the validation drop would be greater graph. The scene of experimental give us good outcome about model accomplishment of MSE data display declining as the epoch increases. Other graph in fig 5, accuracy of model was suggested growing value from the starting of the procedure, it means, little the mean square error, so we could get the higher accuracy value of the model.

VI. CONCLUSION

We were able to successfully implement the above discussed idea and have a working model of Face Emotion Detection. Is the developed model this can detect the person face expression in real time [5]. In this section a detailed experiment compare of the different human emotion recognition algo had shown. The different method metrics for the observation of the conclusion are accurate, precision, detection ratio and wrong recognition rate. Accuracy displayed the proportion of right conclusion, both true positive and true negative.

For easy, the human emotion detection shown in this research is Eigen faces using grayscale pictures. This research describe how simply is to change colorful picture to black and white (also known as 'grayscale'), and after to applied Histogram Equalization as a easiest methodology of automatically normalizing the brightness and contrast of our emotion pictures [5]. For good conclusion, we can apply color human emotion detection (generally with colored histogram fitting in HSV or any different color space instead of RGB), or use additional computing levels that is edge enhancement, contour recognition, motion recognition, etc. This code changes the image size to normal size, but this may convert the appearance of the picture scale. In is defined as how you can change the image size while maintaining the same standard appearance. Open CV uses a human emotion detection called the Har Cascade classifier. When a photo is provided, which may appear in a folder or moving picture, the emotion scanner scans every image area and detect it as "Happy" or "Sad" Separation takes a fixed face scale, says 50x50 pixels [6]. Since the face in the picture may be smaller

or larger, you divide it into sections and run over the image a few times, in order to find the face in the width of the scales. This can look like a large number of computing, but regards to algorithmic techniques, described in the sidebar, segmentation is much faster, even if used on a few scales. The separator utilizes information stored in an XML file to determine how we can split the location of each image.

REFERENCES

- [1] Revathy, N., & Guhan, T. (2012). Face recognition system using back propagation artificial neural networks. *International Journal of Computer Science and Information Technology*, 11, 68-77.
- [2] Turk, M. A., & Pentland, A. P. (1991, January). Face recognition using eigenfaces. In *Proceedings. 1991 IEEE computer society conference on computer vision and pattern recognition* (pp. 586-587). IEEE Computer Society.
- [3] Rady, H. (2011). Face Recognition using Principle Component Analysis with Different Distance Classifiers. *IJCSNS International Journal of Computer Science and Network Security*, 11(10), 134-144.
- [4] Ahmad, F., Najam, A., & Ahmed, Z. (2013). Image-based face detection and recognition:" state of the art". *arXiv preprint arXiv:1302.6379*.
- [5] Khan, S., Akram, A., & Usman, N. (2020). Real Time Automatic Attendance System for Face Recognition Using Face API and OpenCV. *Wireless Personal Communications*, 113(1), 469-480.
- [6] Goyal, K., Agarwal, K., & Kumar, R. (2017, April). Face detection and tracking: Using OpenCV. In *2017 International conference of Electronics, Communication and Aerospace Technology (ICECA)* (Vol. 1, pp. 474-478). IEEE.
- [7] De Silva, L. C., Miyasato, T., & Nakatsu, R. (1997, September). Facial emotion recognition using multi-modal information. In *Proceedings of ICICS, 1997 International Conference on Information, Communications and Signal Processing. Theme: Trends in Information Systems Engineering and Wireless Multimedia Communications* (Cat. (Vol. 1, pp. 397-401). IEEE.
- [8] Ninaus, M., Greipl, S., Kiili, K., Lindstedt, A., Huber, S., Klein, E., ... & Moeller, K. (2019). Increased emotional engagement in game-based learning—A machine learning approach on facial emotion detection data. *Computers & Education*, 142, 103641.
- [9] Miyakoshi, Y., & Kato, S. (2011, March). Facial emotion detection considering partial occlusion of face using Bayesian network. In *2011 IEEE Symposium on Computers & Informatics* (pp. 96-101). IEEE.
- [10] Ahmad, F., Najam, A., & Ahmed, Z. (2013). Image- based face detection and recognition:" state of the art". *arXiv preprint arXiv:1302.6379*.
Facial emotion detection to assess Learner's State of mind in an online learning system. In *Proceedings of the 2020 5th International Conference on Intelligent Information Technology* (pp. 107-115).
- [11] Gupta A., Gupta M., Chaturvedi P. (2020) Investing Data with Machine Learning Using Python. In: Kapur P.K., Singh O., Khatri S.K., Verma A.K. (eds) Strategic System Assurance and Business Analytics. Asset Analytics (Performance and Safety Management). Springer, Singapore. https://doi.org/10.1007/978-981-15-3647-2_1.
- [12] Sharma, S., Mishra, V.M. Development of Sleep Apnea Device by detection of blood pressure and heart rate measurement. *Int J Syst Assur Eng Manag* 12, 145–153 (2021). <https://doi.org/10.1007/s13198-020-01041-3>.