




Observed network




Fitted genotype layer



Fitted phenotype layer



Fitted correlation



None Genotype Phenotype Both

Type of connection



0.0

0.5

1.0

Probability



-0.5

0.0

0.5

Correlation