

ECOMMERCE SALES DASHBOARD

ConsumerCorporateHome Office

20212022

Clear all slicers

YTD Sales

\$11.53M

▼ -0.83%



YTD Profit

\$1.34M

▲ 4.50%



YTD Qty

107.22K

▼ -7.29%



YTD Profit margin

11.58%


▲ 5.37%



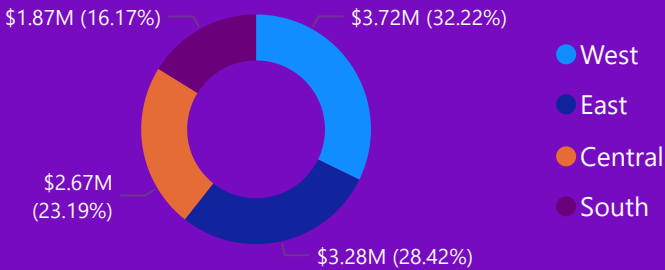
Sales by category

category_name	YTD SALES	PYTD Sales	YOY Sales	Trend
Office Supplies	\$6.9M	7.0M	-1.22%	▼
Technology	\$2.1M	2.1M	-1.37%	▼
Furniture	\$2.5M	2.5M	0.73%	▲

Top 5 Product by YTD Sales

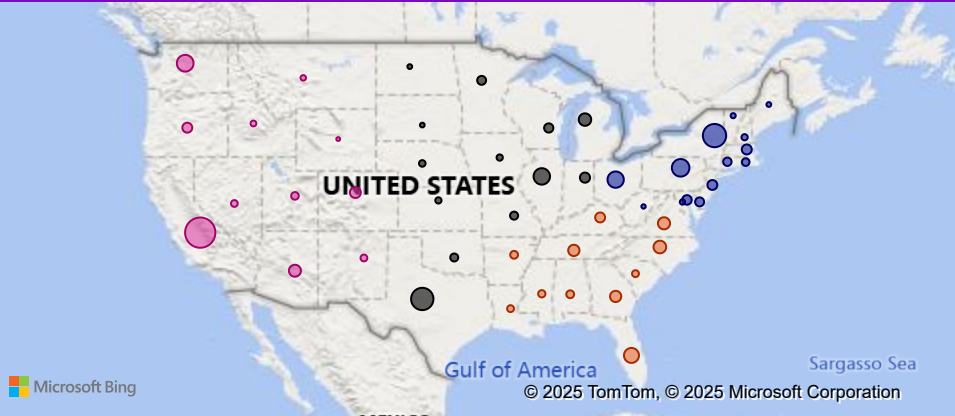


YTD Sales by Region




Sales by state

customer_region ● Central ● East ● South ● West



Bottom 5 Product by YTD Sales



YTD Sales by Shipping Type

