

Overview

Products

Month\_name

All

category

All

817.86K

Revenue

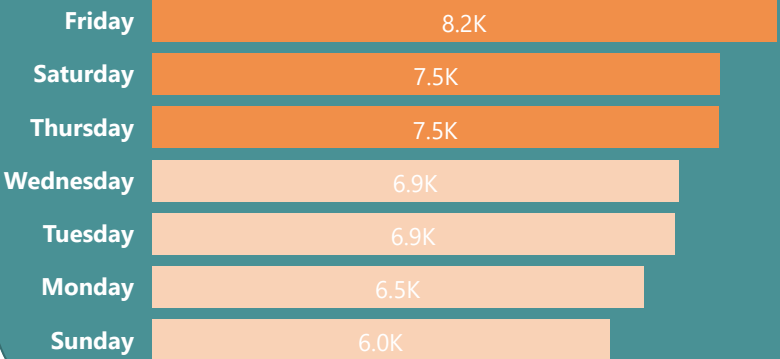
49574

Total sold

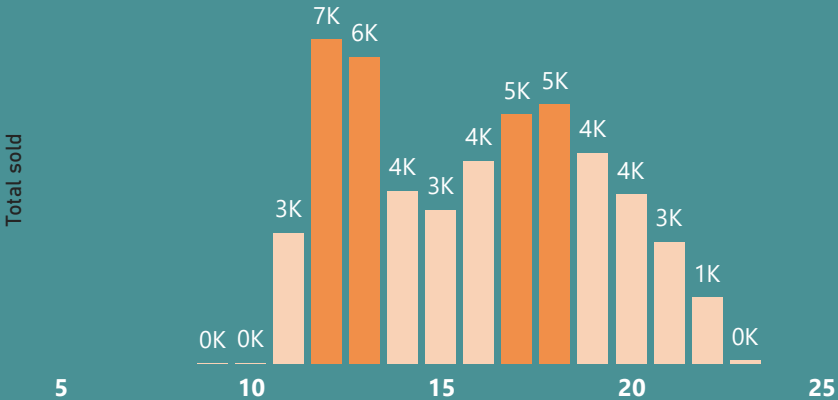
Businest Day

Friday

Total sold by Day\_Week\_Name



Total sold by Hours



Day_Week_Name	9	10	11	12	13	14	15	16	17	18	19	20	21	22	23	Total
Friday			192	415	413	221	190	258	344	387	340	319	268	180	11	3538
Monday		1	226	398	331	182	192	247	317	303	235	174	134	53	1	2794
Saturday		1	85	222	260	225	235	294	325	388	371	328	265	147	12	3158
Sunday		1	95	210	261	214	222	278	322	324	281	197	147	70	2	2624
Thursday		3	214	434	438	233	228	289	376	361	270	217	114	60	2	3239
Tuesday	1		188	421	371	196	191	295	309	301	274	214	131	81		2973
Wednesday		2	231	420	381	201	210	259	343	335	238	193	139	72		3024
Total	1	8	1231	2520	2455	1472	1468	1920	2336	2399	2009	1642	1198	663	28	21350

## Overview

## Products

Month\_name

All

category

All

Best Selling Product

The Barbecue Chicken Pizza

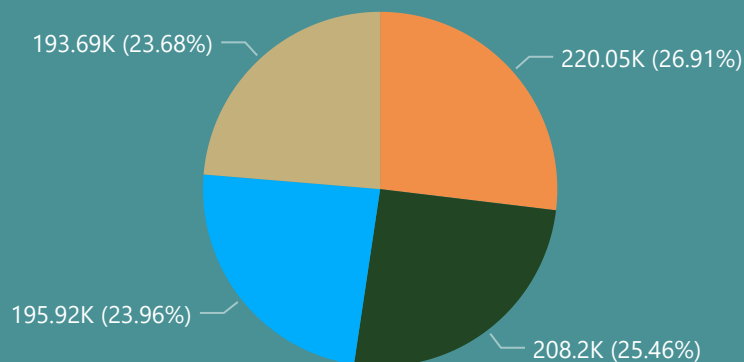
25.56K

Avg of Product

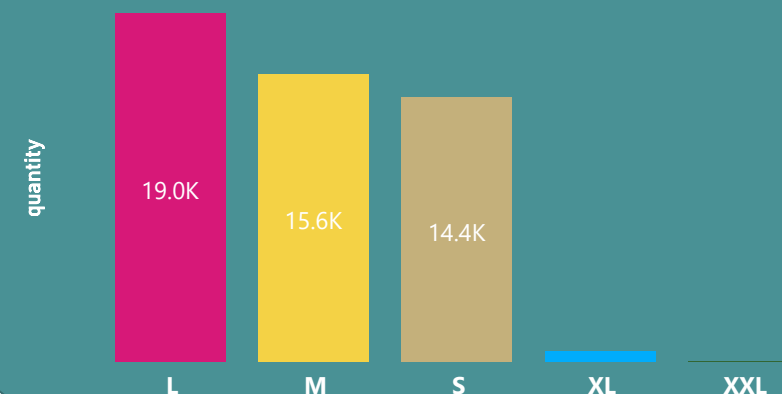
16.82

Avg of Order

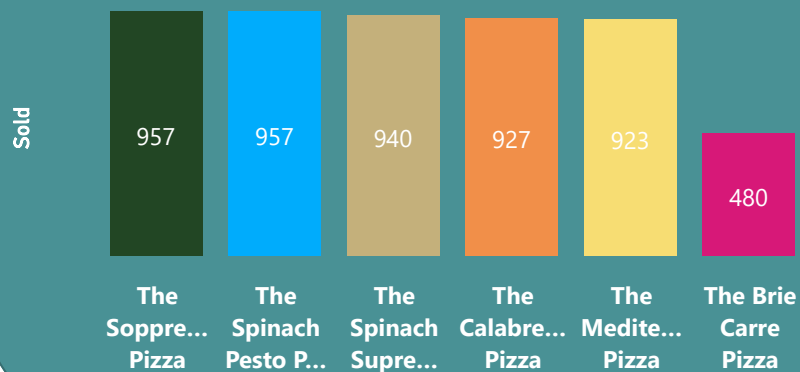
Revenue by Category



Sizes are sold in quantities



Top 5 worst selling products



Top 5 best selling products

