


Project	 SwagLab
Folders	📁 1 (total)
Cases	📄 8 (total)

📁 SwagLab (1)

📄 Checkout - ID: 8

☑ Active

Template

Case (steps)

Priority

☒ Normal

Tags

🏷 8

Description

User can order products and return to product listing page.

Steps

1

User is on product listing page

Expected

User is on product listing page

2

Click on button add to cart (Sauce Labs Backpack)

Expected

User can click on add to cart and see that product is added to shopping cart

3

Click on shopping cart button

Expected

User can click on shopping cart button

4

User is on product detail page

Expected

User is on product detail page

5

Click on checkout button

Expected

User can click on checkout button

6

User is on Checkout Information Page

Expected

User is on Checkout Information Page

7 Enter valid username, password and zip code

Expected

User can enter valid username, password and zip code

8 Click on continue button

Expected

User can click on continue button

9 User is on Checkout overview page

Expected

User can see Checkout overview page with chosen product

10 Click on finish button

Expected

User can click on finish button

11 User is on Checkout complete page

Expected

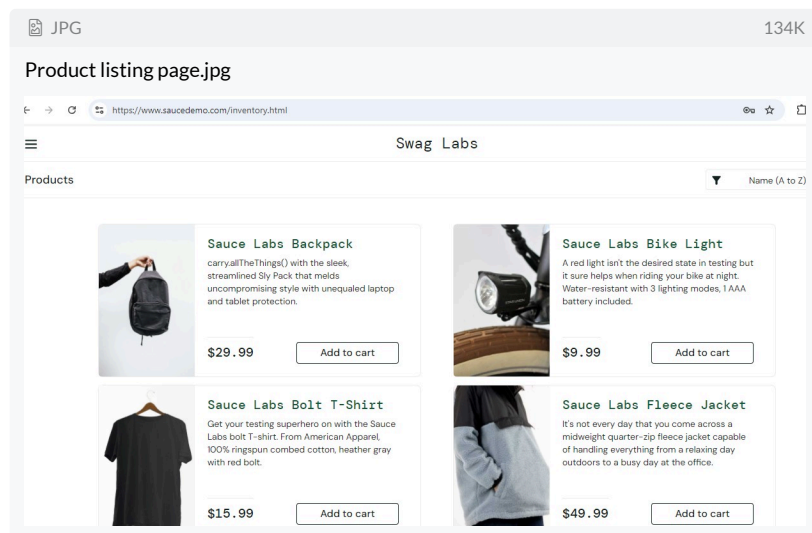
User can see Checkout complete page and message:Thank you for your order!

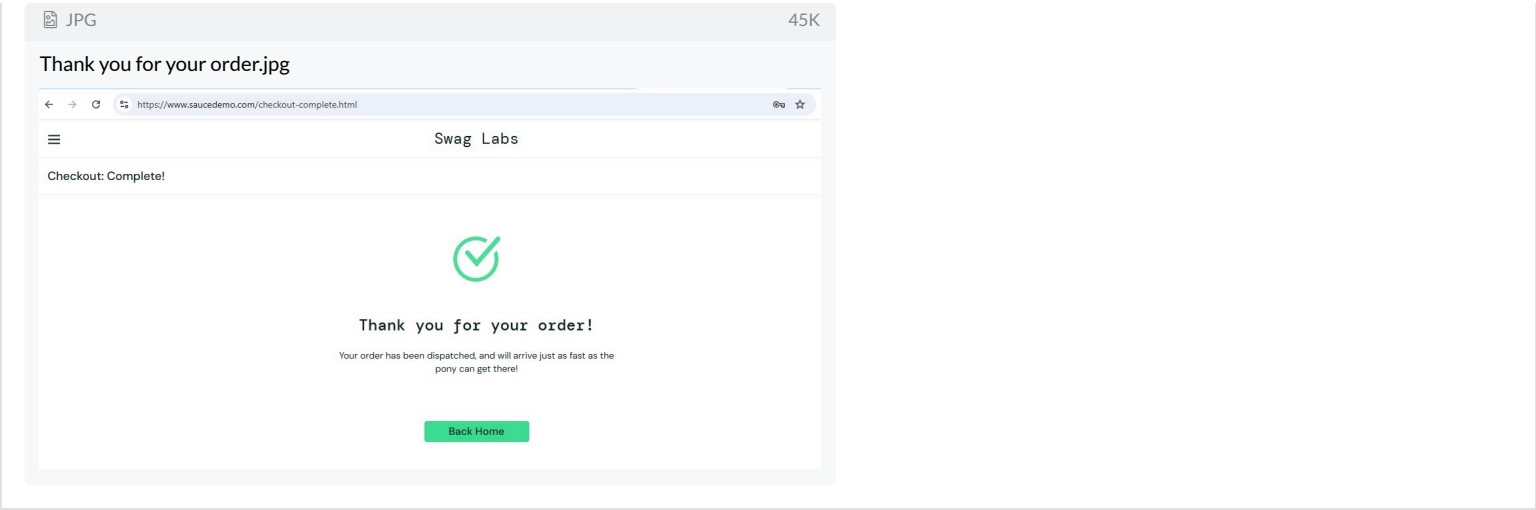
12 Click on back home button

Expected

User can click on back home button and it returns us on product listing page

Attachments





11/06/2024 5:39 pm (UTC-05:00)

