

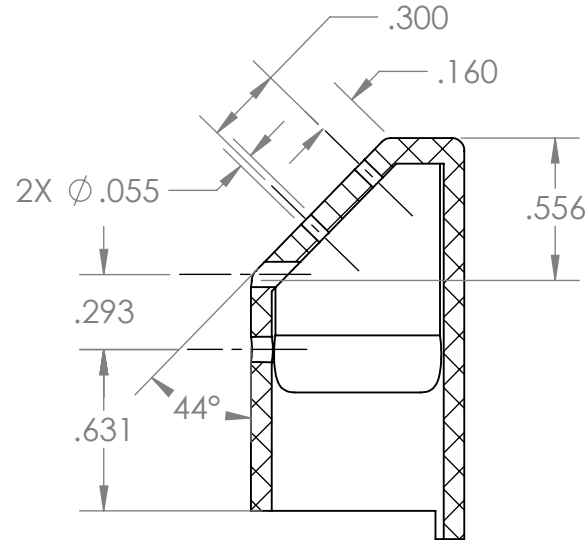
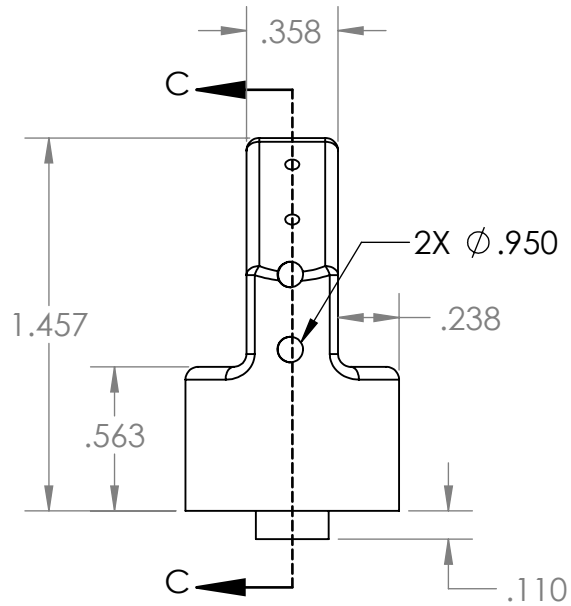
B

B

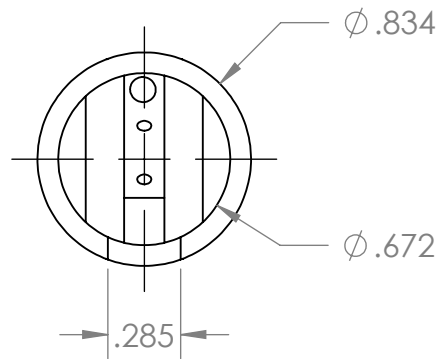
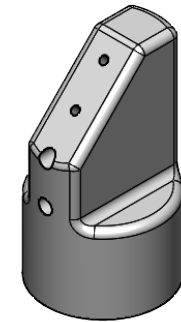
A

A

NOTE:  
1. ALL FILLETS .050  
2. SHELL .100



SECTION C-C  
SCALE 1 : 0.75



UNLESS OTHERWISE SPECIFIED:

DIMENSIONS ARE IN INCHES  
TOLERANCES:  
FRACTIONAL  $\pm 1/16$   
ANGULAR: MACH  $\pm .5$  BEND  $\pm 1$   
TWO PLACE DECIMAL  $\pm .03$   
THREE PLACE DECIMAL  $\pm .01$

INTERPRET GEOMETRIC  
TOLERANCING PER: ANSY4.5

MATERIAL

ABS

FINISH

NONE

DO NOT SCALE DRAWING

DRAWN

NAME

D.M.

DATE

4/15/23

CHECKED

ENG APPR.

MFG APPR.

Q.A.

COMMENTS:

D.M. ENGINEERING

TITLE:

NOZZLE PART

SIZE

A

DWG. NO.

SPKL-004

REV

-

SCALE: 1:0.75

WEIGHT: 0.010

SHEET 1 OF 1

PROPRIETARY AND CONFIDENTIAL

THE INFORMATION CONTAINED IN THIS  
DRAWING IS THE SOLE PROPERTY OF  
D.M. ENGINEERING. ANY REPRODUCTION  
IN PART OR AS A WHOLE WITHOUT THE  
WRITTEN PERMISSION OF D.M.  
ENGINEERING IS PROHIBITED.

NEXT ASSY

USED ON

APPLICATION

2

1