

Credit Card Financial Report

56.5M

Sum of Revenue

45.5M

Sum of Total Trans Amt

8M

Sum of Interest_Earned

667.2K

Sum of Total_Trans_Ct

Card_Category	Sum of Revenue	Sum of Interest_Earned	Sum of Total_Trans
Platinum	1135608	161629	92
Gold	2533682	384755	209
Silver	5659109	821923	464
Blue	47188612	6614173	3784
Total	56517011	7982480	4553

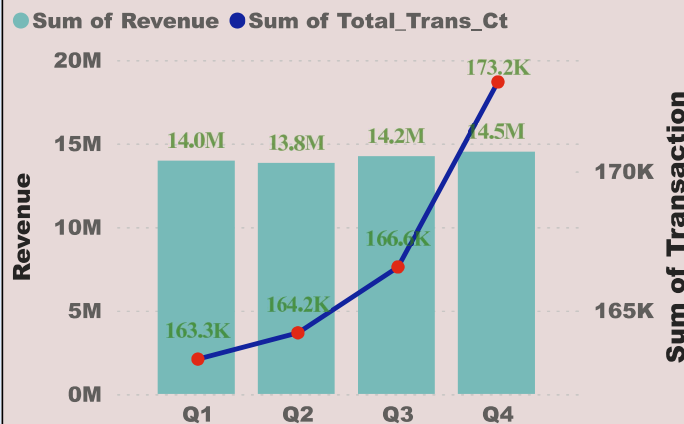
Q4

Q3

Q2

Q1

Qtr Revenue & Transac Count



Week_Start_Date

All

F

M

Gold

Silver

Blue

Platinum

Low

743M

Med

743M


High

742M

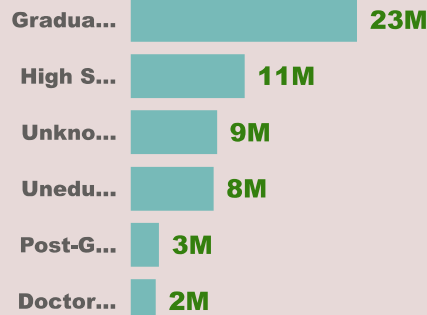
Sum of Revenue by Use Chip



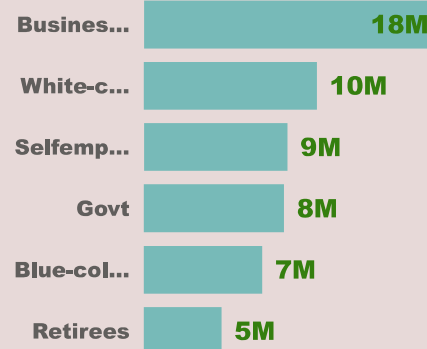
Sum of Revenue by Exp type



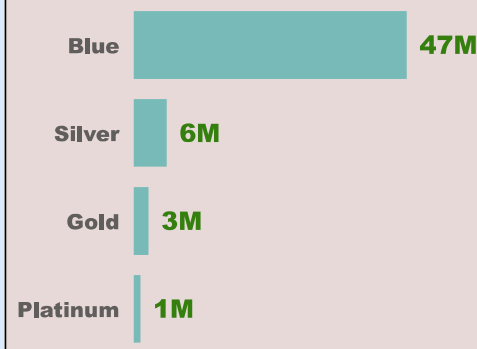
Sum of Revenue by Education type



Sum of Revenue by Cust Job type



Sum of Revenue by Cust Acq Cost



Credit Card Customer Report

Q4

Q3

Q2

Q1

Week_Start_Date

All

56.5M

Sum of Revenue

45.5M

Sum of Total Revenue

588M

Sum of Income

3.19

Average of Customer

M

30.93M

F

25.59M

Gold

Silver

Blue

Platinum

Swipe

743M

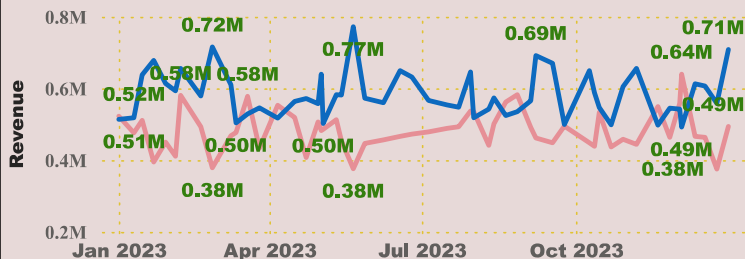
Online

741M

Chip

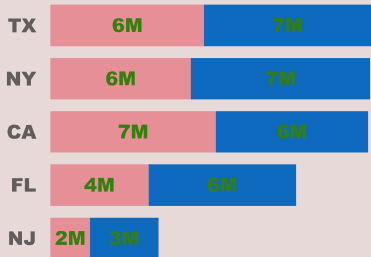
740M

Revenue vs Gender




Customer_Job	Sum of Revenue	Sum of Income	Sum of Interest_Earned
Blue-collar	7040606	73516911	96775
Businessman	17697472	190350431	258460
Govt	8335534	90834727	118223
Retirees	4617448	49619308	64169
Selfemployed	8542826	77659931	114151
White-collar	10283124	105618475	146469
Total	56517011	587599783	798248

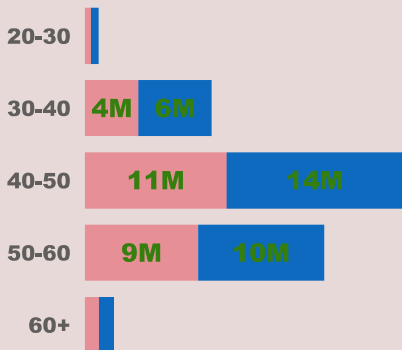
Sum of Revenue by Top 5 State



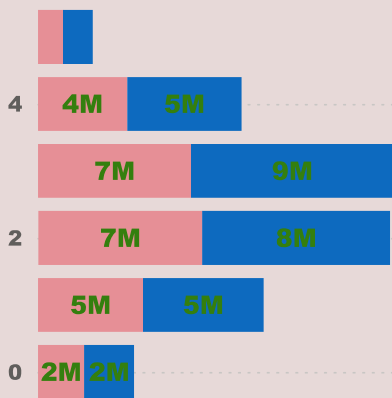
Sum of Revenue by Income Group



Sum of Revenue by Age Group



Sum of Revenue by Dependent Count



Sum of Revenue by Marital Status

