



# Pizza Sales Dashboard

Pizza\_category ▼  
All ▼

Home

Best & Worst Seller

BUSIEST DAY & TIME

DAYS

Orders are highest on weekend evenings

MONTHLY

There are maximum orders in Jan & Jul

SALES  
PERFORMANCE

CATEGORY

Classic category contributes to maximum

SIZE

Large size pizza contributes to maximum

817.86K

Total Revenue

38.31

Avg Order Value

49574

Total Pizza Sold

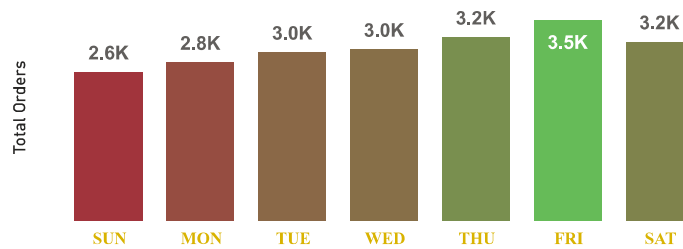
21350

Total Orders

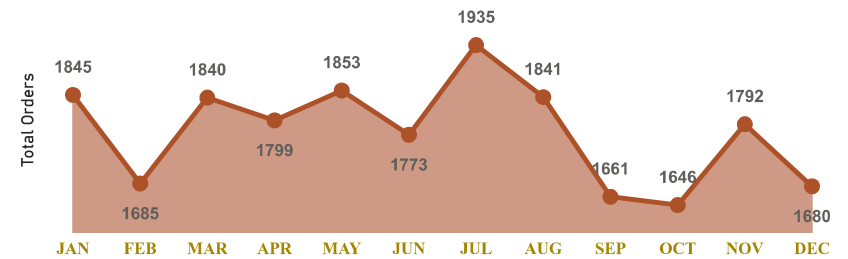
2.32

Avg Pizza Per Order

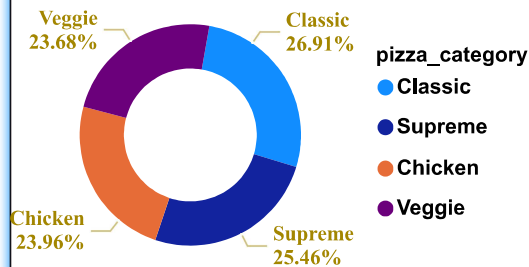
Daily Trend for Total Orders



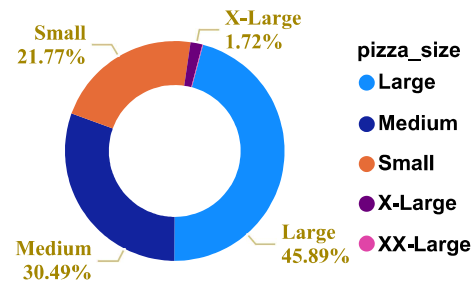
Monthly Trends For Total Orders



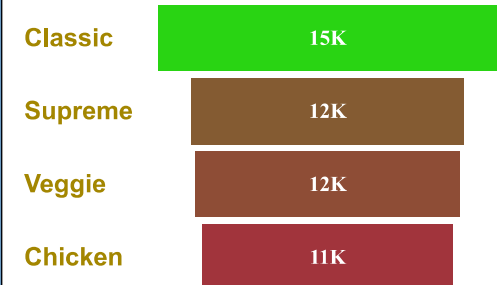
% of Sales by Pizza Category



% of Sales by Pizza Size



Total Pizza Sold by Pizza\_Category





# Pizza Sales Dashboard

Pizza\_category ▼  
All ▼

Home

Best & Worst Seller

## BEST SELLERS

### REVENUE

Thai Chicken Pizza  
contributes maximum

### TOTAL ORDERS

The Classic Deluxe Pizza  
contributes maximum in  
quantities & orders

## WORST SELLERS

### REVENUE

The Brie contributes  
minimum

### TOTAL ORDERS

The Brie contributes  
minimum in quantities &  
total orders

817.86K

Total Revenue

38.31

Avg Order Value

49574

Total Pizza Sold

21350

Total Orders

2.32

Avg Pizza Per Order

### Top 5 Pizzas by Revenue



Total Revenue

### Top 5 Pizzas by Quantity




Total Pizza Sold

### Top 5 Pizzas by Total Orders



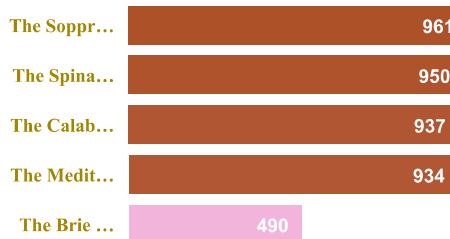
Total Orders

### Bottom 5 Pizzas by Revenue



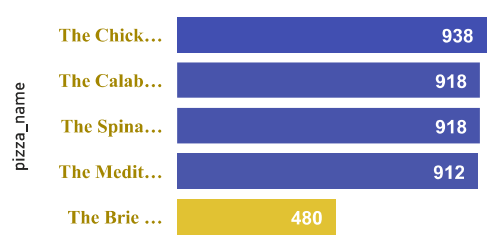
Total Revenue

### Bottom 5 Pizzas by Quantity



Total Pizza Sold

### Bottom 5 Pizzas by Total Orders



Total Orders