

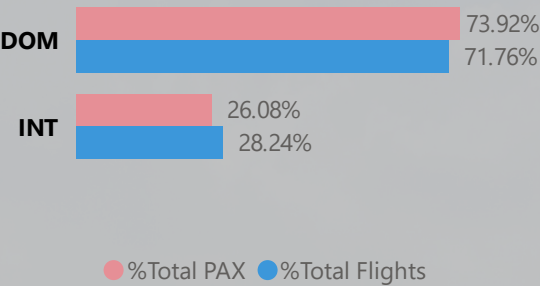
TOTAL FLIGHTS

5M

TOTAL PAX

726M

FLIGHT PERCENTAGE

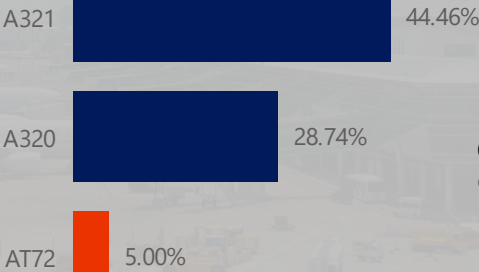


MOST FREQUENT ROUTE

SGN-HAN

SIN-SGN

TOTAL FLIGHTS BY YEAR



FLEET OVERVIEW

% OF ACTYPE

MARKET SHARE



AIRCRAFT
MOVEMENTS

689.35K

TOTAL
PASSENGERS

110M

TOTAL CARGO
(TONS)

1M

TOTAL
ORIGINS

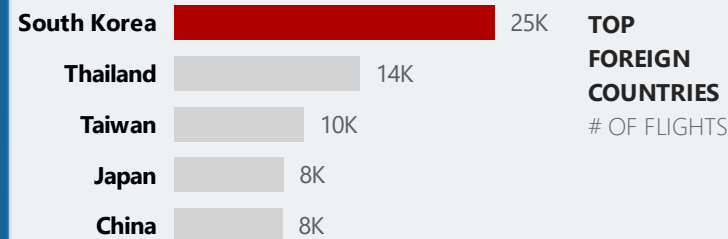
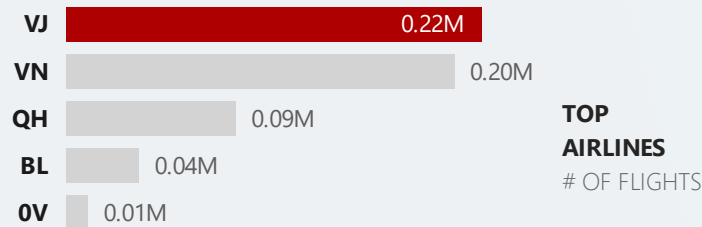
294

TOTAL
COUNTRIES

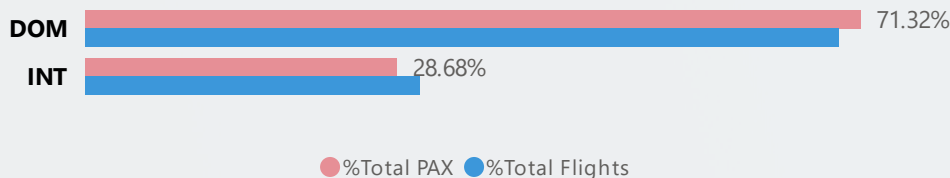
75

TOTAL
AIRLINES

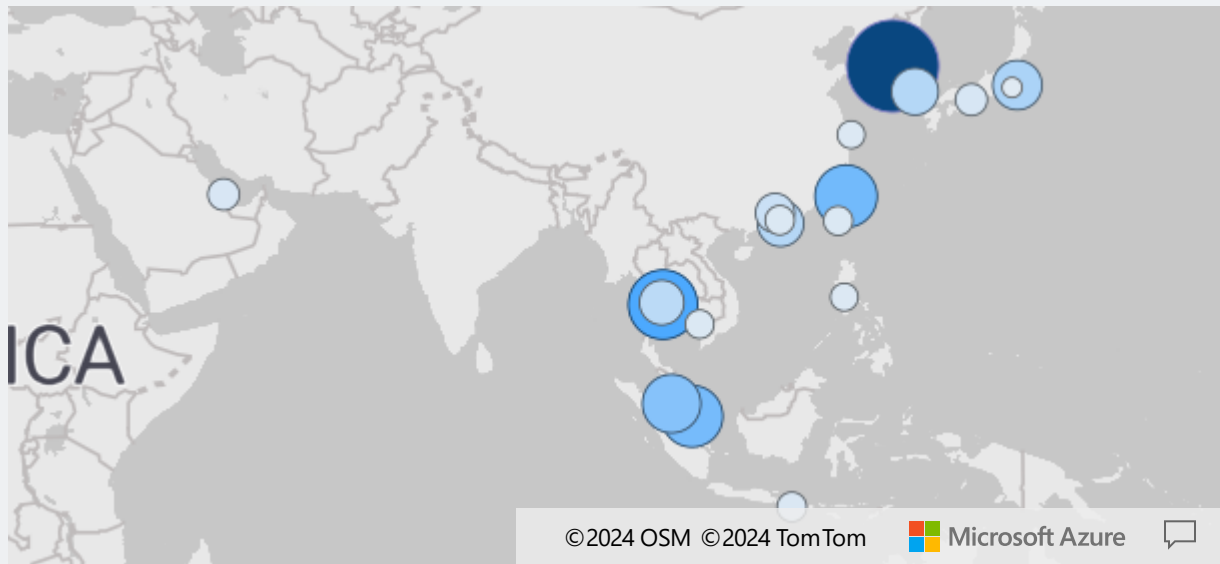
115



FLIGHT PERCENTAGE




INTERNATIONAL ORIGINS



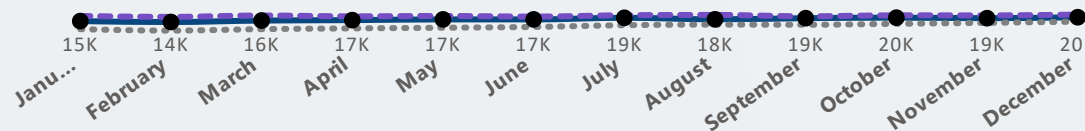
FLIGHTS PER MONTH

Total Flights Total Flights P.Y Total Flights 2019

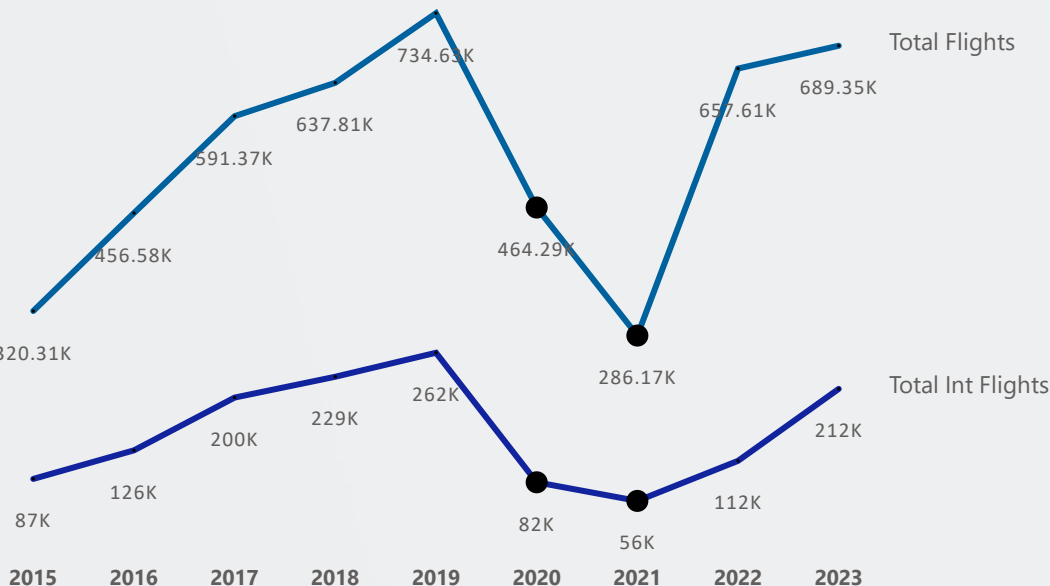


INT FLIGHTS PER MONTH

Total Int Flights Total Int Flights P.Y Total Int Flights 2019




FLIGHTS PER YEAR



Route	Airline	Origin	Type	Total Flights	Total PAX
HAN-SGN	VJ	Vietnam	DOM	15.05K	3064.47K
SGN-HAN	VN	Vietnam	DOM	14.97K	3610.64K
HAN-SGN	VN	Vietnam	DOM	14.93K	3527.19K
SGN-HAN	VJ	Vietnam	DOM	14.89K	3055.81K
DAD-SGN	VN	Vietnam	DOM	9.08K	1640.09K
SGN-DAD	VN	Vietnam	DOM	9.08K	1516.68K
HAN-DAD	VN	Vietnam	DOM	8.94K	1519.65K
DAD-HAN	VN	Vietnam	DOM	8.93K	1483.83K
HAN-SGN	QH	Vietnam	DOM	6.90K	1149.20K
SGN-HAN	QH	Vietnam	DOM	6.88K	1146.35K
SGN-DAD	VJ	Vietnam	DOM	6.39K	1153.20K
DAD-SGN	VJ	Vietnam	DOM	6.36K	1202.68K
Total				689.35K	110161.33K

Ngày Cập Nhật
2023-12-30

AIRLINE 
VJ

YEAR 
2023

AIRCRAFT
MOVEMENTS

215.08K

TOTAL
PASSENGERS

39M

TOTAL CARGO
(TONS)

129K

TOTAL
ORIGINS

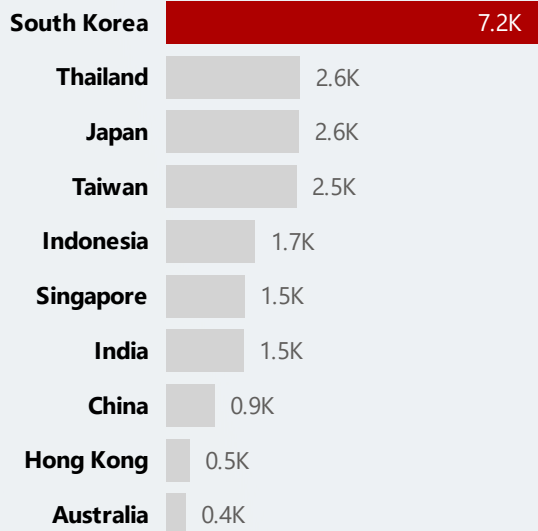
106

TOTAL
COUNTRIES

20

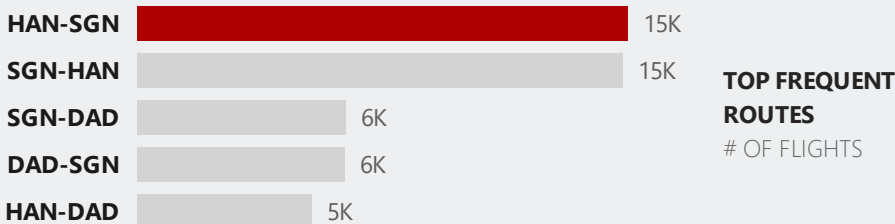
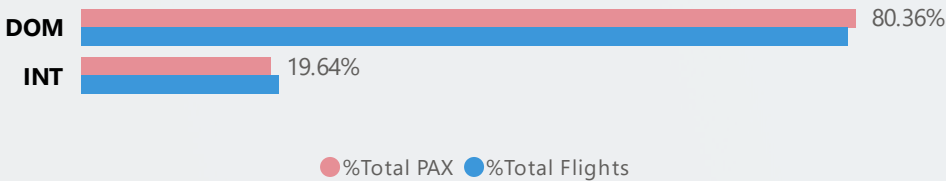
INT CARRIER
RANKING

1

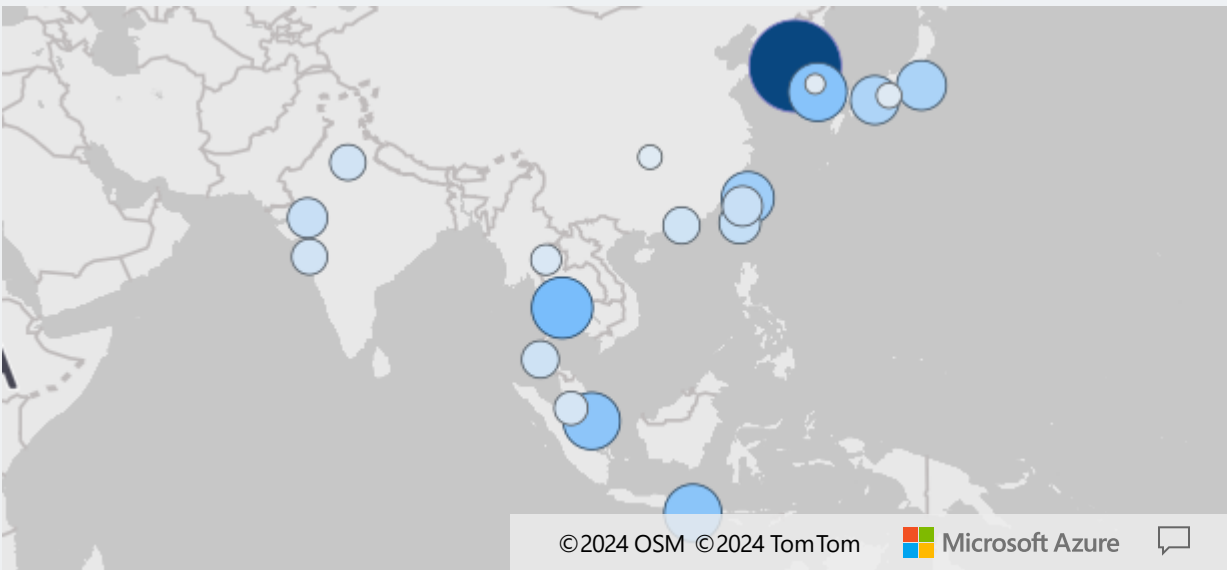


TOP FOREIGN
COUNTRIES
OF FLIGHTS

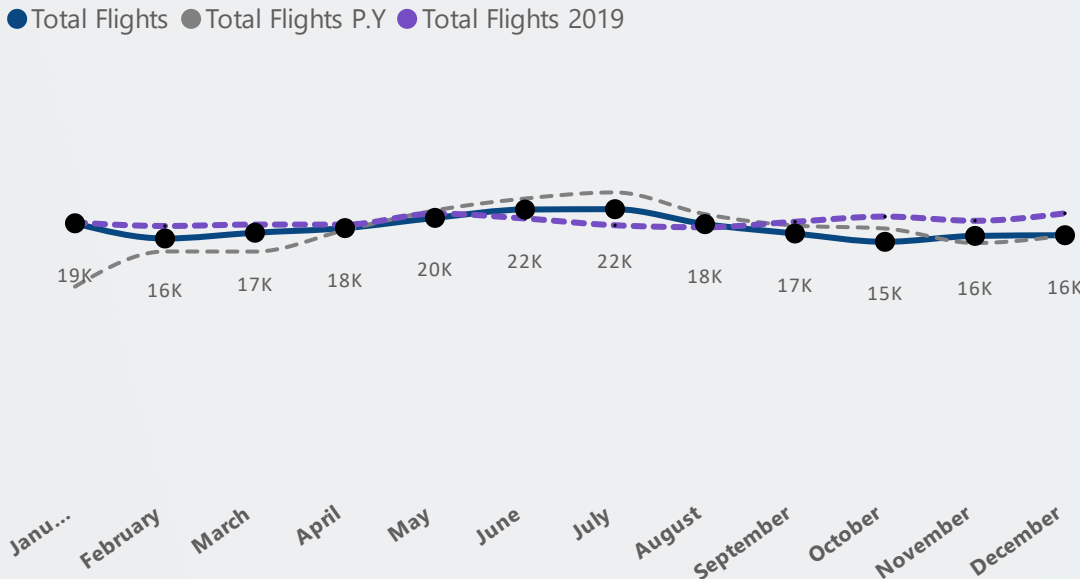
FLIGHT PERCENTAGE



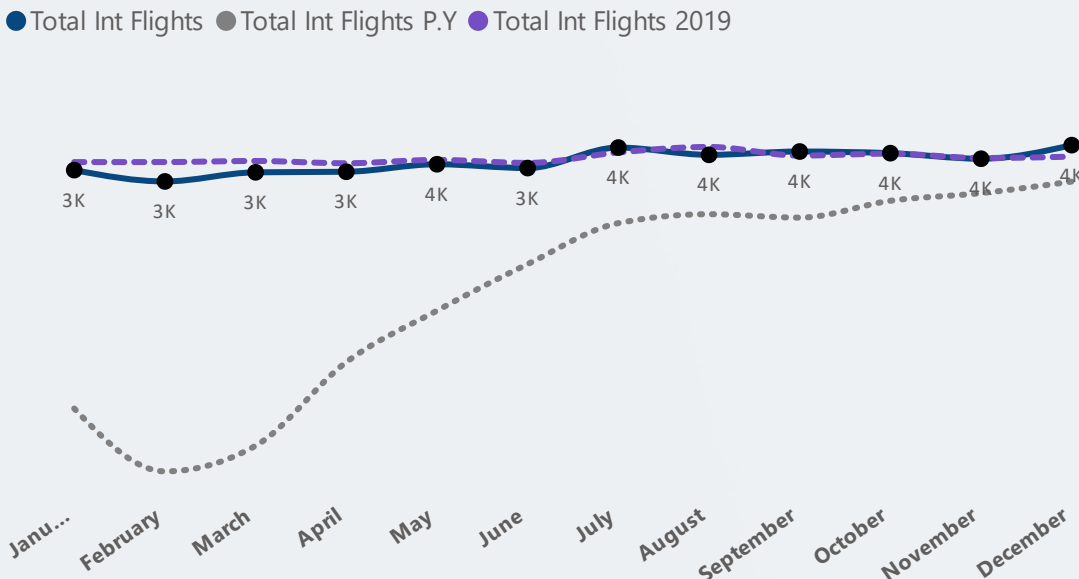
INTERNATIONAL ORIGINS



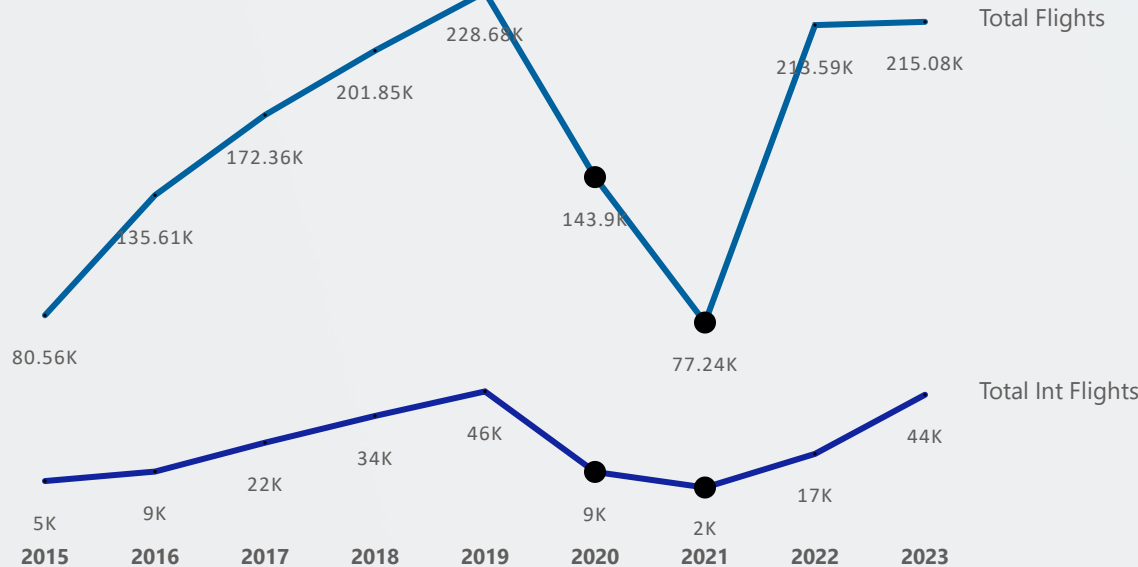
FLIGHTS PER MONTH



INT FLIGHTS PER MONTH



FLIGHTS PER YEAR



Airline	Route	INT/DOM	Total Flights	Total PAX
VJ	HAN-SGN	DOM	15.05K	3064.47K
VJ	SGN-HAN	DOM	14.89K	3055.81K
VJ	SGN-DAD	DOM	6.39K	1153.20K
VJ	DAD-SGN	DOM	6.36K	1202.68K
VJ	HAN-DAD	DOM	5.35K	983.93K
VJ	DAD-HAN	DOM	5.34K	933.85K
VJ	SGN-HPH	DOM	4.61K	849.50K
VJ	HPH-SGN	DOM	4.52K	812.65K
VJ	SGN-VII	DOM	4.52K	811.08K
VJ	SGN-HUI	DOM	4.30K	745.76K
VJ	VII-SGN	DOM	4.26K	748.55K
VJ	HUI-SGN	DOM	4.19K	716.22K
Total			215.08K	38912.64K



BÁO CÁO DOANH THU

CHK

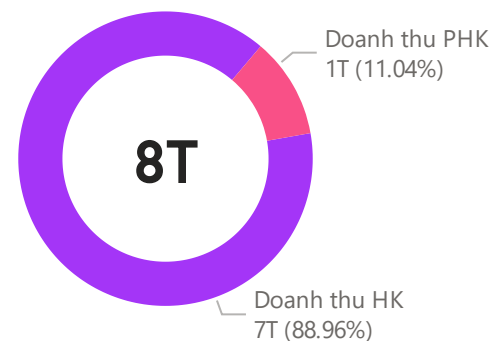
SGN

Năm

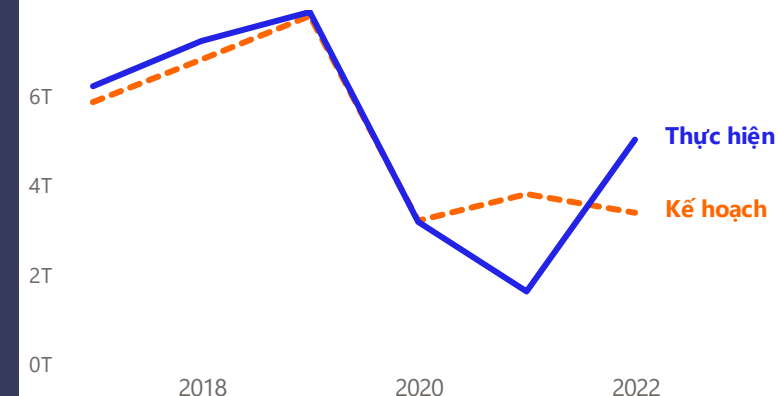
2019

**TỔNG LƯỢT HCC****261K****TỔNG LƯỢT KHÁCH****41M**

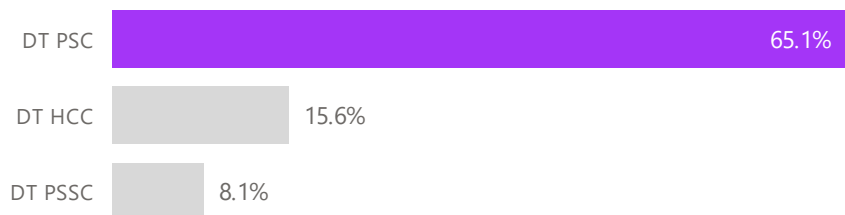
CẤU THÀNH DOANH THU



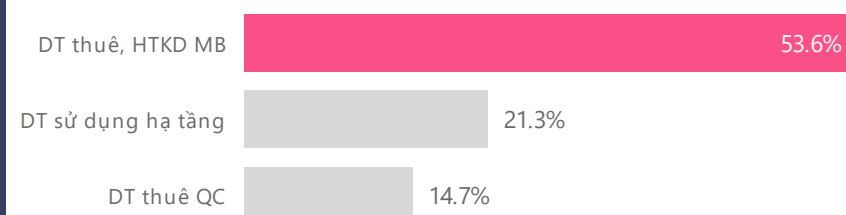
THỰC HIỆN VS KẾ HOẠCH



DOANH THU HK

**TOP 3
DANH MỤC
%TỔNG DT****YOY Rate****8.8%** ▲**DT/HK****170K**
(2/21)**DT/HCC****26.87M**
(2/21)

DOANH THU PHK

**TOP 3
DANH MỤC
%TỔNG DT****YOY Rate****10.3%** ▲**DT/HK****21.09K**
(5/21)**DT/HCC****3.33M**
(4/21)