


## Step-by-Step Guide for Viewing Unofficial Transcript at the Student Center

1. At the **Menu** page, click the “**View Unofficial Transcript**” link under the **Academic Records** folder.



*\*Note: If you are at the **Student Center** page, under the drop-down list of the “**Academics**” section, select the “**Transcript: View Unofficial**” link and the  button:*

### NNNNNNNNNNNN's Student Center



2. Select “**NUS**” and the appropriate **Transcript Type** (see explanations below):
  - CDP Unofficial – For students under the Concurrent Degree Program
  - Duke Unofficial – For students under the Duke-NUS Graduate Medical School
  - Graduate Unofficial – For Graduate Diploma/Masters/PhD students
  - Non-graduating Unofficial – For Exchange/Non-Exchange students
  - Undergrad Dentistry Unofficial – For BDS students
  - Undergrad Medicine Unofficial – For MBBS students
  - Undergraduate Unofficial – For Bachelor’s degree students

## View Unofficial Transcript

Choose an institution and report type and press View Report

“this process may take a few minutes to complete. please do not press any other buttons or links while processing is taking place”

Academic Institution: NUS

Report Type:   
 CDP Unofficial  
 Duke Unofficial  
 Graduate Unofficial  
 Non-graduating Unofficial  
 Undergrad Dentistry Unofficial  
 Undergrad Medicine Unofficial  
 Undergraduate Unofficial

Information For Study

view report

VIEW ALL REQUESTED REPORTS

Refer to 4

Refer to 3

3. If you wish to view a transcript report generated earlier, click on the [VIEW ALL REQUESTED REPORTS](#) button. You can then click on any of the [view report](#) button to select the report to view. A new window/tab will be open to show a pdf copy of the unofficial transcript.

## View Unofficial Transcript

### Previous Requests

	Request Date	Description	Institution	User ID	Future Release	Requested Print Date
<a href="#">view report</a>	08/06/2011	Undergraduate Unofficial	NUS01	A0070001	Immediate Processing	08/06/2011
<a href="#">view report</a>	06/06/2011	Undergraduate Unofficial	NUS01	A0070001	Immediate Processing	06/06/2011
<a href="#">view report</a>	06/06/2011	Undergraduate Unofficial	NUS01	A0070001	Immediate Processing	06/06/2011

[CANCEL](#)

[Search](#) [My Programs](#)

go to ... [»](#)

4. However, if you wish to generate a new unofficial transcript report, click the [view report](#) button to process the transcript report request (it may take a while).

## View Unofficial Transcript

Choose an institution and report type and press View Report

**\*\*this process may take a few minutes to complete. please do not press any other buttons or links while processing is taking place\*\***

Academic Institution	NUS	view report
Report Type	Undergraduate Unofficial	

Process Request

## Information For Students

Unofficial Transcripts are used primarily for student reference and are available only to current students. While the Unofficial Transcript is designed to show similar information as your Official Transcript, please note that they are not considered official because they do not have the official university seal imprinted on them and will not typically be accepted for any official transactions such as applications for admission or as proof of a degree. In addition, the Unofficial Transcript does not show degree conferment details (i.e., degree conferred, conferment date, Major/Minor/Specialisation obtained) unlike the Official Transcript.

Please note that the examination results of the current semester can only be printed on the transcript from the 20th calendar day from the day of results release (i.e. when the University has finalized all appeals for review of examination results).

If you are reading or have read more than one single degree programs within the same Academic Career (e.g. a Master's degree and a Ph.D.), you will see the academic record of all the degree programs displayed chronologically in the same Unofficial Transcript. However, the academic information of each of the single degree program will be printed separately in the Official Transcript.

[VIEW ALL REQUESTED REPORTS](#)

**Note:** Please note that the examination results of the most current semester can only be printed on the transcript from the 20th calendar day from the day of results release (i.e. when the University has finalized all appeals for review of examination results).

- Once the request process is completed, a new window/tab will be open to show a pdf copy of the unofficial transcript.

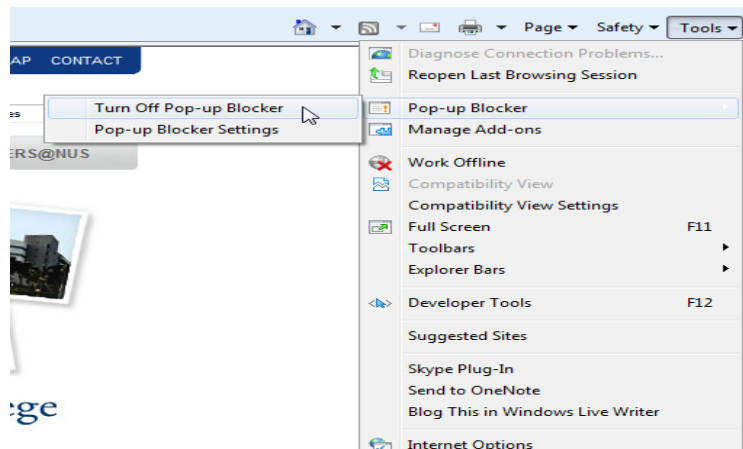
National University of Singapore  
Unofficial Transcript

NAME:	NNNNNNNN NNNNNNNN NNNNN	STUDENT NO.:	AC07	DATE OF BIRTH:	01/01/1905	DATE ISSUED:	08/06/2011
PROGRAMME:	BACHELOR OF ARTS						
PROGRAMME STATUS:	ACTIVE IN PROGRAMME						
MODULE	GRADE		CREDITS				
ACADEMIC YEAR 2010/2011 SEMESTER 1							
GEK1002	INTRODUCTION TO JAPANESE STUDIES		4.00				
GEK1030	OUR ATMOSPHERE: A CHEMICAL PERSPECTIVE		4.00				
MS1102E	MALAYS - TRADITION, CONFLICT AND CHANGE		4.00				
SSA2119	SOUTH ASIA IN SINGAPORE		4.00				
TS1101E	INTRODUCTION TO THEATRE AND DRAMA		4.00				
BACHELOR OF ARTS							
CUMULATIVE AVERAGE POINT: 3.90							
END OF TRANSCRIPT							

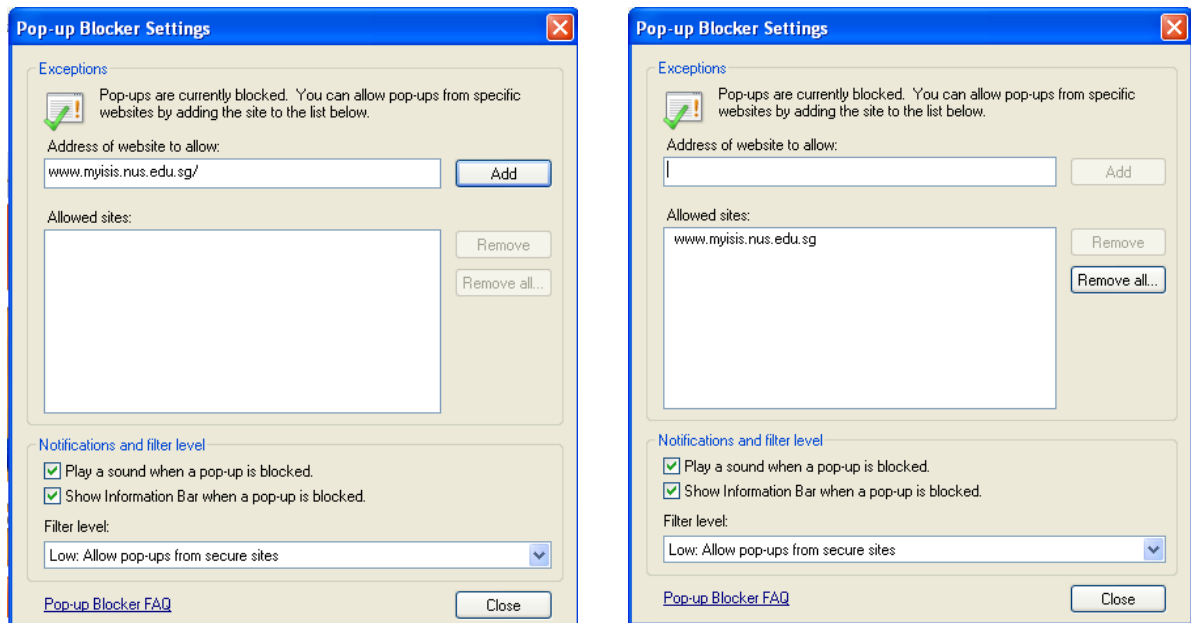
## Important Notes:

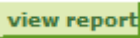
(a) Please remember to disable your **"Pop-up Blocker"** before processing the request.

- To allow Pop-up for all websites, go to **Tools > Pop-up Blocker > Turn Off Pop-up Blocker**



- To allow Pop-up for specific website(s) only, go to **Tools > Pop-up Blocker > Pop-up Blocker Settings**, copy and paste the “myISIS” url & click “**Add**” (it will appear in the “Allowed sites” section)



Sometimes, due to different server configurations, user may still face problem viewing the transcript report after disabling the “Pop-up Blocker” (you might see a “flash” at the screen but nothing came out). One workaround is to hold down the “**Ctrl**” key while clicking the  button.

(b) Other common reasons for not being able to view the transcript report:

- Student being assigned a “**Hold**” which forbids viewing of transcript (e.g. owe tuition fees/hostel fees/library fine).
- Selected the wrong **Transcript Report Type** (graduating Bachelor’s degree student selected the “Graduate Unofficial” report type).
- No **Adobe Reader** installed in the computer/laptop being used.
- Some of the working students who tried to access the unofficial transcript were being blocked by the **firewall** configured by their organisation.