



Power WEEDER



Specification

Model No J.S 2000
Maximum Power 7.7.5 HP
Starting Recoil
Fuel Petrol
Displacement (ml) 230
Transmission Gear Pto Deive
Gear 2forward/1Reverse

Type of Engine 1 Cylinder,4 Stork air cooled engine

32 blade set,side disc set,tyre set,tool
box deep stick,wooden packing

- 1.Equipped with Rato engine ,reliable performance
- 2.Novel appearance,cast iron+transmission box
- 3.It is maily suitable for greenhouse,orchards and drylands and all kind



Power WEEDER



Specification


Model No J.S 1000
Maximum Power 7.7.5 HP
Starting Recoil
Fuel Petrol
Displacement (ml) 230
Transmission Gear Pto Deive
Gear 2forward/1Reverse



Type of Engine 1 Cylinder,4 Stork air cooled engine

32 blade set,side disc set,tyre set,tool
box deep stick,wooden packing

- 1.Equipped with Rato engine ,reliable performance
- 2.Novel appearance,cast iron+transmission box
- 3.It is maily suitable for greenhouse,orchards and drylands and all kind



Power REAPER



JS. 120 REAPER



Specification

REAPER -4FT WHDTH

CUTTING WIDTH 1200mm

MIN CUTTING HEIGHT>50mm

PLACING TYPE SIDEWISE PLACED

PRODUCTIVITY 2000-3000M/HOUR

ENGINE 7.7.5HP PETROL

TYRE SET, TOOL BOX, WOODEN PACKING



Brush Cutter



Back Pack-Series



Specification

MODEL	JS 35
ENGINE MODEL	2 STROKE
ENGINE POWER	1.5HP
ENGINE DISPLACEMENT	52CC
IDLING SPEED	2800-3000
TANK CAPACITY	1000ML
PIPE DIAMETER	26MM
CARRYING	BACK PACK

CARRYING TYPE SIDE PACK



Specification

MODEL	JS 30
ENGINE MODEL	4STROKE
ENGINE DISPLACEMENT	50CC
IDLING SPEED	2700-3000RPM
TANK CAPACITY	1000ML
PIPE DIAMETER	28MM
CARRYING TYPE	SIDE PACK



JS AGRO

Near Ashok Nagar

Gali Number 8 Bhuna Rod Fatehabad

State Haryana Pin Code 125050






MODAL JS55
TANK CAPACITY 25 LITER
ENGINE 4 STROKE



MODAL JS 35
TANK CAPACITY 20 LITAR
BATTTERY 12V/7AH
PRESSURE PUMP 7.2 L/MIN DIAPHRAM PUMP
ASSCESSORIES STANDARD SS LANCE NEW
TRIGGER HEAVY BELT 4 DIFFERENT
NOZZLES CHARGER



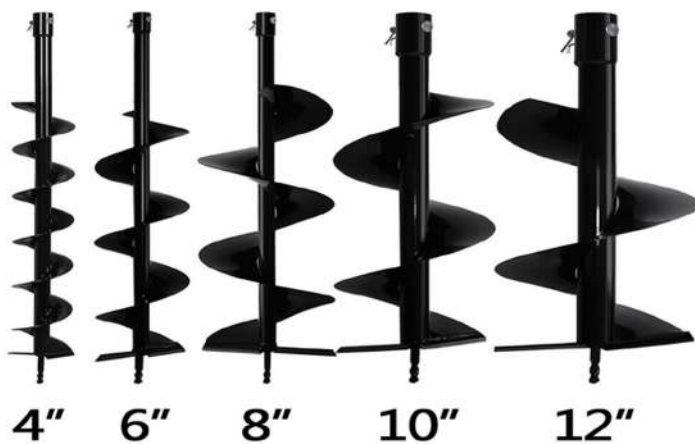
2inl
Hand and Battery
Sprayer



Earth Auger



Accessories



Specification

MODEL	J.S 70P	J.S 75P
ENGINE MODEL	2 STROK	2 STROK
ENGINE POWER	2.1KW 2.5HP	2.5KW 3HP
ENGINE DISPLACEMENT	52CC	68CC
IDLING SPEED RPM	2800-3200RPM	2800-3200RPOOM
FUEL TANKCAPACITY	1000ML	1000ML
ENGINE TYPE	AIR COOLING 2 STROKE SINGLE CYLINDER	



Mini-Weeder



Specification

MODEL	J.S 3000
ENGINE TYPE	2 STROK PETROL
ENGINE POWER	3HP 2.5KW
DISPLACEMENT	68CC
START MODE	MANUAL
BLADE TYPE	16PC
FUEL TANK	1200ML
TILLING DEPTH	22.5CM





JS AGRO EQUIPMENT

email: agroequipment@gmail.com

<http://www.jsagroequipment.com>



8053230805 - 8814830805