



## Activity and Mobility Promotion (AMP) Summary

Date

8/31/2020

10/19/2021

### Summary Table

Legend:

Below 69.5%

Between 69.5% and 89.5%

Above 89.5%

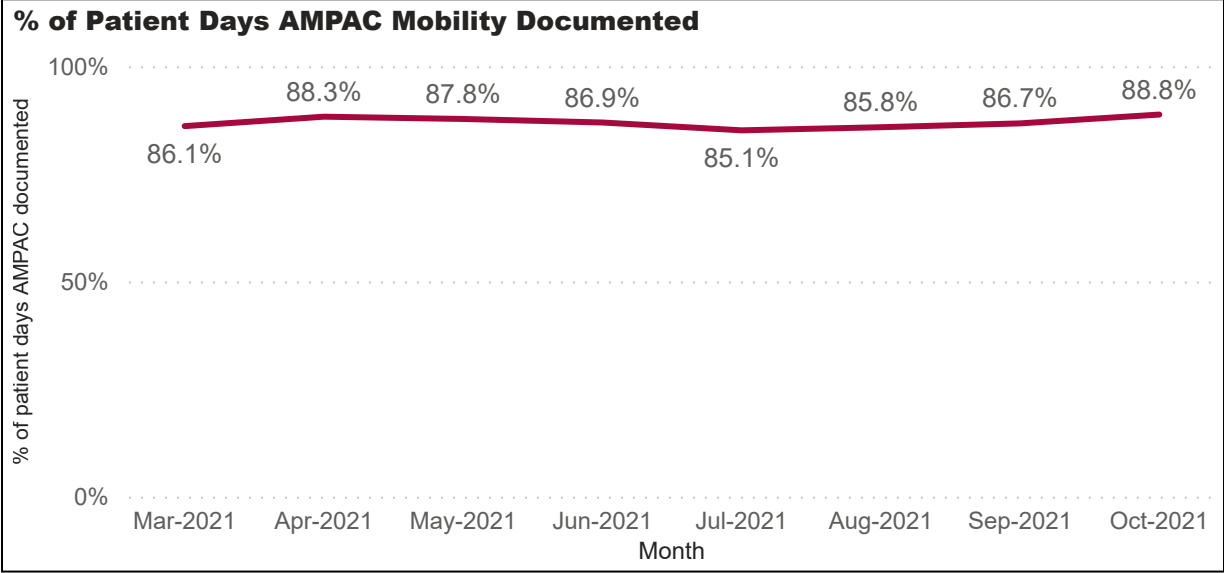
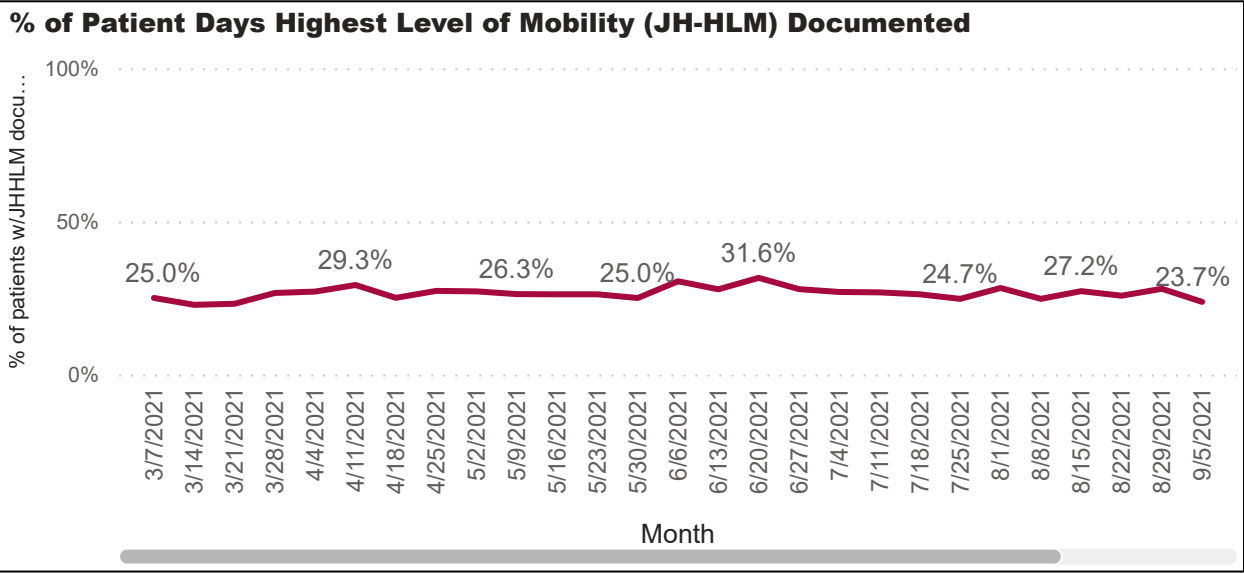
| Department Name        | AMPAC Mobility (% Days) | JH-HLM (% Days) | Attained Mobility Goal (% Days) | Ambulating (% Days) | Out of Bed (% Days) | Total Patient Days |
|------------------------|-------------------------|-----------------|---------------------------------|---------------------|---------------------|--------------------|
| AMC MED SPEC UNIT      | 84.5%                   | 23.3%           | 54.2%                           | 43.6%               | 73.1%               | 15538              |
| AMC NEUROSCIENCES UNIT | 89.6%                   | 26.8%           | 64.6%                           | 37.9%               | 64.7%               | 13929              |
| AMC PULM UNIT          | 82.6%                   | 27.2%           | 61.3%                           | 48.2%               | 74.9%               | 13844              |
| AMC SURG SPEC UNIT     | 90.9%                   | 35.6%           | 72.7%                           | 57.5%               | 76.1%               | 13895              |
| UHealth                | 86.8%                   | 28.1%           | 63.1%                           | 46.7%               | 72.2%               | 57206              |

**Confidentiality Notice:** This report may contain information that is confidential or legally privileged pursuant to the quality management privilege in C.R.S. 25-3-109 and other laws. Any unauthorized review, use, disclosure or distribution is prohibited.

Nurse Documentation Compliance

Legend: Below 69.5% Between 69.5% and 89.5% Above 89.5%

| JH-HLM (% days)        |          |          |          |          |          |          | AM-PAC Mobility (% days) |          |          |          |          |          |          |
|------------------------|----------|----------|----------|----------|----------|----------|--------------------------|----------|----------|----------|----------|----------|----------|
| DEPARTMENT_NAME        | Mar-2021 | Apr-2021 | May-2021 | Jun-2021 | Jul-2021 | Aug-2021 | DEPARTMENT_NAME          | Mar-2021 | Apr-2021 | May-2021 | Jun-2021 | Jul-2021 | Aug-2021 |
| AMC MED SPEC UNIT      | 19.7%    | 23.9%    | 25.4%    | 25.3%    | 21.8%    | 21.9%    | AMC MED SPEC UNIT        | 81.9%    | 83.3%    | 81.4%    | 82.2%    | 83.6%    | 82.7%    |
| AMC NEUROSCIENCES UNIT | 21.6%    | 25.4%    | 23.3%    | 28.5%    | 25.9%    | 26.7%    | AMC NEUROSCIENCES UNIT   | 91.7%    | 91.0%    | 90.9%    | 92.9%    | 87.2%    | 90.3%    |
| AMC PULM UNIT          | 23.7%    | 23.3%    | 21.4%    | 25.3%    | 22.3%    | 25.0%    | AMC PULM UNIT            | 80.9%    | 86.4%    | 87.2%    | 83.8%    | 81.2%    | 80.1%    |
| AMC SURG SPEC UNIT     | 30.9%    | 37.2%    | 35.6%    | 38.6%    | 34.6%    | 32.4%    | AMC SURG SPEC UNIT       | 90.6%    | 92.9%    | 92.4%    | 89.8%    | 88.8%    | 90.9%    |





## Mobility Goal Attainment

Date

8/31/2020

10/19/2021

### Summary Table

| Department Name        | % Daily JH-HLM Goal Achieved | % Days Ambulating (JH-HLM 7-8) | % Days Mobilized Out of Bed (JHHLM 4 or greater) | Total Patient Days |
|------------------------|------------------------------|--------------------------------|--|--------------------|
| AMC MED SPEC UNIT      | 54.3%                        | 26.0%                          | 43.7%  | 27455              |
| AMC NEUROSCIENCES UNIT | 65.1%                        | 22.4%                          | 38.1%  | 25376              |
| AMC PULM UNIT          | 61.0%                        | 27.8%                          | 43.6%  | 25374              |
| AMC SURG SPEC UNIT     | 72.7%                        | 32.9%                          | 43.6%  | 25868              |
| UHealth                | 63.3%                        | 27.3%                          | 42.3%  | 104073             |

### Nurse Goal Achievement Last 3 Months

| % Daily JH-HLM Goal Achieved | Aug-2021 | Sep-2021 | Oct-2021 |
|------------------------------|----------|----------|----------|
|                              | 72.5%    | 72.6%    | 73.5%    |

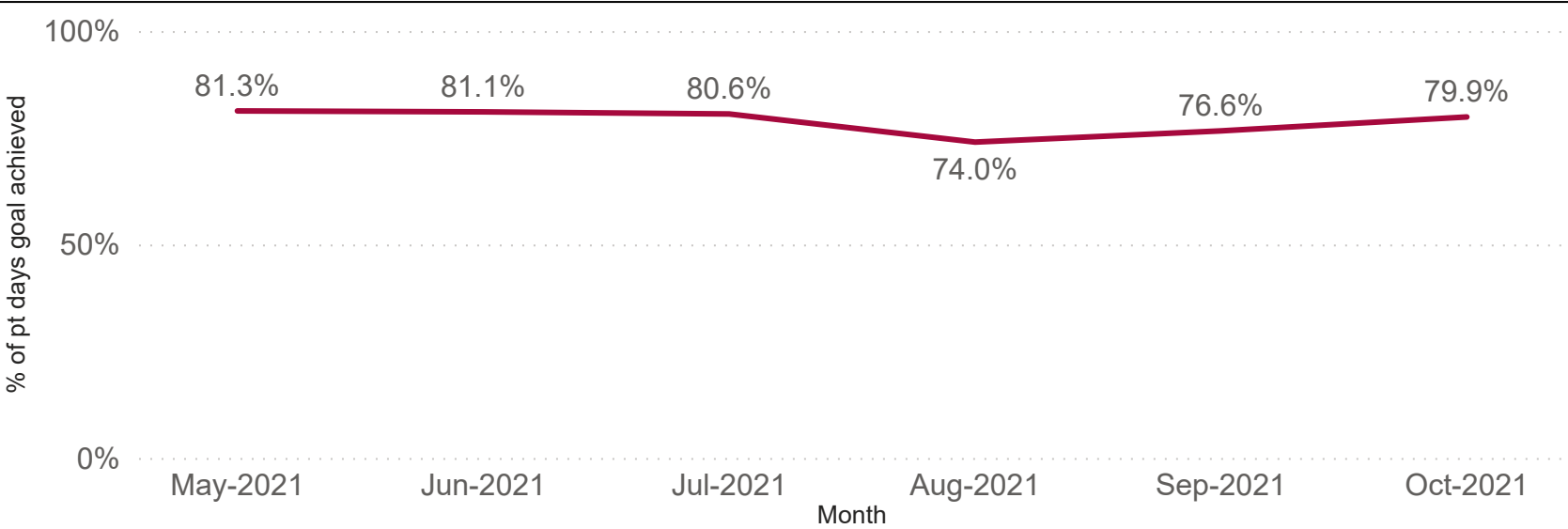
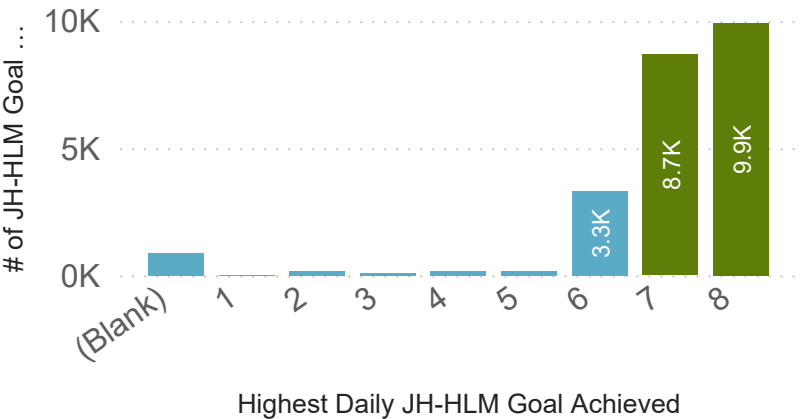
**Confidentiality Notice:** This report may contain information that is confidential or legally privileged pursuant to the quality management privilege in C.R.S. 25-3-109 and other laws. Any unauthorized review, use, disclosure or distribution is prohibited.

JH-HLM Daily Goal Achievement (Patient Days)

Walk Out of Room: Mobility Goal JH-HLM 7-8 (Walk 25 feet to 250+ Feet)

AMPAC Mobility Score 22-24/24 JH-HLM Goal: 7-8 (Walk 25-250+ Feet)

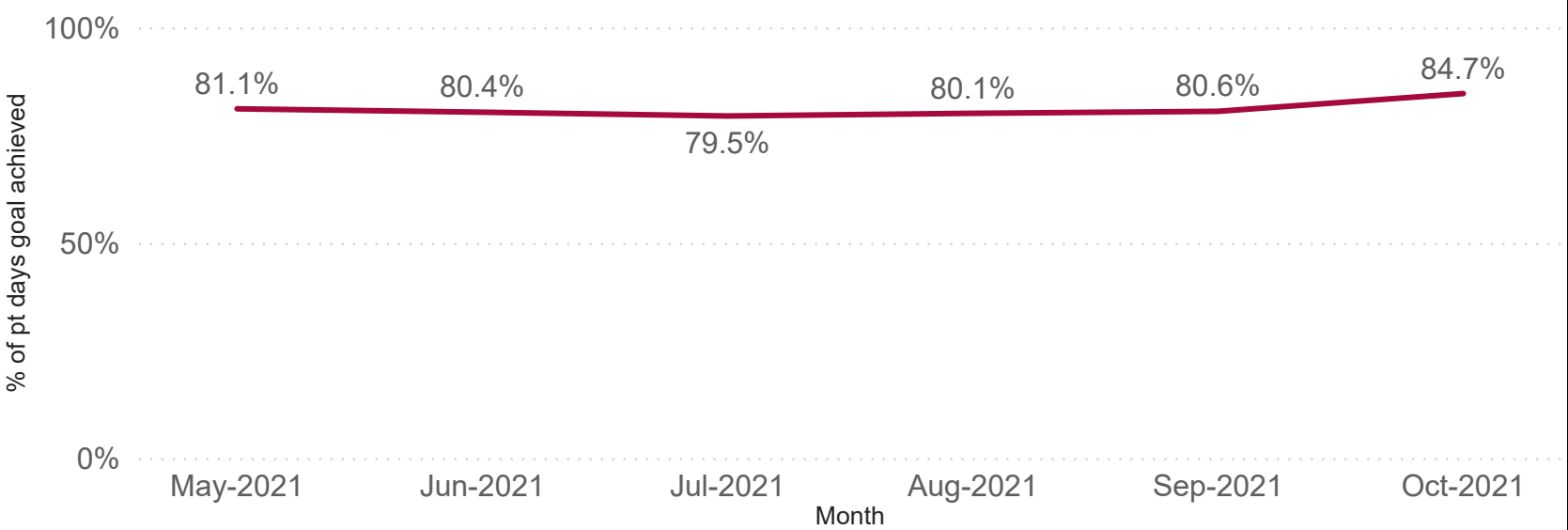
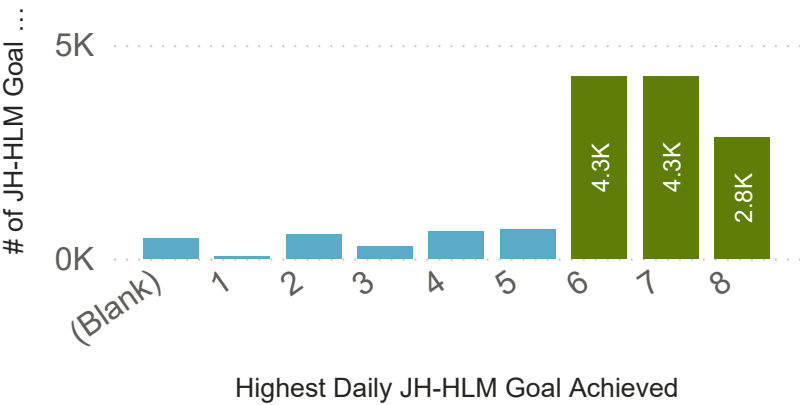
Scores ● JHHLM < 7 ● JHHLM >= 7



Walk in Room: Mobility Goal JH-HLM > 6: (Walk 10+ steps)

AMPAC Mobility Score 18-21/24 JH-HLM Goal: 6 (Walk 10+ Steps)

Scores ● JHHLM < 6 ● JHHLM >= 6

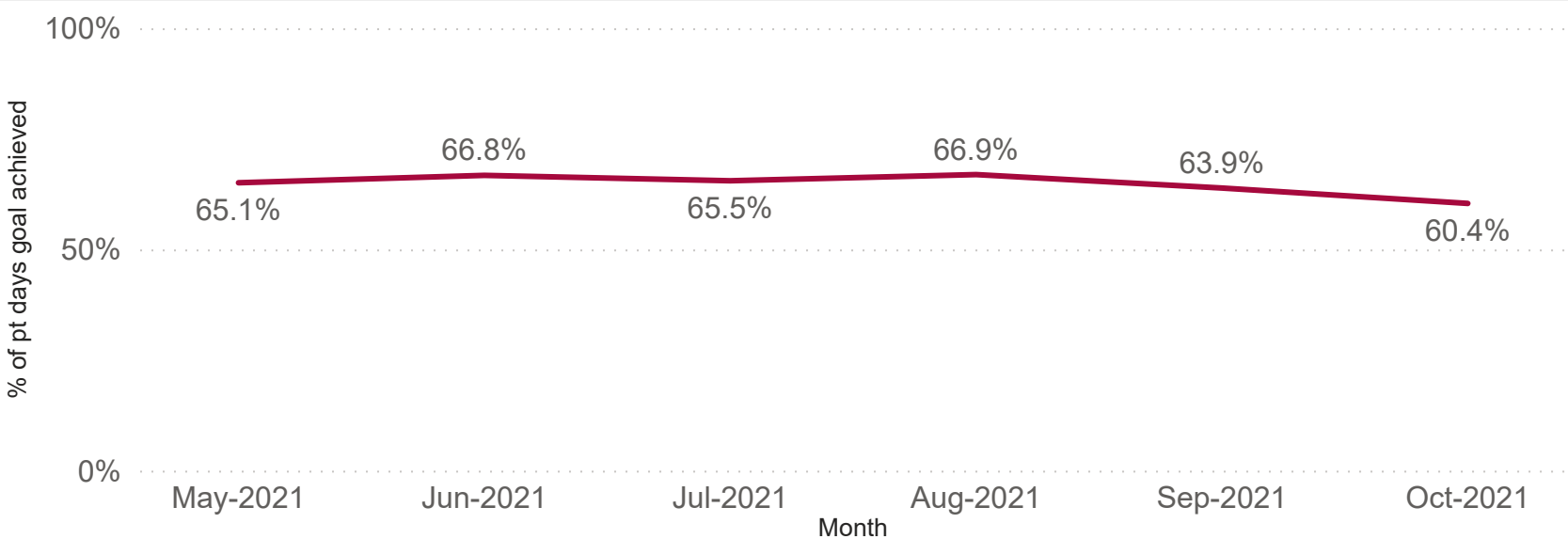
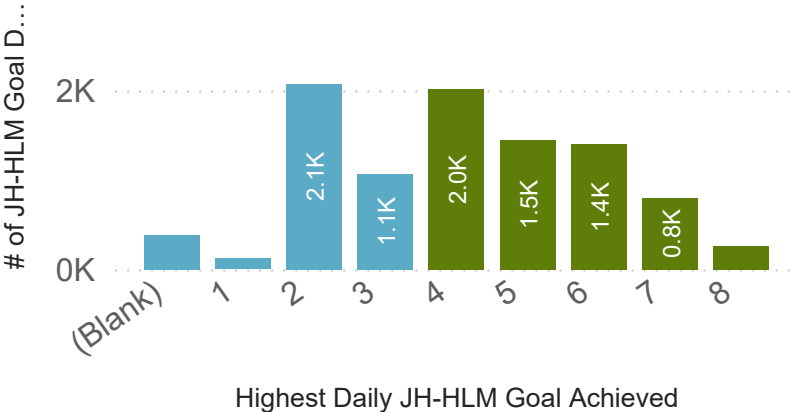


JH-HLM Daily Goal Achievement (Patient Days)c

Out of Bed: Mobility Goal JH-HLM > 4 (Standing Transfer to Chair)

AMPAC Mobility Score 10-17/24 JH-HLM Goal: 4 (Standing Transfer to Chair)

Scores ● JHHLM < 4 ● JHHLM >= 4



Edge of Bed: Mobility Goal JH-HLM > 3 (Edge of Bed)

AMPAC Mobility Score 8-9/24 JH-HLM Goal: 3 (Sitting Edge of Bed)

Scores ● JHHLM < 3 ● JHHLM >= 3

