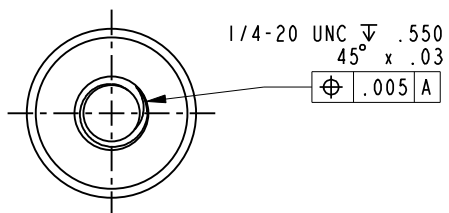
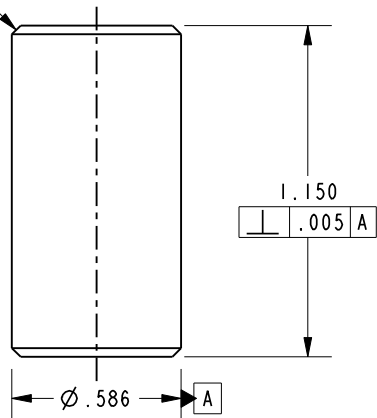
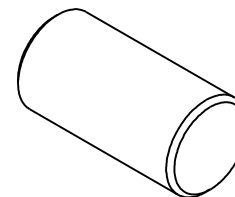


2X 45° X .03



SCALE 1.500



COPYRIGHT 2005 BRASSTECH, INC.
THESE DRAWINGS AND THE DESIGNS
DEPICTED HEREIN ARE THE PROPRIETARY
PROPERTY OF BRASSTECH. ANY USE
OR REPRODUCTION IS SUBJECT TO
THE EXPRESS APPROVAL OF BRASSTECH.
UNAUTHORIZED USE IS STRICTLY
PROHIBITED. ALL RIGHTS RESERVED.

-	-	UNITS ARE: INCHES [MM] TOLERANCES ARE:	BRASSTECH INCORPORATED 2001 E. CARNEGIE AVE. SANTA ANA, CA 92705 (949) 417-5207	
T-11700	-	FRACTIONS DECIMALS ANGLES ±1/64" .X ±.1 ±1° .XX ±.010 .XXX ±.005		
NEXT ASSY	USED ON	(X.XXX) DENOTES CRITICAL DIMS. ALL THREADS ARE CRITICAL		
APPLICATION		DRAWN E. ANDRADE		
REMOVE ALL BURRS AND SHARP EDGES		CHECKED	DWG NO. T-11706	
MATERIAL 6061 ALUMINUM		APPROVED	REV	
FINISH N/A		SCALE 1.000	REF. -	SHEET 1 OF 1