

CAFE SALES DASHBOARD

Jan 1, 2024 - Dec 31, 2024

Product

Category

State

Total Sales

\$3,585.90

-21.0%

Order ID

441

-15.4%

Units Sold

1,036

-20.4%

Average Order Value

\$8.13

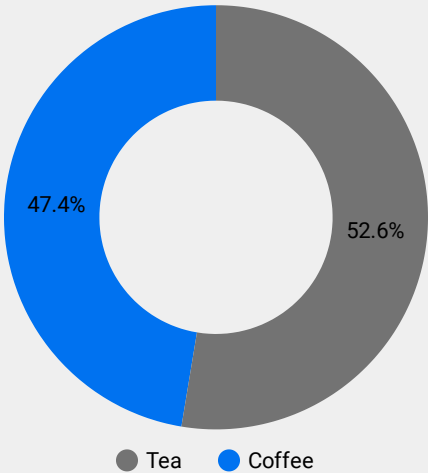
-6.7%

Average Order Size

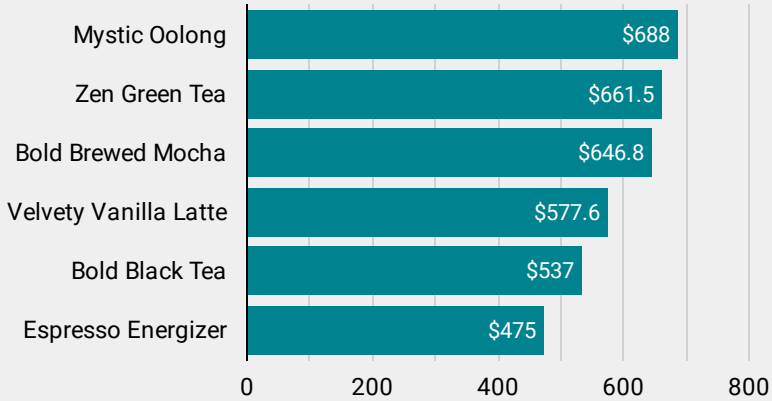
2.35

-6.0%

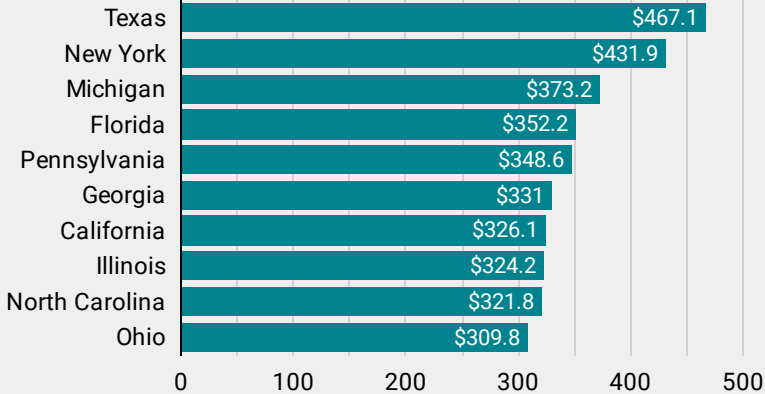
SALES BY CATEGORY



SALES BY PRODUCT



SALES BY LOCATION



MONTHLY SALES TREND

