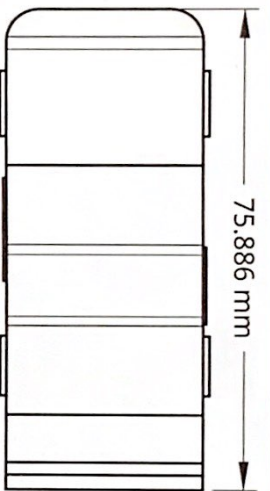


2

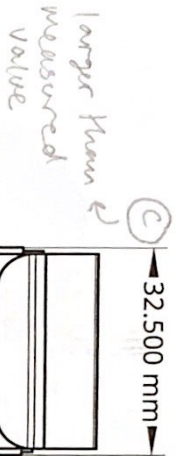
Measured value	Model value	% of calculation
a) 180 mm	75.9 mm	95%
b) 22 mm	17.3	77%
c) 30.5 mm	52.5	94%

② smaller than the measured value



NOTES:  
 → inaccuracies in every measurement  
 ↳ see ② ③ ④  
 → to reduce margin of error, would take multiple measurements using different tools and take the avg of these measurements to ensure greater accuracy

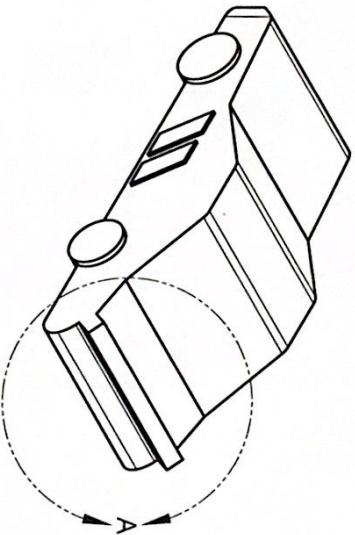
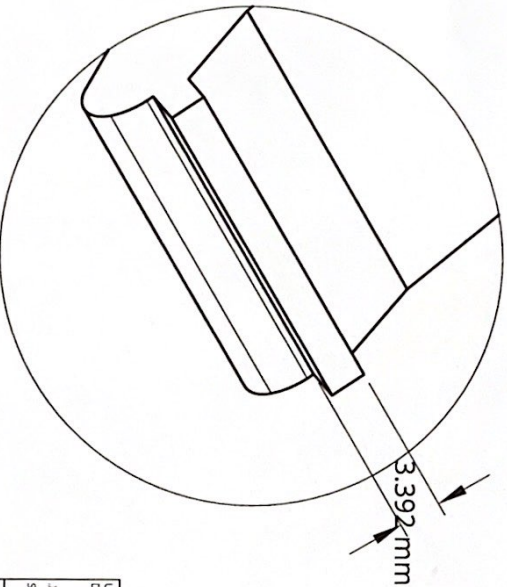
B



③ 17.301 mm → greater than measured value

B

A



A

DETAIL A  
SCALE 2:1

2

1

UNLESS OTHERWISE SPECIFIED, DIMENSIONS ARE IN INCHES		NAME		DATE	
XX ± 0.00		DRAWN		11/17/2020	
XXX ± 0.00		CHECKED			
XXXX ± 0.00		APPROVED			
SURFACE FINISH		TITLE			
DO NOT SCALE DRAWING		3D Extrusion Car			
BREAK ALL SHARP EDGES AND REMOVE BURNS		MATERIAL			
THIRD ANGLE PROJECTION		FINISH			
SCALE		SHEET		REV	
1		1 of 1			

1