

# Foods & Beverages Sales Analysis

ProductCategory

Drink

Food

Channel

Distributor

Online

Retail

Quarter

Qtr 1

Qtr 3

Qtr 2

Qtr 4

17.91M

Revenue

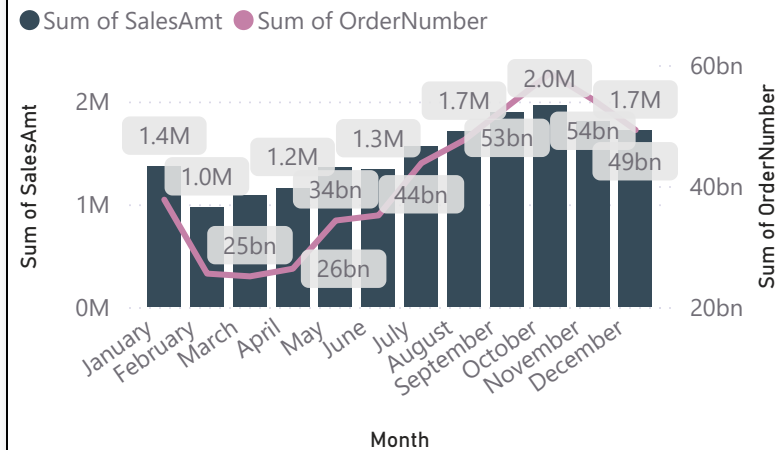
\$68.86

Average Ticket Price in \$

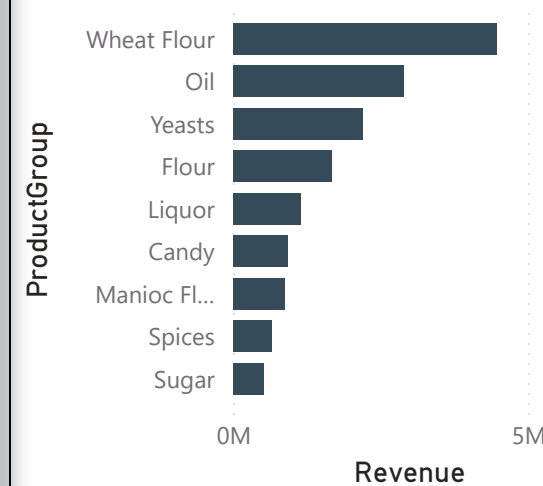
17.91M

Total Sales

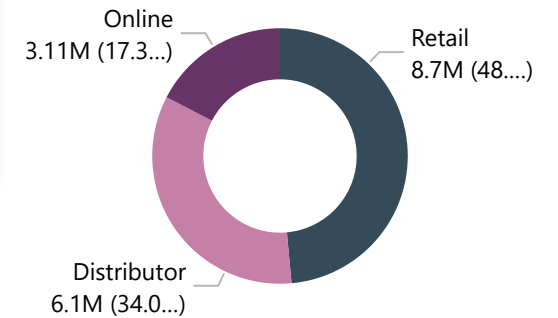
Sum of SalesAmt and Sum of OrderNumber by Month



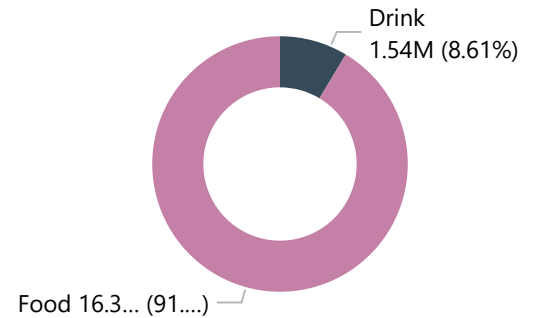
Revenue by ProductGroup



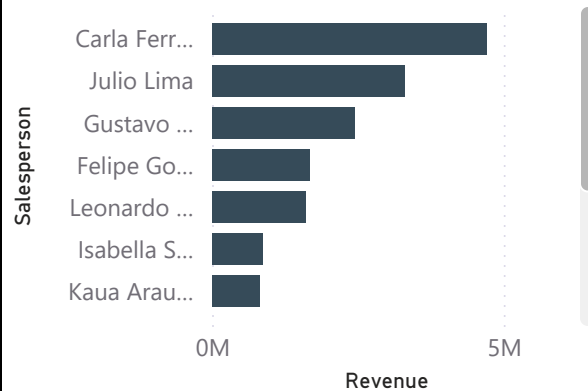
Revenue by Channel



Revenue by ProductCategory



Revenue by Salesperson



Salesperson	Count of OrderNumber	ATP	Revenue
Carla Ferreira	60642	\$77.63	4,707,402.55
Julio Lima	51765	\$63.78	3,301,482.32
Gustavo Gomes	33265	\$73.56	2,447,136.24
Felipe Goncalves	31508	\$53.20	1,676,337.10
Leonardo Cardoso	22571	\$71.23	1,607,711.70
Isabella Sousa	7033	\$123.75	870,301.84
Kaua Araujo	6510	\$126.18	821,424.61
Mateus Costa	12922	\$60.77	785,240.57
Total	260096	\$68.86	17,909,232.49

Sum of OrderNumber by ProductCategory

