

















































































2022 ASX20 PERIODIC DATA DASHBOARD

Periodic Price Returns for ASX20 Companies are Calculated as of 30 December 2022

Search

COMPANY	PRICE	3M		6M		1Y	
		PRICE RETURN	TREND	PRICE RETURN	TREND	PRICE RETURN	TREND
 ANZ Bank SYMBL: ANZ.AX	\$ 23.66	↑ 3.8%		↑ 7.4%		↓ 15%	
 Aristocrat SYMBL: ALL.AX	\$ 30.52	↓ 7.3%		↓ 11.2%		↓ 31.1%	
 BHP SYMBL: BHP.AX	\$ 45.63	↑ 18.5%		↑ 10.6%		↑ 9.5%	
 Coles SYMBL: COL.AX	\$ 16.72	↑ 1.8%		↓ 6.1%		↓ 7.3%	
 CommBank SYMBL: CBA.AX	\$ 102.60	↑ 13.1%		↑ 13.5%		↑ 0.3%	
 CSL SYMBL: CSL.AX	\$ 287.76	↑ 1%		↑ 7%		↓ 1.6%	
 Fortescue SYMBL: FMG.AX	\$ 20.51	↑ 21.9%		↑ 17%		↑ 7.2%	
 Goodman SYMBL: GMG.AX	\$ 17.36	↑ 10%		↓ 2.7%		↓ 35.6%	
 Macquarie Group SYMBL: MQG.AX	\$ 166.96	↑ 9.3%		↑ 1.5%		↓ 19.5%	
 NAB SYMBL: NAB.AX	\$ 30.06	↑ 4.3%		↑ 9.7%		↑ 2.5%	
 Newcrest SYMBL: NCM.AX	\$ 20.64	↑ 22%		↓ 1.2%		↓ 14.9%	
 RIO Tinto SYMBL: RIO.AX	\$ 116.41	↑ 24.6%		↑ 13.3%		↑ 16.9%	
 Santos SYMBL: STO.AX	\$ 7.14	↑ 0.7%		↓ 3.8%		↑ 11.6%	
 SOUTH32 SYMBL: S32.AX	\$ 4.00	↑ 10.2%		↑ 1.5%		↓ 1%	
 Telstra SYMBL: TLS.AX	\$ 3.99	↑ 3.6%		↑ 3.6%		↓ 5%	
 Transurban SYMBL: TCL.AX	\$ 12.98	↑ 5.2%		↓ 9.7%		↓ 5.9%	
 Wesfarmers SYMBL: WES.AX	\$ 45.91	↑ 7.5%		↑ 9.5%		↓ 23.6%	
 Westpac SYMBL: WBC.AX	\$ 23.35	↑ 13.1%		↑ 19.7%		↑ 8.6%	
 Woodside SYMBL: WDS.AX	\$ 35.44	↑ 11.9%		↑ 11.3%		↑ 60.2%	
 Woolworths SYMBL: WOW.AX	\$ 33.56	↓ 1.1%		↓ 5.7%		↓ 12.9%	

1–20 of 20 rows

Show 100 ▾

Previous 1 Next