

> `rate(http_requests_total{container="p"}[30s])`

Execute

Table Graph Explain

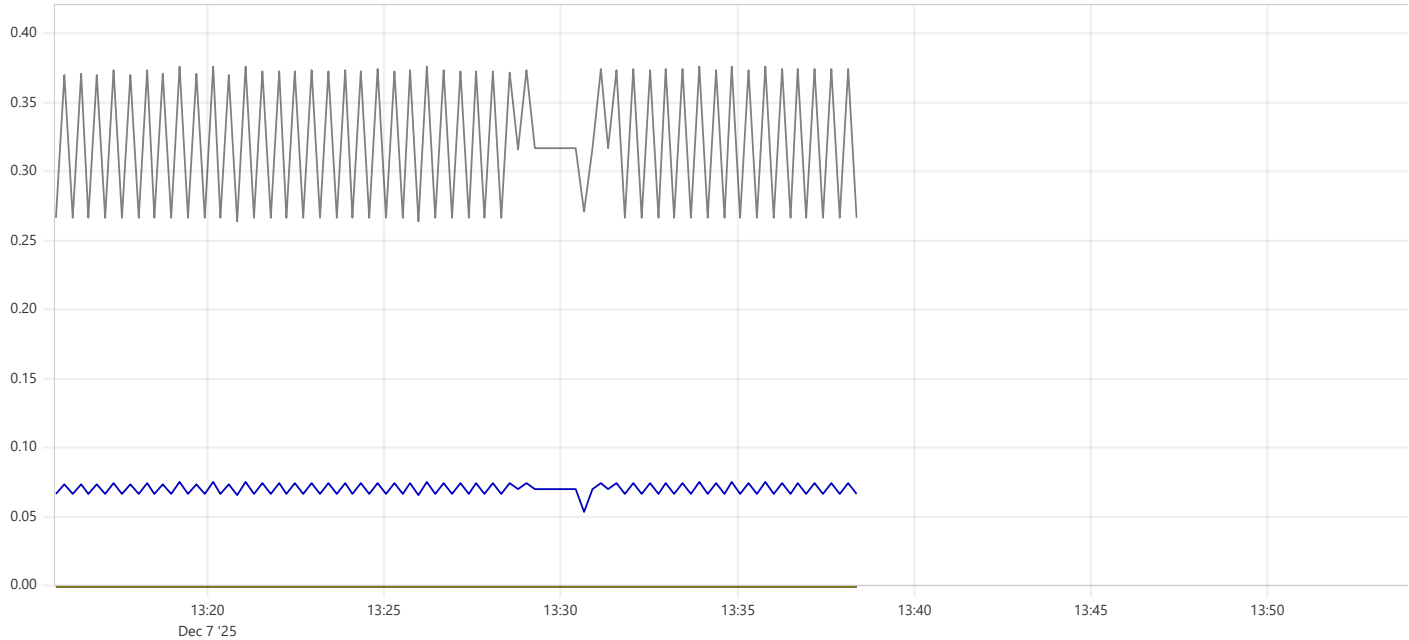
1h

End time

Medium res.

Unstacked

Stacked



■ {container="p", endpoint="metrics", instance="10.244.1.117:8080", job="p-svc", method="GET", namespace="pspd", pod="p-deploy-6679b7fdc6-2qnl", route="/", service="p-svc", status_code="200"}
■ {container="p", endpoint="metrics", instance="10.244.1.117:8080", job="p-svc", method="GET", namespace="pspd", pod="p-deploy-6679b7fdc6-2qnl", route="/api/browse", service="p-svc", status_code="200"}
■ {container="p", endpoint="metrics", instance="10.244.1.117:8080", job="p-svc", method="GET", namespace="pspd", pod="p-deploy-6679b7fdc6-2qnl", route="/api/content", service="p-svc", status_code="200"}
■ {container="p", endpoint="metrics", instance="10.244.1.117:8080", job="p-svc", method="GET", namespace="pspd", pod="p-deploy-6679b7fdc6-2qnl", route="/api/content", service="p-svc", status_code="200"}
■ {container="p", endpoint="metrics", instance="10.244.1.117:8080", job="p-svc", method="GET", namespace="pspd", pod="p-deploy-6679b7fdc6-2qnl", route="/api/metadata/m2", service="p-svc", status_code="200"}
■ {container="p", endpoint="metrics", instance="10.244.1.117:8080", job="p-svc", method="GET", namespace="pspd", pod="p-deploy-6679b7fdc6-2qnl", route="/healthz", service="p-svc", status_code="200"}
■ {container="p", endpoint="metrics", instance="10.244.1.117:8080", job="p-svc", method="GET", namespace="pspd", pod="p-deploy-6679b7fdc6-2qnl", route="/metrics", service="p-svc", status_code="200"}

Click: show single series, Ctrl + click: hide single series

> `histogram_quantile(0.95, rate(http_request_duration_seconds_bucket{container="p"}[1m]))`

Execute

Table Graph Explain

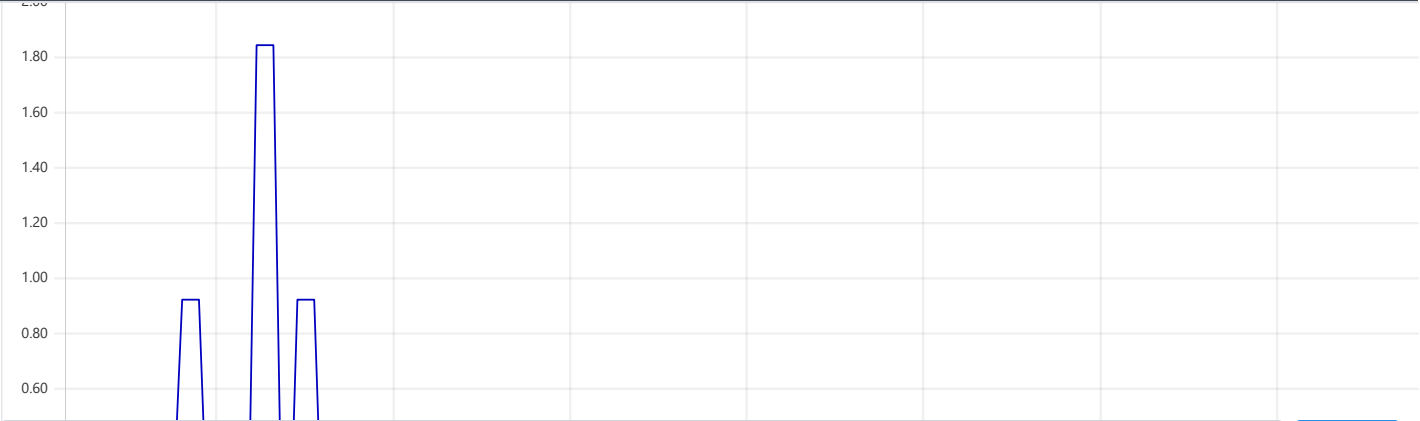
1h

End time

Medium res.




Unstacked

Stacked



```
> rate(grpc_server_stream_items_total{container="b"}[15s])
```

Execute

 Table  Graph  Explain

15m

< End time

Medium res.



13:35


13:40


13:45


Unstacked

Stacked

  {container="p", endpoint="metrics", instance="10.244.1.117:8080", job="p-svc", method="GET", namespace="pspd", pod="p-deploy-6679b7fdc6-2qnl", route="/", service="p-svc", status_code="200"}
This query returned no data




 {container="p", endpoint="metrics", instance="10.244.1.117:8080", job="p-svc", method="GET", namespace="pspd", pod="p-deploy-6679b7fdc6-2qnl", route="/api/browse", service="p-svc", status_code='200'}

 {container="p", endpoint="metrics", instance="10.244.1.117:8080", job="p-svc", method="GET", namespace="pspd", pod="p-deploy-6679b7fdc6-2qnl", route="/api/content", service="p-svc", status_code='200'}

 {container="p", endpoint="metrics", instance="10.244.1.117:8080", job="p-svc", method="GET", namespace="pspd", pod="p-deploy-6679b7fdc6-2qnl", route="/api/content", service="p-svc", status_code='200'}

```
> rate(container_cpu_usage_seconds_total{namespace="pspd"}[1m])
```

Execute

 Table  Graph  Explain

1h

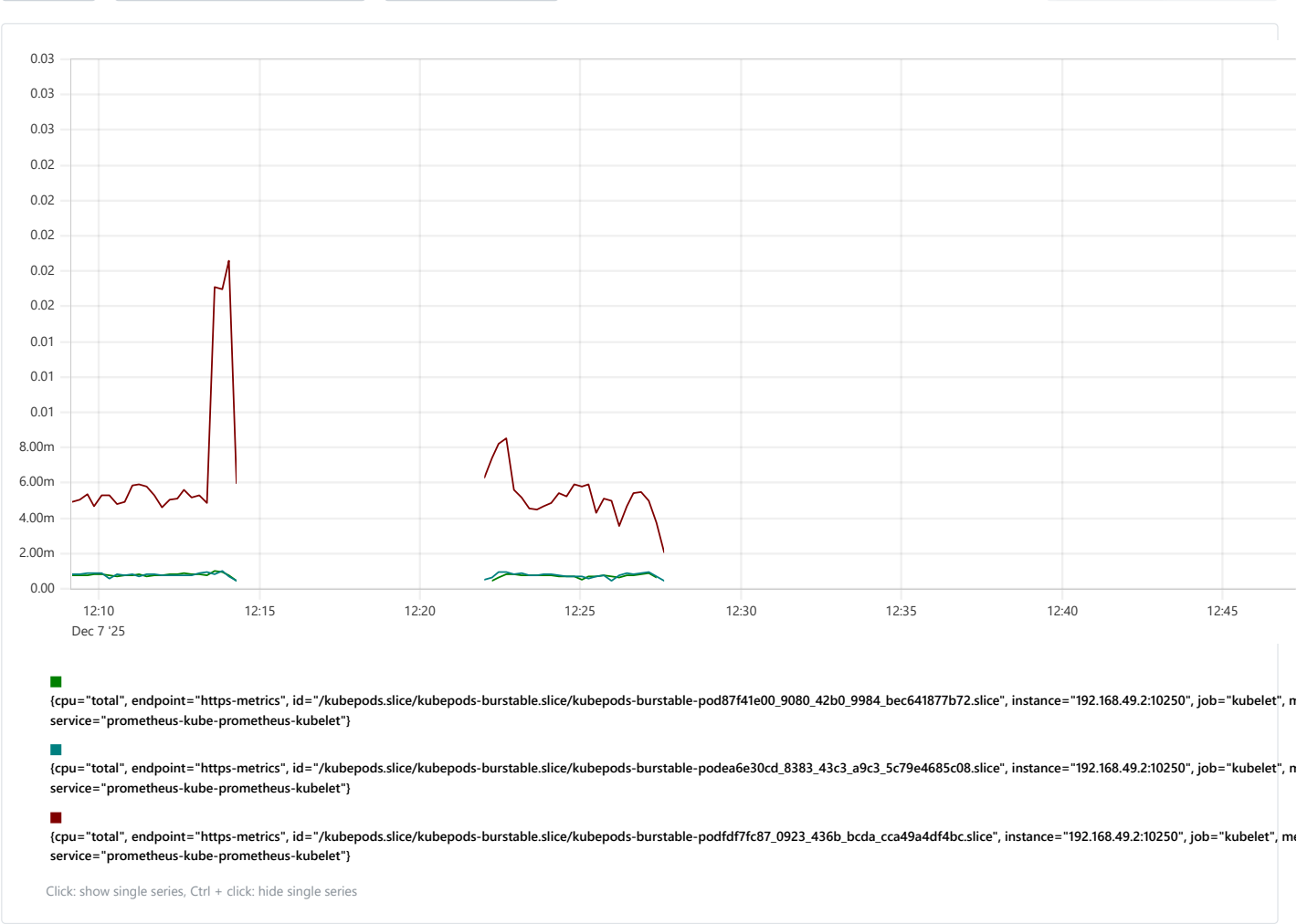
< End time


Medium res.


Unstacked


Stacked

Click: show single series, Ctrl + click: hide single series



 {cpu="total", endpoint="https-metrics", id="/kubepods.slice/kubepods-burstable.slice/kubepods-burstable-pod87f41e00_9080_42b0_9984_bec641877b72.slice", instance="192.168.49.2:10250", job="kubelet", namespace="kube-system", service="prometheus-kube-prometheus-kubelet"}

 {cpu="total", endpoint="https-metrics", id="/kubepods.slice/kubepods-burstable.slice/kubepods-burstable-podeae6e30cd_8383_43c3_a9c3_5c79e4685c08.slice", instance="192.168.49.2:10250", job="kubelet", namespace="kube-system", service="prometheus-kube-prometheus-kubelet"}

 {cpu="total", endpoint="https-metrics", id="/kubepods.slice/kubepods-burstable.slice/kubepods-burstable-podfdf7fc87_0923_436b_bcda_cca49a4df4bc.slice", instance="192.168.49.2:10250", job="kubelet", namespace="kube-system", service="prometheus-kube-prometheus-kubelet"}

Click: show single series, Ctrl + click: hide single series

Table

Graph

Explain

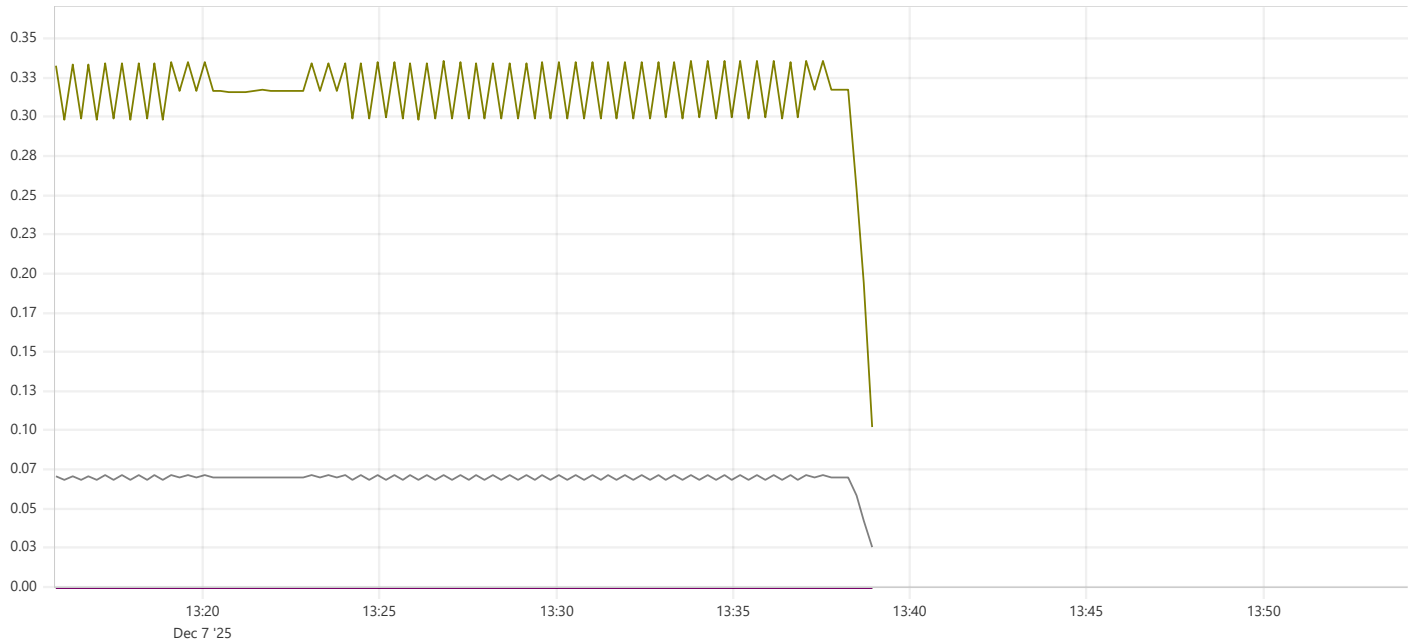
1h

End time

Medium res.

Unstacked

Stacked



```
>_ histogram_quantile(0.95, rate(http_request_duration_seconds_bucket{container="p"}[1m]))
```

Execute

Table

Graph

Explain

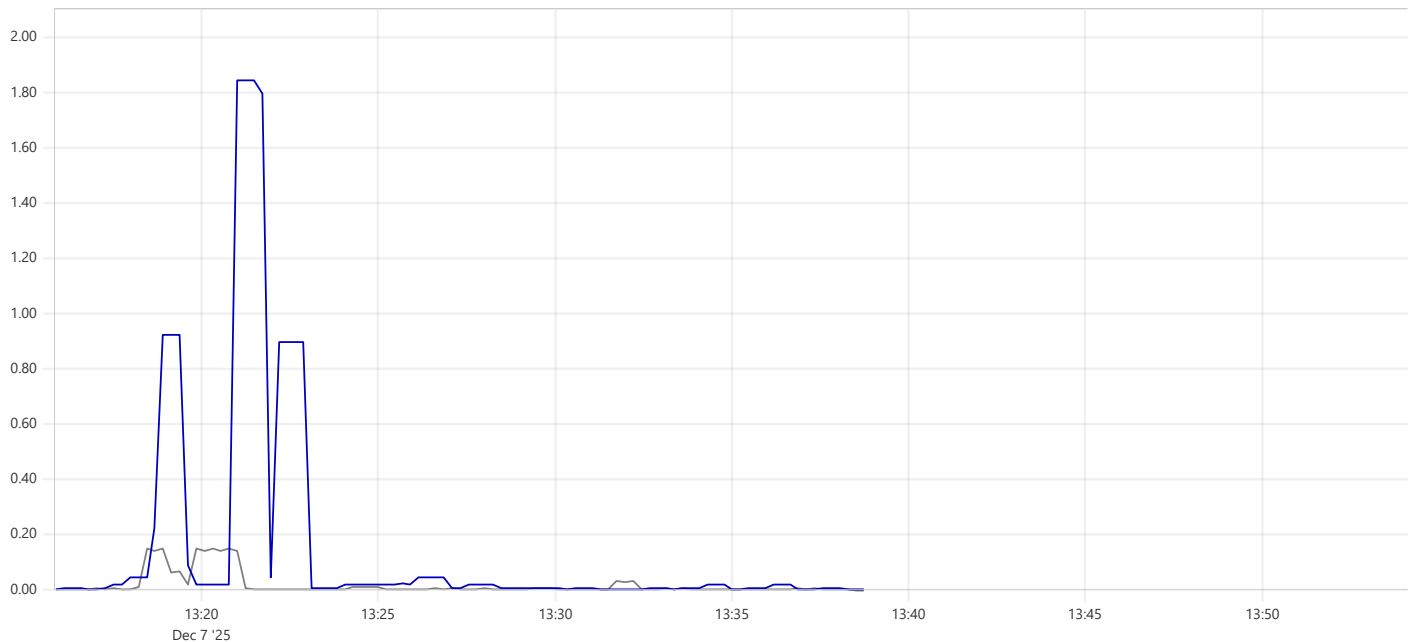
1h


End time

Medium res.


Unstacked

Stacked





QueryAlerts



{container="p", endpoint="metrics", instance="10.244.1.117:8080", job="p-svc", method="GET", namespace="pspd", pod="p-deploy-6679b7fdc6-2qnl", route="/api/content", service="p-svc", status_code=

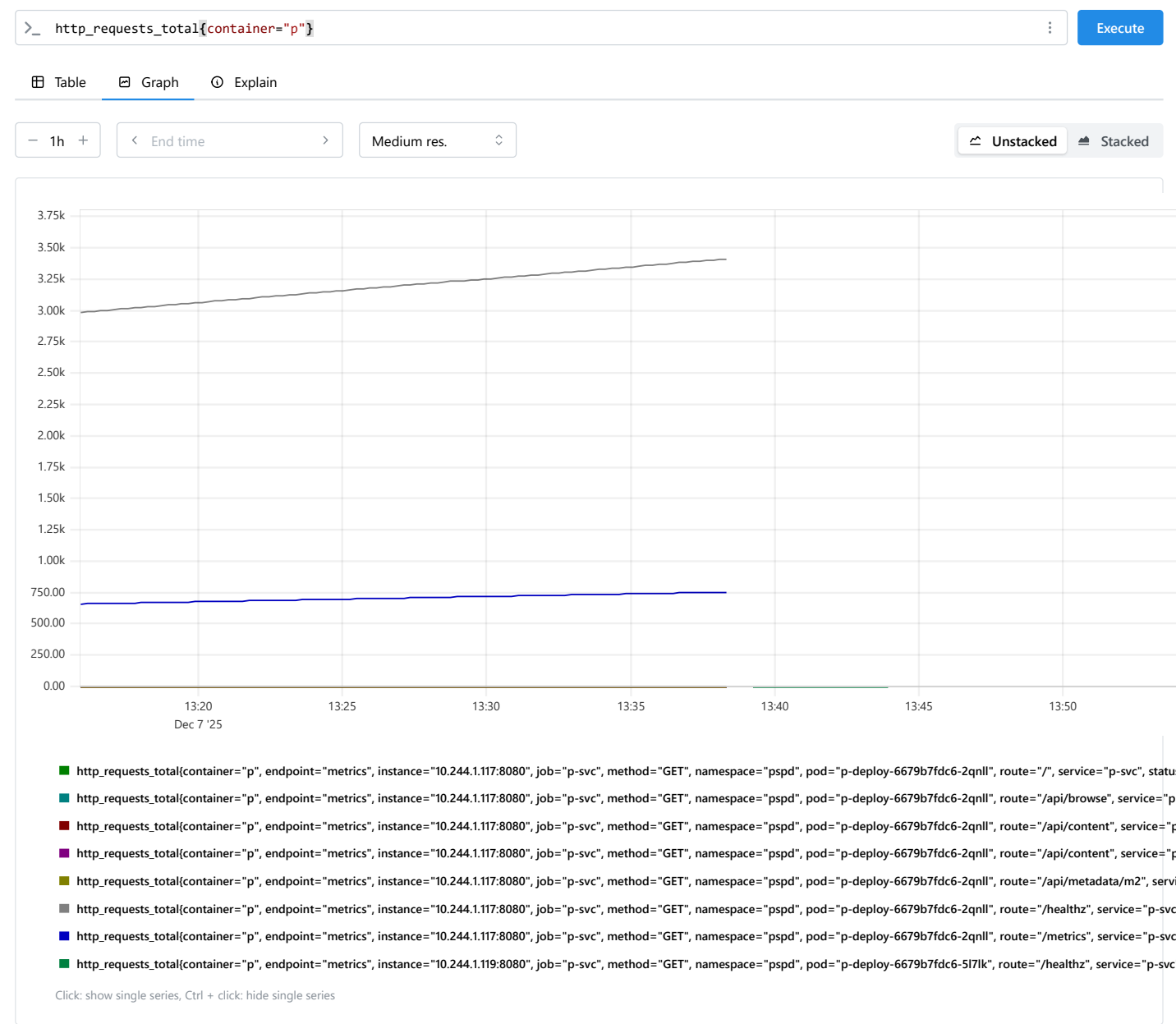
{container="p", endpoint="metrics", instance="10.244.1.117:8080", job="p-svc", method="GET", namespace="pspd", pod="p-deploy-6679b7fdc6-2qnl", route="/api/content", service="p-svc", status_code=

{container="p", endpoint="metrics", instance="10.244.1.117:8080", job="p-svc", method="GET", namespace="pspd", pod="p-deploy-6679b7fdc6-2qnl", route="/api/metadata/m2", service="p-svc", status,

{container="p", endpoint="metrics", instance="10.244.1.117:8080", job="p-svc", method="GET", namespace="pspd", pod="p-deploy-6679b7fdc6-2qnl", route="/healthz", service="p-svc", status_code="200

{container="p", endpoint="metrics", instance="10.244.1.117:8080", job="p-svc", method="GET", namespace="pspd", pod="p-deploy-6679b7fdc6-2qnl", route="/metrics", service="p-svc", status_code="200

Click: show single series, Ctrl + click: hide single series



No data queried yet

>_ http_requests_total

⋮

Execute

Table

Graph

Explain

< Evaluation time >

Load time: 59ms Result series: 0

Empty query result

This query returned no data.

>_ http_requests_total{route="/api/content"}

⋮

Execute

Table

Graph

Explain

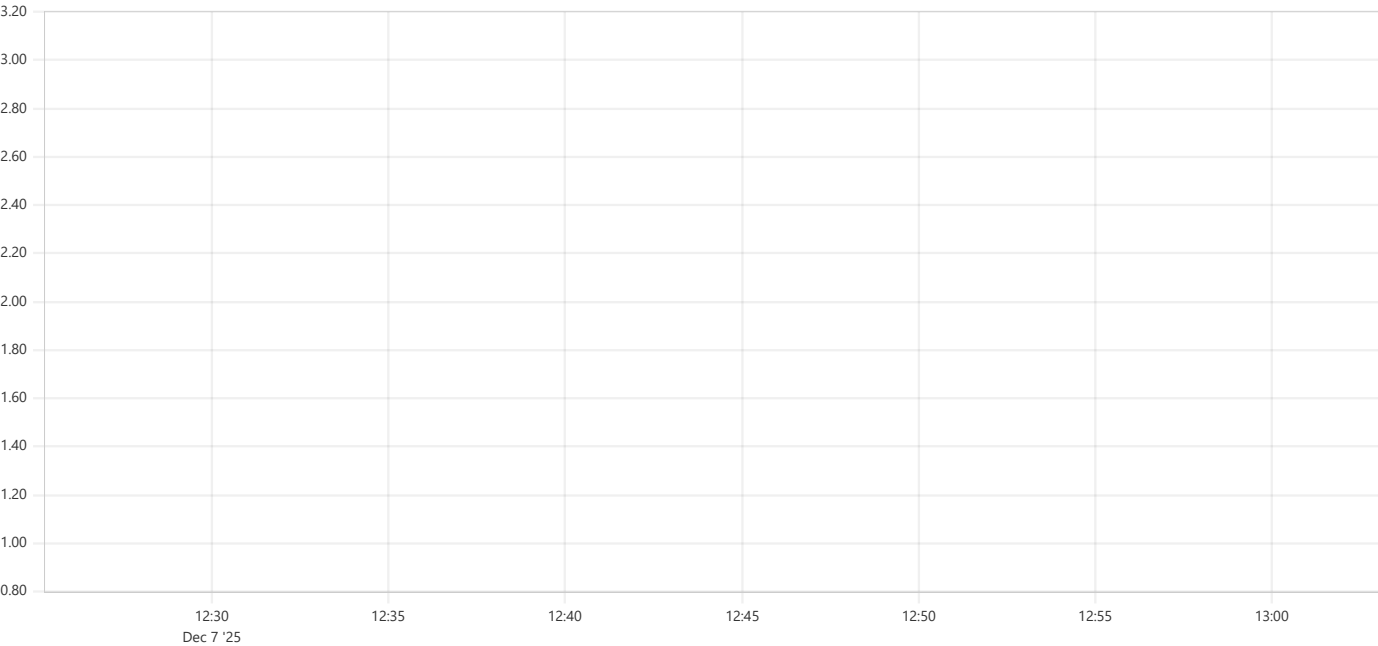
1h

< End time >

Medium res.

Unstacked

Stacked



■ http_requests_total{container="p", endpoint="metrics", instance="10.244.1.117:8080", job="p-svc", method="GET", namespace="pspd", pod="p-deploy-6679b7fdc6-2qnl", route="/api/content", service="p

■ http_requests_total{container="p", endpoint="metrics", instance="10.244.1.117:8080", job="p-svc", method="GET", namespace="pspd", pod="p-deploy-6679b7fdc6-2qnl", route="/api/content", service="p

Click: show single series, Ctrl + click: hide single series

>_ http_requests_total{route="/api/metadata/:contentId"}

⋮

Execute

Table

Graph

Explain

5m

< End time >

Medium res.

Unstacked

Stacked

Empty query result

This query returned no data.

>_ increase(http_requests_total[1m])

⋮

Execute

< Evaluation time >

Load time: 81ms Result series: 0

Empty query result

This query returned no data.

>_ rate(http_requests_total[1m])

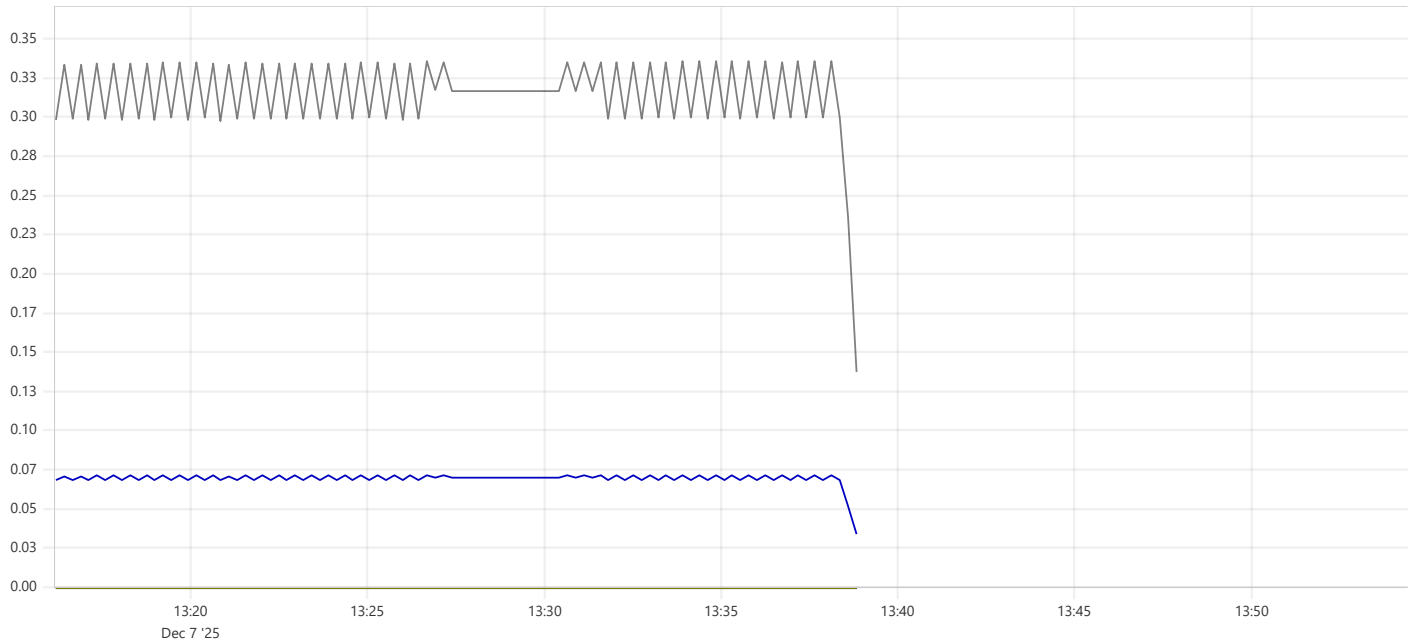
Execute

Table Graph Explain

1h

 < End time > Medium res.

Unstacked Stacked



- {container="p", endpoint="metrics", instance="10.244.1.117:8080", job="p-svc", method="GET", namespace="pspd", pod="p-deploy-6679b7fdc6-2qnl", route="/", service="p-svc", status_code="200"}
- {container="p", endpoint="metrics", instance="10.244.1.117:8080", job="p-svc", method="GET", namespace="pspd", pod="p-deploy-6679b7fdc6-2qnl", route="/api/browse", service="p-svc", status_code="200"}
- {container="p", endpoint="metrics", instance="10.244.1.117:8080", job="p-svc", method="GET", namespace="pspd", pod="p-deploy-6679b7fdc6-2qnl", route="/api/content", service="p-svc", status_code="200"}
- {container="p", endpoint="metrics", instance="10.244.1.117:8080", job="p-svc", method="GET", namespace="pspd", pod="p-deploy-6679b7fdc6-2qnl", route="/api/content", service="p-svc", status_code="200"}
- {container="p", endpoint="metrics", instance="10.244.1.117:8080", job="p-svc", method="GET", namespace="pspd", pod="p-deploy-6679b7fdc6-2qnl", route="/api/metadata/m2", service="p-svc", status_code="200"}
- {container="p", endpoint="metrics", instance="10.244.1.117:8080", job="p-svc", method="GET", namespace="pspd", pod="p-deploy-6679b7fdc6-2qnl", route="/healthz", service="p-svc", status_code="200"}
- {container="p", endpoint="metrics", instance="10.244.1.117:8080", job="p-svc", method="GET", namespace="pspd", pod="p-deploy-6679b7fdc6-2qnl", route="/metrics", service="p-svc", status_code="200"}

Click: show single series, Ctrl + click: hide single series

>_ sum(rate(http_requests_total{container="p"}[30m]))

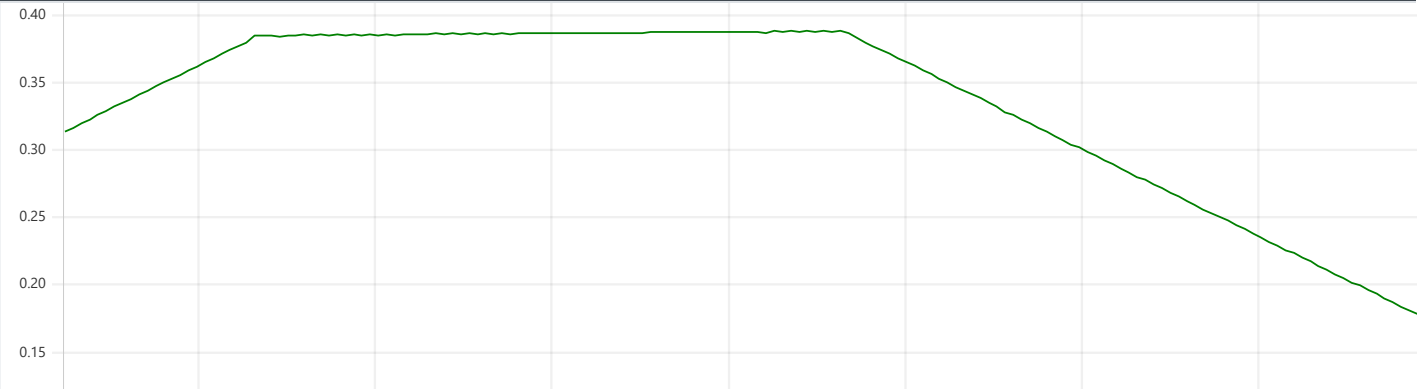
Execute

Table Graph Explain

1h

 < End time > Medium res.

Unstacked Stacked



`>_ histogram_quantile(0.95, sum by (le) (rate(http_request_duration_seconds_bucket{container="p"}[1m])))`

Execute

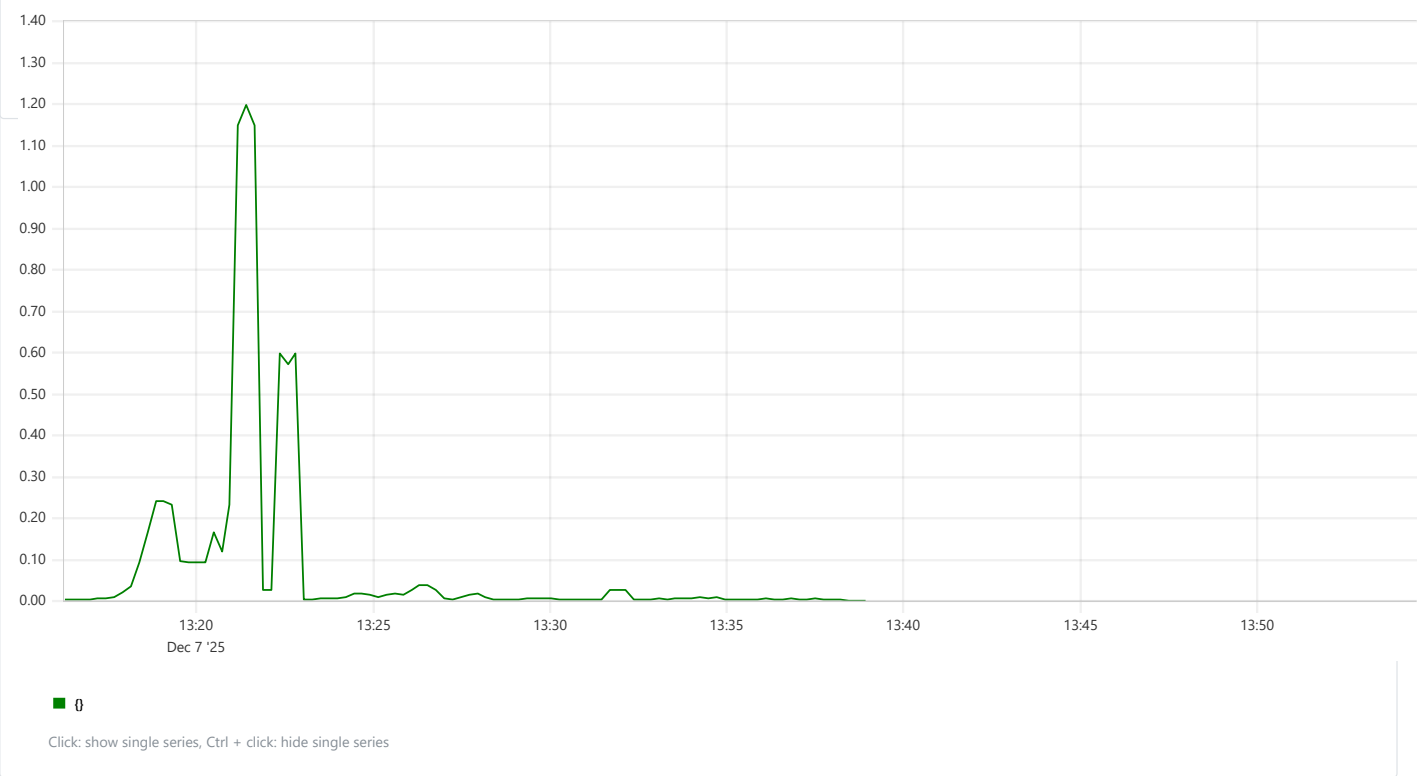
Table Graph Explain

1h

< End time 13:20 13:25 13:30 13:35 13:40 13:45 13:50

Medium res.

Unstacked Stacked



`>_ kube_horizontalpodautoscaler_status_current_replicas{namespace="pspd"}`

Execute

Table Graph Explain

1h

< 2025-12-07 13:50:52 × >

1m

Unstacked Stacked



13:36 13:37 13:38 13:39 13:40 13:41 13:42 13:43 13:44 13:45

Table Graph Explain

5m

End time

Medium res.

Unstacked Stacked

Empty query result

This query returned no data.

Click: show single series, Ctrl + click: hide single series

>

(max_over_time(kube_horizontalpodautoscaler_status_current_replicas{namespace="pspd",horizontalpodautoscaler="p-hpa"}[5m]) - min_over_time(kube_horizontalpodautoscaler_status_current_replicas{namespace="pspd",horizontalpodautoscaler="p-hpa"}[5m]))

:

Execute

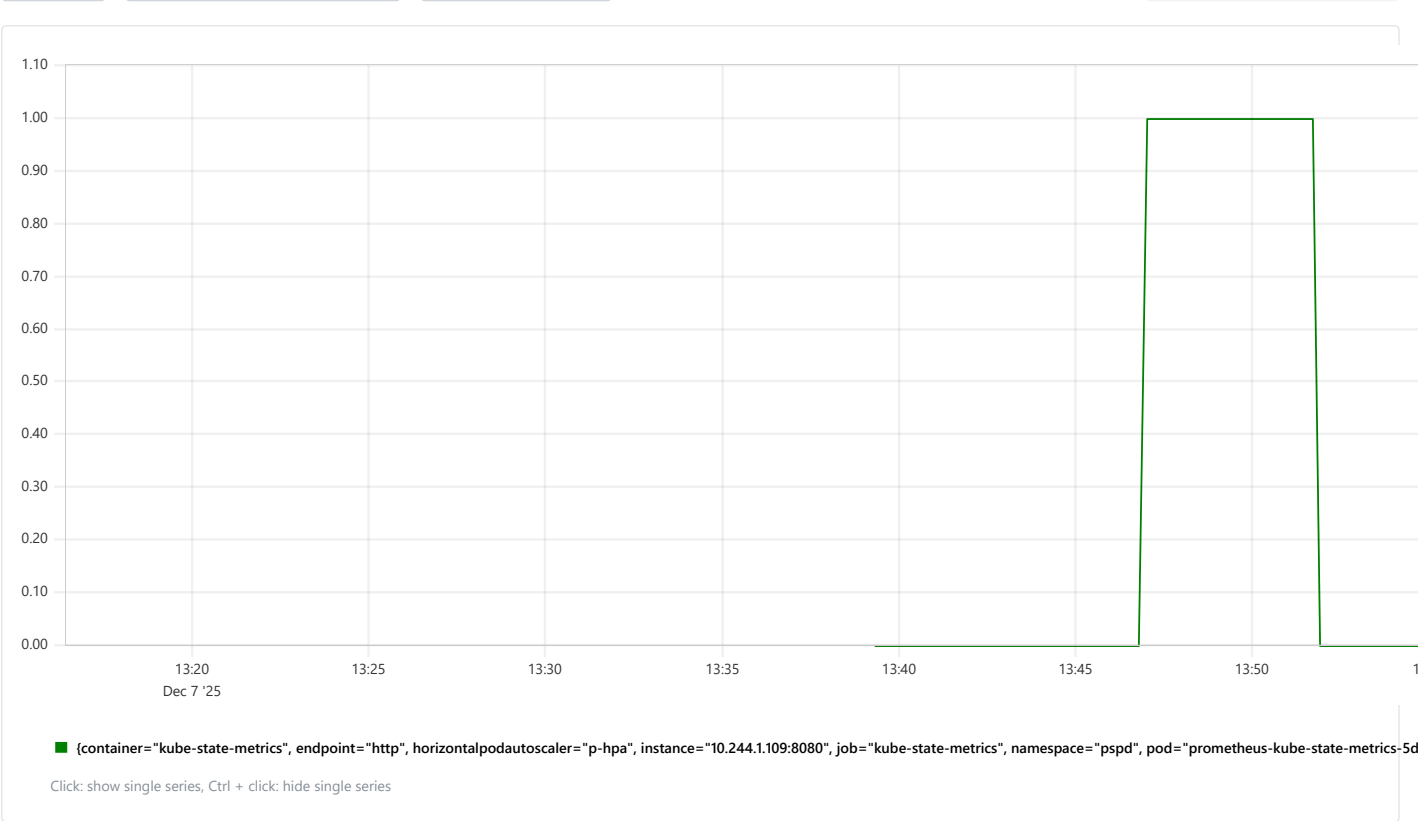
Table Graph Explain

1h

End time

Medium res.

Unstacked Stacked



13:20 13:25 13:30 13:35 13:40 13:45 13:50 1

Dec 7 '25

{container="kube-state-metrics", endpoint="http", horizontalpodautoscaler="p-hpa", instance="10.244.1.109:8080", job="kube-state-metrics", namespace="pspd", pod="prometheus-kube-state-metrics-5d

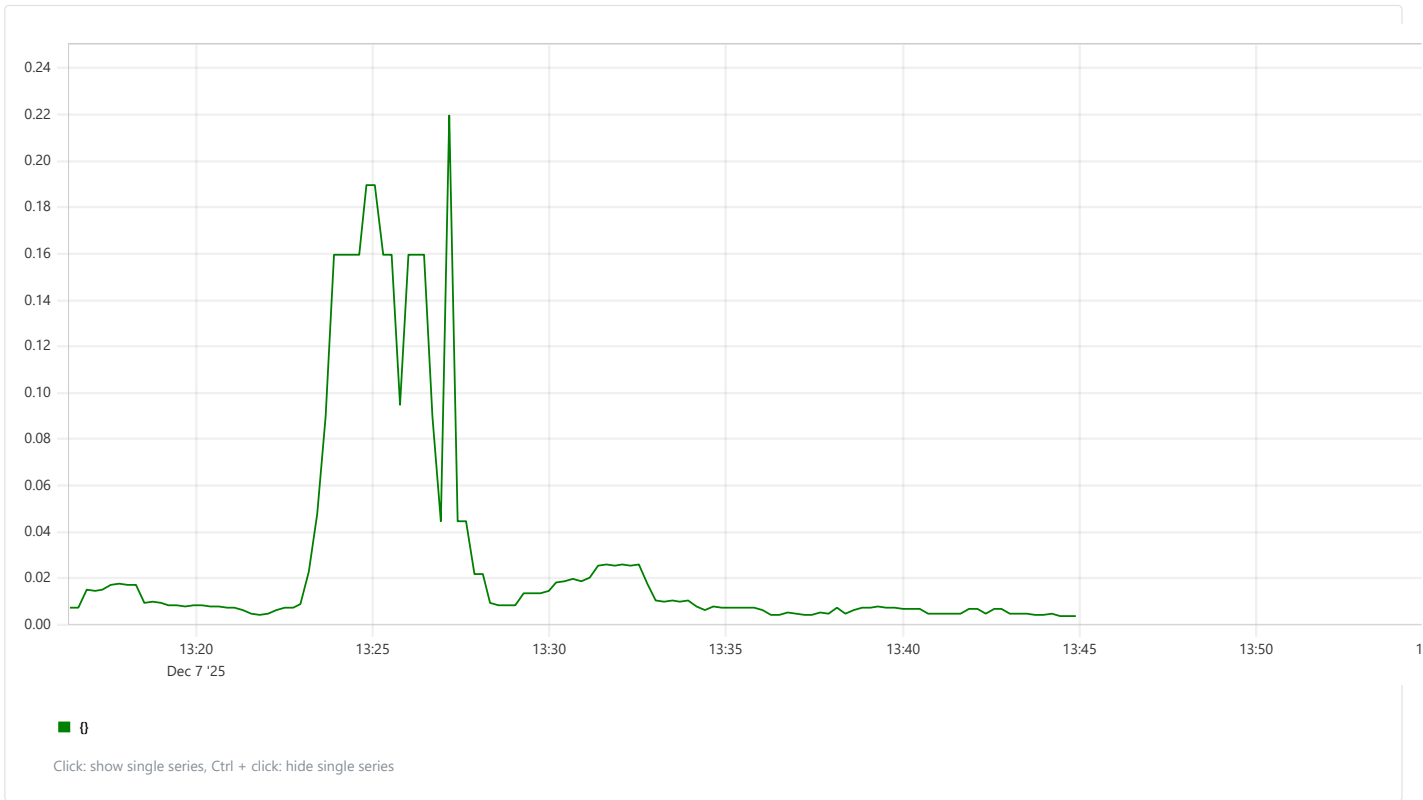
Click: show single series, Ctrl + click: hide single series

>

histogram_quantile(0.95, sum by (le) (rate(http_request_duration_seconds_bucket{container="p"}[2m] offset 5m)))

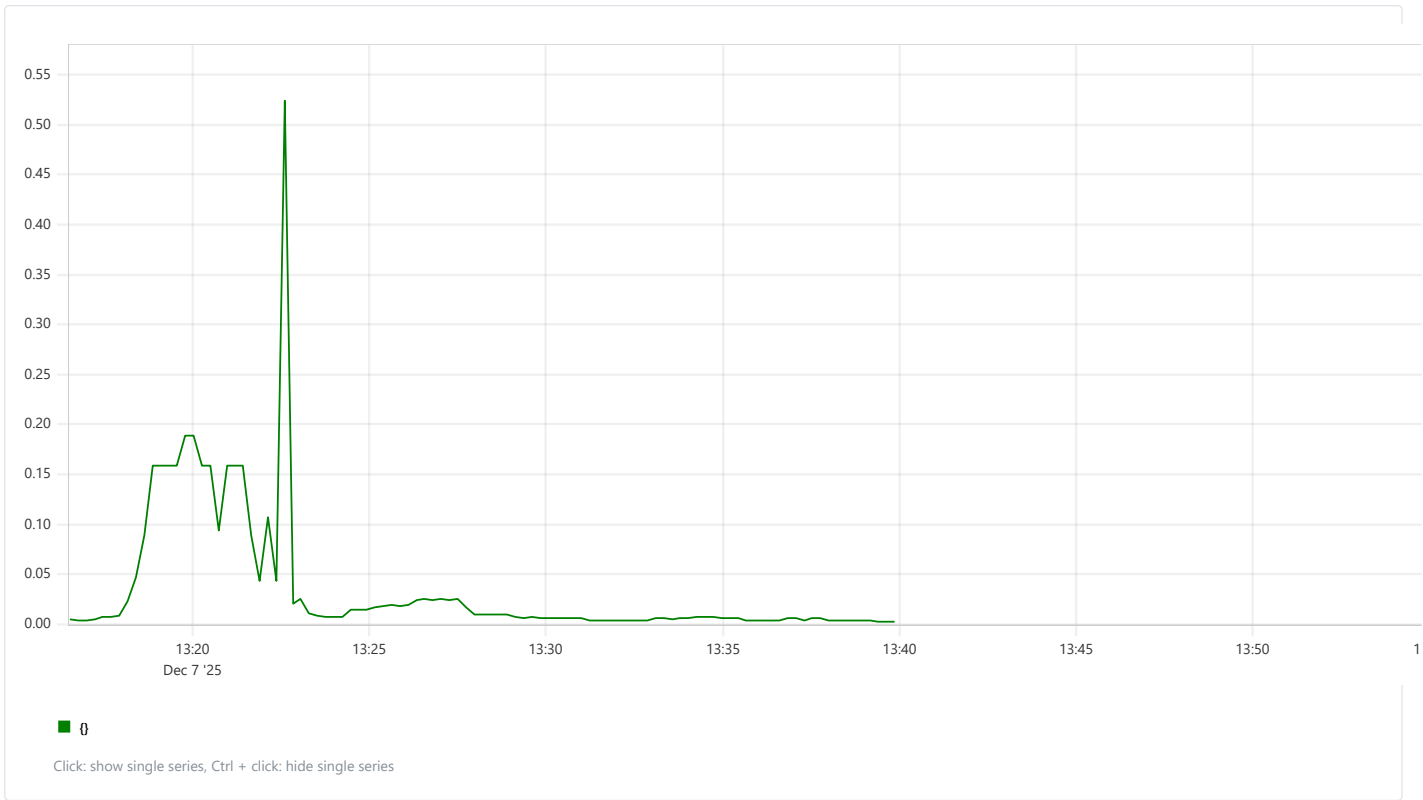
:

Execute



```
histogram_quantile(0.95,  
>_ sum by (1e) (rate(http_request_duration_seconds_bucket{container="p"}[2m]))  
)
```

Execute





Query

Alerts

