



Current Month Transactions

18325✓

Goal: 17339 (+5.69%)

Current Month Profit

\$71.68K✓

Goal: \$67.87K (+5.61%)


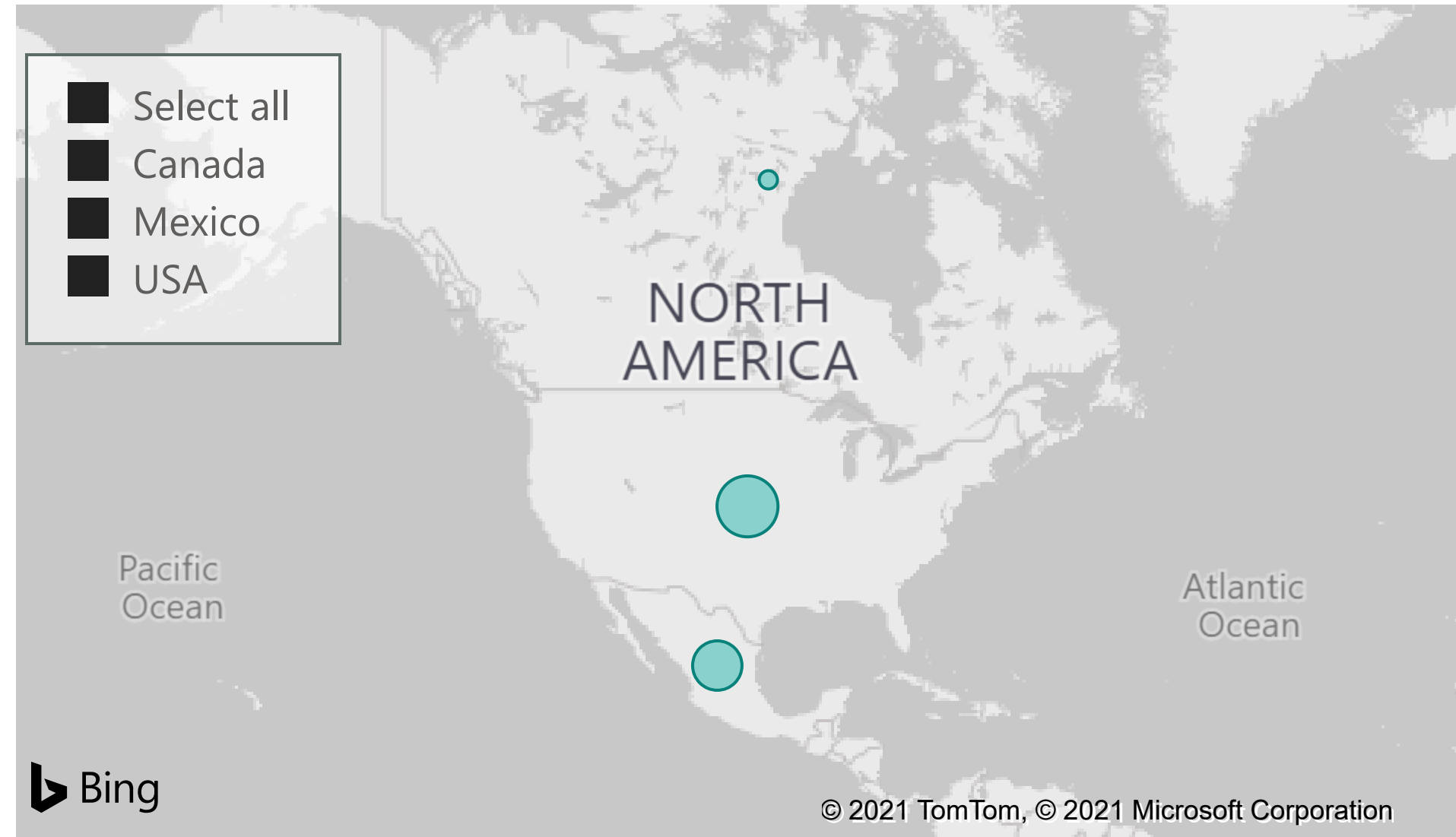
Current Month Returns

496!

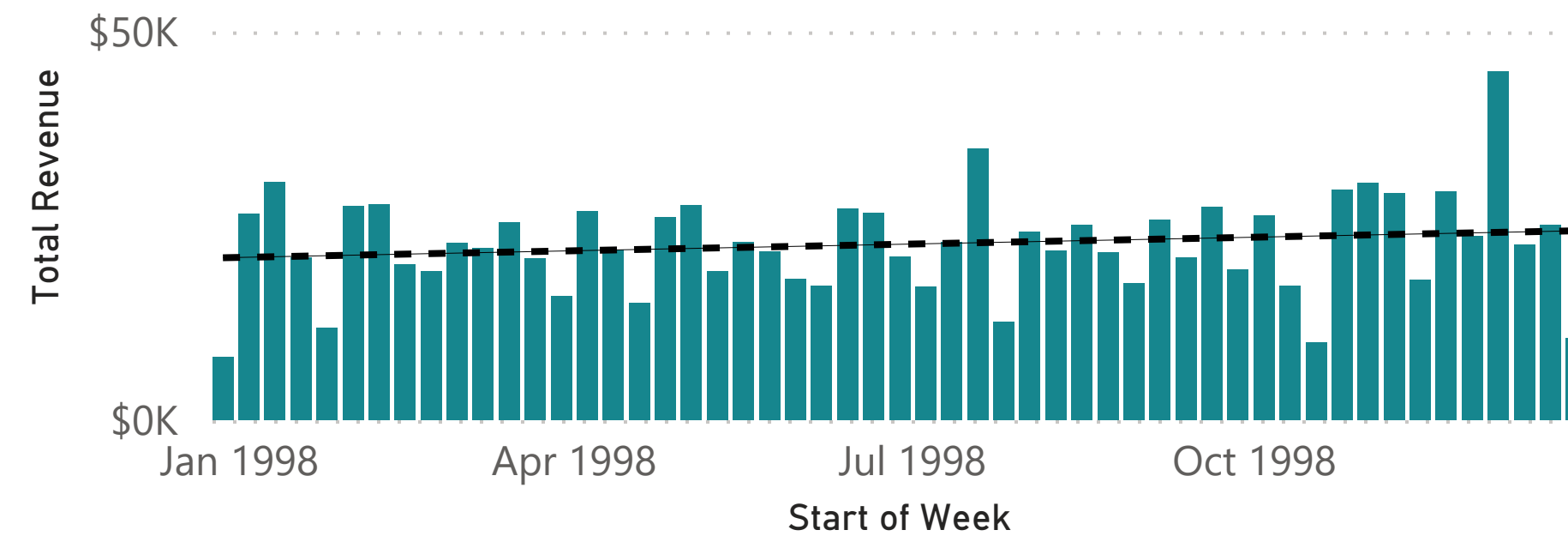
Goal: 482 (-2.9%)

Product Brand	Total Transactions	Total Profit	Profit Margin	Return Rate
Better	<div></div> 2823	\$9,179.32	61.15%	1.07%
Just Right	<div></div> 2558	\$9,283.25	59.54%	0.83%
Pleasant	<div></div> 2564	\$10,186.88	60.18%	0.92%
Carlson	<div></div> 2564	\$10,533.97	61.20%	0.97%
Landslide	<div></div> 3270	\$10,646.93	58.65%	0.98%
Bravo	<div></div> 2484	\$11,026.63	59.15%	0.82%
PigTail	<div></div> 3467	\$11,617.25	60.68%	1.04%
CDR	<div></div> 3078	\$12,062.13	58.98%	1.11%
Plato	<div></div> 3352	\$12,748.37	63.55%	1.06%
BBB Best	<div></div> 3514	\$12,991.34	62.12%	0.80%
Golden	<div></div> 3550	\$13,255.62	58.72%	0.88%
Super	<div></div> 3618	\$13,868.07	60.59%	0.96%
Sunset	<div></div> 3953	\$14,018.03	60.45%	1.03%
Carrington	<div></div> 3891	\$14,882.97	59.52%	0.78%
Imagine	<div></div> 3634	\$15,102.46	61.40%	1.06%
Big Time	<div></div> 3816	\$15,560.09	60.20%	1.05%
Cormorant	<div></div> 3744	\$15,749.36	61.60%	0.87%
Fort West	<div></div> 4108	\$15,834.21	59.80%	0.97%
Total	113668	\$449,626.65	59.94%	1.00%

Total Transactions by Country/Region



Weekly Revenue Trending



Revenue vs. Target

