

ROAD ACCIDENT ANALYSIS

Road Surface
All

Weather_Conditions
All

Total Cy Casualties

195.7K

-11.9%

Total Cy Accidents

144.4K

-11.7%

Cy Fatal Casualties

2855

-33.3%

Cy Serious Casualties

27.0K

-16.2%

Cy Slight Casualties

165.8K

-10.6%

CASUALTIES BY VEHICLE TYPE



Agricultural

399



Bike

15610



Bus

6573



Car

155804



Others

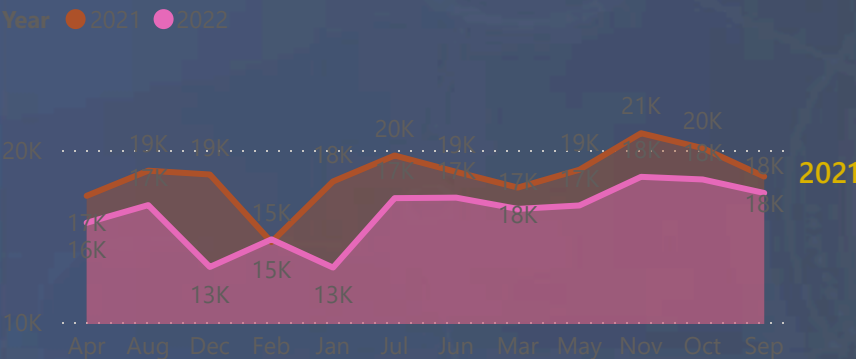
1446



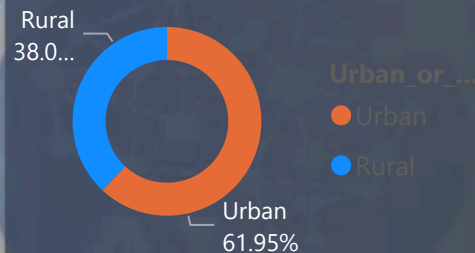
Var

15905

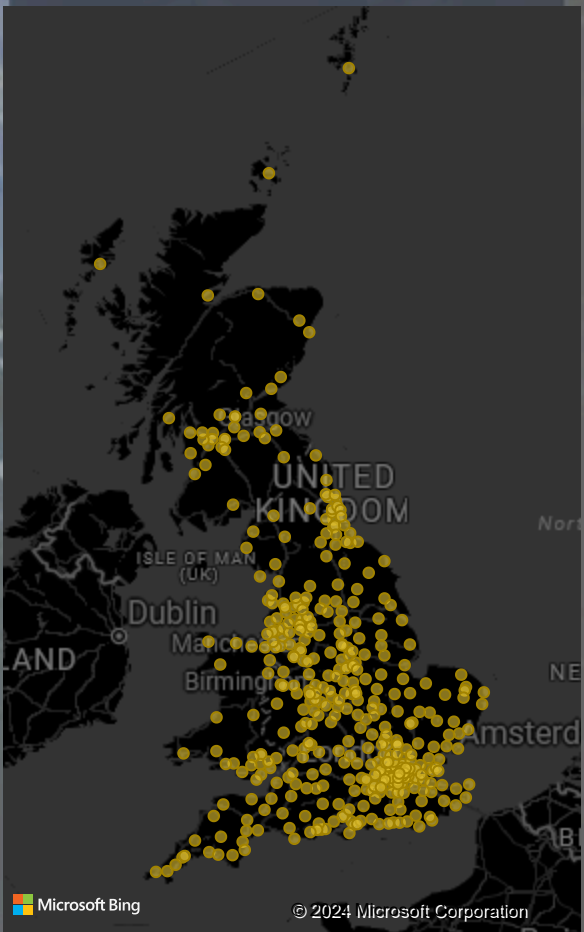
Cy Casualties Vs Py Casualties Monthly Trade



Cy Casualties By Urban/Rural



Casualties By Location



Cy Casualties by Road_Type



Casualties By Light Conditions

