

## UI Design – Personal Portfolio Site

### Requirements

- Portfolio website must be accessible over the internet
- The layout must be responsive; adapts to PC and smartphone screen ratios
- Must be a static website to reduce complexity and costing
- Must present developer contact information on a dedicated page
  - This page must include a link to download the developer's CV
- Must include information on a variety of the developer's projects
  - Presents 'cards' for individual projects
  - Cards link to project-specific writeup pages
  - A selection of cards must be presented on the home page
  - A dedicated projects page must feature all cards

## Wireframes

### Home Page

The home page presents a photo of the developer, alongside their name and a short description about their personality and interests. Below, a selection of project cards are then presented underneath a header, with a call-to-action button overlain for viewing more projects – which navigates to the projects page.

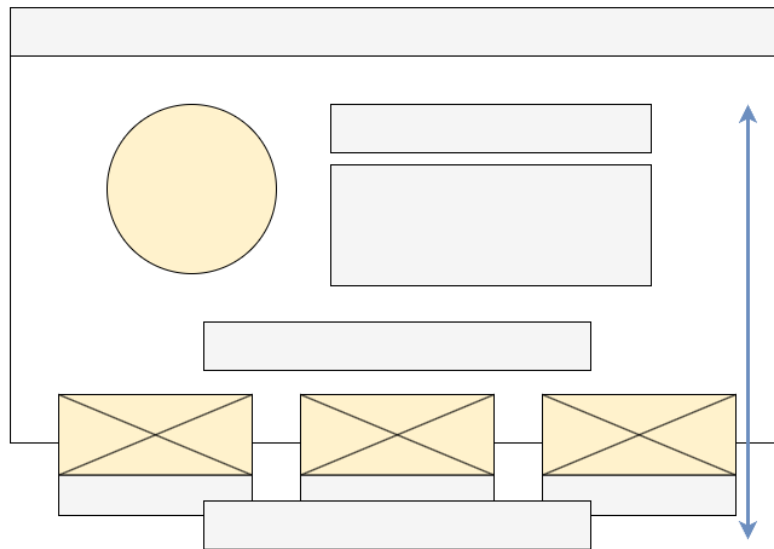


Figure 1 - Home Page wireframe (desktop)

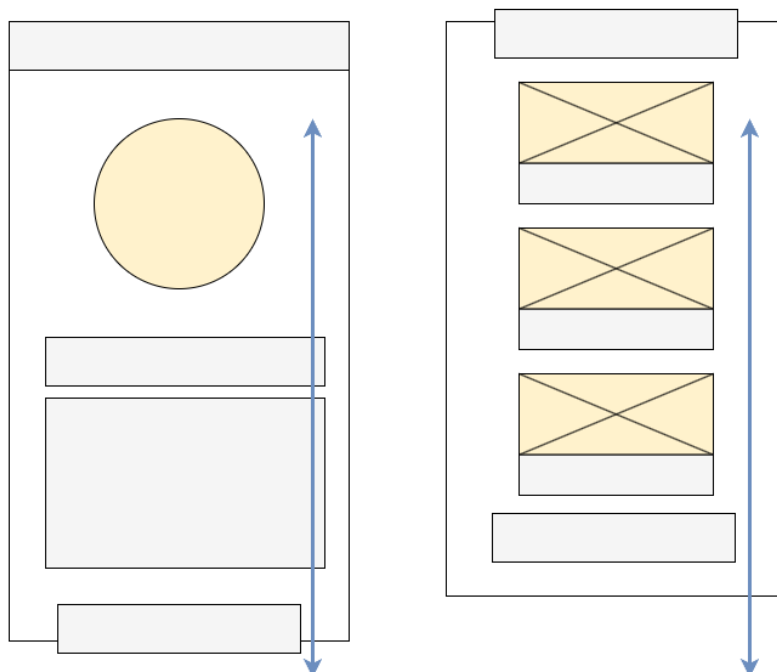
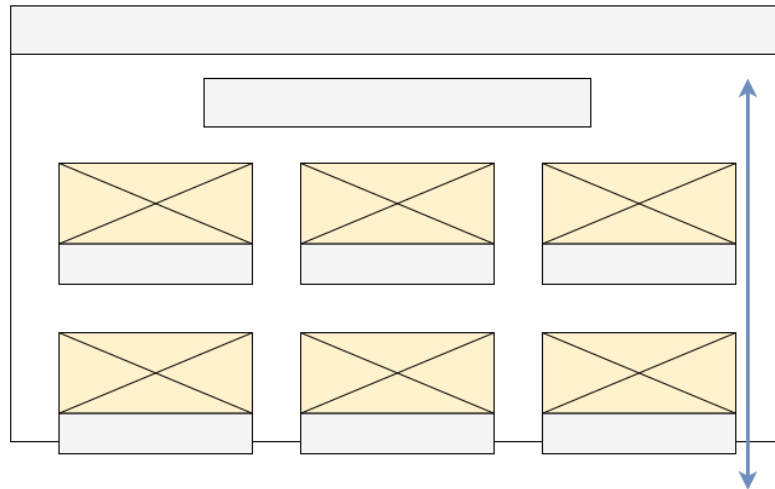


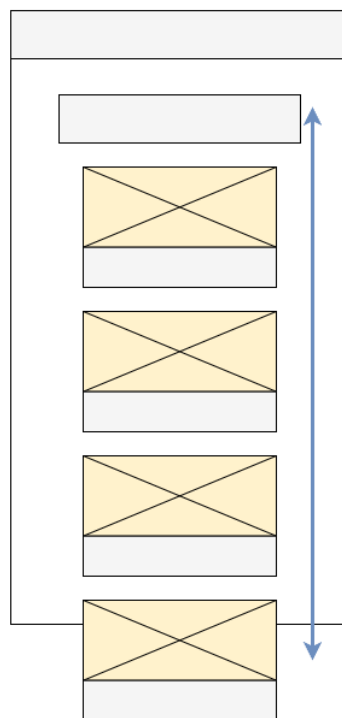
Figure 2 - Home Page wireframe (mobile)

### *Projects Page*

This page presents the full selection of project cards, each of which link to project-specific writeup pages. To navigate to other pages, the app bar can be used (top of the page).



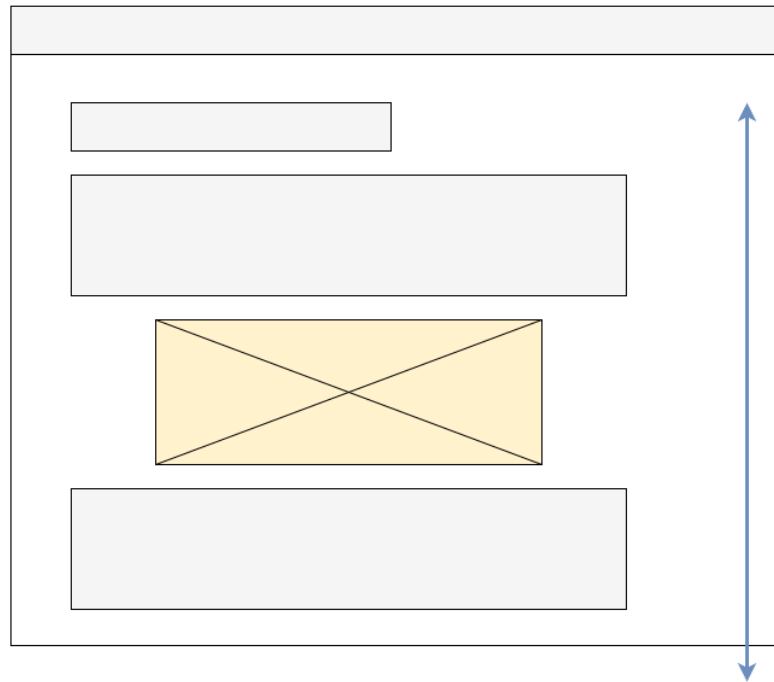
*Figure 3 - Projects page wireframe (desktop)*



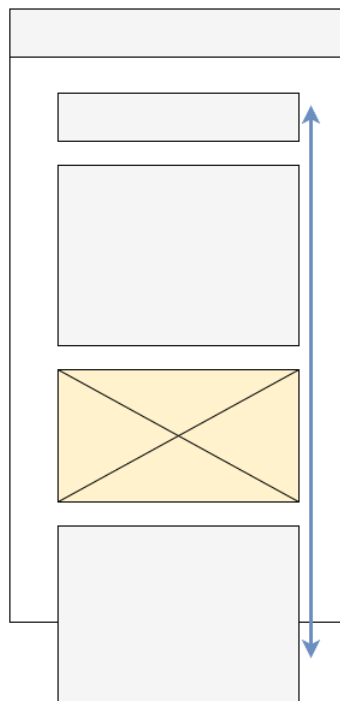
*Figure 4 - Projects page wireframe (mobile)*

### *Project Writeup Page*

Project writeup pages will vary with the projects themselves. They should be familiar to markdown documents – simple pages with headings, links and images.



*Figure 5 - Project Writeup page wireframe (desktop)*



*Figure 6 - Project Writeup page wireframe (mobile)*

## Contact Page

The contact page again presents a photo of the developer, alongside their contact details. Additionally, the user should have the option to download the developer's CV from this page (presented as a button).

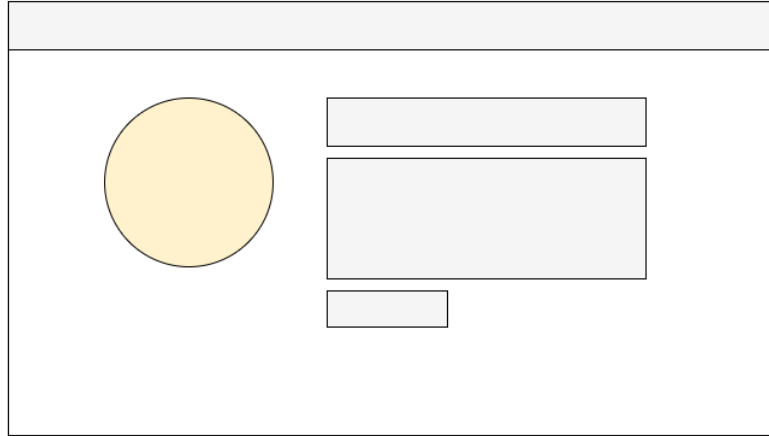


Figure 7 - Contact Page wireframe (desktop)

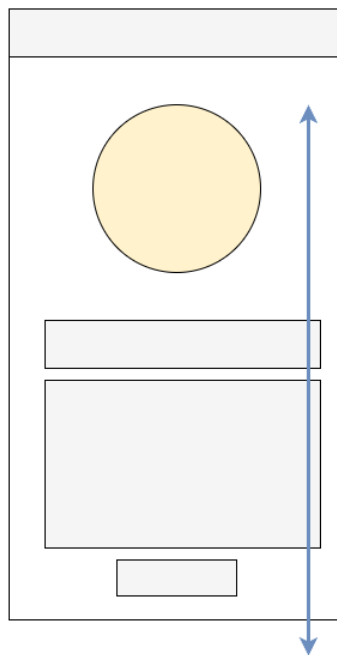


Figure 8 - Contact Page wireframe (mobile)