




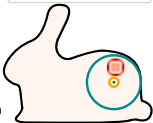
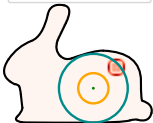
  $r_f = 0.034, \bar{\sigma} = 2088$   
  $r_f = 0.176, \bar{\sigma} = 0$

  $r_f = 0.034, \bar{\sigma} = 2088$   
  $r_f = 0.053, \bar{\sigma} = 0$

  $r_f = 0.034, \bar{\sigma} = 2088$   
  $r_f = 0.034, \bar{\sigma} = 2088$



$\times 10^3$   
1.6  
0.8  
0.0



Baseline



Ours



Boundary