

# Retail Sales Insights

## Q1 2019

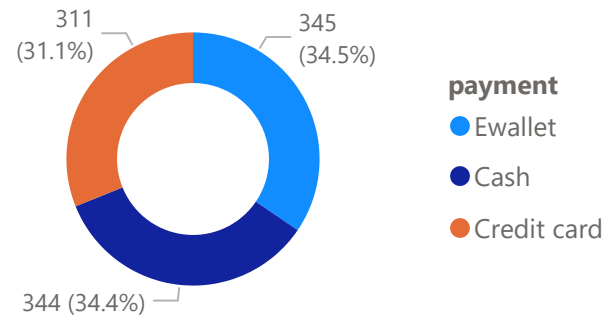
Sum of total  
**\$322.97K**

Average of rating  
**6.97**

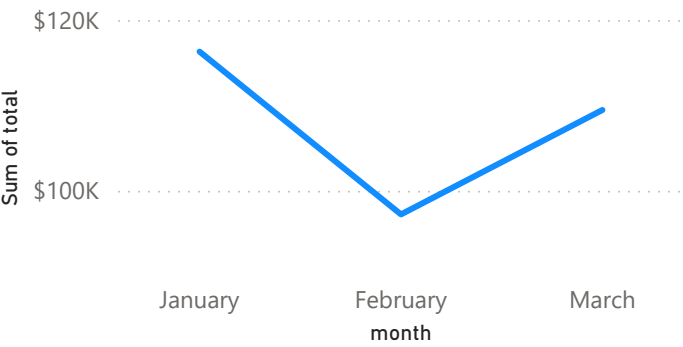
Sum of gross\_income  
**\$15.38K**

product_line	Sum of total
Electronic accessories	\$54,337.64
Fashion accessories	\$54,306.03
Food and beverages	\$56,144.96
Health and beauty	\$49,193.84
Home and lifestyle	\$53,861.96
Sports and travel	\$55,123.00
<b>Total</b>	<b>\$322,967.43</b>

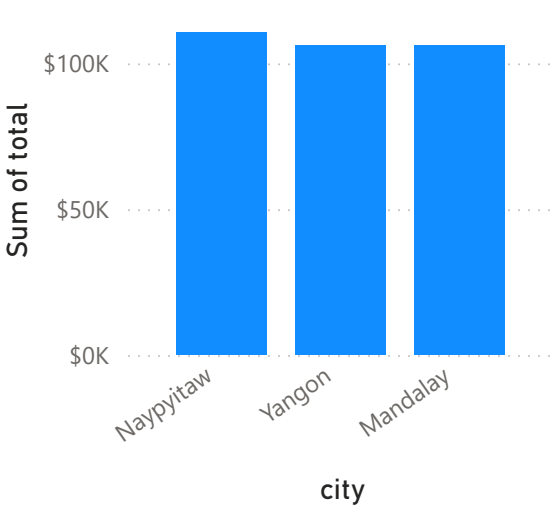
Count of invoice\_id by payment



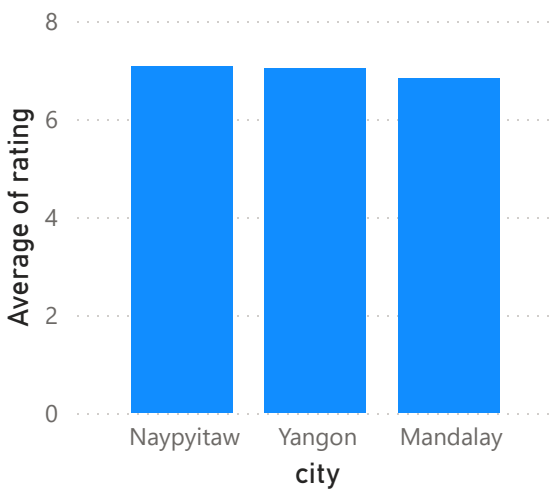
Sum of total by month



Sum of total by city



Average of rating by city



Sum of total by customer\_type

