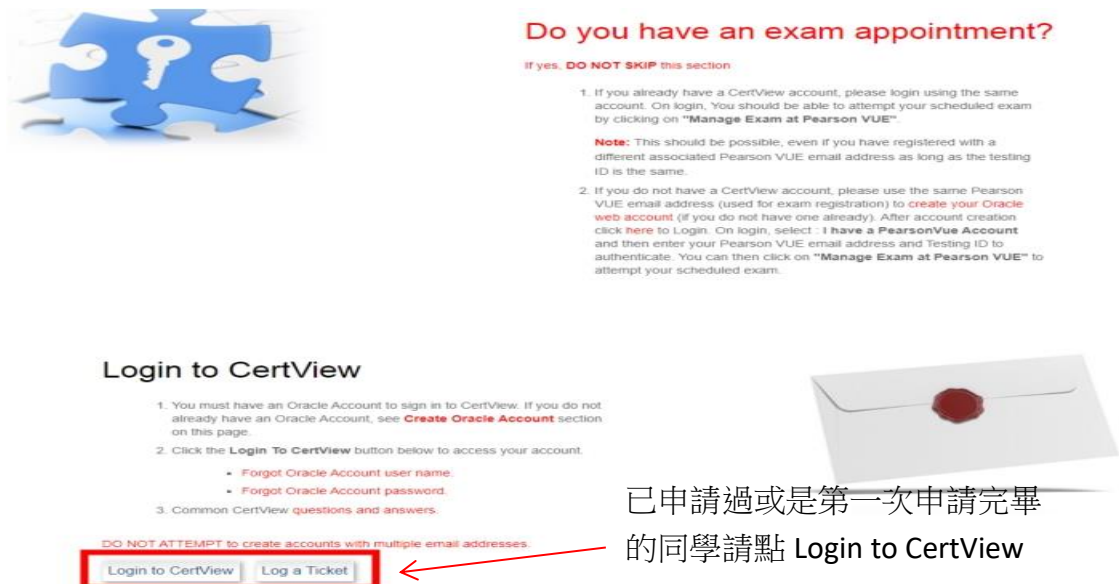


Oracle OC ID 申請方式

在瀏覽器上搜尋“certview login”，再點 Certview Public Page



進入後畫面



巨匠台北認證中心 電話 02-23826015

台北市中正區公園路 30 號 3F

*第一次申請 ORACLE 帳號請點”Create My Oracle Account Now”



Create Oracle Account

DO NOT ATTEMPT to create accounts with multiple email addresses.

1. Click the **Create My Oracle Account Now** button below to create your Oracle Account.

IMPORTANT Tips For Creating Your Oracle Account

- The name you use to create your Oracle Account must exactly match the identification that you will present at the Pearson VUE test center or to an online proctor at your test appointment.
- If there is a mismatch, you will not be allowed to take your exam and you may forfeit your exam fee.
- You will be required to verify your new Oracle Account.

2. Next, you will be required to verify your new Oracle Account.

- Log into the email account used for your account set up.
- Respond to the email from the Oracle Account team.

3. Once complete, come back to this screen and follow the steps under **Login to CertView**.

Create My Oracle Account Now

請填寫 以下資訊 有*字符號都需要填寫! 請填寫英文資訊喔

密碼必須同時包含大小寫字母和至少 1 個數字、不得包含或與電子郵件相符，且至少需有 8 個字元。 填寫完畢 請點選 **建立帳戶!**

ORACLE
University

建立您的 Oracle 帳戶

已經有 Oracle 帳戶? [登入](#)

電子郵件地址 *

密碼 *

重新輸入密碼 *

國家/地區 *
臺灣

姓名 *
中文姓氏 中文名字
英文姓名 *
英文姓氏 英文名字

職稱 *

公司電話 *

公司名稱 *

地址 *

鄉鎮市區 *

縣/市 *
-選擇-

郵遞區號 *

您的電子郵件地址即為您的使用者名稱。

密碼必須同時包含大小寫字母和至少 1 個數字、不得包含或與電子郵件相符，且至少需有 8 個字元。

巨匠台北認證中心 電話 02-23826015

台北市中正區公園路 30 號 3F

鄉鎮市區 *

縣/市 * -選擇-

郵遞區號 *

請傳送 Oracle 產品、服務和活動的行銷溝通內容給我。

訂閱 Oracle University 新聞簡訊：雲端運算/Administrator/開發人員新聞簡訊及/或工作團隊發展新聞簡訊 (適用於新進 IT 從業者)

您可以選擇停止接收所有行銷通訊：取消訂閱。

一旦點選「建立帳戶」按鈕，即表示您了解並同意使用 Oracle 的網站將受到 [Oracle.com 使用條款](#) 限制。Oracle 對您個人資訊之蒐集與使用的相關詳細說明，包括存取、留存、修正、刪除、安全性、跨國轉移及其他主題方面的資訊，均記載於 [Oracle 隱私權聲明](#)。

[建立帳戶](#)

[帳戶協助](#) | [訂閱](#) | [取消訂閱](#) | [使用條款及隱私權](#) | [Cookie 偏好](#)

請收信確認 帳號資料



請至你的 EMAIL 信箱 點選 驗證電子郵件地址 確認信件 啟用 帳號



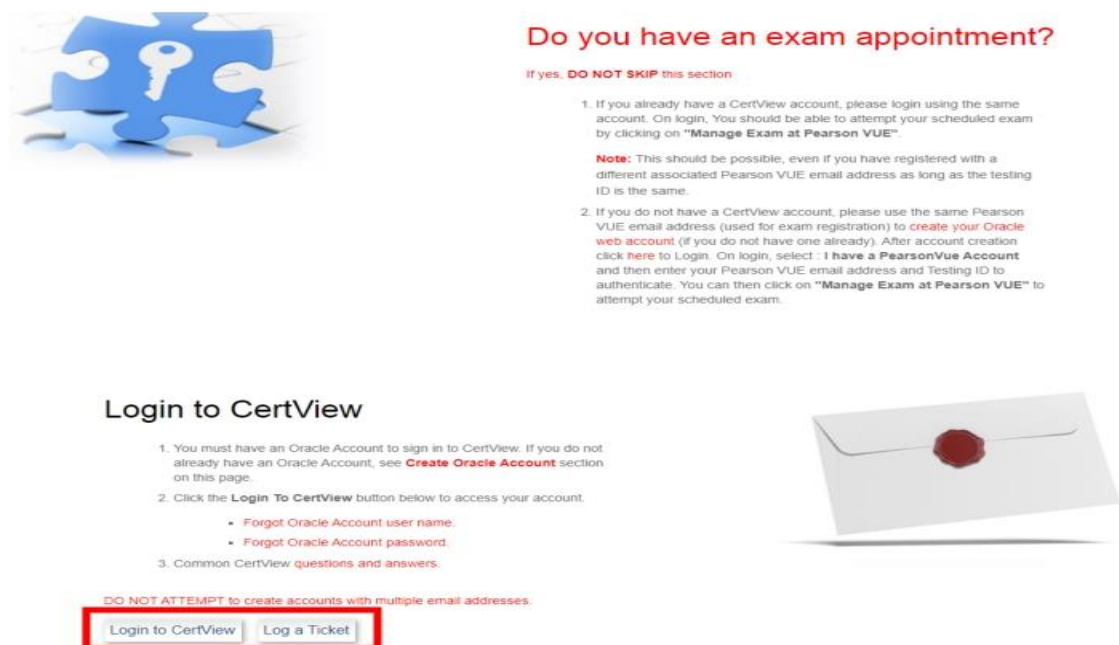
巨匠台北認證中心 電話 02-23826015

台北市中正區公園路 30 號 3F

出現恭喜 驗證成功 訊息



再來就是回到 Certview login 點 login to certview



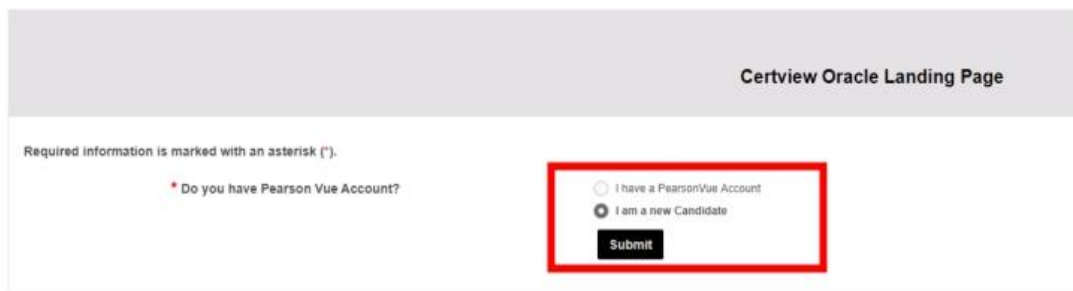
出現登入畫面 請填寫 帳號及密碼



巨匠台北認證中心 電話 02-23826015

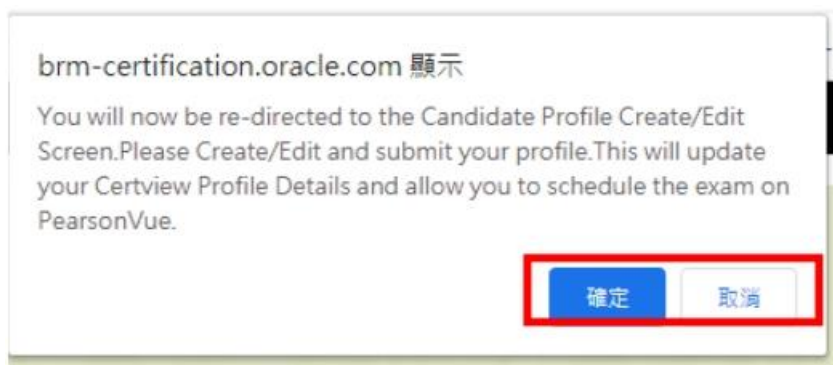
台北市中正區公園路 30 號 3F

選 I am a new Candidate (申請 OC ID)



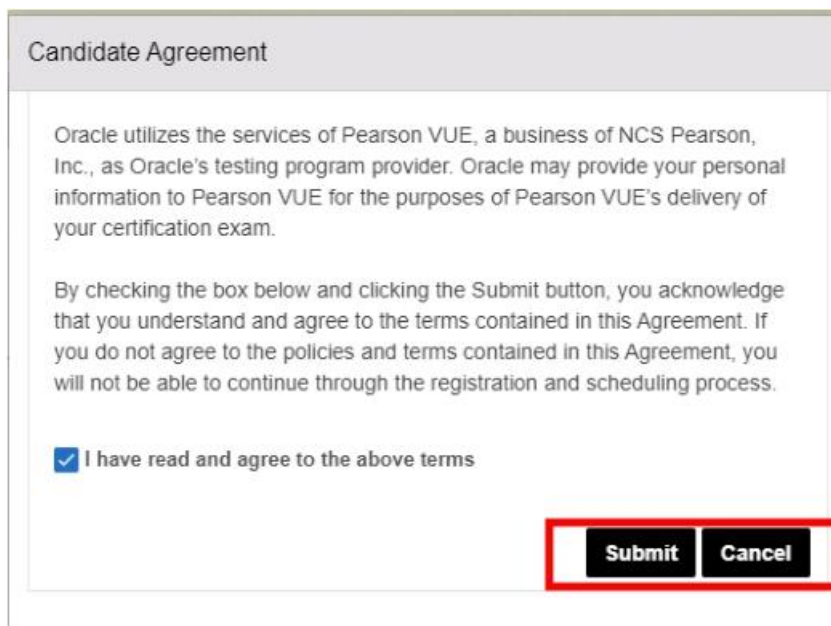
The image shows the 'Certview Oracle Landing Page' registration form. At the top right, it says 'Certview Oracle Landing Page'. Below this, a note states 'Required information is marked with an asterisk (*)'. The main question is '* Do you have Pearson Vue Account?'. There are two radio button options: 'I have a PearsonVue Account' (which is unselected) and 'I am a new Candidate' (which is selected). A 'Submit' button is located below these options. A red rectangular box highlights the radio button area and the 'Submit' button.

會跳出一個視窗 請點選 確定



The image shows a confirmation dialog box with the title 'brm-certification.oracle.com 顯示'. The text inside reads: 'You will now be re-directed to the Candidate Profile Create/Edit Screen. Please Create/Edit and submit your profile. This will update your Certview Profile Details and allow you to schedule the exam on PearsonVue.' At the bottom right, there are two buttons: '確定' (Confirm) and '取消' (Cancel). A red rectangular box highlights these two buttons.

打勾後點 Submit



The image shows the 'Candidate Agreement' form. The title 'Candidate Agreement' is at the top. The text describes Oracle's use of Pearson VUE services and the terms of the agreement. It states: 'By checking the box below and clicking the Submit button, you acknowledge that you understand and agree to the terms contained in this Agreement. If you do not agree to the policies and terms contained in this Agreement, you will not be able to continue through the registration and scheduling process.' Below this text, there is a checkbox labeled 'I have read and agree to the above terms', which is checked. At the bottom right, there are two buttons: 'Submit' and 'Cancel'. A red rectangular box highlights these two buttons.

會出現 你的資料 請再次確認 是否正確

Required information is marked with an asterisk (*)

Personal

Title :

* First Name/Given Name : Enter as it appears on your government issued ID

Middle Name :

* Last Name / Surname / Family Name : Enter as it appears on your government issued ID

Suffix : Example: Jr., Sr., II, III, IV

Affiliation :

Email and Testing ID

* Username :

Contact Information

Address Type :

* Address Line 1 :

Address Line 2 :

Address Line 3 :

請 填寫 安全資訊 問題

Security Information

* Security Question 1 :

* Answer 1 :

* Security Question 2 :

* Answer 2 :

請 點選 Submit

Additional Details

Is your employer a member of the Oracle Partner Network (OPN)?

☒ No ☐ Yes

* OPN Company ID :

* Company Name :

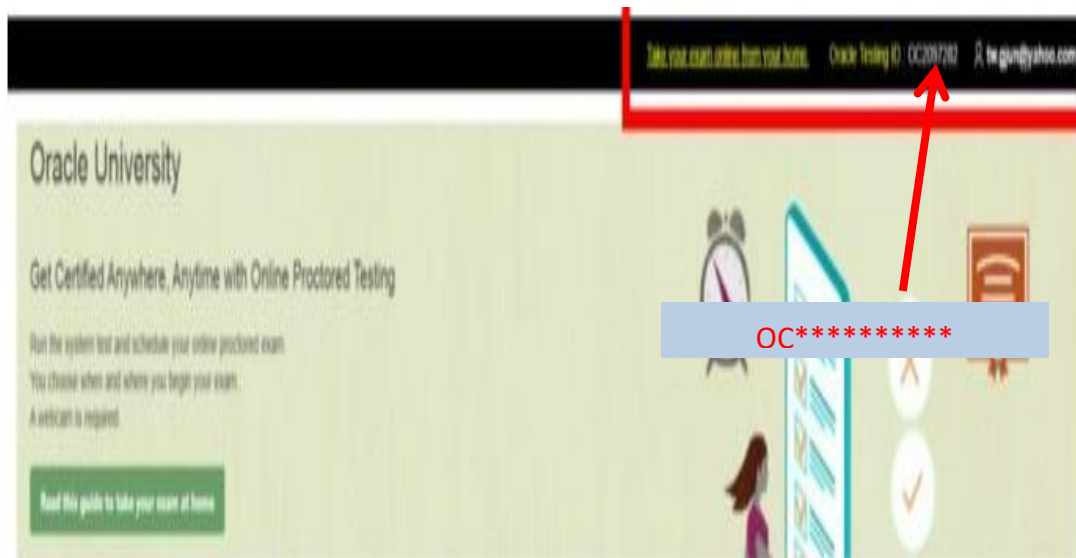
* Company Email Address :

Submit

巨匠台北認證中心 電話 02-23826015

台北市中正區公園路 30 號 3F

上面 會出現 Oracle Testing ID 請記下這個 ID 並在報考試時填上



在左半邊的地方可以查詢成績

