

Credit Card Transaction Report

Total Revenue

56.52M

Total Amount

46M

Total Interest

7.98M

Transactions

667K

Week_Start_Date

All

Q4

806.45M

Q3

734.04M

Q2

715.38M

Q1

710.63M

Gold Silver Blue Platinum

Median

VIP

High

Low

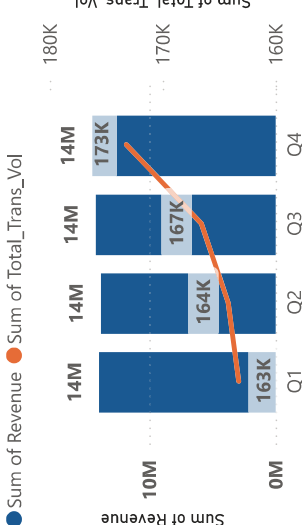
F M

742.66M 742.51M

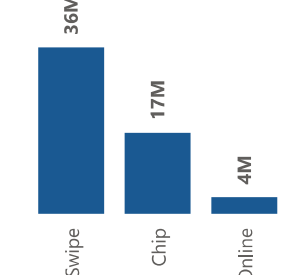
Card_Category Sum of Revenue Sum of Total_Trans_Amt Sum of Interest_Earned

Blue	47,188,611.62	37840749	6,614,172.62
Silver	5,659,108.98	4647596	821,922.98
Gold	2,533,682.16	2091362	384,755.16
Platinum	1,135,608.05	953314	161,629.05
Total	56,517,010.81	45533021	7,982,479.81

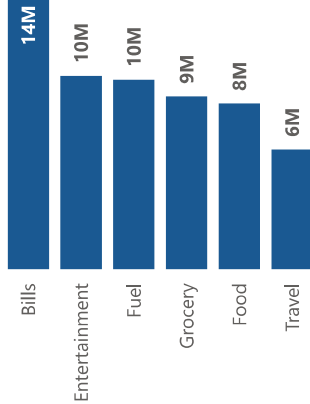
Revenue and Sum of Total_Trans_Vol by Qtr



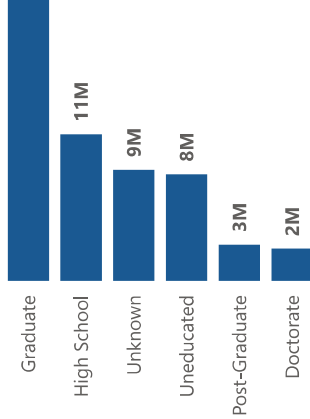
Revenue by Card Type



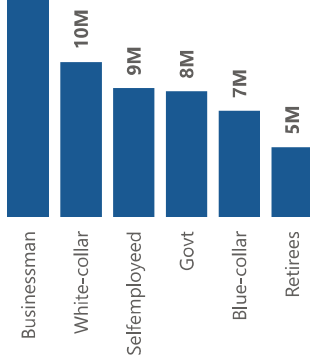
Revenue by Expenditure Type



Revenue by Education level



Revenue by Job Type



Revenue by Card Type

