

# Cucumber Report

31-Jul-2024, 12:29:22 am

Start : Jul 31, 12:29:15.626 am

End : Jul 31, 12:29:20.447 am

Duration : 4.821 s

Features

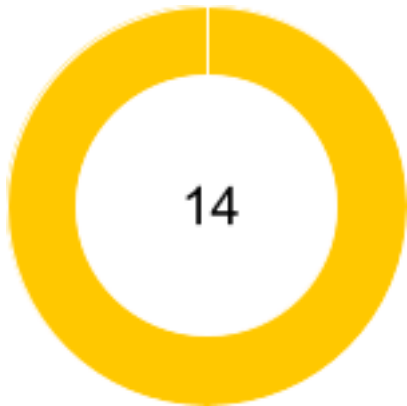
Scenarios

Steps

PASSED - 0  
FAILED - 1  
SKIPPED - 0

PASSED - 0  
FAILED - 1  
SKIPPED - 0

PASSED - 0  
FAILED - 0  
SKIPPED - 14



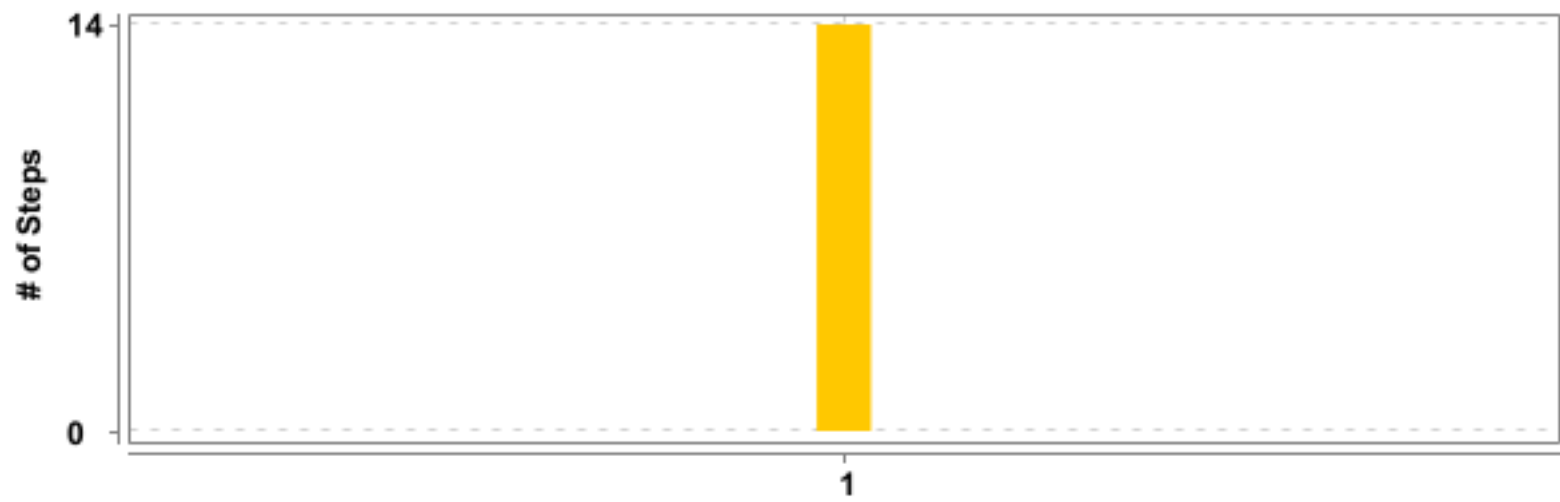
Feature		Scenario				Step			
Name	Duration	T	P	F	S	T	P	F	S
<u>Fill Profile Details Functionality</u>	4.821 s	1	0	1	0	14	0	0	14

#	Feature Name	Scenario Name
1	<u>Fill Profile Details Functionality</u>	<u>Fill profile Details</u>

TAG	Scenario				Feature			
Name	T	P	F	S	T	P	F	S
@FillProfileDetails	1	0	1	0	1	0	1	0
@Regression	1	0	1	0	1	0	1	0





#	Feature Name	T	P	F	S	Duration
1	<u>Fill Profile Details Functionality</u>	1	0	1	0	4.821 s

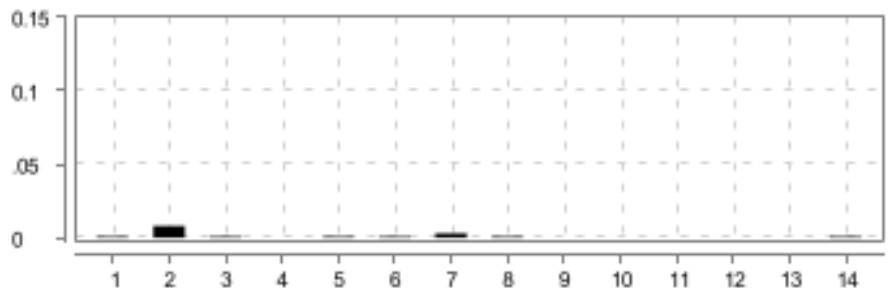



#	Feature Name	Scenario Name	T	P	F	S	Duration
1	<u>Fill Profile Details Functionality</u>	<u>Fill profile Details</u>	14	0	0	14	4.812 s

## Fill Profile Details Functionality

<b>FAILED</b>	<b>DURATION - 4.821 s</b>	Scenarios Total - 1 Pass - 0 Fail - 1 Skip - 0		Steps Total - 14 Pass - 0 Fail - 0 Skip - 14	
/ 12:29:15.626 am // 12:29:20.447 am /					

## Fill profile Details

<b>FAILED</b>	<b>DURATION - 4.812 s</b>		Steps Total - 14 Pass - 0 Fail - 0 Skip - 14	
/ 12:29:15.635 am // 12:29:20.447 am /				
Fill Profile Details Functionality				
@FillProfileDetails @Regression				

#	Step / Hook Details	Status	Duration
	<p>BEFORE - stepDefinitions.HomeScreenStepDef.launchAndInstallApp(io.cucumber.java.Scenario)</p> <p>org.openqa.selenium.SessionNotCreatedException: Could not start a new session. Response code 500. Message: An unknown server-side error occurred while processing the command. Original error: Cannot verify the signature of 'C:\Users\leknoorsingh\AppData\Local\Programs\Appium Server GUI\resources\app\node_modules\appium\node_modules\appium-uiautomator2-server\apk\appium-uiautomator2-server-v4.27.0.apk'. Original error: The 'java.exe' binary could not be found neither in PATH nor under JAVA_HOME (The JAVA_HOME environment variable is not set for the current process) Host info: host: 'IN-75272J3', ip: '192.168.29.123' Build info: version: '4.11.0', revision: '040bc5406b' System info: os.name: 'Windows 11', os.arch: 'amd64', os.version: '10.0', java.version: '17.0.3' Driver info: io.appium.java_client.android.AndroidDriver Command: [null, newSession {capabilities=[{appium:app=C:\Users\leknoorsingh\workspace\AndrdAppumDesign\src\test\resources\app\in.workindia.apk, platformName=ANDROID}], desiredCapabilities=Capabilities {app: C:\Users\leknoorsingh\leclips..., platformName: ANDROID}}] Capabilities {app: C:\Users\leknoorsingh\leclips..., platformName: ANDROID}</p> <p>at org.openqa.selenium.remote.ProtocolHandshake.createSession(ProtocolHandshake.java:140)  at java.base/jdk.internal.reflect.NativeMethodAccessorImpl.invoke0(Native Method)  at java.base/jdk.internal.reflect.NativeMethodAccessorImpl.invoke(NativeMethodAccessorImpl.java:77)  at java.base/jdk.internal.reflect.DelegatingMethodAccessorImpl.invoke(DelegatingMethodAccessorImpl.java:43)  at java.base/java.lang.reflect.Method.invoke(Method.java:568)  at io.appium.java_client.remote.AppiumProtocolHandshake.createSession(AppiumProtocolHandshake.java:133)  at io.appium.java_client.remote.AppiumProtocolHandshake.createSession(AppiumProtocolHandshake.java:102)  at io.appium.java_client.remote.AppiumCommandExecutor.createSession(AppiumCommandExecutor.java:182)</p>	<b>FAILED</b>	4.748 s

#	Step / Hook Details	Status	Duration				
	at io.appium.java_client.remote.AppiumCommandExecutor.execute(AppiumCommandExecutor.java:250) at org.openqa.selenium.remote.RemoteWebDriver.execute(RemoteWebDriver.java:518) at io.appium.java_client.AppiumDriver.startSession(AppiumDriver.java:274) at org.openqa.selenium.remote.RemoteWebDriver.<init>(RemoteWebDriver.java:159) at io.appium.java_client.AppiumDriver.<init>(AppiumDriver.java:89) at io.appium.java_client.AppiumDriver.<init>(AppiumDriver.java:101) at io.appium.java_client.android.AndroidDriver.<init>(AndroidDriver.java:113) at utility.CommonUtils.getAndroidDriver(CommonUtils.java:94) at stepDefinitions.HomeScreenStepDef.launchAndInstallApp(HomeScreenStepDef.java:39)						
1	Given Work India app is installed	SKIPPED	0.001 s				
2	When user enter full_name, mobile_number	SKIPPED	0.008 s				
	<table><tr><td>full_name</td><td>mobile_number</td></tr><tr><td>Test_NAGP</td><td>9898999999</td></tr></table>			full_name	mobile_number	Test_NAGP	9898999999
	full_name			mobile_number			
Test_NAGP	9898999999						
3	Then user clicks on submit button	SKIPPED	0.001 s				
4	Then user lands on choosecity screen	SKIPPED	0.000 s				
5	Then user selects city "PUNE"	SKIPPED	0.001 s				
6	Then user enters nearest place "Aundh"	SKIPPED	0.001 s				
7	Then user clicks on submit button on choose city screen	SKIPPED	0.003 s				
8	Then user fills the profile detials "Male" "Graduate" "English" "GoodEnglish" "Fresher" "25 Years" "Counter Sales"	SKIPPED	0.001 s				
9	Then user clicks on submit button on fill profile details screen	SKIPPED	0.000 s				
10	Then user lands on about yourself screen	SKIPPED	0.000 s				
11	Then user selects the degree"BCom"	SKIPPED	0.000 s				
12	Then user clicks on submit button on about yourself screen	SKIPPED	0.000 s				
13	Then user lands on select language screen	SKIPPED	0.000 s				
14	Then user select language "English"	SKIPPED	0.001 s				
	AFTER - stepDefinitions.HomeScreenStepDef.afterScenario(io.cucumber.java.Scenario)	FAILED	0.006 s				
	java.lang.NullPointerException: Cannot invoke "io.appium.java_client.android.AndroidDriver.getScreenshotAs(org.openqa.selenium.OutputType)" because "stepDefinitions.HomeScreenStepDef.driver" is null at stepDefinitions.HomeScreenStepDef.afterScenario(HomeScreenStepDef.java:58)						