

First Order Date

First Order Date:01-03-2014

First Order Date

First Order Date

First Order Date:01-05-2014

First Order Date

Total Sales: \$501,239.89

Total Sales: \$678,781.24

Average Sales per Order

Avg Sales Per Order: 215.77

Average Sales per Order

Average Sales per Order (2)

Avg Sales Per Order: 238.34

Average Sales per Order (2)

No. of Customers

No. of Customers: 629

No. of Customers

No. of Customers

No. of Customers (2)

No. of Customers: 674

No. of Customers (2)

No. of Customers (2)

No. of Orders

No. of Order: 1175

No. of Orders

No. of Orders (2)

No. of Order: 1401

No. of Orders (2)

No. of Products in Sale

No. of Products in Sales: 1310

No. of Products in Sale

No. of Products in Sale

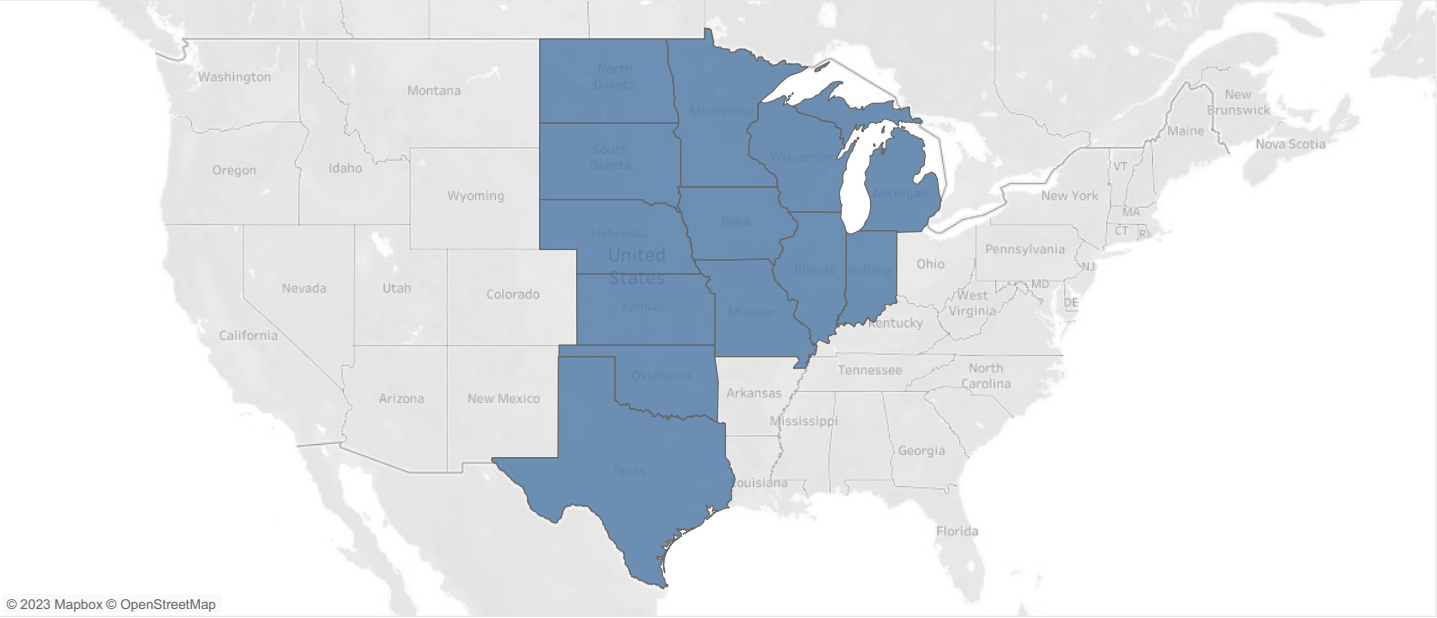
No. of Products in Sale (2)

No. of Products in Sales: 1422

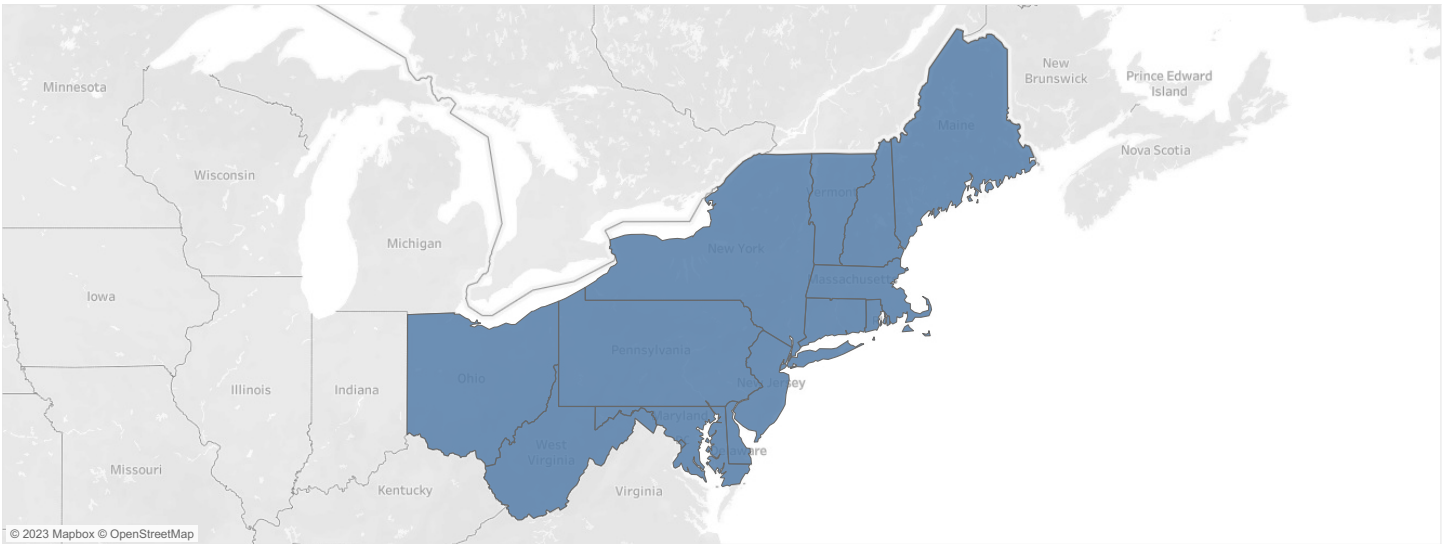
No. of Products in Sale (2)

No. of Products in Sale (2)

Map



Map (2)



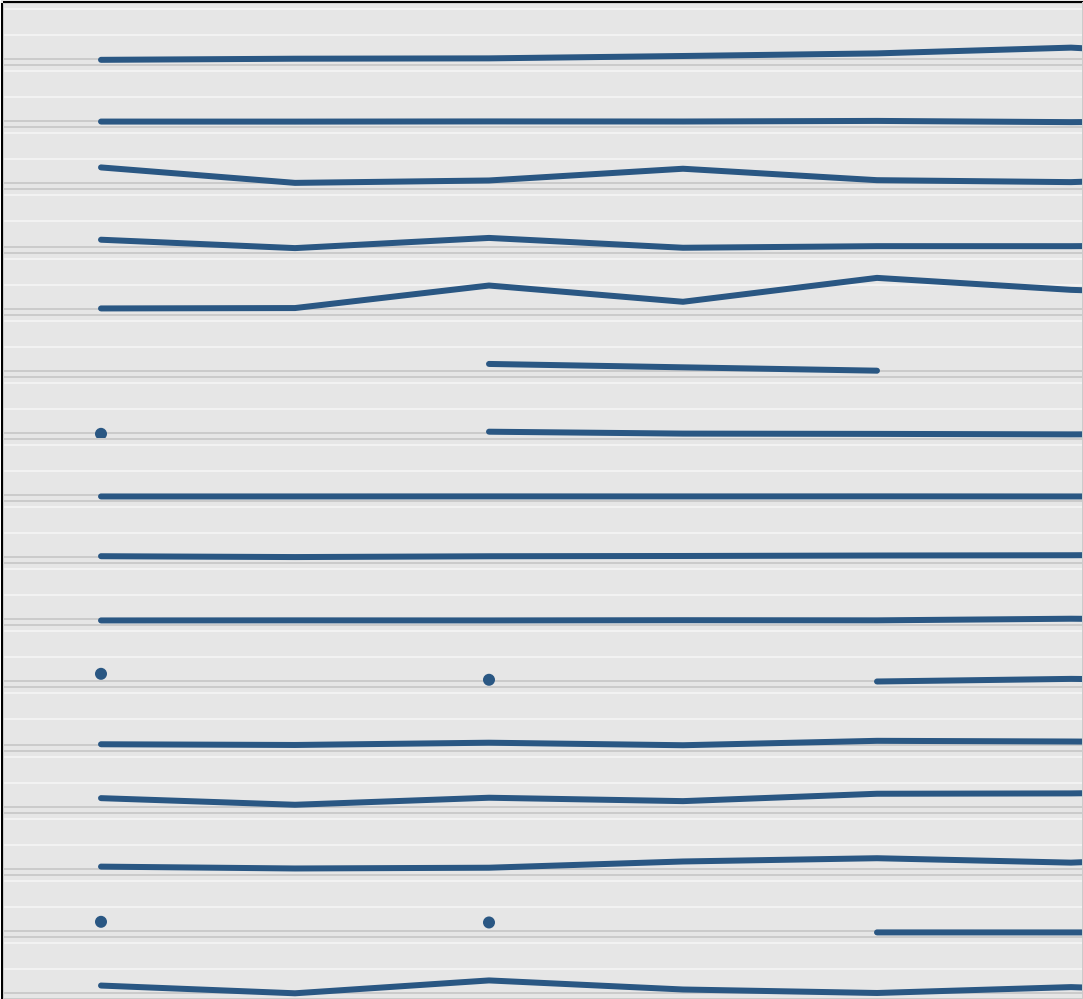
Sales Table

Sub-Category	Sales	Min. Sales	Max. Sales
Accessories	33,956	2	1,929
Appliances	23,582	0	2,405
Art	5,765	1	210
Binders	56,923	1	9,893
Bookcases	24,157	68	2,396
Chairs	85,231	27	3,505
Copiers	37,260	320	17,500
Envelopes	4,637	2	605
Fasteners	778	2	58
Furnishings	15,254	2	1,336
Labels	2,451	2	492
Machines	26,797	84	8,160
Paper	17,492	4	629
Phones	72,403	6	2,736
Storage	45,930	9	1,555
Supplies	9,467	2	4,164
Tables	39,155	67	2,679

Sales Table (2)


Sub-Category	Sales	Min. Sales	Max. Sales
Accessories	45,033	3	2,310
Appliances	34,188	2	2,625
Art	7,486	2	289
Binders	53,498	1	4,355
Bookcases	43,819	35	4,405
Chairs	96,261	48	4,416
Copiers	53,219	480	11,200
Envelopes	4,376	2	362
Fasteners	820	1	41
Furnishings	29,071	3	1,049
Labels	2,603	3	122
Machines	66,106	13	9,100
Paper	20,173	3	448
Phones	100,615	3	4,549
Storage	71,613	8	2,934
Supplies	10,760	3	4,664
Tables	39,140	27	2,065

Line chart



- Sub-Category
- Appliances
 - Art
 - Binders
 - Bookcases
 - Chairs
 - Copiers
 - Envelopes
 - Fasteners
 - Furnishings
 - Labels
 - Machines
 - Paper
 - Phones
 - Storage
 - Supplies
 - Tables

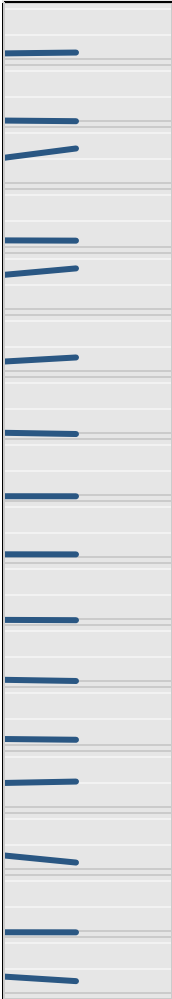
Line chart



Sub-Category

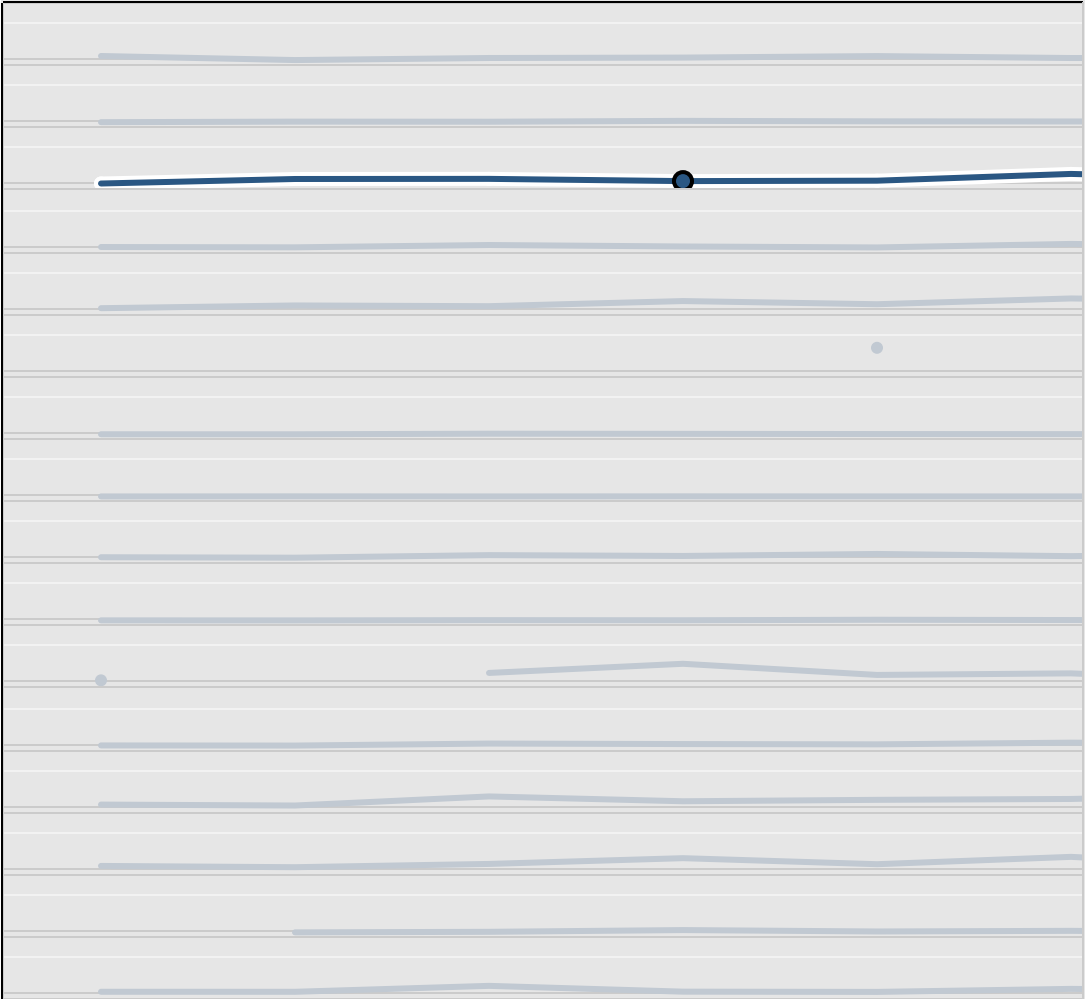
- Appliances
- Art
- Binders
- Bookcases
- Chairs
- Copiers
- Envelopes
- Fasteners
- Furnishings
- Labels
- Machines
- Paper
- Phones
- Storage
- Supplies
- Tables

Line chart



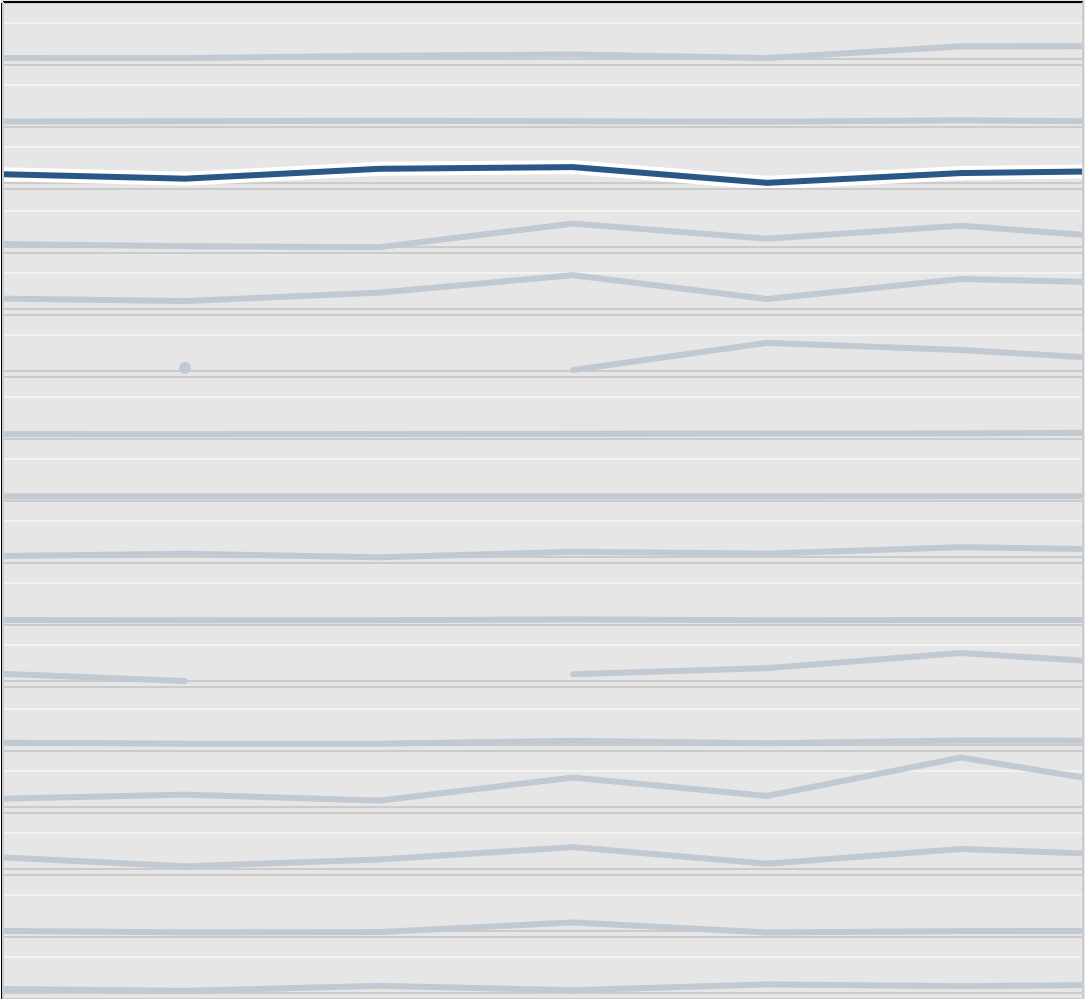
- Sub-Category
- Appliances
 - Art
 - Binders
 - Bookcases
 - Chairs
 - Copiers
 - Envelopes
 - Fasteners
 - Furnishings
 - Labels
 - Machines
 - Paper
 - Phones
 - Storage
 - Supplies
 - Tables

Line chart (2)



- Sub-Category
- Appliances
 - Art
 - Binders
 - Bookcases
 - Chairs
 - Copiers
 - Envelopes
 - Fasteners
 - Furnishings
 - Labels
 - Machines
 - Paper
 - Phones
 - Storage
 - Supplies
 - Tables


Line chart (2)



Sub-Category

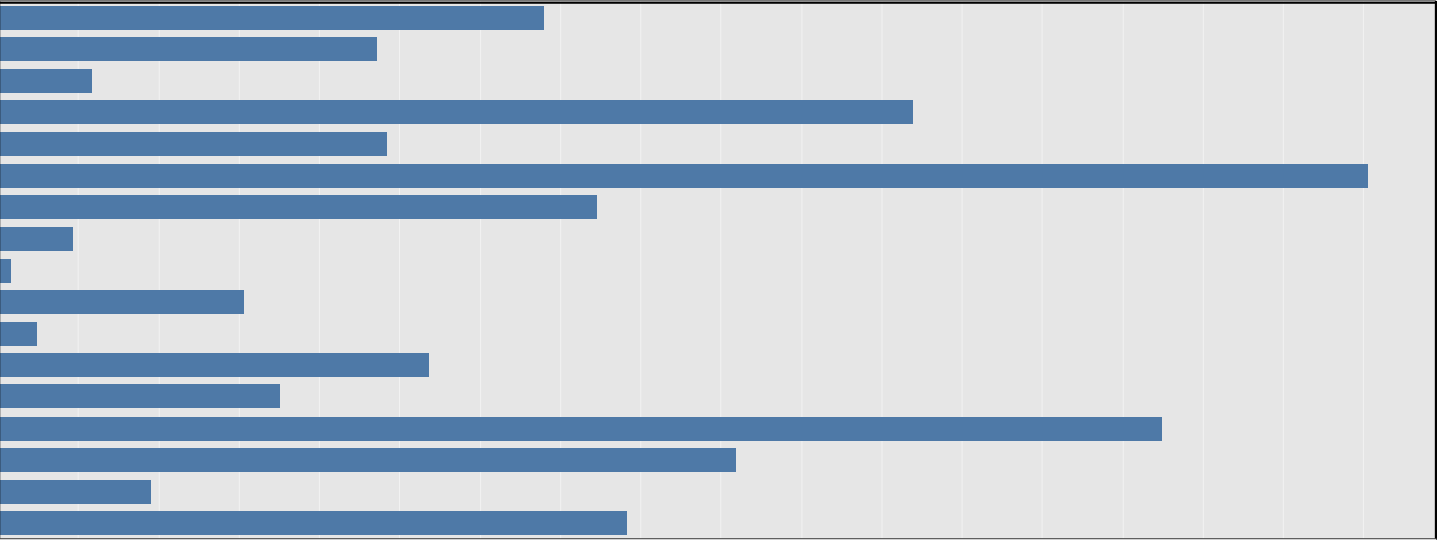
- Appliances
- Art
- Binders
- Bookcases
- Chairs
- Copiers
- Envelopes
- Fasteners
- Furnishings
- Labels
- Machines
- Paper
- Phones
- Storage
- Supplies
- Tables

Line chart (2)

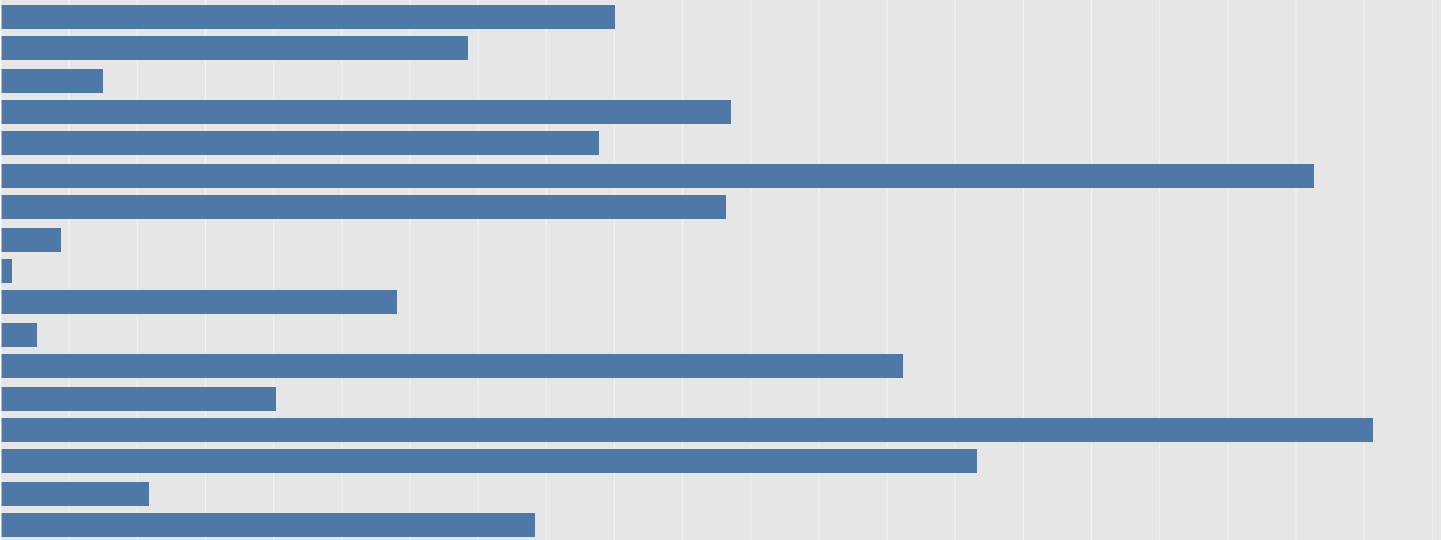


- Sub-Category
- Appliances
 - Art
 - Binders
 - Bookcases
 - Chairs
 - Copiers
 - Envelopes
 - Fasteners
 - Furnishings
 - Labels
 - Machines
 - Paper
 - Phones
 - Storage
 - Supplies
 - Tables

Bar Chart



Bar Chart (2)

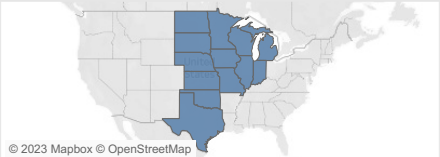


Year All

Comparison of Region Based on Sales

Primary Region Central

First Order Date:01-03-2014
Total Sales: \$501,239.89
Avg Sales Per Order: 215.77
No. of Customers: 629
No. of Order: 1175
No. of Products in Sales: 1422

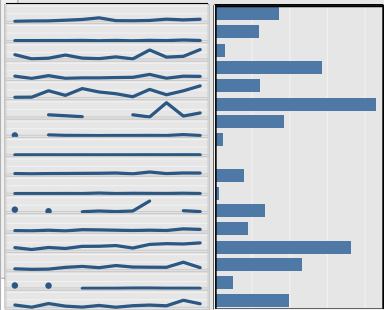


Secondary Region East

First Order Date:01-05-2014
Total Sales: \$678,781.24
Avg Sales Per Order: 238.34
No. of Customers: 674
No. of Order: 1401
No. of Products in Sales: 1310



Sub-Category	Sales	Min. Sales	Max. Sales
Accessories	33,956	2	
Appliances	23,582	0	
Art	5,765	1	
Binders	56,923	1	
Bookcases	24,157	68	
Chairs	85,231	27	
Copiers	37,260	320	
Envelopes	4,637	2	
Fasteners	778	2	
Furnishings	15,254	2	
Labels	2,451	2	
Machines	26,797	84	
Paper	17,492	4	
Phones	72,403	6	
Storage	45,930	9	



Sub-Category	Sales	Min. Sales	Max. Sales
Accessories	45,033	3	
Appliances	34,188	2	
Art	7,486	2	
Binders	53,498	1	
Bookcases	43,819	35	
Chairs	96,261	48	
Copiers	53,219	480	
Envelopes	4,376	2	
Fasteners	820	1	
Furnishings	29,071	3	
Labels	2,603	3	
Machines	66,106	13	
Paper	20,173	3	
Phones	100,615	3	

