

EG HOTELS

EG GOUPS OF HOTELS

Filter By City

All

Filter By Room Type

All

Filter By Status

All

May 22

Jun 22

Jul 22

W 19

W 20

W 21

W 22

W 23

W 24

W 25

W 26

W 27

W 28

W 29

W 30

W 31

Revenue

1.69bn

↑ 0.00

RevPAR

7,337

↑ 0.00

DSRN

2,528

→ 0.00

Occupancy %

57.8%

↑ 0.00

ADR

12.70K

↑ 0.00

Realisation %

70.1%

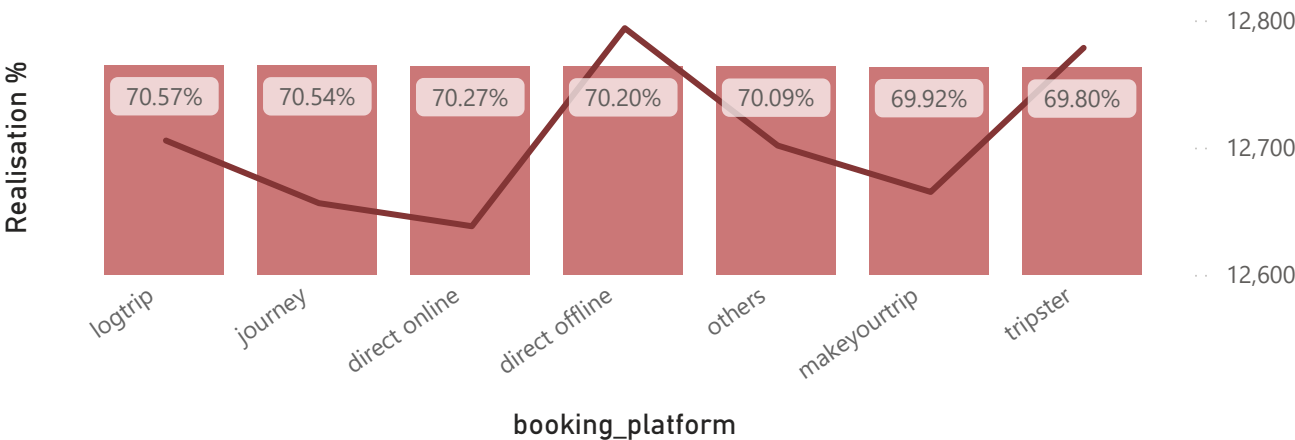
↓ 0.00

% values in bottom are Week on Week Change

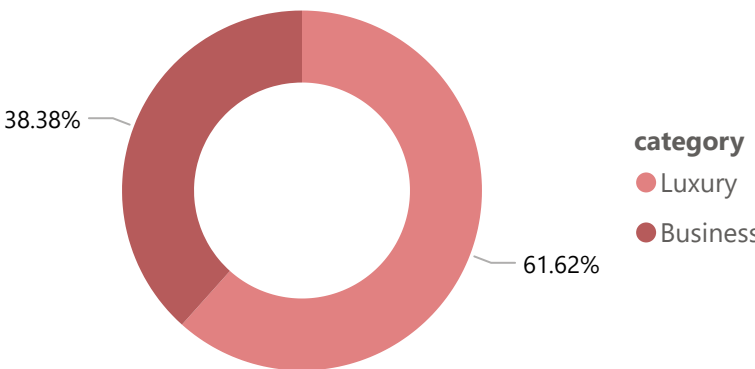
	RevPAR	Occupancy %	ADR	Realisation %
Weekday	7,082.53	55.85%	12,682.41	69.94%
Weekend	7,971.63	62.64%	12,725.49	70.59%
Total	7,336.56	57.79%	12,695.75	70.14%

Realisation % and ADR by booking_platform

● Realisation % ● ADR

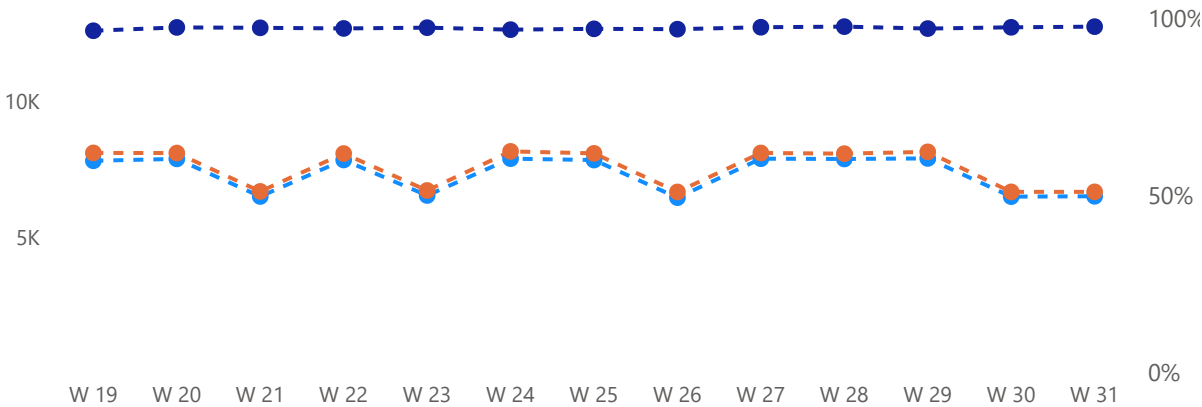


% Revenue by category



Trends By Key Matrix

● RevPAR ● ADR ● Occupancy %



Property by Key Metrics

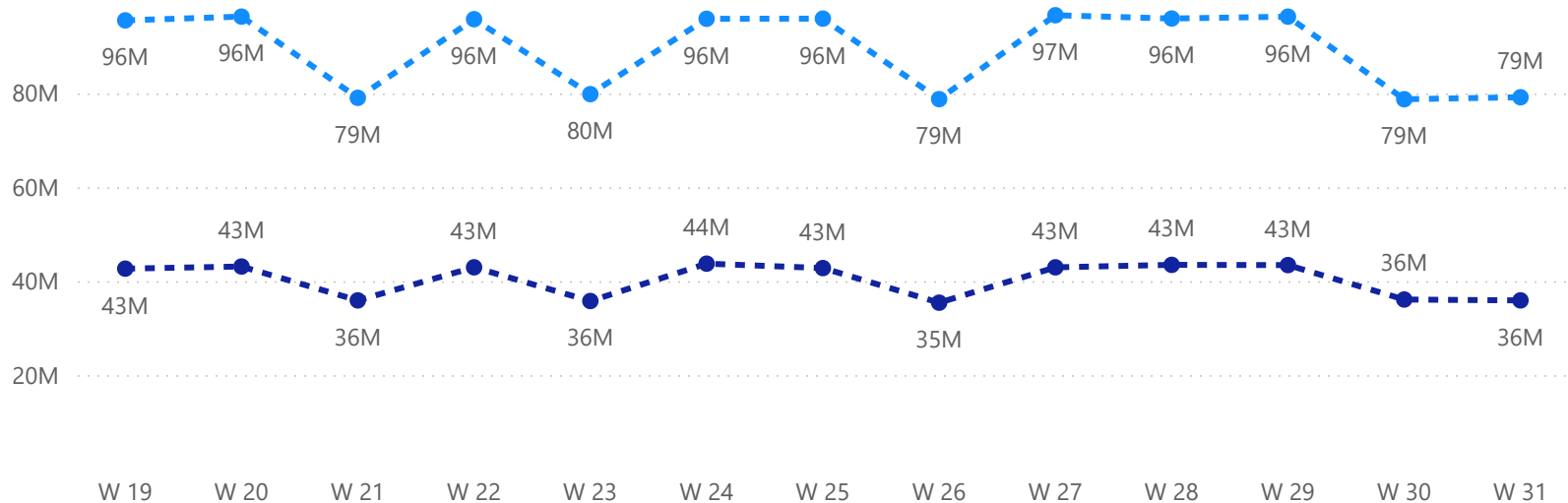
property_id	property_name	city	Revenue	RevPAR	Occupancy %	ADR	DSRN	DURN	Realisation %	Cancellation %	Average Rating
16558	EG Grands	Delhi	36M	7,525	65.81%	11,436	52	24	70.01%	25.08%	4.25
16559	EG Exotica	Mumbai	117M	10,629	65.85%	16,141	121	56	70.39%	24.63%	4.32
16560	EG City	Delhi	54M	6,281	53.61%	11,714	95	36	71.20%	24.03%	3.01
16561	EG Blu	Delhi	57M	8,612	65.66%	13,115	73	33	69.85%	25.56%	4.28
16562	EG Bay	Delhi	56M	6,254	53.40%	11,712	98	36	69.34%	25.24%	3.07
16563	EG Palace	Delhi	88M	8,269	66.25%	12,480	117	54	70.02%	25.19%	4.27
17558	EG Grands	Mumbai	74M	7,953	53.60%	14,839	102	38	69.91%	25.67%	3.05
17559	EG Exotica	Mumbai	93M	10,107	66.09%	15,293	101	47	70.81%	24.04%	4.32
17560	EG City	Mumbai	87M	7,763	53.07%	14,629	123	45	69.51%	25.12%	3.04
17561	EG Blu	Mumbai	73M	9,447	66.19%	14,271	85	39	70.14%	24.41%	4.30
17562	EG Bay	Mumbai	51M	6,803	44.86%	15,167	83	26	69.60%	25.44%	2.37
17563	EG Palace	Mumbai	100M	10,592	66.12%	16,016	104	49	70.67%	24.28%	4.29
Total			1688M	7,337	57.79%	12,696	2,528	1,025	70.14%	24.84%	3.62



RevPAR - Revenue per available room | DSRN - Daily sellable room night | ADR - Average Daily Rate | DBRN - Daily Booked Room Nights | DURN - Daily Utilized Room Nights

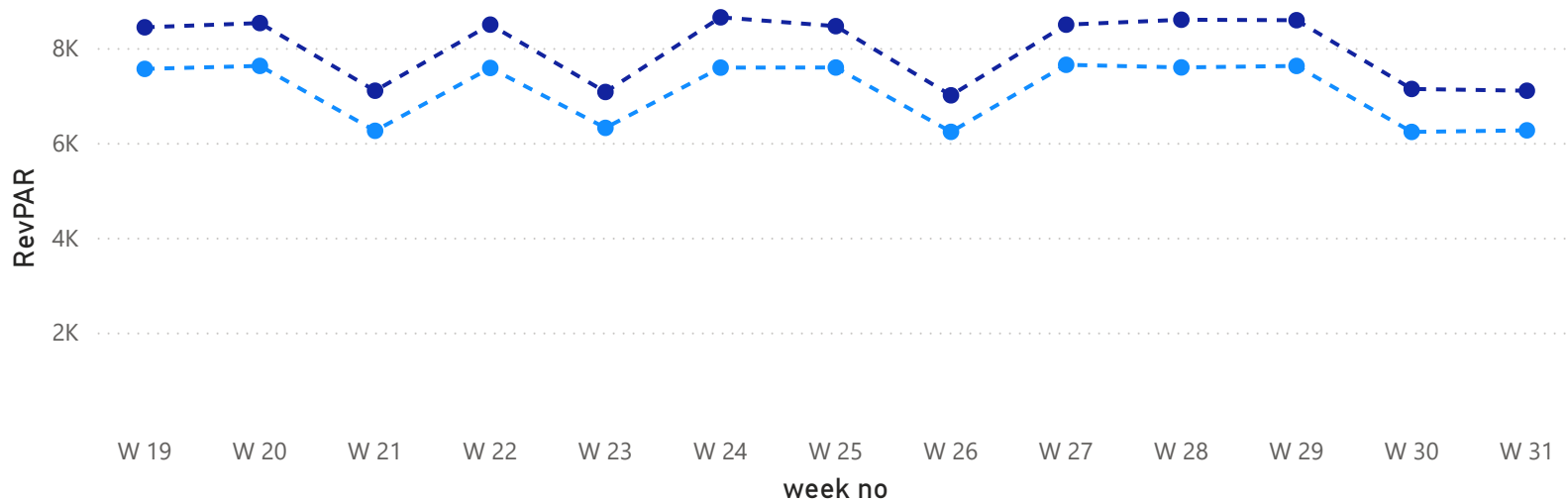
Revenue Trend by week

date_type ● Weekday ● Weekend

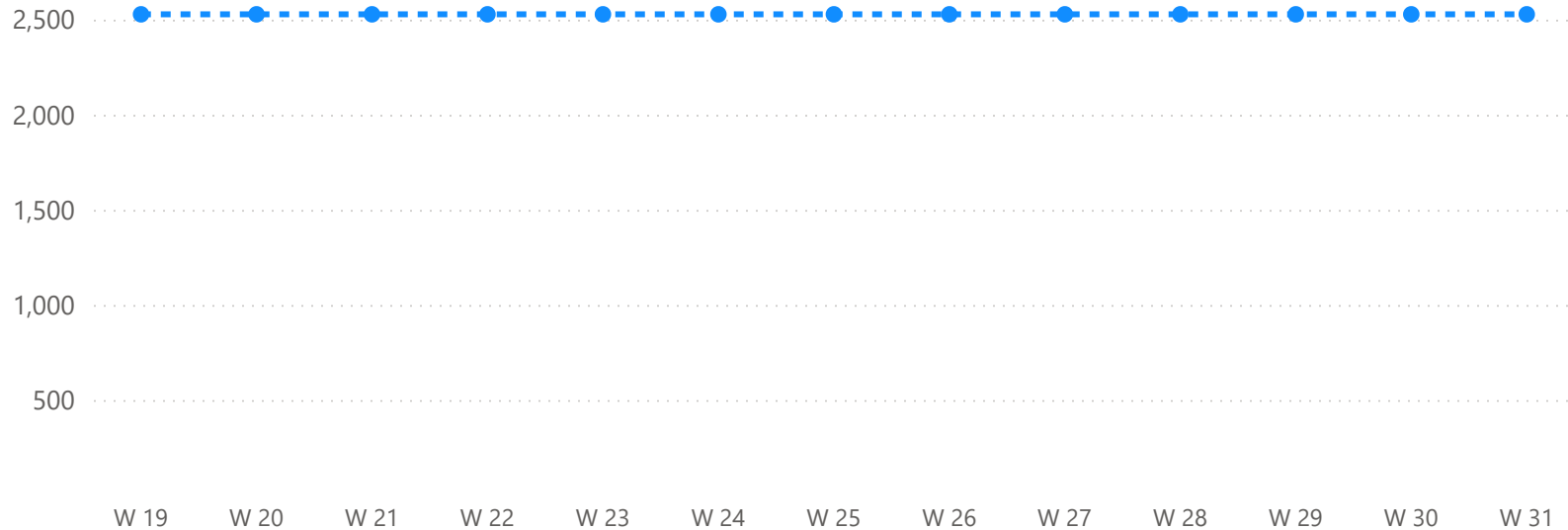


RevPAR by week no and day type

day type ● Weekday ● Weekend

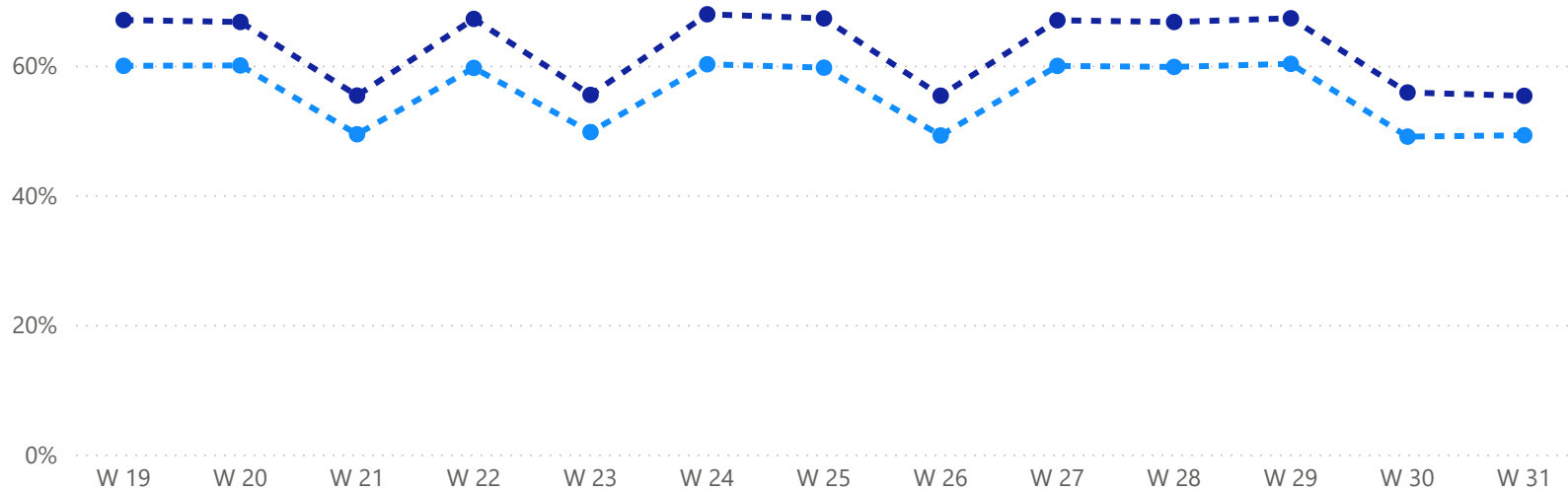


DSRN by week no

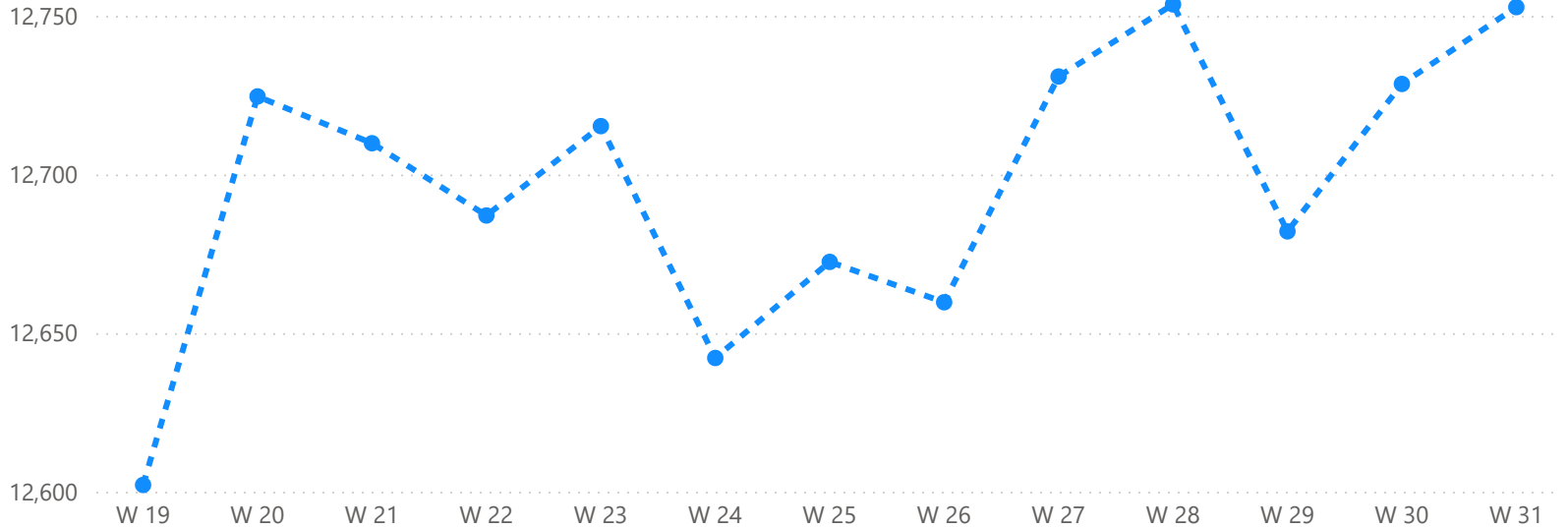


Occupancy % by week no and day type

day type ● Weekday ● Weekend



ADR by week no



Realisation % by week no and date_type

day type ● Weekday ● Weekend

