















WINKELEWORTH

NUMBERS ARE FOR FULL SIZE, BY HAND LAYOUTS - MATCHING SPOUSE OR SQUEEZED TO FIT

LETTERS AND SYMBOLS ARE FOR COMPUTER LAYOUTS ON MONU-CAD - NEW LAYOUTS

NOTE: MONU-CAD KEYBOARD DOES NOT TRANSLATE LIKE A TRUE HEBREW KEYBOARD

NOVEMBER 2006

.m 10	
A	
U	
O	
E	
F	
G	
H	
I	
J	
K	
L	
M	
N	
S	

U	U
V	V
W	W
X	X
Y	Y
Z	Z
[[
\	\
]]
^	^
_	_
`	`
a	a
b	b
c	c
d	d
e	e
f	f
g	g
h	h
i	i
j	j
k	k
l	l
m	m
n	n
o	o
p	p
q	q
r	r
s	s
t	t
u	u
v	v
w	w
x	x
y	y
z	z
{	{
}	}
~	~