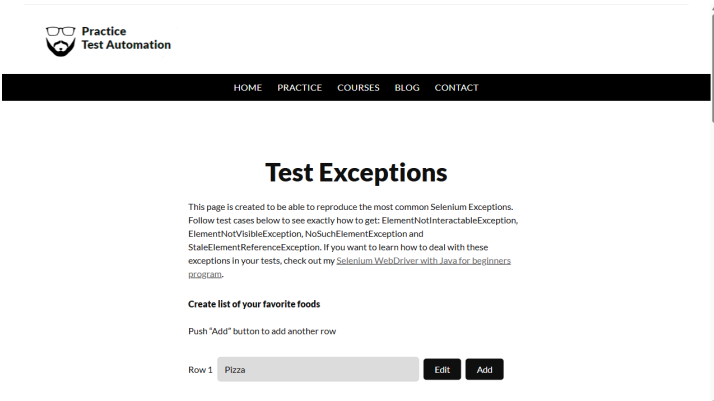
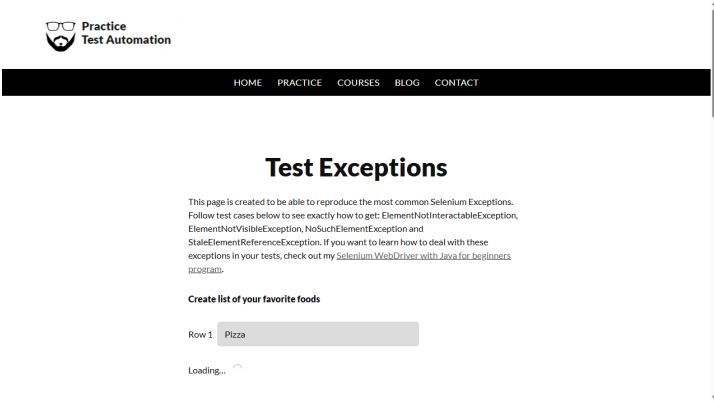
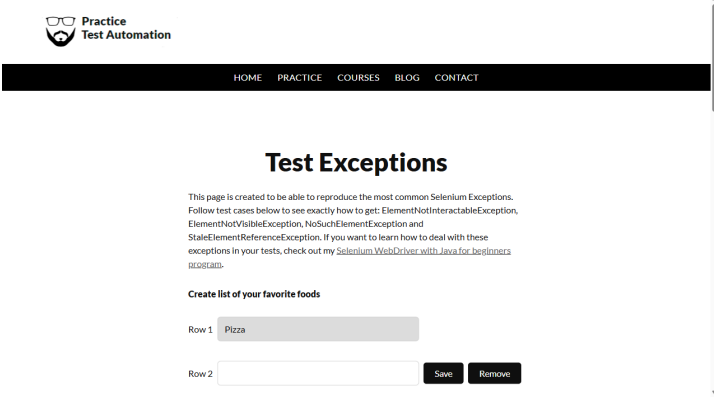


TEST REPORT PERFORM CRUD OPERATIONS ON TEST EXCEPTIONS PAGE (2025-10-24)

Total: 7 |  Passed: 7 |  Failed: 0

TOGGLE PASSED

 PASSED

Scenario	Step	Status	Screenshot
Perform CRUD operations on Test Exceptions page	I navigate to the "Test Exceptions" page	PASSED	
Perform CRUD operations on Test Exceptions page	I add a new row	PASSED	
Perform CRUD operations on Test Exceptions page	I wait for new row is appear	PASSED	

Perform CRUD operations on Test Exceptions page	I input "Hello World" into the new row and save	PASSED	<div><div><div><div>Practice Test Automation</div></div><div>HOME PRACTICE COURSES BLOG CONTACT</div><div><h2>Test Exceptions</h2><p>This page is created to be able to reproduce the most common Selenium Exceptions. Follow test cases below to see exactly how to get: ElementNotInteractableException, ElementNotVisibleException, NoSuchElementException and StaleElementReferenceException. If you want to learn how to deal with these exceptions in your tests, check out my Selenium WebDriver with Java for beginners repository.</p><p>Create list of your favorite foods</p><div><div>Row 1</div><div><input type="text" value="Pizza"/></div></div><div><div>Row 2</div><div><input type="text" value="Hello World"/></div><div><div>Edit</div><div>Remove</div></div></div></div></div></div>
Perform CRUD operations on Test Exceptions page	I edit the row with "Updated Text"	PASSED	<div><div><div><div>Practice Test Automation</div></div><div>HOME PRACTICE COURSES BLOG CONTACT</div><div><h2>Test Exceptions</h2><p>This page is created to be able to reproduce the most common Selenium Exceptions. Follow test cases below to see exactly how to get: ElementNotInteractableException, ElementNotVisibleException, NoSuchElementException and StaleElementReferenceException. If you want to learn how to deal with these exceptions in your tests, check out my Selenium WebDriver with Java for beginners repository.</p><p>Create list of your favorite foods</p><div><div>Row 1</div><div><input type="text" value="Pizza"/></div></div><div><div>Row 2</div><div><input type="text" value="Updated Text"/></div><div><div>Edit</div><div>Remove</div></div></div></div></div></div>
Perform CRUD operations on Test Exceptions page	I delete the second row	PASSED	<div><div><div><div>Practice Test Automation</div></div><div>HOME PRACTICE COURSES BLOG CONTACT</div><div><h2>Test Exceptions</h2><p>This page is created to be able to reproduce the most common Selenium Exceptions. Follow test cases below to see exactly how to get: ElementNotInteractableException, ElementNotVisibleException, NoSuchElementException and StaleElementReferenceException. If you want to learn how to deal with these exceptions in your tests, check out my Selenium WebDriver with Java for beginners repository.</p><p>Create list of your favorite foods</p><div><div>Row 1</div><div><input type="text" value="Pizza"/></div><div><div>Edit</div><div>Add</div></div></div><div>Row 2 was removed</div></div></div></div>
Perform CRUD operations on Test Exceptions page	I should see only one row remaining	PASSED	<div><div><div><div>Practice Test Automation</div></div><div>HOME PRACTICE COURSES BLOG CONTACT</div><div><h2>Test Exceptions</h2><p>This page is created to be able to reproduce the most common Selenium Exceptions. Follow test cases below to see exactly how to get: ElementNotInteractableException, ElementNotVisibleException, NoSuchElementException and StaleElementReferenceException. If you want to learn how to deal with these exceptions in your tests, check out my Selenium WebDriver with Java for beginners repository.</p><p>Create list of your favorite foods</p><div><div>Row 1</div><div><input type="text" value="Pizza"/></div><div><div>Edit</div><div>Add</div></div></div><div>Row 2 was removed</div></div></div></div>