

Portfolio website

ella rivard

concept | theme of the site

portfolio		
art/archives	graphic design	current inspiration

inspiration

portfolio website

inspiration - pinterest

Red Hat Display

Aa Bb Cc Dd Ee Ff Gg Hh
Ii Jj Kk Ll Mm Nn Oo Pp
Qq Rr Ss Tt Uu Vv Ww Xx
Yy Zz 0123456789

Light
Light Italic
Regular
Regular Italic
Medium
Medium Italic

Semibold
Semibold Italic
Bold
Bold Italic
Black
Black Italic

Introducing Rethink Sans.
A humble open source font,*
thoughtfully turbocharged
to help everyone design in
Google Workspace with
greater confidence and craft.

Didact Gothic

The quick brown fox jumps over the lazy dog

Aa Bb Cc Dd Ee Ff Gg Hh Ii Jj Kk Ll Mm

Nn Oo Pp Qq Rr Ss Tt Uu Vv Ww Xx Yy Zz

1234567890 (.,!/?#\$%&*^/\@;,:)


Penultimate

The spirit is willing but the flesh is weak

SCHADENFREUDE

3964 Elm Street and 1370 Rt. 21

<https://fonts-online.ru> info@fonts-online.ru



byline

concepts | skills

learned

- navbar - hover animations
- transform & transformations - unified hover animations
- media queries - resizing images & descriptions
- definitely much more



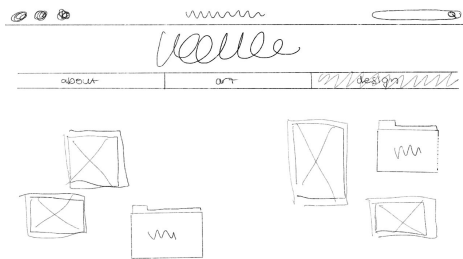

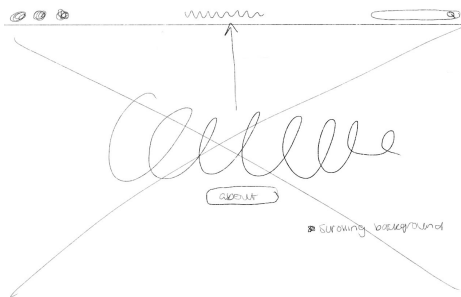
need to learn

- scrolling background for main page
- scrolling gallery on hover
 - phone vs computer - hover
- border + description on image when selected
- animated buttons
- popup message?
- definitely much more

midterm progress

wireframe/sitemap

- ⇒ home
 - scrolling background
- ⇒ about
 - clickable things
- ⇒ art
 - collections in scrolling galleries
- ⇒ design
 - projects in folder layout
- ⇒ contact
 - email/form
 - social media



code figured out

```
/* wiggle animation */  
  
@keyframes wiggle {  
  0% {  
    transform: rotate(0deg) translate(0, 0);  
  }  
  25% {  
    transform: rotate(-5deg) translate(-5px, -5px); /* up & left */  
  }  
  50% {  
    transform: rotate(5deg) translate(5px, -10px); /* up & right */  
  }  
  75% {  
    transform: rotate(-5deg) translate(-5px, -5px); /* back up & left */  
  }  
  100% {  
    transform: rotate(0deg) translate(0, 0); /* original position */  
  }  
}
```

```
li a:hover {  
  color: ■ #ff4000;  
  animation: wiggle 0.5s ease-in-out;  
}
```

example ^ of keyframes
applied to hover

used keyframes rule to get a
unified unique animation across
all desired hover states

next steps

- scrolling background on opening page
- colors
- more/better media queries
- make more interactive, scrolling/galleries
- add info sections for each project
 - flipping cards
- more organized code

for future reference:

<https://www.youtube.com/watch?v=xIkmziTYdtg&list=PL8bX3D8aBEpmXCdk8z8H7H0i7NS-4AdGr&index=7>