

# Inventory Management Dashboard

303

Count Stock SKUs(WH)

5.43


Turnover Ratio

77.33M

Current Stock Value

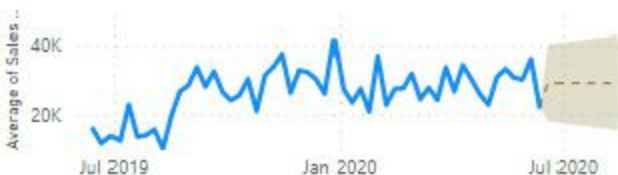
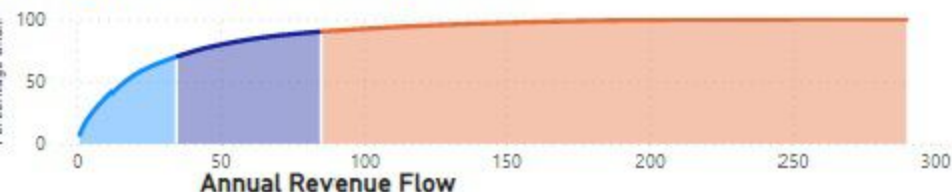
838.61M

Total Replenish



Cummulative Revenue Share and ABC/XYZ classes

BC class ● A [high value] ● B [medium value] ● C [low value]



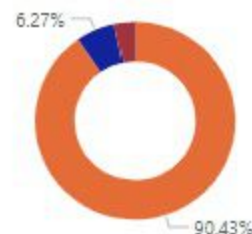
Distribution of Annual Revenue by Classes

ABC class	X [uniform demand]	Y [variable demand]	Z [uncertain demand]
A [high value]	113.96M	118.20M	59.82M
B [medium value]	9.05M	25.59M	50.71M
C [low value]	3.81M	15.12M	23.45M

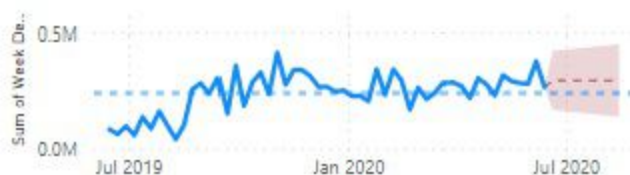
Distribution of Stock Turnover Ratio by Classes

ABC class	X [uniform demand]	Y [variable demand]	Z [uncertain demand]
A [high value]	25.43	13.12	5.64
B [medium value]	11.54	6.14	2.01
C [low value]	10.44	2.65	1.38

Stock Status



Quantity Flow



Replenish Deficit Level



Cost of Replenishment by Classes

A [high value]	C [lo...]
Y [variable dema...]	Z [un...]
X [uniform dema...]	Y [v...]
B [medium value]	Z [un...]
Z [uncertain deaman...]	Y [v...]
198.24M	

Distribution of Current Stock by Classes

ABC class	X [uniform demand]	Y [variable demand]	Z [uncertain demand]
A [high value]	0.1M	10.60M	
B [medium value]	1.7M	25.27M	
C [low value]	0.37M	5.71M	16.93M