

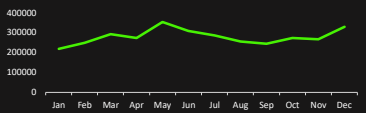
# SALES PERFORMANCE DASHBOARD

A DASHBOARD TO MONITOR  
PRODUCT PERFORMANCE, SALES  
AND REGIONAL PERFORMANCE OF  
PRODUCTS

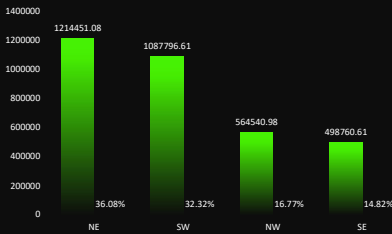
2016 2017 2018

## FINANCIAL STATISTICS

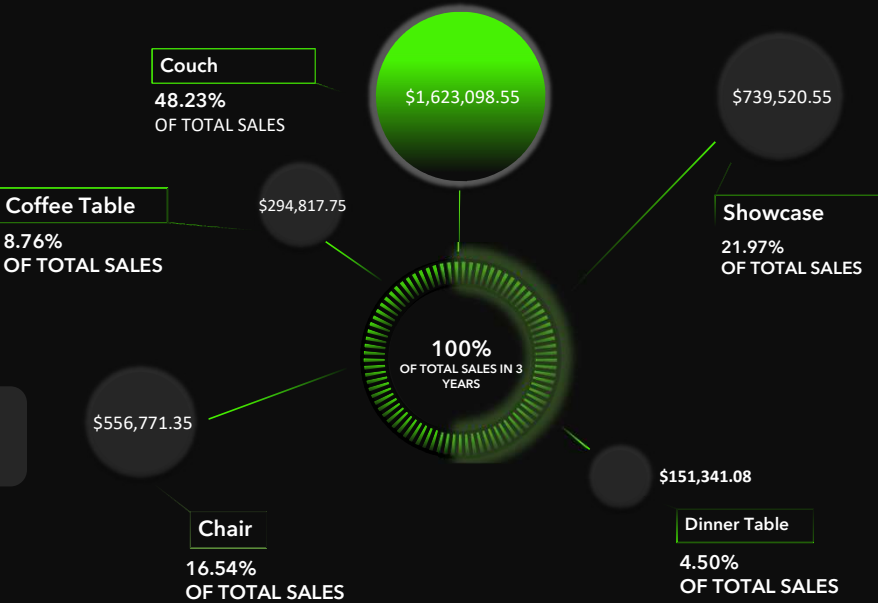
**\$3,365,549.28**  
TOTAL SALES



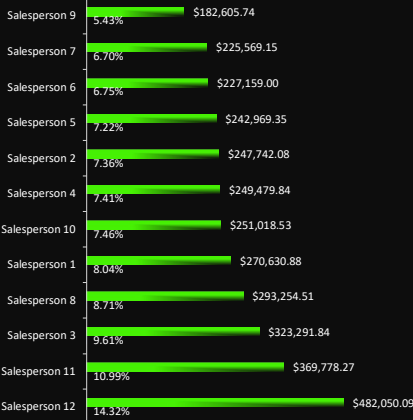
## REGIONAL CONTRIBUTION TO SALES SHOWING AMOUNT AND PERCENTAGE



## PRODUCT PERFORMANCE SHOWING CONTRIBUTIONS TO TOTAL SALES IN AMOUNT AND PERCENT



## EMPLOYEE PERFORMANCE SHOWING CONTRIBUTIONS TO TOTAL SALES IN PERCENTAGE



## CUSTOMER DISTRIBUTION OF TOTAL SALES IN PERCENTAGE

