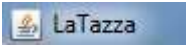

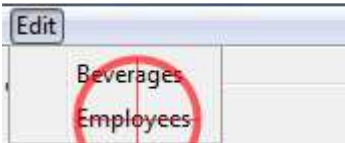
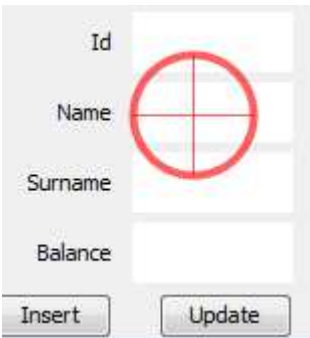

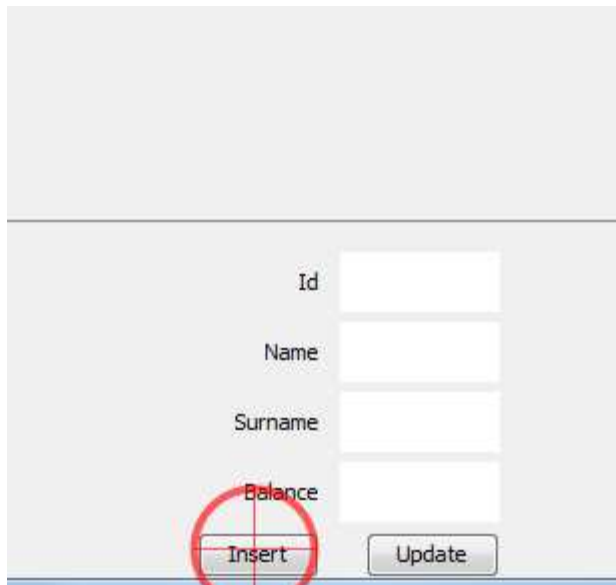


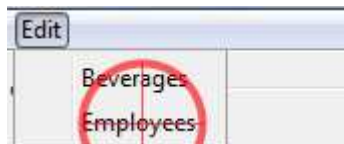
Test Run for scenario_2.txt

Command	Run Status
Click 	Passed Screenshot
Click 	Passed Screenshot
Click  39 83	Passed Screenshot
Click  62 33	Passed Screenshot
Type John	Passed
Click  70 55	Passed Screenshot
Type Doe	Passed Screenshot

Click

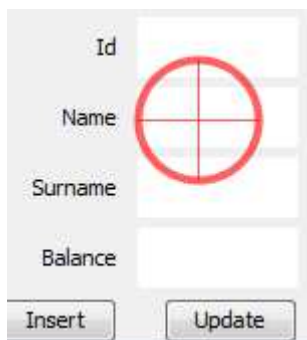
A screenshot of a web form with four input fields labeled 'Id', 'Name', 'Surname', and 'Balance'. Below the fields are two buttons: 'Insert' and 'Update'. The 'Insert' button is circled in red with a crosshair.

40 93

Click EditPassed
[Screenshot](#)**Click**

A screenshot of a table with three columns: 'Edit', 'Beverages', and 'Employees'. The 'Employees' column is circled in red with a crosshair.

39 83

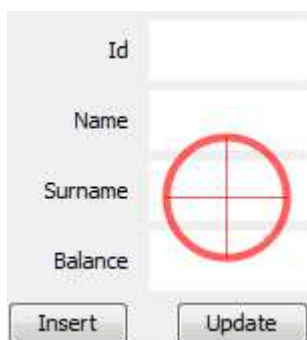
Passed
[Screenshot](#)**Click**

A screenshot of a web form with four input fields labeled 'Id', 'Name', 'Surname', and 'Balance'. Below the fields are two buttons: 'Insert' and 'Update'. The 'Name' field is circled in red with a crosshair.

62 33

Passed
[Screenshot](#)**Type** Jane

Passed

Click

A screenshot of a web form with four input fields labeled 'Id', 'Name', 'Surname', and 'Balance'. Below the fields are two buttons: 'Insert' and 'Update'. The 'Surname' field is circled in red with a crosshair.

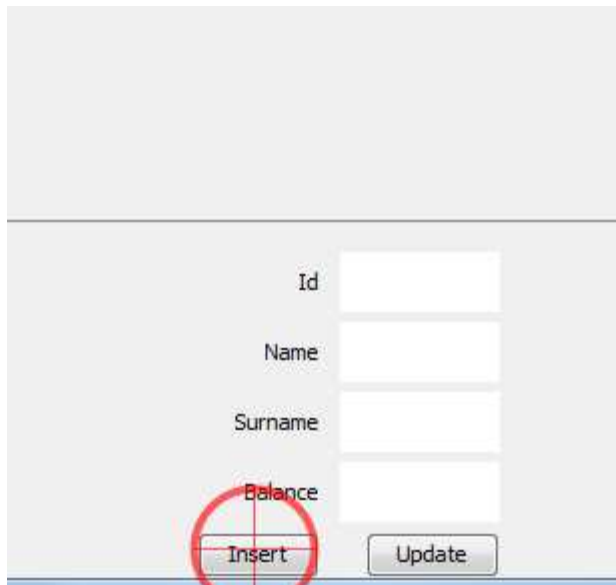
70 55

Passed
[Screenshot](#)**Type** Doe

Passed

Passed
[Screenshot](#)

Click



Id

Name

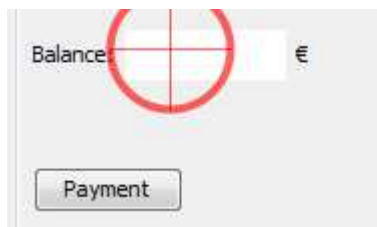
Surname

Balance

Insert

40 93

Click



Balance €

Payment

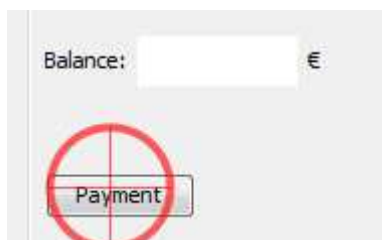
43 18

Passed
Screenshot

Type 5

Passed

Click



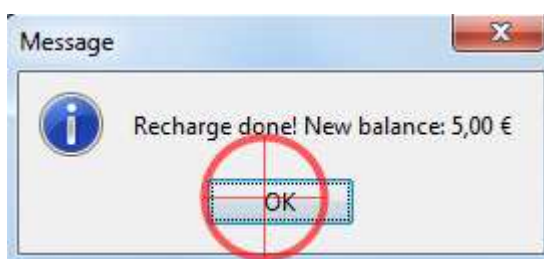
Balance: €

Payment

27 76

Passed
Screenshot

Click



Message

Recharge done! New balance: 5,00 €

OK

47 73

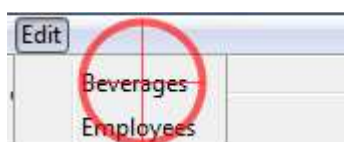
Passed
Screenshot

Click

Edit

Passed
Screenshot

Click



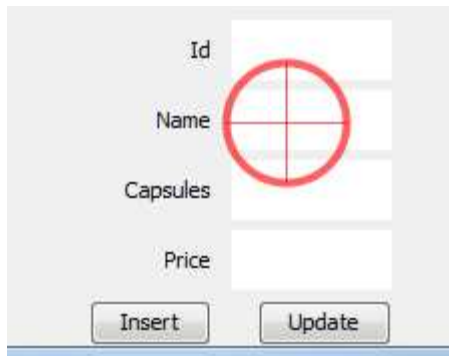
Edit

Beverages

Employees

39 50

Passed
ScreenshotPassed
Screenshot

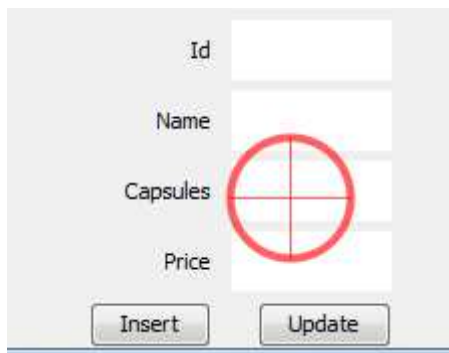
Click

A screenshot of a coffee machine interface. It features four input fields labeled 'Id', 'Name', 'Capsules', and 'Price' stacked vertically. Below these fields are two buttons: 'Insert' and 'Update'. A red circle with a crosshair is centered over the 'Name' field.

62 33

Type Coffee

Passed

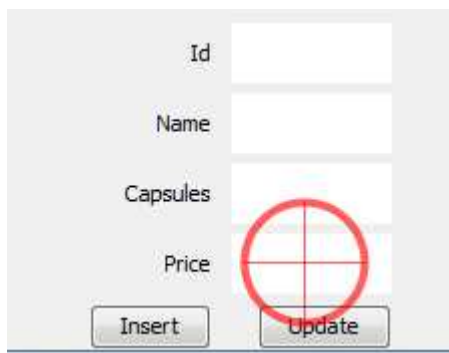
Click

A screenshot of a coffee machine interface. It features four input fields labeled 'Id', 'Name', 'Capsules', and 'Price' stacked vertically. Below these fields are two buttons: 'Insert' and 'Update'. A red circle with a crosshair is centered over the 'Capsules' field.

63 54

Passed
[Screenshot](#)**Type** 20

Passed

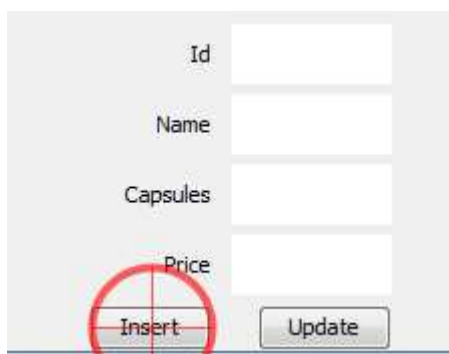
Click

A screenshot of a coffee machine interface. It features four input fields labeled 'Id', 'Name', 'Capsules', and 'Price' stacked vertically. Below these fields are two buttons: 'Insert' and 'Update'. A red circle with a crosshair is centered over the 'Price' field.

66 72

Passed
[Screenshot](#)**Type** 5

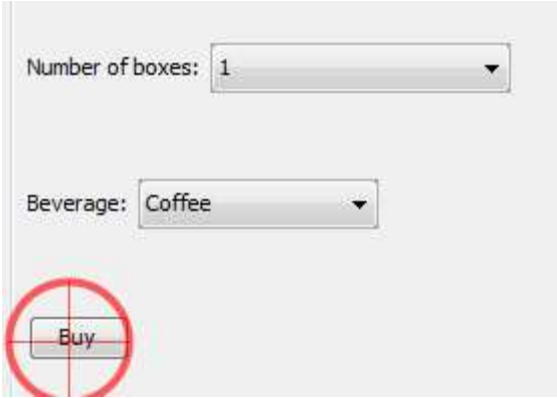
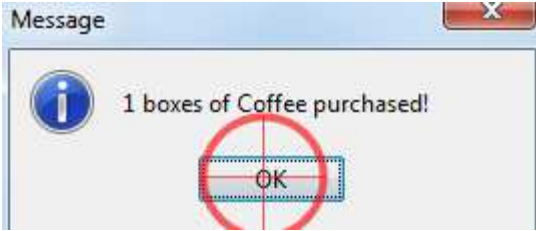
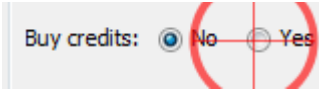
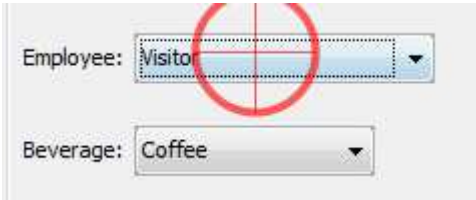

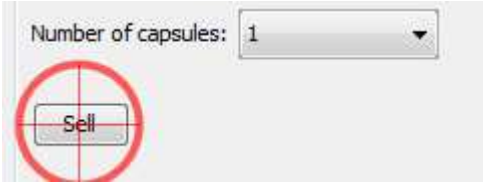
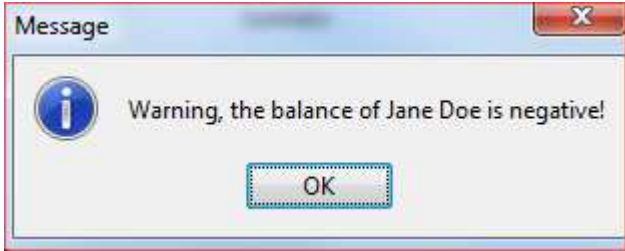
Passed

Click

A screenshot of a coffee machine interface. It features four input fields labeled 'Id', 'Name', 'Capsules', and 'Price' stacked vertically. Below these fields are two buttons: 'Insert' and 'Update'. A red circle with a crosshair is centered over the 'Insert' button.

32 90

Passed
[Screenshot](#)Passed
[Screenshot](#)

Click		12 86	
Click		49 77	Passed Screenshot
Click		79 46	Passed Screenshot
Click		53 25	Passed Screenshot
Click		37 79	Passed Screenshot
Click		16 68	Passed Screenshot
Check		0 0 310 123	Passed Screenshot